# MPI: A Message-Passing Interface Standard Version 2.1

Message Passing Interface Forum

June 23, 2008

# MPI: A Message-Passing Interface Standard Version 2.1

Message Passing Interface Forum

June 23, 2008

This document describes the Message-Passing Interface (MPI) standard, version 2.1. The MPI standard includes point-to-point message-passing, collective communications, group and communicator concepts, process topologies, environmental management, process creation and management, one-sided communications, extended collective operations, external interfaces, I/O, some miscellaneous topics, and a profiling interface. Language bindings for C. C++ and Fortran are defined.

Technically, this version of the standard is based on "MPI: A Message-Passing Interface Standard, June 12, 1995" (MPI-1.1) from the MPI-1 Forum, and "MPI-2: Extensions to the Message-Passing Interface, July, 1997" (MPI-1.2 and MPI-2.0) from the MPI-2 Forum, and errata documents from the MPI Forum.

Historically, the evolution of the standards is from MPI-1.0 (June 1994) to MPI-1.1 (June 12, 1995) to MPI-1.2 (July 18, 1997), with several clarifications and additions and published as part of the MPI-2 document, to MPI-2.0 (July 18, 1997), with new functionality, to MPI-1.3 (May 30, 2008), combining for historical reasons the documents 1.1 and 1.2 and some errata documents to one combined document, and this document, MPI-2.1, combining the previous documents. Additional clarifications and errata corrections to MPI-2.0 are also included.

©1993, 1994, 1995, 1996, 1997, 2008 University of Tennessee, Knoxville, Tennessee. Permission to copy without fee all or part of this material is granted, provided the University of Tennessee copyright notice and the title of this document appear, and notice is given that copying is by permission of the University of Tennessee.

This document describes the Message-Passing Interface (MPI) standard, version 2.1. The MPI standard includes point-to-point message-passing, collective communications, group and communicator concepts, process topologies, environmental management, process creation and management, one-sided communications, extended collective operations, external interfaces, I/O, some miscellaneous topics, and a profiling interface. Language bindings for C, C++ and Fortran are defined.

Technically, this version of the standard is based on "MPI: A Message-Passing Interface Standard, June 12, 1995" (MPI-1.1) from the MPI-1 Forum, and "MPI-2: Extensions to the Message-Passing Interface, July, 1997" (MPI-1.2 and MPI-2.0) from the MPI-2 Forum, and errata documents from the MPI Forum.

Historically, the evolution of the standards is from MPI-1.0 (June 1994) to MPI-1.1 (June 12, 1995) to MPI-1.2 (July 18, 1997), with several clarifications and additions and published as part of the MPI-2 document, to MPI-2.0 (July 18, 1997), with new functionality, to MPI-1.3 (May 30, 2008), combining for historical reasons the documents 1.1 and 1.2 and some errata documents to one combined document, and this document, MPI-2.1, combining the previous documents. Additional clarifications and errata corrections to MPI-2.0 are also included.

©1993, 1994, 1995, 1996, 1997, 2008 University of Tennessee, Knoxville, Tennessee. Permission to copy without fee all or part of this material is granted, provided the University of Tennessee copyright notice and the title of this document appear, and notice is given that copying is by permission of the University of Tennessee.

ii

ii

Version 2.1: June 23, 2008, 2008. This document combines the previous documents MPI-1.3 (May 30, 2008) and MPI-2.0 (July 18, 1997). Certain parts of MPI-2.0, such as some sections of Chapter 4, Miscellany, and Chapter 7, Extended Collective Operations have been merged into the Chapters of MPI-1.3. Additional errata and clarifications collected by the MPI Forum are also included in this document.

Version 1.3: May 30, 2008. This document combines the previous documents MPI-1.1 (June 12, 1995) and the MPI-1.2 Chapter in MPI-2 (July 18, 1997). Additional errata collected by the MPI Forum referring to MPI-1.1 and MPI-1.2 are also included in this document.

Version 2.0: July 18, 1997. Beginning after the release of MPI-1.1, the MPI Forum began meeting to consider corrections and extensions. MPI-2 has been focused on process creation and management, one-sided communications, extended collective communications, external interfaces and parallel I/O. A miscellany chapter discusses items that don't fit elsewhere, in particular language interoperability.

Version 1.2: July 18, 1997. The MPI-2 Forum introduced MPI-1.2 as Chapter 3 in the standard "MPI-2: Extensions to the Message-Passing Interface", July 18, 1997. This section contains clarifications and minor corrections to Version 1.1 of the MPI Standard. The only new function in MPI-1.2 is one for identifying to which version of the MPI Standard the implementation conforms. There are small differences between MPI-1 and MPI-1.1. There are very few differences between MPI-1.1 and MPI-1.2, but large differences between MPI-1.2 and MPI-2.

Version 1.1: June, 1995. Beginning in March, 1995, the Message-Passing Interface Forum reconvened to correct errors and make clarifications in the MPI document of May 5, 1994, referred to below as Version 1.0. These discussions resulted in Version 1.1, which is this document. The changes from Version 1.0 are minor. A version of this document with all changes marked is available. This paragraph is an example of a change.

Version 1.0: May, 1994. The Message-Passing Interface Forum (MPIF), with participation from over 40 organizations, has been meeting since January 1993 to discuss and define a set of library interface standards for message passing. MPIF is not sanctioned or supported by any official standards organization.

The goal of the Message-Passing Interface, simply stated, is to develop a widely used standard for writing message-passing programs. As such the interface should establish a practical, portable, efficient, and flexible standard for message-passing.

This is the final report, Version 1.0, of the Message-Passing Interface Forum. This document contains all the technical features proposed for the interface. This copy of the draft was processed by LaTeX on May 5, 1994.

Please send comments on MPI to mpi-comments@mpi-forum.org. Your comment will be forwarded to MPI Forum committee members who will attempt to respond.

45

Version 2.1: June 23, 2008, 2008. This document combines the previous documents MPI-1.3 (May 30, 2008) and MPI-2.0 (July 18, 1997). Certain parts of MPI-2.0, such as some sections of Chapter 4, Miscellany, and Chapter 7, Extended Collective Operations have been merged into the Chapters of MPI-1.3. Additional errata and clarifications collected by the MPI Forum are also included in this document.

Version 1.3: May 30, 2008. This document combines the previous documents MPI-1.1 (June 12, 1995) and the MPI-1.2 Chapter in MPI-2 (July 18, 1997). Additional errata collected by the MPI Forum referring to MPI-1.1 and MPI-1.2 are also included in this document.

Version 2.0: July 18, 1997. Beginning after the release of MPI-1.1, the MPI Forum began meeting to consider corrections and extensions. MPI-2 has been focused on process creation and management, one-sided communications, extended collective communications, external interfaces and parallel I/O. A miscellany chapter discusses items that don't fit elsewhere, in particular language interoperability.

Version 1.2: July 18, 1997. The MPI-2 Forum introduced MPI-1.2 as Chapter 3 in the standard "MPI-2: Extensions to the Message-Passing Interface", July 18, 1997. This section contains clarifications and minor corrections to Version 1.1 of the MPI Standard. The only new function in MPI-1.2 is one for identifying to which version of the MPI Standard the implementation conforms. There are small differences between MPI-1 and MPI-1.1. There are very few differences between MPI-1.1 and MPI-1.2, but large differences between MPI-1.2 and MPI-2.

Version 1.1: June, 1995. Beginning in March, 1995, the Message-Passing Interface Forum reconvened to correct errors and make clarifications in the MPI document of May 5, 1994, referred to below as Version 1.0. These discussions resulted in Version 1.1, which is this document. The changes from Version 1.0 are minor. A version of this document with all changes marked is available. This paragraph is an example of a change.

Version 1.0: May, 1994. The Message-Passing Interface Forum (MPIF), with participation from over 40 organizations, has been meeting since January 1993 to discuss and define a set of library interface standards for message passing. MPIF is not sanctioned or supported by any official standards organization.

The goal of the Message-Passing Interface, simply stated, is to develop a widely used standard for writing message-passing programs. As such the interface should establish a practical, portable, efficient, and flexible standard for message-passing.

This is the final report, Version 1.0, of the Message-Passing Interface Forum. This document contains all the technical features proposed for the interface. This copy of the draft was processed by LATEX on May 5, 1994.

Please send comments on MPI to mpi-comments@mpi-forum.org. Your comment will be forwarded to MPI Forum committee members who will attempt to respond.

# Contents

A	cknov	vledgn	nents	xvi
1	Intr	oducti	on to MPI	1
	1.1		iew and Goals	
	1.2		round of MPI-1.0	
	1.3	0	round of MPI-1.1, MPI-1.2, and MPI-2.0	
	1.4	_	round of MPI-1.3 and MPI-2.1	
	1.5		Should Use This Standard?	
	1.6		Platforms Are Targets For Implementation?	
	1.7		Is Included In The Standard?	
	1.8		Is Not Included In The Standard?	
	1.9		ization of this Document	
	1.9	Organi	ization of this Document	,
2	MPI	Terms	and Conventions	9
	2.1	Docum	nent Notation	9
	2.2	Namin	g Conventions	9
	2.3	Proceed	lure Specification	10
	2.4		tic Terms	
	2.5		Гурез	
		2.5.1	Opaque Objects	1:
		2.5.2	Array Arguments	14
		2.5.3	State	14
		2.5.4	Named Constants	14
		2.5.5	Choice	1
		2.5.6	Addresses	
		2.5.7	File Offsets	
	2.6		age Binding	
	0	2.6.1	Deprecated Names and Functions	
		2.6.2	Fortran Binding Issues	
		2.6.3	C Binding Issues	
		2.6.4	C++ Binding Issues	
		2.6.5	Functions and Macros	
	2.7		ses	
	2.8		Handling	
	2.9		nentation Issues	
	2.9	2.9.1	Independence of Basic Runtime Routines	
			Interaction with Signals	2

# ${\bf Contents}$

A	cknov	vledgments	xvii
1	Intr	oduction to MPI	1
	1.1	Overview and Goals	1
	1.2	Background of MPI-1.0	2
	1.3	Background of MPI-1.1, MPI-1.2, and MPI-2.0	3
	1.4	Background of MPI-1.3 and MPI-2.1	3
	1.5	Who Should Use This Standard?	4
	1.6	What Platforms Are Targets For Implementation?	4
	1.7	What Is Included In The Standard?	5
	1.8	What Is Not Included In The Standard?	5
	1.9	Organization of this Document	6
2	MPI	Terms and Conventions	9
	2.1	Document Notation	9
	2.2	Naming Conventions	9
	2.3	Procedure Specification	10
	2.4	Semantic Terms	11
	2.5	Data Types	12
		2.5.1 Opaque Objects	12
		2.5.2 Array Arguments	14
		2.5.3 State	14
		2.5.4 Named Constants	14
		2.5.5 Choice	15
		2.5.6 Addresses	15
		2.5.7 File Offsets	15
	2.6	Language Binding	15
		2.6.1 Deprecated Names and Functions	16
		2.6.2 Fortran Binding Issues	16
		2.6.3 C Binding Issues	18
		2.6.4 C++ Binding Issues	18
		2.6.5 Functions and Macros	21
	2.7	Processes	22
	2.8	Error Handling	22
	2.9	Implementation Issues	23
		2.9.1 Independence of Basic Runtime Routines	23
		2.9.2 Interaction with Signals	24

V

	2.10	Examp	bles		٠	 •	 	 •	 2
3	Poir		oint Communication						2
	3.1		$uction \dots \dots \dots \dots \dots$						2
	3.2	Blocki	ng Send and Receive Operations						2
		3.2.1	Blocking Send				 		 2
		3.2.2	Message Data						2
		3.2.3	Message Envelope				 		 2
		3.2.4	Blocking Receive						2
		3.2.5	Return Status				 		 3
		3.2.6	Passing MPI_STATUS_IGNORE for Status						3
	3.3		Type Matching and Data Conversion						3
		3.3.1	Type Matching Rules						3
		0.0.1	Type MPI_CHARACTER						3
		3.3.2	Data Conversion						3
	3.4		unication Modes						3
	3.5		tics of Point-to-Point Communication						4
	3.6		Allocation and Usage						4
	5.0	3.6.1	Model Implementation of Buffered Mode						
	3.7								4
	3.7	3.7.1	ocking Communication		•	 ٠	 	 •	 4
			Communication Request Objects						4
		3.7.2	Communication Initiation						4
		3.7.3	Communication Completion						5
		3.7.4	Semantics of Nonblocking Communications .						5
		3.7.5	Multiple Completions	٠	٠	 ٠	 	 •	 5
		3.7.6	Non-destructive Test of status						6
	3.8		and Cancel						6
	3.9		ent Communication Requests						6
			Receive						7
	3.11	Null P	rocesses		٠	 ٠	 	 •	 7
1	Dat	atypes							7
	4.1	Derive	d Datatypes				 		 7
		4.1.1	Type Constructors with Explicit Addresses .				 		 7
		4.1.2	Datatype Constructors				 		 7
		4.1.3	Subarray Datatype Constructor						 8
		4.1.4	Distributed Array Datatype Constructor						8
		4.1.5	Address and Size Functions				 		 9
		4.1.6	Lower-Bound and Upper-Bound Markers				 		 9
		4.1.7	Extent and Bounds of Datatypes						9
		4.1.8	True Extent of Datatypes						9
		4.1.9	Commit and Free						9
		4.1.10	Duplicating a Datatype						10
			Use of General Datatypes in Communication						10
			Correct Use of Addresses						10
			Decoding a Datatype						
			Examples						
	4.2		nd Unpack						

	2.10	Example	es	24				
3	Poir	oint-to-Point Communication 2 1 Introduction 2						
	3.1	.1 Introduction						
	3.2	Blocking	g Send and Receive Operations	26				
		3.2.1 E	Blocking Send	26				
		3.2.2 N	Message Data	27				
			Message Envelope	28				
			Blocking Receive	29				
			Return Status	31				
			Passing MPI_STATUS_IGNORE for Status	33				
	3.3		rpe Matching and Data Conversion	34				
	0.0		Type Matching Rules	34				
			Type MPI_CHARACTER	36				
			Data Conversion	36				
	3.4			38				
	-		nication Modes					
	3.5		cs of Point-to-Point Communication	41				
	3.6		allocation and Usage	45				
			Model Implementation of Buffered Mode	47				
	3.7		king Communication	47				
			Communication Request Objects	49				
			Communication Initiation	49				
			Communication Completion	52				
			Semantics of Nonblocking Communications	56				
			Multiple Completions	57				
		3.7.6 N	Non-destructive Test of status	63				
	3.8	Probe ar	nd Cancel	64				
	3.9	Persister	nt Communication Requests	68				
	3.10		ceive	73				
	3.11	Null Pro	ocesses	75				
	ъ.							
4		atypes	Detet	77				
	4.1		Datatypes	77				
			Type Constructors with Explicit Addresses	79				
			Datatype Constructors	79				
			Subarray Datatype Constructor	87				
			Distributed Array Datatype Constructor	89				
			Address and Size Functions	94				
			Lower-Bound and Upper-Bound Markers	96				
		4.1.7 E	Extent and Bounds of Datatypes	97				
			True Extent of Datatypes	98				
			Commit and Free	99				
			Ouplicating a Datatype	100				
		4.1.11 U	Jse of General Datatypes in Communication	101				
		4.1.12	Correct Use of Addresses	103				
		4.1.13 I	Decoding a Datatype	104				
			Examples	111				
	4.2	Pack and	d Unpack	120				

vi

	4.3	Canoni	cal MPI_PACK and MPI_UNPACK	127
5	Coll	lective	Communication	129
	5.1	Introdu	action and Overview	129
	5.2	Comm	unicator Argument	132
		5.2.1	Specifics for Intracommunicator Collective Operations	132
		5.2.2	Applying Collective Operations to Intercommunicators	
		5.2.3	Specifics for Intercommunicator Collective Operations	
	5.3		Synchronization	
	5.4		ast	
	0.1		Example using MPI_BCAST	
	5.5			
	0.0		Examples using MPI_GATHER, MPI_GATHERV	
	5.6		Examples using WF1_GATHER, WF1_GATHERV	
	5.0			
			Examples using MPI_SCATTER, MPI_SCATTERV	
	5.7		-to-all	
			Examples using MPI_ALLGATHER, MPI_ALLGATHERV	
	5.8		All Scatter/Gather	
	5.9		Reduction Operations	
			Reduce	
		5.9.2	Predefined Reduction Operations	
		5.9.3	Signed Characters and Reductions	
		5.9.4	MINLOC and MAXLOC	164
		5.9.5	User-Defined Reduction Operations	
			Example of User-defined Reduce	170
		5.9.6	All-Reduce	
	5.10	Reduce	-Scatter	173
	5.11	Scan .		174
		5.11.1	Inclusive Scan	174
		5.11.2	Exclusive Scan	175
			Example using MPI_SCAN	
	5.12		tness	
	0.12	001100		111
6		• /	ontexts, Communicators, and Caching	181
	6.1		ection	
			Features Needed to Support Libraries	
		6.1.2	MPI's Support for Libraries	
	6.2	Basic (	Concepts	184
		6.2.1	Groups	184
		6.2.2	Contexts	184
		6.2.3	Intra-Communicators	185
		6.2.4	Predefined Intra-Communicators	185
	6.3	Group	Management	186
		6.3.1	Group Accessors	
		6.3.2	Group Constructors	
		6.3.3	Group Destructors	
	6.4		inicator Management	
	-	6.4.1	Communicator Accessors	

vii

	4.3	Canonical MP	I_PACK and MPI_UNPACK		127
5	Coll	ective Comm			129
	5.1	Introduction and Overview			
	5.2	Communicator	r Argument		132
		5.2.1 Specific	cs for Intracommunicator Collective Operations .		132
		•	ng Collective Operations to Intercommunicators .		133
		110	cs for Intercommunicator Collective Operations .		134
	5.3		ronization		135
	5.4				136
	0.1		le using MPI_BCAST		136
	5.5	-			137
	0.0		les using MPI_GATHER, MPI_GATHERV		140
	5.6	_			147
	5.0		les using MPI_SCATTER, MPI_SCATTERV		149
	5.7		iles using MPI_SCATTER, MPI_SCATTERV		149 $152$
	5.7				
	- 0	_	les using MPI_ALLGATHER, MPI_ALLGATHERV		154
	5.8		tter/Gather		155
	5.9		tion Operations		159
					160
			ned Reduction Operations		161
			Characters and Reductions		163
			OC and MAXLOC		164
			efined Reduction Operations		168
		Examp	le of User-defined Reduce		170
			luce		171
			r		173
	5.11	Scan			174
			ve Scan		174
		5.11.2 Exclusi	ive Scan		175
		5.11.3 Examp	le using MPI_SCAN		176
	5.12	${\it Correctness}$ .			177
_	~	<b>~</b>			
6	<b>Gro</b> 6.1	• /	s, Communicators, and Caching		181
	0.1		es Needed to Support Libraries		181 181
	0.0		Support for Libraries		182
	6.2	-	s		184
		6.2.1 Groups			184
			tts		184
			Communicators		185
			ned Intra-Communicators		185
	6.3		ement		186
			Accessors		186
		$6.3.2  {\rm Group}$	Constructors		187
		6.3.3 Group	Destructors		192
	6.4		r Management		193
		6.4.1 Comm	unicator Accessors		193

vii

		6.4.2	Communicator Constructors	19
		6.4.3	Communicator Destructors	20
	6.5	Motiva	ating Examples	
		6.5.1	Current Practice #1	
		6.5.2	Current Practice #2	
		6.5.3	(Approximate) Current Practice #3	
		6.5.4	Example #4	
		6.5.5	Library Example #1	
		6.5.6	Library Example #2	
	6.6		Communication	
	0.0	6.6.1	Inter-communicator Accessors	
		6.6.2	Inter-communicator Operations	
		6.6.3	Inter-Communication Examples	
		0.0.3	E	21
			Example 1: Three-Group "Pipeline"	21
			Example 2: Three-Group "Ring"	
		G 1:	Example 3: Building Name Service for Intercommunication	
	6.7		lg	
		6.7.1	Functionality	
		6.7.2	Communicators	
		6.7.3	Windows	
		6.7.4	Datatypes	
		6.7.5	Error Class for Invalid Keyval	
		6.7.6	Attributes Example	
	6.8		g Objects	
	6.9	Forma	lizing the Loosely Synchronous Model	23
		6.9.1	Basic Statements	
		6.9.2	Models of Execution	
			Static communicator allocation	23
			Dynamic communicator allocation	24
			The General case	24
7			opologies	24
	7.1		$\operatorname{uction}$	
	7.2		l Topologies	
	7.3		lding in MPI	
	7.4	Overvi	ew of the Functions	24
	7.5	Topolo	ogy Constructors	24
		7.5.1	Cartesian Constructor	24
		7.5.2	Cartesian Convenience Function: MPI_DIMS_CREATE	24
		7.5.3	General (Graph) Constructor	24
		7.5.4	Topology Inquiry Functions	24
		7.5.5	Cartesian Shift Coordinates	25
		7.5.6	Partitioning of Cartesian structures	
		7.5.7	Low-Level Topology Functions	25
	7.6	An Ap	plication Example	

viii

		6.4.2	Communicator Constructors	194
		6.4.3	Communicator Destructors	201
	6.5	Motiva	ating Examples	202
		6.5.1	Current Practice #1	202
		6.5.2	Current Practice #2	203
		6.5.3	(Approximate) Current Practice #3	203
		6.5.4	Example #4	204
		6.5.5	Library Example #1	205
		6.5.6	Library Example #2	207
	6.6	Inter-C	Communication	209
		6.6.1	Inter-communicator Accessors	210
		6.6.2	Inter-communicator Operations	212
		6.6.3	Inter-Communication Examples	214
			Example 1: Three-Group "Pipeline"	214
			Example 2: Three-Group "Ring"	216
			Example 3: Building Name Service for Intercommunication	217
	6.7	Cachir	ng	221
		6.7.1	Functionality	222
		6.7.2	Communicators	223
		6.7.3	Windows	227
		6.7.4	Datatypes	230
		6.7.5	Error Class for Invalid Keyval	233
		6.7.6	Attributes Example	233
	6.8	Namin	ng Objects	235
	6.9	Forma	dizing the Loosely Synchronous Model	239
		6.9.1	Basic Statements	239
		6.9.2	Models of Execution	239
			Static communicator allocation	239
			Dynamic communicator allocation	240
			The General case	240
_	_	_		
7			opologies	241
	7.1		luction	241
	7.2		d Topologies	242
	7.3		dding in MPI	242
	7.4		iew of the Functions	243
	7.5		ogy Constructors	244
		7.5.1	Cartesian Constructor	244
		7.5.2	Cartesian Convenience Function: MPI_DIMS_CREATE	244
		7.5.3	General (Graph) Constructor	246
		7.5.4	Topology Inquiry Functions	248
		7.5.5	Cartesian Shift Coordinates	252
		7.5.6	Partitioning of Cartesian structures	254
	- 0	7.5.7	Low-Level Topology Functions	254
	7.6	An Ap	oplication Example	256

viii

8	MPI	Enviro	nmental Management	25
	8.1	Implem	nentation Information	25
		8.1.1	Version Inquiries	25
		8.1.2	Environmental Inquiries	26
			Tag Values	26
			Host Rank	26
			IO Rank	26
			Clock Synchronization	26
	8.2	Memory	y Allocation	26
	8.3	Error H	Iandling	26
			Error Handlers for Communicators	26
			Error Handlers for Windows	26
			Error Handlers for Files	26
		8.3.4	Freeing Errorhandlers and Retrieving Error Strings	27
	8.4	Error C	Codes and Classes	27
	8.5		Classes, Error Codes, and Error Handlers	27
	8.6	Timers	and Synchronization	27
	8.7		· )	27
		-	Allowing User Functions at Process Termination	28
			Determining Whether MPI Has Finished	28
	8.8		e MPI Process Startup	28
			•	
9	The	Info Ob	oject	28
10	Pro	cess Cr	eation and Management	29
			action	29
			rnamic Process Model	29
	10.2		Starting Processes	29
			The Runtime Environment	29
	10.3		Manager Interface	29
	10.0		Processes in MPI	29
			Starting Processes and Establishing Communication	29
			Starting Multiple Executables and Establishing Communication	30
			Reserved Keys	30
			Spawn Example	30
			Manager-worker Example, Using MPI_COMM_SPAWN	30
	10.4		shing Communication	30
	10.1		Names, Addresses, Ports, and All That	30
			Server Routines	30
			Client Routines	30
			Name Publishing	31
			Reserved Key Values	31
			Client/Server Examples	31
			Simplest Example — Completely Portable	31
			Ocean/Atmosphere - Relies on Name Publishing	31
			Simple Client-Server Example	31
	10.5		Functionality	31
	10.0		Universe Size	31
		10.0.1	OHIVOIDO DIZO	OI

ix

3	MPI	Environmental Management	25
	8.1	Implementation Information	25
		8.1.1 Version Inquiries	25
		8.1.2 Environmental Inquiries	26
		Tag Values	26
		Host Rank	26
		IO Rank	26
		Clock Synchronization	26
	8.2	Memory Allocation	26
	8.3	Error Handling	26
	0.0	8.3.1 Error Handlers for Communicators	26
		8.3.2 Error Handlers for Windows	26
		8.3.3 Error Handlers for Files	26
		8.3.4 Freeing Errorhandlers and Retrieving Error Strings	27
	8.4	Error Codes and Classes	27
	8.5	Error Classes, Error Codes, and Error Handlers	27
	8.6	Timers and Synchronization	27
	8.7	Startup	27
	0.1	8.7.1 Allowing User Functions at Process Termination	28
			28
	8.8		28
	8.8	Portable MPI Process Startup	28
9	The	Info Object	28
10	Pro	cess Creation and Management	29
	10.1	$Introduction \dots \dots$	29
	10.2	The Dynamic Process Model	29
		10.2.1 Starting Processes	29
		10.2.2 The Runtime Environment	29
	10.3	Process Manager Interface	29
		10.3.1 Processes in MPI	29
		10.3.2 Starting Processes and Establishing Communication	29
		10.3.3 Starting Multiple Executables and Establishing Communication	30
		10.3.4 Reserved Keys	30
		10.3.5 Spawn Example	30
		Manager-worker Example, Using MPI_COMM_SPAWN	30
	10.4	Establishing Communication	30
		10.4.1 Names, Addresses, Ports, and All That	30
		10.4.2 Server Routines	30
		10.4.3 Client Routines	30
		10.4.4 Name Publishing	31
		10.4.5 Reserved Key Values	31
		10.4.6 Client/Server Examples	31
		Simplest Example — Completely Portable	31
		Ocean/Atmosphere - Relies on Name Publishing	31
		Simple Client-Server Example	31
	10.5	Other Functionality	31
	10.0	10.5.1 Universe Size	

10.5.2 Singleton MPI_INIT	316
10.5.3 MPI_APPNUM	317
10.5.4 Releasing Connections	318
10.5.5 Another Way to Establish MPI Communication	319
10.0.0 Another way to Establish will Communication	513
11 One-Sided Communications	321
11.1 Introduction	321
11.2 Initialization	322
11.2.1 Window Creation	322
11.2.2 Window Attributes	324
11.3 Communication Calls	325
11.3.1 Put	326
11.3.2 Get	328
11.3.3 Examples	328
11.3.4 Accumulate Functions	331
11.4 Synchronization Calls	333
11.4.1 Fence	338
11.4.2 General Active Target Synchronization	339
11.4.3 Lock	342
11.4.4 Assertions	344
11.4.5 Miscellaneous Clarifications	346
11.5 Examples	346
11.6 Error Handling	348
11.6.1 Error Handlers	348
11.6.2 Error Classes	349
11.7 Semantics and Correctness	349 352
11.7.1 Atomicity	
11.7.2 Progress	352
11.7.3 Registers and Compiler Optimizations	354
12 External Interfaces	357
12.1 Introduction	357
12.2 Generalized Requests	357
12.2.1 Examples	361
12.3 Associating Information with Status	363
12.4 MPI and Threads	365
12.4.1 General	365
12.4.2 Clarifications	366
12.4.3 Initialization	368
12.4.9 Intelatization	900
13 I/O	373
13.1 Introduction	373
13.1.1 Definitions	373
13.2 File Manipulation	375
13.2.1 Opening a File	375
13.2.2 Closing a File	377
13.2.3 Deleting a File	378
13.2.4 Resizing a File	

		10.5.2 S	ngleton MPI_INIT	16
		$10.5.3~{\rm M}$	PI_APPNUM	17
		10.5.4 R	eleasing Connections	18
		10.5.5 A	nother Way to Establish MPI Communication	19
			·	
11	One	-Sided C	ommunications 33	21
	11.1	Introduc	ion	21
	11.2	Initializa	ion	22
		11.2.1 V	indow Creation	22
				24
	11.3			25
	11.0			26
				28
				28
				31
	11.4			33
				38
				39
		11.4.3 L	ock	42
		11.4.4 A	ssertions	44
		11.4.5 N	iscellaneous Clarifications	46
	11.5	Example		46
	11.6	Error Ha	ndling	48
				48
				49
	11 7			49
	11.1			52
				52
			-	54
		11.7.3 K	egisters and Compiler Optimizations	94
12	Exte	ernal Int	orfaces 3	57
				57
				57
	12.2		1	
	10.0		1	61
			8	63
	12.4			65
				65
		12.4.2 C	arifications	66
		12.4.3 In	itialization	68
13	I/O			73
	13.1	Introduc	ion	73
		13.1.1 D	efinitions	73
	13.2	File Man	pulation	75
				75
				77
		13.2.3 D		78
				79

	13.2.5		379
	13.2.6		80
			80
	13.2.8	File Info	82
		Reserved File Hints	883
13.3	File Vi		85
13.4	Data A	Access	887
	13.4.1	Data Access Routines	887
			888
		Synchronism	889
		Coordination	889
		Data Access Conventions	889
	13.4.2		890
	13.4.3	Data Access with Individual File Pointers	94
			899
			100
			02
			03
	13.4.5	Split Collective Data Access Routines	104
13.5	File In	•	10
			12
		V - V	114
	13.5.3		15
			17
			17
	13.5.4		19
13.6		9 1	20
			20
			23
	13.6.3	Progress	23
			23
	13.6.5	Type Matching	24
			24
			24
		V 1	24
	13.6.9		25
			25
			28
13.7	I/O Eı		29
			30
	,		30
			130
		0 1	133

xi

		Preallocating Space for a File	379
	13.2.6	Querying the Size of a File	380
	13.2.7	Querying File Parameters	380
	13.2.8	File Info	382
		Reserved File Hints	383
13.3	File V	iews	385
13.4	Data A	Access	387
	13.4.1	Data Access Routines	387
		Positioning	388
		Synchronism	389
		Coordination	389
		Data Access Conventions	389
	13.4.2	Data Access with Explicit Offsets	390
		Data Access with Individual File Pointers	394
	13.4.4	Data Access with Shared File Pointers	399
		Noncollective Operations	400
		Collective Operations	402
		Seek	403
	13.4.5	Split Collective Data Access Routines	404
13.5		teroperability	410
		Datatypes for File Interoperability	412
		External Data Representation: "external32"	414
		User-Defined Data Representations	415
	10.0.0	Extent Callback	417
		Datarep Conversion Functions	417
	13 5 4	Matching Data Representations	419
13.6		tency and Semantics	420
10.0		File Consistency	420
		Random Access vs. Sequential Files	423
		Progress	423
		Collective File Operations	423
		Type Matching	424
		Miscellaneous Clarifications	424
		MPI_Offset Type	424
		Logical vs. Physical File Layout	424
		File Size	425
		Examples	425
	10.0.10	Asynchronous I/O	428
13.7	I/O E	rror Handling	429
		rror Classes	430
	,	ples	430
10.9		Double Buffering with Split Collective I/O	430
		Subarray Filetype Constructor	433
	10.9.2	Subarray r netype Constitution	40,

xi

14	Pro	iling Interface 43
	14.1	Requirements
	14.2	Discussion
		Logic of the Design
		14.3.1 Miscellaneous Control of Profiling
	14.4	Examples
		14.4.1 Profiler Implementation
		14.4.2 MPI Library Implementation
		Systems with Weak Symbols
		Systems Without Weak Symbols
		14.4.3 Complications
		Multiple Counting
		Linker Oddities
	14.5	Multiple Levels of Interception
	14.0	Multiple Devels of Interception
<b>15</b>	Dep	recated Functions 44
	15.1	Deprecated since MPI-2.0
16		guage Bindings 44
	16.1	C++
		16.1.1 Overview
		16.1.2 Design
		16.1.3 C++ Classes for MPI $\dots \dots \dots$
		16.1.4 Class Member Functions for MPI
		16.1.5 Semantics
		16.1.6 C++ Datatypes
		16.1.7 Communicators
		16.1.8 Exceptions
		16.1.9 Mixed-Language Operability
		16.1.10 Profiling
	16.2	Fortran Support
		16.2.1 Overview
		16.2.2 Problems With Fortran Bindings for MPI
		Problems Due to Strong Typing
		Problems Due to Data Copying and Sequence Association 46
		Special Constants
		Fortran 90 Derived Types
		A Problem with Register Optimization
		16.2.3 Basic Fortran Support
		16.2.4 Extended Fortran Support
		The mpi Module
		No Type Mismatch Problems for Subroutines with Choice Arguments 47
		16.2.5 Additional Support for Fortran Numeric Intrinsic Types 47
		Parameterized Datatypes with Specified Precision and Exponent Range4
		Support for Size-specific MPI Datatypes
		Communication With Size-specific Types
	16.3	Language Interoperability
		16.3.1 Introduction

14	Pro	filing Interface 4	35
	14.1	Requirements	135
	14.2	Discussion	135
	14.3	Logic of the Design	136
		14.3.1 Miscellaneous Control of Profiling	136
	14.4		137
		14.4.1 Profiler Implementation	137
		14.4.2 MPI Library Implementation	138
		Systems with Weak Symbols	138
		Ť	138
			139
			139
			139
	14.5		140
15	Dep	recated Functions 4	41
	15.1	Deprecated since MPI-2.0	141
10	_	D' 1'	
16			<b>49</b>
	10.1		
			149
		3	149
			150
			150
			151
			153
			155
			157
		0 0 1 1	158
		8	158
	16.2	TT	161
			161
		g	162
		0 11 0	163
		1, 0 1	163
			165
		V 1	165
		0 1	166
		* *	168
		11	169
		•	169
		No Type Mismatch Problems for Subroutines with Choice Arguments 4	170
		11 71	170
		Parameterized Datatypes with Specified Precision and Exponent Range	47
		11 1 1	174
			176
	16.3	Language Interoperability	178
			179

		16.3.2	Assumptions
		16.3.3	Initialization
		16.3.4	Transfer of Handles
		16.3.5	Status
		16.3.6	MPI Opaque Objects
			Datatypes
			Callback Functions
			Error Handlers
			Reduce Operations
			Addresses
		16.3.7	Attributes
			Extra State
		16.3.9	Constants
		16.3.10	Interlanguage Communication
	_		D. 11 . 6
A			Bindings Summary 49
	A.1		d Values and Handles
		A.1.1	Defined Constants
		A.1.2	Types
		A.1.3	Prototype definitions
		A.1.4	Deprecated prototype definitions
		A.1.5	Info Keys
		A.1.6	Info Values
	A.2		lings
		A.2.1	Point-to-Point Communication C Bindings
		A.2.2	Datatypes C Bindings
		A.2.3	Collective Communication C Bindings
		A.2.4	Groups, Contexts, Communicators, and Caching C Bindings 51
		A.2.5	Process Topologies C Bindings
		A.2.6	MPI Environmenta Management C Bindings
		A.2.7	The Info Object C Bindings
		A.2.8	Process Creation and Management C Bindings
		A.2.9	One-Sided Communications C Bindings
			External Interfaces C Bindings
			I/O C Bindings
			Language Bindings C Bindings
			Profiling Interface C Bindings
	4.0		Deprecated C Bindings
	A.3		n Bindings
		A.3.1	Point-to-Point Communication Fortran Bindings
		A.3.2	Datatypes Fortran Bindings
		A.3.3	Collective Communication Fortran Bindings
		A.3.4	Groups, Contexts, Communicators, and Caching Fortran Bindings . 52
		A.3.5	Process Topologies Fortran Bindings
		A.3.6	MPI Environmenta Management Fortran Bindings
		A.3.7	The Info Object Fortran Bindings
		A.3.8	Process Creation and Management Fortran Bindings
		A.3.9	One-Sided Communications Fortran Bindings

		16.3.2	Assumptions	. 4	478
		16.3.3	Initialization	. 4	479
		16.3.4	Transfer of Handles	. 4	479
		16.3.5	Status	. 4	482
		16.3.6	MPI Opaque Objects	. 4	483
			Datatypes	. 4	485
			Callback Functions	. 4	485
			Error Handlers	. 4	485
			Reduce Operations	. 4	485
			Addresses	. 4	485
		16.3.7	Attributes	. 4	486
		16.3.8	Extra State	. 4	488
		16.3.9	Constants	. 4	488
		16.3.10	Interlanguage Communication	. 4	489
A			Bindings Summary		191
	A.1		d Values and Handles		491
		A.1.1	Defined Constants		491
		A.1.2	Types		499
			Prototype definitions		500
			Deprecated prototype definitions		504
		A.1.5	Info Keys		504
		A.1.6	Info Values		505
	A.2		lings		506
		A.2.1	Point-to-Point Communication C Bindings		506
		A.2.2	Datatypes C Bindings	. !	507
		A.2.3	Collective Communication C Bindings		509
		A.2.4	Groups, Contexts, Communicators, and Caching C Bindings		510
		A.2.5	Process Topologies C Bindings		513
		A.2.6	MPI Environmenta Management C Bindings		513
		A.2.7	The Info Object C Bindings		514
		A.2.8	Process Creation and Management C Bindings		515
		A.2.9	One-Sided Communications C Bindings		515
			External Interfaces C Bindings		516
			I/O C Bindings		516
			Language Bindings C Bindings		519
			Profiling Interface C Bindings		520
			Deprecated C Bindings		520
	A.3		n Bindings		521
		A.3.1	Point-to-Point Communication Fortran Bindings		521
		A.3.2	Datatypes Fortran Bindings		523
		A.3.3	Collective Communication Fortran Bindings		526
		A.3.4	Groups, Contexts, Communicators, and Caching Fortran Bindings		527
		A.3.5	Process Topologies Fortran Bindings		532
		A.3.6	MPI Environmenta Management Fortran Bindings		533
		A.3.7	The Info Object Fortran Bindings		534
		A.3.8	Process Creation and Management Fortran Bindings		535
		A.3.9	One-Sided Communications Fortran Bindings	. !	536

xiii xiii

A.3.10 External Interfaces Fortran Bindings	537	A.3.10 External Interfaces Fortran Bindings	537
A.3.11 I/O Fortran Bindings	538	A.3.11 I/O Fortran Bindings	538
A.3.12 Language Bindings Fortran Bindings	542	A.3.12 Language Bindings Fortran Bindings	542
A.3.13 Profiling Interface Fortran Bindings	542	A.3.13 Profiling Interface Fortran Bindings	542
A.3.14 Deprecated Fortran Bindings	542	A.3.14 Deprecated Fortran Bindings	542
A.4 C++ Bindings	545	A.4 C++ Bindings	545
A.4.1 Point-to-Point Communication C++ Bindings	545	A.4.1 Point-to-Point Communication C++ Bindings	545
A.4.2 Datatypes C++ Bindings	547	A.4.2 Datatypes C++ Bindings	547
A.4.3 Collective Communication C++ Bindings	549	A.4.3 Collective Communication C++ Bindings	549
A.4.4 Groups, Contexts, Communicators, and Caching $C++$ Bindings	550	A.4.4 Groups, Contexts, Communicators, and Caching $C++$ Bindings	550
A.4.5 Process Topologies C++ Bindings	552	A.4.5 Process Topologies C++ Bindings	552
A.4.6 MPI Environmenta Management C++ Bindings	553	A.4.6 MPI Environmenta Management C++ Bindings	553
A.4.7 The Info Object C++ Bindings	554	A.4.7 The Info Object C++ Bindings	554
A.4.8 Process Creation and Management C++ Bindings		A.4.8 Process Creation and Management C++ Bindings	554
A.4.9 One-Sided Communications C++ Bindings	555	A.4.9 One-Sided Communications C++ Bindings	
A.4.10 External Interfaces C++ Bindings	556	A.4.10 External Interfaces C++ Bindings	556
A.4.11 I/O C++ Bindings	556	A.4.11 I/O C++ Bindings	556
A.4.12 Language Bindings C++ Bindings	560	A.4.12 Language Bindings C++ Bindings	560
A.4.13 Profiling Interface C++ Bindings	560	A.4.13 Profiling Interface C++ Bindings	560
A.4.14 Deprecated C++ Bindings	560	A.4.14 Deprecated C++ Bindings	560
A.4.15 C++ Bindings on all MPI Classes		A.4.15 C++ Bindings on all MPI Classes	560
A.4.16 Construction / Destruction	561	A.4.16 Construction / Destruction	561
A.4.17 Copy / Assignment	561	A.4.17 Copy / Assignment	561
A.4.18 Comparison	561	A.4.18 Comparison	561
A.4.19 Inter-language Operability	561	A.4.19 Inter-language Operability	561
B Change-Log	562	B Change-Log	562
B.1 Changes from Version 2.0 to Version 2.1	562	B.1 Changes from Version 2.0 to Version 2.1	562
Bibliography	567	Bibliography	567
Examples Index	571	Examples Index	571
MPI Constant and Predefined Handle Index	574	MPI Constant and Predefined Handle Index	574
MPI Declarations Index	578	MPI Declarations Index	578
MPI Callback Function Prototype Index	580	MPI Callback Function Prototype Index	580
MPI Function Index	581	MPI Function Index	581

xiv

# List of Figures

5.1	Collective comminucations, an overview	130
5.2	Intercommunicator allgather	134
5.3	Intercommunicator reduce-scatter	135
5.4	Gather example	143
5.5	Gatherv example with strides	142
5.6	Gatherv example, 2-dimensional	142
5.7	Gatherv example, 2-dimensional, subarrays with different sizes	143
5.8	Gatherv example, 2-dimensional, subarrays with different sizes and strides .	145
5.9	Scatter example	150
5.10	Scattery example with strides	151
5.11	Scattery example with different strides and counts	152
5.12	Race conditions with point-to-point and collective communications $\ .\ .\ .\ .$	179
6.1	Intercommunicator create using MPI_COMM_CREATE	197
6.2	$Intercommunicator\ construction with\ MPI\_COMM\_SPLIT\ldots\ldots\ldots\ldots$	200
6.3	Three-group pipeline	214
6.4	Three-group ring	215
7.1	Set-up of process structure for two-dimensional parallel Poisson solver	257
11.1	Active target communication	335
11.2	Active target communication, with weak synchronization	336
11.3	Passive target communication	337
	Active target communication with several processes	341
11.5	Schematic description of window	350
11.6	Symmetric communication	353
	Deadlock situation	353
11.8	No deadlock	354
13.1	Etypes and filetypes	374
13.2	Partitioning a file among parallel processes	374
13.3	Displacements	386
13.4	Example array file layout	433
195	Everyple level array flature for process 1	499

# List of Figures

5.1	Collective comminucations, an overview	
5.2	$\label{thm:communicator} Intercommunicator \ all gather \ . \ . \ . \ . \ . \ . \ . \ . \ . \ $	13
5.3	lem:lem:lem:lem:lem:lem:lem:lem:lem:lem:	13
5.4	Gather example	14
5.5	Gatherv example with strides	14
5.6	Gatherv example, 2-dimensional	14
5.7	Gatherv example, 2-dimensional, subarrays with different sizes $\ \ldots \ \ldots$	14
5.8	Gatherv example, 2-dimensional, subarrays with different sizes and strides $.$	14
5.9	Scatter example	15
5.10	Scattery example with strides	15
5.11	Scatterv example with different strides and counts	15
5.12	Race conditions with point-to-point and collective communications $\ \ldots \ \ldots$	17
6.1	Intercommunicator create using MPI_COMM_CREATE	19
6.2	Intercommunicator constructionwith MPI_COMM_SPLIT	20
6.3	Three-group pipeline	21
6.4	Three-group ring	21
7.1	Set-up of process structure for two-dimensional parallel Poisson solver	25
11.1	Active target communication	33
	Active target communication, with weak synchronization	33
11.3	Passive target communication	33
11.4	Active target communication with several processes	34
11.5	Schematic description of window	35
	$Symmetric\ communication\ .\ .\ .\ .\ .\ .\ .\ .\ .\ .\ .\ .\ .\$	35
	Deadlock situation	35
11.8	No deadlock	35
13.1	Etypes and filetypes	37
13.2	Partitioning a file among parallel processes	37
	Displacements	
13.4	Example array file layout	43
	Example local array filetype for process 1	

xv xv

# List of Tables

2.1	Deprecated constructs	17
3.1 3.2	Predefined MPI datatypes corresponding to Fortran datatypes Predefined MPI datatypes corresponding to C datatypes	
4.1	combiner values returned from MPI_TYPE_GET_ENVELOPE $\ \ldots \ \ldots$	106
6.1	$MPI\_COMM\_*$ Function Behavior (in Inter-Communication Mode)	211
8.1 8.2	Error classes (Part 1)	
11.1	Error classes in one-sided communication routines $\ \ldots \ \ldots \ \ldots$	349
13.2	Data access routines	416
16.2	C++ names for the MPI C and C++ predefined datatypes	

# List of Tables

2.1	Deprecated constructs	1
3.1		2
4.1	combiner values returned from MPI_TYPE_GET_ENVELOPE	10
6.1	$MPI\_COMM\_*$ Function Behavior (in Inter-Communication Mode)	21
8.1 8.2		
11.	.1 Error classes in one-sided communication routines	349
13.	1 Data access routines	41
16.	1.1 C++ names for the MPI C and C++ predefined datatypes	

xvi xvi

# Acknowledgments

This document represents the work of many people who have served on the MPI Forum. The meetings have been attended by dozens of people from many parts of the world. It is the hard and dedicated work of this group that has led to the MPI standard.

The technical development was carried out by subgroups, whose work was reviewed by the full committee. During the period of development of the Message-Passing Interface (MPI), many people helped with this effort.

Those who served as primary coordinators in MPI-1.0 and MPI-1.1 are:

- Jack Dongarra, David Walker, Conveners and Meeting Chairs
- Ewing Lusk, Bob Knighten, Minutes
- Marc Snir, William Gropp, Ewing Lusk, Point-to-Point Communications
- Al Geist, Marc Snir, Steve Otto, Collective Communications
- Steve Otto, Editor
- Rolf Hempel, Process Topologies
- Ewing Lusk, Language Binding
- William Gropp, Environmental Management
- James Cownie, Profiling
- Tony Skjellum, Lyndon Clarke, Marc Snir, Richard Littlefield, Mark Sears, Groups, Contexts, and Communicators
- Steven Huss-Lederman, Initial Implementation Subset

The following list includes some of the active participants in the  $\mathsf{MPI}\text{-}1.0$  and  $\mathsf{MPI}\text{-}1.1$  process not mentioned above.

Ed Anderson Scott Berryman Jim Feeney	Robert Babb Rob Bjornson Vince Fernando	Joe Baron Nathan Doss Sam Fineberg	Eric Barszcz Anne Elster Jon Flower
Daniel Frye	Ian Glendinning	Adam Greenberg	Robert Harrison
Leslie Hart	Tom Haupt	Don Heller	Tom Henderson
Alex Ho	C.T. Howard Ho	Gary Howell	John Kapenga
James Kohl	Susan Krauss	Bob Leary	Arthur Maccabe
Peter Madams	Alan Mainwaring	Oliver McBryan	Phil McKinley
Charles Mosher	Dan Nessett	Peter Pacheco	Howard Palmer
Paul Pierce	Sanjay Ranka	Peter Rigsbee	Arch Robison
Erich Schikuta	Ambuj Singh	Alan Sussman	Robert Tomlinson
Robert G. Voigt	Dennis Weeks	Stephen Wheat	Steve Zenith

# Acknowledgments

This document represents the work of many people who have served on the MPI Forum. The meetings have been attended by dozens of people from many parts of the world. It is the hard and dedicated work of this group that has led to the MPI standard.

The technical development was carried out by subgroups, whose work was reviewed by the full committee. During the period of development of the Message-Passing Interface (MPI), many people helped with this effort.

Those who served as primary coordinators in MPI-1.0 and MPI-1.1 are:

- Jack Dongarra, David Walker, Conveners and Meeting Chairs
- Ewing Lusk, Bob Knighten, Minutes
- Marc Snir, William Gropp, Ewing Lusk, Point-to-Point Communications
- Al Geist, Marc Snir, Steve Otto, Collective Communications
- Steve Otto, Editor
- Rolf Hempel, Process Topologies
- Ewing Lusk, Language Binding
- William Gropp, Environmental Management
- James Cownie, Profiling
- Tony Skjellum, Lyndon Clarke, Marc Snir, Richard Littlefield, Mark Sears, Groups, Contexts, and Communicators
- Steven Huss-Lederman, Initial Implementation Subset

The following list includes some of the active participants in the  $\mathsf{MPI}\text{-}1.0$  and  $\mathsf{MPI}\text{-}1.1$  process not mentioned above.

Ed Anderson	Robert Babb	Joe Baron	Eric Barszcz
Scott Berryman	Rob Bjornson	Nathan Doss	Anne Elster
Jim Feeney	Vince Fernando	Sam Fineberg	Jon Flower
Daniel Frye	Ian Glendinning	Adam Greenberg	Robert Harrison
Leslie Hart	Tom Haupt	Don Heller	Tom Henderson
Alex Ho	C.T. Howard Ho	Gary Howell	John Kapenga
James Kohl	Susan Krauss	Bob Leary	Arthur Maccabe
Peter Madams	Alan Mainwaring	Oliver McBryan	Phil McKinley
Charles Mosher	Dan Nessett	Peter Pacheco	Howard Palmer
Paul Pierce	Sanjay Ranka	Peter Rigsbee	Arch Robison
Erich Schikuta	Ambuj Singh	Alan Sussman	Robert Tomlinson
Robert G. Voigt	Dennis Weeks	Stephen Wheat	Steve Zenith

11

The University of Tennessee and Oak Ridge National Laboratory made the draft available by anonymous FTP mail servers and were instrumental in distributing the document.

The work on the MPI-1 standard was supported in part by ARPA and NSF under grant ASC-9310330, the National Science Foundation Science and Technology Center Cooperative Agreement No. CCR-8809615, and by the Commission of the European Community through Esprit project P6643 (PPPE).

#### MPI-1.2 and MPI-2.0:

12 13

14 15

16 17

18

19 20

21 22

23

24

25

26 27

28

29 30

33 34 35

Those who served as primary coordinators in MPI-1.2 and MPI-2.0 are:

- Ewing Lusk, Convener and Meeting Chair
- Steve Huss-Lederman, Editor
- Ewing Lusk, Miscellany
- Bill Saphir, Process Creation and Management
- Marc Snir, One-Sided Communications
- Bill Gropp and Anthony Skjellum, Extended Collective Operations
- Steve Huss-Lederman, External Interfaces
- Bill Nitzberg, I/O
- Andrew Lumsdaine, Bill Saphir, and Jeff Squyres, Language Bindings
- Anthony Skjellum and Arkady Kanevsky, Real-Time

The following list includes some of the active participants who attended MPI-2 Forum meetings and are not mentioned above.

Greg Astfalk	Robert Babb	Ed Benson	Rajesh Bordawekar
Pete Bradley	Peter Brennan	Ron Brightwell	Maciej Brodowicz
Eric Brunner	Greg Burns	Margaret Cahir	Pang Chen
Ying Chen	Albert Cheng	Yong Cho	Joel Clark
Lyndon Clarke	Laurie Costello	Dennis Cottel	Jim Cownie
Zhenqian Cui	Suresh Damodaran-Kar	nal	Raja Daoud
Judith Devaney	David DiNucci	Doug Doefler	Jack Dongarra
Terry Dontje	Nathan Doss	Anne Elster	Mark Fallon
Karl Feind	Sam Fineberg	Craig Fischberg	Stephen Fleischman
Ian Foster	Hubertus Franke	Richard Frost	Al Geist
Robert George	David Greenberg	John Hagedorn	Kei Harada
Leslie Hart	Shane Hebert	Rolf Hempel	Tom Henderson
Alex Ho	Hans-Christian Hoppe	Joefon Jann	Terry Jones
Karl Kesselman	Koichi Konishi	Susan Kraus	Steve Kubica
Steve Landherr	Mario Lauria	Mark Law	Juan Leon
Lloyd Lewins	Zivang Lu	Bob Madahar	Peter Madams

The University of Tennessee and Oak Ridge National Laboratory made the draft available by anonymous FTP mail servers and were instrumental in distributing the document.

The work on the MPI-1 standard was supported in part by ARPA and NSF under grant ASC-9310330, the National Science Foundation Science and Technology Center Cooperative Agreement No. CCR-8809615, and by the Commission of the European Community through Esprit project P6643 (PPPE).

#### MPI-1.2 and MPI-2.0:

15

17

22

23

24

Those who served as primary coordinators in MPI-1.2 and MPI-2.0 are:

- Ewing Lusk, Convener and Meeting Chair
- Steve Huss-Lederman, Editor
- Ewing Lusk, Miscellany
- Bill Saphir, Process Creation and Management
- Marc Snir, One-Sided Communications
- Bill Gropp and Anthony Skjellum, Extended Collective Operations
- Steve Huss-Lederman, External Interfaces
- Bill Nitzberg, I/O
- Andrew Lumsdaine, Bill Saphir, and Jeff Squyres, Language Bindings
- Anthony Skjellum and Arkady Kanevsky, Real-Time

The following list includes some of the active participants who attended MPI-2 Forum meetings and are not mentioned above.

02				
33	Greg Astfalk	Robert Babb	Ed Benson	Rajesh Bordawekar
34	Pete Bradley	Peter Brennan	Ron Brightwell	Maciej Brodowicz
35	Eric Brunner	Greg Burns	Margaret Cahir	Pang Chen
36	Ying Chen	Albert Cheng	Yong Cho	Joel Clark
37	Lyndon Clarke	Laurie Costello	Dennis Cottel	Jim Cownie
38	Zhenqian Cui	Suresh Damodaran-Kan	nal	Raja Daoud
39	Judith Devaney	David DiNucci	Doug Doefler	Jack Dongarra
40	Terry Dontje	Nathan Doss	Anne Elster	Mark Fallon
41	Karl Feind	Sam Fineberg	Craig Fischberg	Stephen Fleischman
42	Ian Foster	Hubertus Franke	Richard Frost	Al Geist
43	Robert George	David Greenberg	John Hagedorn	Kei Harada
44	Leslie Hart	Shane Hebert	Rolf Hempel	Tom Henderson
45	Alex Ho	Hans-Christian Hoppe	Joefon Jann	Terry Jones
46	Karl Kesselman	Koichi Konishi	Susan Kraus	Steve Kubica
47	Steve Landherr	Mario Lauria	Mark Law	Juan Leon
48	Lloyd Lewins	Ziyang Lu	Bob Madahar	Peter Madams

xviii

xviii

John May	Oliver McBryan	Brian McCandless	Tyce McLarty	1
Thom McMahon	Harish Nag	Nick Nevin	Jarek Nieplocha	2
Ron Oldfield	Peter Ossadnik	Steve Otto	Peter Pacheco	3
Yoonho Park	Perry Partow	Pratap Pattnaik	Elsie Pierce	4
Paul Pierce	Heidi Poxon	Jean-Pierre Prost	Boris Protopopov	5
James Pruyve	Rolf Rabenseifner	Joe Rieken	Peter Rigsbee	6
Tom Robey	Anna Rounbehler	Nobutoshi Sagawa	Arindam Saha	7
Eric Salo	Darren Sanders	Eric Sharakan	Andrew Sherman	8
Fred Shirley	Lance Shuler	A. Gordon Smith	Ian Stockdale	9
David Taylor	Stephen Taylor	Greg Tensa	Rajeev Thakur	10
Marydell Tholburn	Dick Treumann	Simon Tsang	Manuel Ujaldon	11
David Walker	Jerrell Watts	Klaus Wolf	Parkson Wong	12
Dave Wright				13
The MPI Forum	also acknowledges ar	nd appreciates the val	luable input from people via	14
e-mail and in person.	Ö	11		15
Ī				16
The following ins	stitutions supported	the MPI-2 effort thro	ugh time and travel support	17
for the people listed a				18
				19 20
Argonne Nationa	-			
Bolt, Beranek, ar				21
California Institu	0.0			22
Center for Comp	9			23
Convex Compute	er Corporation			25
Cray Research	-t C			26
Digital Equipmen	nect Solutions, Inc.			27
•	lel Computing Centr	0		28
General Electric		е		29
	- 0	r Information Techno	nlow.	30
Hewlett-Packard	research Center to	i information recime	лоду	31
Hitachi				32
Hughes Aircraft	Company			33
Intel Corporation	- "			34
International Bus				35
Khoral Research				36
	ore National Labora	tory		37
Los Alamos National		v		38
MPI Software Te	chology, Inc.			39
Mississippi State	University			40
NEC Corporation	n			41
National Aerona	utics and Space Adn	ninistration		42
National Energy	Research Scientific (	Computing Center		43
National Institut	e of Standards and	Гесhnology		44
National Oceanic	and Atmospheric A	dminstration		45
Oak Ridge Natio	nal Laboratory			46
Ohio State Unive				47
PALLAS GmbH				48

John May	Oliver McBryan	Brian McCandless	Tyce McLarty	1
Thom McMahon	Harish Nag	Nick Nevin	Jarek Nieplocha	2
Ron Oldfield	Peter Ossadnik	Steve Otto	Peter Pacheco	3
Yoonho Park	Perry Partow	Pratap Pattnaik	Elsie Pierce	4
Paul Pierce	Heidi Poxon	Jean-Pierre Prost	Boris Protopopov	5
James Pruyve	Rolf Rabenseifner	Joe Rieken	Peter Rigsbee	6
Tom Robey	Anna Rounbehler	Nobutoshi Sagawa	Arindam Saha	7
Eric Salo	Darren Sanders	Eric Sharakan	Andrew Sherman	8
Fred Shirley	Lance Shuler	A. Gordon Smith	Ian Stockdale	9
David Taylor	Stephen Taylor	Greg Tensa	Rajeev Thakur	10
Marydell Tholburn	Dick Treumann	Simon Tsang	Manuel Ujaldon	11
David Walker	Jerrell Watts	Klaus Wolf	Parkson Wong	12
Dave Wright				13
The MDI Forum	also admowledges ar	d appropriates the ve	luable input from people via	14
e-mail and in person.	also acknowledges at	id appreciates the va	idable input from people via	15
e-man and in person.				16
The following in	titutions supported	the MDI 2 effort three	ugh time and travel support	17
for the people listed a		the Wil i-2 enort thro	agn time and traver support	18
for the people listed a	above.			19
Argonne Nationa	al Laboratory			20
Bolt, Beranek, a	nd Newman			21
California Institu	ite of Technology			22
Center for Comp	outing Sciences			23
Convex Compute	er Corporation			24
Cray Research				25
Digital Equipme	•			26
•	meet Solutions, Inc.			27
0	lel Computing Centr	e		28
General Electric				29
	l Research Center for	r Information Techno	ology	30
Hewlett-Packard				31
Hitachi	~			32
Hughes Aircraft				33
Intel Corporation				34
International Bu	siness Machines			35
Khoral Research	NT 1 T 1			36
	nore National Labora	itory		37
Los Alamos Nati				38
MPI Software Te	00 /			39
Mississippi State	-			40
NEC Corporatio		, ,.		42
	utics and Space Adm			42
	Research Scientific (	- "		43
	e of Standards and	0.0		
	and Atmospheric A	aminstration		45 46
Oak Ridge Natio				46
Ohio State Unive	ersity			48
PALLAS GmbH				40

xix xix

Pacific Northwest National Laboratory Pratt & Whitney San Diego Supercomputer Center Sanders, A Lockheed-Martin Company Sandia National Laboratories Schlumberger Scientific Computing Associates, Inc. Silicon Graphics Incorporated Sky Computers 10 Sun Microsystems Computer Corporation 11 Syracuse University 12 The MITRE Corporation 13 Thinking Machines Corporation 14 United States Navy 15 University of Colorado 16 University of Denver 17 University of Houston 18 University of Illinois 19 University of Maryland 20 University of Notre Dame 21 University of San Fransisco  $^{22}$ University of Stuttgart Computing Center 23 University of Wisconsin 24

> MPI-2 operated on a very tight budget (in reality, it had no budget when the first meeting was announced). Many institutions helped the MPI-2 effort by supporting the efforts and travel of the members of the MPI Forum. Direct support was given by NSF and DARPA under NSF contract CDA-9115428 for travel by U.S. academic participants and Esprit under project HPC Standards (21111) for European participants.

MPI-1.3 and MPI-2.1:

25

27

28

29

30

33

34 35

36 37

38

39 40

41

42

43

44 45

46

47

The editors and organizers of the combined documents have been:

- Richard Graham, Convener and Meeting Chair
- Jack Dongarra, Steering Committee
- Al Geist, Steering Committee
- Bill Gropp, Steering Committee
- · Rainer Keller, Merge of MPI-1.3
- Andrew Lumsdaine, Steering Committee
- Ewing Lusk, Steering Committee, MPI-1.1-Errata (Oct. 12, 1998) MPI-2.1-Errata Ballots 1, 2 (May 15, 2002)

XX

Pratt & Whitney San Diego Supercomputer Center Sanders, A Lockheed-Martin Company Sandia National Laboratories Schlumberger Scientific Computing Associates, Inc. Silicon Graphics Incorporated Sky Computers Sun Microsystems Computer Corporation 11 Syracuse University 12 The MITRE Corporation 13 Thinking Machines Corporation United States Navy 14 15 University of Colorado University of Denver 17 University of Houston University of Illinois University of Maryland University of Notre Dame University of San Fransisco 22 University of Stuttgart Computing Center 23 University of Wisconsin 24 25

Pacific Northwest National Laboratory

MPI-2 operated on a very tight budget (in reality, it had no budget when the first meeting was announced). Many institutions helped the MPI-2 effort by supporting the efforts and travel of the members of the MPI Forum. Direct support was given by NSF and DARPA under NSF contract CDA-9115428 for travel by U.S. academic participants and Esprit under project HPC Standards (21111) for European participants.

MPI-1.3 and MPI-2.1:

41

42

46

47

The editors and organizers of the combined documents have been:

- Richard Graham, Convener and Meeting Chair
- Jack Dongarra, Steering Committee
- Al Geist, Steering Committee
- Bill Gropp, Steering Committee
  - Rainer Keller, Merge of MPI-1.3
  - Andrew Lumsdaine, Steering Committee
- Ewing Lusk, Steering Committee, MPI-1.1-Errata (Oct. 12, 1998) MPI-2.1-Errata Ballots 1, 2 (May 15, 2002)

Rolf Rabenseifner, Steering Committee, Merge of MPI-2.1 and MPI-2.1-Errata Ballots 3, 4 (2008)
 All chapters have been revisited to achieve a consistent MPI-2.1 text. Those who served as authors for the necessary modifications are:

Bill Gropp, Frontmatter, Introduction, and Bibliography
 Richard Graham, Point-to-Point Communications

Adam Moody, Collective Communication

• Richard Treumann, Groups, Contexts, and Communicators

• Jesper Larsson Träff, Process Topologies, Info-Object, and One-Sided Communications

• George Bosilca, Environmental Management

• David Solt, Process Creation and Management

• Bronis de Supinski, External Interfaces, and Profiling

• Rajeev Thakur, I/O

• Jeff Squyres, Language Bindings

• Rolf Rabenseifner, Deprecated Functions, and Annex Change-Log

• Alexander Supalov and Denis Nagomy, Annex Language bindings

The following list includes some of the active participants who attended MPI-2 Forum meetings and in the e-mail discussions of the errata items and are not mentioned above.

			29
Pavan Balaji	Purushotham V. Bangalore	Brian Barrett	Richard Barrett 30
Christian Bell	Robert Blackmore	Gil Bloch	Ron Brightwell 31
Jeffrey Brown	Darius Buntinas	Jonathan Carter	Nathan DeBardeleben
Terry Dontje	Gabor Dozsa	Edric Ellis	Karl Feind 33
Edgar Gabriel	Patrick Geoffray	David Gingold	Dave Goodell
Erez Haba	Robert Harrison	Thomas Herault	Steve Hodson 35
Torsten Hoefler	Joshua Hursey	Yann Kalemkarian	Matthew Koop 36
Quincey Koziol	Sameer Kumar	Miron Livny	Kannan Narasimhan 37
Mark Pagel	Avneesh Pant	Steve Poole	Howard Pritchard 38
Craig Rasmussen	Hubert Ritzdorf	Rob Ross	Tony Skjellum
Brian Smith	Vinod Tipparaju	Jesper Larsson Träff	Keith Underwood 40
	"	=	40

The MPI Forum also acknowledges and appreciates the valuable input from people via e-mail and in person.

The following institutions supported the MPI-2 effort through time and travel support for the people listed above.

Argonne National Laboratory Bull  Rolf Rabenseifner, Steering Committee, Merge of MPI-2.1 and MPI-2.1-Errata Ballots 3, 4 (2008)

All chapters have been revisited to achieve a consistent  $\mathsf{MPI-2.1}$  text. Those who served as authors for the necessary modifications are:

• Bill Gropp, Frontmatter, Introduction, and Bibliography

• Richard Graham, Point-to-Point Communications

• Adam Moody, Collective Communication

• Richard Treumann, Groups, Contexts, and Communicators

 Jesper Larsson Träff, Process Topologies, Info-Object, and One-Sided Communications

• George Bosilca, Environmental Management

• David Solt, Process Creation and Management

• Bronis de Supinski, External Interfaces, and Profiling

• Rajeev Thakur, I/O

• Jeff Squyres, Language Bindings

• Rolf Rabenseifner, Deprecated Functions, and Annex Change-Log

Alexander Supalov and Denis Nagomy, Annex Language bindings

The following list includes some of the active participants who attended MPI-2 Forum meetings and in the e-mail discussions of the errata items and are not mentioned above.

Pavan Balaji	Purushotham V. Bangalore	Brian Barrett	Richard Barrett
Christian Bell	Robert Blackmore	Gil Bloch	Ron Brightwell
Jeffrey Brown	Darius Buntinas	Jonathan Carter	Nathan DeBardeleber
Terry Dontje	Gabor Dozsa	Edric Ellis	Karl Feind
Edgar Gabriel	Patrick Geoffray	David Gingold	Dave Goodell
Erez Haba	Robert Harrison	Thomas Herault	Steve Hodson
Torsten Hoefler	Joshua Hursey	Yann Kalemkarian	Matthew Koop
Quincey Koziol	Sameer Kumar	Miron Livny	Kannan Narasimhan
Mark Pagel	Avneesh Pant	Steve Poole	Howard Pritchard
Craig Rasmussen	Hubert Ritzdorf	Rob Ross	Tony Skjellum
Brian Smith	Vinod Tipparaju	Jesper Larsson Träff	Keith Underwood

The  $\mathsf{MPI}$  Forum also acknowledges and appreciates the valuable input from people via e-mail and in person.

The following institutions supported the MPI-2 effort through time and travel support for the people listed above.

Argonne National Laboratory Bull

47

1	Cisco Systems, Inc.	1	Cisco Systems, Inc.
2	Cray Incorporation	2	Cray Incorporation
3	HDF Group	3	HDF Group
4	Hewlett-Packard	4	Hewlett-Packard
5	IBM T.J. Watson Research	5	IBM T.J. Watson Research
6	Indiana University	6	Indiana University
7	Indiana University	7	Indiana University
8	Institut National de Recherche en Informatique et Automatique (INRIA)	8	Institut National de Recherche en Informatique et Automatique (INRIA)
9	Intel Corporation	9	Intel Corporation
10	Lawrence Berkeley National Laboratory	10	Lawrence Berkeley National Laboratory
11	Lawrence Livermore National Laboratory	11	Lawrence Livermore National Laboratory
12	Los Alamos National Laboratory	12	Los Alamos National Laboratory
13	Mathworks	13	Mathworks
14	Mellanox Technologies	14	Mellanox Technologies
15	Microsoft	15	Microsoft
16	Myricom	16	Myricom
17	NEC Laboratories Europe, NEC Europe Ltd.	17	NEC Laboratories Europe, NEC Europe Ltd.
18	Oak Ridge National Laboratory	18	Oak Ridge National Laboratory
19	Ohio State University	19	Ohio State University
20	Pacific Northwest National Laboratory	20	Pacific Northwest National Laboratory
21	QLogic Corporation	21	QLogic Corporation
22	Sandia National Laboratories	22	Sandia National Laboratories
23	SiCortex	23	SiCortex
24	Silicon Graphics Incorporation	24	Silicon Graphics Incorporation
25	Sun Microsystem	25	Sun Microsystem
26	University of Barcelona (UAB), Dept. of Computer and Information Sciences	26	University of Barcelona (UAB), Dept. of Computer and Information Sciences
27	University of Houston	27	University of Houston
28	University of Illinois at Urbana-Champaign	28	University of Illinois at Urbana-Champaign
29	University of Stuttgart, High Performance Computing Center Stuttgart (HLRS)	29	University of Stuttgart, High Performance Computing Center Stuttgart (HLRS)
30	University of Tennessee, Knoxville	30	University of Tennessee, Knoxville
31	University of Wisconsin	31	University of Wisconsin
32	Onversity of Wisconsin	32	Oliversity of Wisconsin
33		33	
34	In addition, the HDF Group provided travel support for one U.S. academic.	34	In addition, the HDF Group provided travel support for one U.S. academic.
35		35	
36		36	
37		37	
38		38	
39		39	
40		40	
41		41	
42		42	
43		43	
44		44	
45		45	
46		46	
47		47	
48		48	
	xxii		xxii

# Chapter 1

# Introduction to MPI

#### 1.1 Overview and Goals

MPI (Message-Passing Interface) is a message-passing library interface specification. All parts of this definition are significant. MPI addresses primarily the message-passing parallel programming model, in which data is moved from the address space of one process to that of another process through cooperative operations on each process. (Extensions to the "classical" message-passing model are provided in collective operations, remote-memory access operations, dynamic process creation, and parallel I/O.) MPI is a specification, not an implementation; there are multiple implementations of MPI. This specification is for a library interface; MPI is not a language, and all MPI operations are expressed as functions, subroutines, or methods, according to the appropriate language bindings, which for C, C++, Fortran-77, and Fortran-95, are part of the MPI standard. The standard has been defined through an open process by a community of parallel computing vendors, computer scientists, and application developers. The next few sections provide an overview of the history of MPI's development.

The main advantages of establishing a message-passing standard are portability and ease of use. In a distributed memory communication environment in which the higher level routines and/or abstractions are built upon lower level message-passing routines the benefits of standardization are particularly apparent. Furthermore, the definition of a message-passing standard, such as that proposed here, provides vendors with a clearly defined base set of routines that they can implement efficiently, or in some cases provide hardware support for, thereby enhancing scalability.

The goal of the Message-Passing Interface simply stated is to develop a widely used standard for writing message-passing programs. As such the interface should establish a practical, portable, efficient, and flexible standard for message passing.

A complete list of goals follows.

- Design an application programming interface (not necessarily for compilers or a system implementation library).
- Allow efficient communication: Avoid memory-to-memory copying, allow overlap of computation and communication, and offload to communication co-processor, where available.
- Allow for implementations that can be used in a heterogeneous environment.

## Chapter 1

# Introduction to MPI

#### 1.1 Overview and Goals

MPI (Message-Passing Interface) is a message-passing library interface specification. All parts of this definition are significant. MPI addresses primarily the message-passing parallel programming model, in which data is moved from the address space of one process to that of another process through cooperative operations on each process. (Extensions to the "classical" message-passing model are provided in collective operations, remote-memory access operations, dynamic process creation, and parallel I/O.) MPI is a specification, not an implementation; there are multiple implementations of MPI. This specification is for a library interface; MPI is not a language, and all MPI operations are expressed as functions, subroutines, or methods, according to the appropriate language bindings, which for C, C++, Fortran-77, and Fortran-95, are part of the MPI standard. The standard has been defined through an open process by a community of parallel computing vendors, computer scientists, and application developers. The next few sections provide an overview of the history of MPI's development.

The main advantages of establishing a message-passing standard are portability and ease of use. In a distributed memory communication environment in which the higher level routines and/or abstractions are built upon lower level message-passing routines the benefits of standardization are particularly apparent. Furthermore, the definition of a message-passing standard, such as that proposed here, provides vendors with a clearly defined base set of routines that they can implement efficiently, or in some cases provide hardware support for, thereby enhancing scalability.

The goal of the Message-Passing Interface simply stated is to develop a widely used standard for writing message-passing programs. As such the interface should establish a practical, portable, efficient, and flexible standard for message passing.

A complete list of goals follows.

- Design an application programming interface (not necessarily for compilers or a system implementation library).
- Allow efficient communication: Avoid memory-to-memory copying, allow overlap of computation and communication, and offload to communication co-processor, where available.
- Allow for implementations that can be used in a heterogeneous environment.

10 11

12

13

15

17

18

22

23 24

25

29

34

35

36

39

41 42

44

47

- Allow convenient C, C++, Fortran-77, and Fortran-95 bindings for the interface.
- Assume a reliable communication interface: the user need not cope with communication failures. Such failures are dealt with by the underlying communication subsystem.
- Define an interface that can be implemented on many vendor's platforms, with no significant changes in the underlying communication and system software.
- Semantics of the interface should be language independent.
- The interface should be designed to allow for thread safety.

### 1.2 Background of MPI-1.0

MPI sought to make use of the most attractive features of a number of existing messagepassing systems, rather than selecting one of them and adopting it as the standard. Thus, MPI was strongly influenced by work at the IBM T. J. Watson Research Center [1, 2], Intel's NX/2 [38], Express [12], nCUBE's Vertex [34], p4 [7, 8], and PARMACS [5, 9]. Other important contributions have come from Zipcode [40, 41], Chimp [16, 17], PVM [4, 14], Chameleon [25], and PICL [24].

The MPI standardization effort involved about 60 people from 40 organizations mainly from the United States and Europe. Most of the major vendors of concurrent computers were involved in MPI, along with researchers from universities, government laboratories, and industry. The standardization process began with the Workshop on Standards for Message-Passing in a Distributed Memory Environment, sponsored by the Center for Research on Parallel Computing, held April 29-30, 1992, in Williamsburg, Virginia [48]. At this workshop the basic features essential to a standard message-passing interface were discussed, and a working group established to continue the standardization process.

A preliminary draft proposal, known as MPI1, was put forward by Dongarra, Hempel, Hey, and Walker in November 1992, and a revised version was completed in February 1993 [15]. MPI1 embodied the main features that were identified at the Williamsburg workshop as being necessary in a message passing standard. Since MPI1 was primarily intended to promote discussion and "get the ball rolling," it focused mainly on point-to-point communications. MPI1 brought to the forefront a number of important standardization issues, but did not include any collective communication routines and was not thread-safe.

In November 1992, a meeting of the MPI working group was held in Minneapolis, at which it was decided to place the standardization process on a more formal footing, and to generally adopt the procedures and organization of the High Performance Fortran Forum. Subcommittees were formed for the major component areas of the standard, and an email discussion service established for each. In addition, the goal of producing a draft MPI standard by the Fall of 1993 was set. To achieve this goal the MPI working group met every 6 weeks for two days throughout the first 9 months of 1993, and presented the draft MPI standard at the Supercomputing 93 conference in November 1993. These meetings and the email discussion together constituted the MPI Forum, membership of which has been open to all members of the high performance computing community.

- Allow convenient C. C++, Fortran-77, and Fortran-95 bindings for the interface.
- Assume a reliable communication interface: the user need not cope with communication failures. Such failures are dealt with by the underlying communication subsystem.
- Define an interface that can be implemented on many vendor's platforms, with no significant changes in the underlying communication and system software.
- Semantics of the interface should be language independent
- The interface should be designed to allow for thread safety.

#### 1.2 Background of MPI-1.0

2

11

12

13

14

47

MPI sought to make use of the most attractive features of a number of existing messagepassing systems, rather than selecting one of them and adopting it as the standard. Thus, MPI was strongly influenced by work at the IBM T. J. Watson Research Center [1, 2], Intel's NX/2 [38], Express [12], nCUBE's Vertex [34], p4 [7, 8], and PARMACS [5, 9]. Other important contributions have come from Zipcode [40, 41], Chimp [16, 17], PVM [4, 14], Chameleon [25], and PICL [24].

The MPI standardization effort involved about 60 people from 40 organizations mainly from the United States and Europe. Most of the major vendors of concurrent computers were involved in MPI, along with researchers from universities, government laboratories, and industry. The standardization process began with the Workshop on Standards for Message-Passing in a Distributed Memory Environment, sponsored by the Center for Research on Parallel Computing, held April 29-30, 1992, in Williamsburg, Virginia [48]. At this workshop the basic features essential to a standard message-passing interface were discussed, and a working group established to continue the standardization process.

A preliminary draft proposal, known as MPI1, was put forward by Dongarra, Hempel. Hey, and Walker in November 1992, and a revised version was completed in February 1993 [15]. MPII embodied the main features that were identified at the Williamsburg workshop as being necessary in a message passing standard. Since MPI1 was primarily intended to promote discussion and "get the ball rolling," it focused mainly on point-to-point communications. MPI1 brought to the forefront a number of important standardization issues, but did not include any collective communication routines and was not thread-safe.

In November 1992, a meeting of the MPI working group was held in Minneapolis, at which it was decided to place the standardization process on a more formal footing, and to generally adopt the procedures and organization of the High Performance Fortran Forum. Subcommittees were formed for the major component areas of the standard, and an email discussion service established for each. In addition, the goal of producing a draft MPI standard by the Fall of 1993 was set. To achieve this goal the MPI working group met every 6 weeks for two days throughout the first 9 months of 1993, and presented the draft MPI standard at the Supercomputing 93 conference in November 1993. These meetings and the email discussion together constituted the MPI Forum, membership of which has been open to all members of the high performance computing community.

#### 1.3 Background of MPI-1.1, MPI-1.2, and MPI-2.0

Beginning in March 1995, the MPI Forum began meeting to consider corrections and extensions to the original MPI Standard document [21]. The first product of these deliberations was Version 1.1 of the MPI specification, released in June of 1995 [22] (see <a href="http://www.mpi-forum.org">http://www.mpi-forum.org</a> for official MPI document releases). At that time, effort focused in five areas.

- 1. Further corrections and clarifications for the MPI-1.1 document.
- 2. Additions to MPI-1.1 that do not significantly change its types of functionality (new datatype constructors, language interoperability, etc.).
- Completely new types of functionality (dynamic processes, one-sided communication, parallel I/O, etc.) that are what everyone thinks of as "MPI-2 functionality."
- 4. Bindings for Fortran 90 and C++. MPI-2 specifies C++ bindings for both MPI-1 and MPI-2 functions, and extensions to the Fortran 77 binding of MPI-1 and MPI-2 to handle Fortran 90 issues.
- 5. Discussions of areas in which the MPI process and framework seem likely to be useful, but where more discussion and experience are needed before standardization (e.g. zero-copy semantics on shared-memory machines, real-time specifications).

Corrections and clarifications (items of type 1 in the above list) were collected in Chapter 3 of the MPI-2 document: "Version 1.2 of MPI." That chapter also contains the function for identifying the version number. Additions to MPI-1.1 (items of types 2, 3, and 4 in the above list) are in the remaining chapters of the MPI-2 document, and constitute the specification for MPI-2. Items of type 5 in the above list have been moved to a separate document, the "MPI Journal of Development" (JOD), and are not part of the MPI-2 Standard.

This structure makes it easy for users and implementors to understand what level of MPI compliance a given implementation has:

- MPI-1 compliance will mean compliance with MPI-1.3. This is a useful level of compliance. It means that the implementation conforms to the clarifications of MPI-1.1 function behavior given in Chapter 3 of the MPI-2 document. Some implementations may require changes to be MPI-1 compliant.
- MPI-2 compliance will mean compliance with all of MPI-2.1.
- The MPI Journal of Development is not part of the MPI Standard.

It is to be emphasized that forward compatibility is preserved. That is, a valid MPI-1.1 program is both a valid MPI-1.3 program and a valid MPI-2.1 program, and a valid MPI-1.3 program is a valid MPI-2.1 program.

## 1.4 Background of MPI-1.3 and MPI-2.1

After the release of MPI-2.0, the MPI Forum kept working on errata and clarifications for both standard documents (MPI-1.1 and MPI-2.0). The short document "Errata for MPI-1.1" was released October 12, 1998. On July 5, 2001, a first ballot of errata and clarifications for

### 1.3 Background of MPI-1.1, MPI-1.2, and MPI-2.0

Beginning in March 1995, the MPI Forum began meeting to consider corrections and extensions to the original MPI Standard document [21]. The first product of these deliberations was Version 1.1 of the MPI specification, released in June of 1995 [22] (see <a href="http://www.mpi-forum.org">http://www.mpi-forum.org</a> for official MPI document releases). At that time, effort focused in five areas.

- 1. Further corrections and clarifications for the MPI-1.1 document.
- Additions to MPI-1.1 that do not significantly change its types of functionality (new datatype constructors, language interoperability, etc.).
- Completely new types of functionality (dynamic processes, one-sided communication, parallel I/O, etc.) that are what everyone thinks of as "MPI-2 functionality."
- Bindings for Fortran 90 and C++. MPI-2 specifies C++ bindings for both MPI-1 and MPI-2 functions, and extensions to the Fortran 77 binding of MPI-1 and MPI-2 to handle Fortran 90 issues.
- 5. Discussions of areas in which the MPI process and framework seem likely to be useful, but where more discussion and experience are needed before standardization (e.g. zero-copy semantics on shared-memory machines, real-time specifications).

Corrections and clarifications (items of type 1 in the above list) were collected in Chapter 3 of the MPI-2 document: "Version 1.2 of MPI." That chapter also contains the function for identifying the version number. Additions to MPI-1.1 (items of types 2, 3, and 4 in the above list) are in the remaining chapters of the MPI-2 document, and constitute the specification for MPI-2. Items of type 5 in the above list have been moved to a separate document, the "MPI Journal of Development" (JOD), and are not part of the MPI-2 Standard.

This structure makes it easy for users and implementors to understand what level of MPI compliance a given implementation has:

- MPI-1 compliance will mean compliance with MPI-1.3. This is a useful level of compliance. It means that the implementation conforms to the clarifications of MPI-1.1 function behavior given in Chapter 3 of the MPI-2 document. Some implementations may require changes to be MPI-1 compliant.
- MPI-2 compliance will mean compliance with all of MPI-2.1.
- The MPI Journal of Development is not part of the MPI Standard.

It is to be emphasized that forward compatibility is preserved. That is, a valid MPI-1.1 program is both a valid MPI-1.3 program and a valid MPI-2.1 program, and a valid MPI-1.3 program is a valid MPI-2.1 program.

### 1.4 Background of MPI-1.3 and MPI-2.1

After the release of MPI-2.0, the MPI Forum kept working on errata and clarifications for both standard documents (MPI-1.1 and MPI-2.0). The short document "Errata for MPI-1.1" was released October 12, 1998. On July 5, 2001, a first ballot of errata and clarifications for

12

13

15

17

22

23

24

34

41

Restarting regular work of the MPI Forum was initiated in three meetings, at EuroPVM/MPI'06 in Bonn, at EuroPVM/MPI'07 in Paris, and at SC'07 in Reno. In December 2007, a steering committee started the organization of new MPI Forum meetings at regular 8-weeks intervals. At the January 14-16, 2008 meeting in Chicago, the MPI Forum decided to combine the existing and future MPI documents to one single document for each version of the MPI standard. For technical and historical reasons, this series was started with MPI-1.3. Additional Ballots 3 and 4 solved old questions from the errata list started in 1995 up to new questions from the last years. After all documents (MPI-1.1, MPI-2, Errata for MPI-1.1 (Oct. 12, 1998), and MPI-2.1 Ballots 1-4) were combined into one draft document, for each chapter, a chapter author and review team were defined. They cleaned up the document to achieve a consistent MPI-2.1 document. The final MPI-2.1 standard document was finished in June 2008, and finally released with a second vote in September 2008 in the meeting at Dublin, just before EuroPVM/MPI'08. The major work of the current MPI Forum is the preparation of MPI-3.

#### 1.5 Who Should Use This Standard?

This standard is intended for use by all those who want to write portable message-passing programs in Fortran, C and C++. This includes individual application programmers, developers of software designed to run on parallel machines, and creators of environments and tools. In order to be attractive to this wide audience, the standard must provide a simple, easy-to-use interface for the basic user while not semantically precluding the high-performance message-passing operations available on advanced machines.

#### 1.6 What Platforms Are Targets For Implementation?

The attractiveness of the message-passing paradigm at least partially stems from its wide portability. Programs expressed this way may run on distributed-memory multiprocessors, networks of workstations, and combinations of all of these. In addition, shared-memory implementations, including those for multi-core processors and hybrid architectures, are possible. The paradigm will not be made obsolete by architectures combining the shared-and distributed-memory views, or by increases in network speeds. It thus should be both possible and useful to implement this standard on a great variety of machines, including those "machines" consisting of collections of other machines, parallel or not, connected by a communication network.

The interface is suitable for use by fully general MIMD programs, as well as those written in the more restricted style of SPMD. MPI provides many features intended to improve performance on scalable parallel computers with specialized interprocessor communication hardware. Thus, we expect that native, high-performance implementations of MPI will be provided on such machines. At the same time, implementations of MPI on top of standard Unix interprocessor communication protocols will provide portability to workstation clusters and heterogenous networks of workstations.

MPI-2.0 was released, and a second ballot was voted on May 22, 2002. Both votes were done electronically. Both ballots were combined into one document: "Errata for MPI-2", May 15, 2002. This errata process was then interrupted, but the Forum and its e-mail reflectors kept working on new requests for clarification.

Restarting regular work of the MPI Forum was initiated in three meetings, at EuroPVM/MPI'06 in Bonn, at EuroPVM/MPI'07 in Paris, and at SC'07 in Reno. In December 2007, a steering committee started the organization of new MPI Forum meetings at regular 8-weeks intervals. At the January 14-16, 2008 meeting in Chicago, the MPI Forum decided to combine the existing and future MPI documents to one single document for each version of the MPI standard. For technical and historical reasons, this series was started with MPI-1.3. Additional Ballots 3 and 4 solved old questions from the errata list started in 1995 up to new questions from the last years. After all documents (MPI-1.1, MPI-2, Errata for MPI-1.1 (Oct. 12, 1998), and MPI-2.1 Ballots 1-4) were combined into one draft document, for each chapter, a chapter author and review team were defined. They cleaned up the document to achieve a consistent MPI-2.1 document. The final MPI-2.1 standard document was finished in June 2008, and finally released with a second vote in September 2008 in the meeting at Dublin, just before EuroPVM/MPI'08. The major work of the current MPI Forum is the preparation of MPI-3.

#### 1.5 Who Should Use This Standard?

This standard is intended for use by all those who want to write portable message-passing programs in Fortran, C and C++. This includes individual application programmers, developers of software designed to run on parallel machines, and creators of environments and tools. In order to be attractive to this wide audience, the standard must provide a simple, easy-to-use interface for the basic user while not semantically precluding the high-performance message-passing operations available on advanced machines.

#### 1.6 What Platforms Are Targets For Implementation?

The attractiveness of the message-passing paradigm at least partially stems from its wide portability. Programs expressed this way may run on distributed-memory multiprocessors, networks of workstations, and combinations of all of these. In addition, shared-memory implementations, including those for multi-core processors and hybrid architectures, are possible. The paradigm will not be made obsolete by architectures combining the shared-and distributed-memory views, or by increases in network speeds. It thus should be both possible and useful to implement this standard on a great variety of machines, including those "machines" consisting of collections of other machines, parallel or not, connected by a communication network.

The interface is suitable for use by fully general MIMD programs, as well as those written in the more restricted style of SPMD. MPI provides many features intended to improve performance on scalable parallel computers with specialized interprocessor communication hardware. Thus, we expect that native, high-performance implementations of MPI will be provided on such machines. At the same time, implementations of MPI on top of standard Unix interprocessor communication protocols will provide portability to workstation clusters and heterogenous networks of workstations.

#### 1.7 What Is Included In The Standard?

The standard includes:

• Point-to-point communication

• Datatypes

• Collective operations

• Process groups

• Communication contexts

• Process topologies

• Environmental Management and inquiry

• The info object

• Process creation and management

One-sided communication

• External interfaces

• Parallel file I/O

• Language Bindings for Fortran, C and C++

• Profiling interface

#### 1.8 What Is Not Included In The Standard?

The standard does not specify:

 Operations that require more operating system support than is currently standard; for example, interrupt-driven receives, remote execution, or active messages,

• Program construction tools,

• Debugging facilities.

There are many features that have been considered and not included in this standard. This happened for a number of reasons, one of which is the time constraint that was self-imposed in finishing the standard. Features that are not included can always be offered as extensions by specific implementations. Perhaps future versions of MPI will address some of these issues.

#### 1.7 What Is Included In The Standard?

The standard includes:

• Point-to-point communication

Datatypes

• Collective operations

Process groups

11

• Communication contexts

• Process topologies

• Environmental Management and inquiry

• The info object

• Process creation and management

• One-sided communication

• External interfaces

• Parallel file I/O

• Language Bindings for Fortran, C and C++

• Profiling interface

#### 1.8 What Is Not Included In The Standard?

The standard does not specify:

 Operations that require more operating system support than is currently standard; for example, interrupt-driven receives, remote execution, or active messages,

• Program construction tools,

• Debugging facilities.

There are many features that have been considered and not included in this standard. This happened for a number of reasons, one of which is the time constraint that was self-imposed in finishing the standard. Features that are not included can always be offered as extensions by specific implementations. Perhaps future versions of MPI will address some of these issues.

5

13 14 15

16 17 18

> 24 25 26

> > 28

32 33 34

> 36 37 38

> > 42 43

45 46

47 48 10

11

12

13

14

15

16

17

18

19 20

21

22

23

24

25

26

27

28

29

30

31 32 33

34

35

36

37

38

39

40

41

42

43

44

45

46

47

11

12

13

14

15

17

22

23

24

25

33

35

36

40

41

42

45

46

### 1.9 Organization of this Document

The following is a list of the remaining chapters in this document, along with a brief description of each.

- Chapter 2, MPI Terms and Conventions, explains notational terms and conventions used throughout the MPI document.
- Chapter 3, Point to Point Communication, defines the basic, pairwise communication subset of MPI. Send and receive are found here, along with many associated functions designed to make basic communication powerful and efficient.
- Chapter 4, Datatypes, defines a method to describe any data layout, e.g., an array of structures in the memory, which can be used as message send or receive buffer.
- Chapter 5, Collective Communications, defines process-group collective communication
  operations. Well known examples of this are barrier and broadcast over a group of
  processes (not necessarily all the processes). With MPI-2, the semantics of collective
  communication was extended to include intercommunicators. It also adds two new
  collective operations.
- Chapter 6, Groups, Contexts, Communicators, and Caching, shows how groups of processes are formed and manipulated, how unique communication contexts are obtained, and how the two are bound together into a communicator.
- Chapter 7, Process Topologies, explains a set of utility functions meant to assist in the mapping of process groups (a linearly ordered set) to richer topological structures such as multi-dimensional grids.
- Chapter 8, MPI Environmental Management, explains how the programmer can manage
  and make inquiries of the current MPI environment. These functions are needed for the
  writing of correct, robust programs, and are especially important for the construction
  of highly-portable message-passing programs.
- Chapter 9, The Info Object, defines an opaque object, that is used as input of several MPI routines
- Chapter 10, Process Creation and Management, defines routines that allow for creation of processes.
- Chapter 11, One-Sided Communications, defines communication routines that can be completed by a single process. These include shared-memory operations (put/get) and remote accumulate operations.
- Chapter 12, External Interfaces, defines routines designed to allow developers to layer
  on top of MPI. This includes generalized requests, routines that decode MPI opaque
  objects, and threads.
- Chapter 13, I/O, defines MPI support for parallel I/O.

### 1.9 Organization of this Document

The following is a list of the remaining chapters in this document, along with a brief description of each.

- Chapter 2, MPI Terms and Conventions, explains notational terms and conventions used throughout the MPI document.
- Chapter 3, Point to Point Communication, defines the basic, pairwise communication subset of MPI. Send and receive are found here, along with many associated functions designed to make basic communication powerful and efficient.
- Chapter 4, Datatypes, defines a method to describe any data layout, e.g., an array of structures in the memory, which can be used as message send or receive buffer.
- Chapter 5, Collective Communications, defines process-group collective communication
  operations. Well known examples of this are barrier and broadcast over a group of
  processes (not necessarily all the processes). With MPI-2, the semantics of collective
  communication was extended to include intercommunicators. It also adds two new
  collective operations.
- Chapter 6, Groups, Contexts, Communicators, and Caching, shows how groups of processes are formed and manipulated, how unique communication contexts are obtained, and how the two are bound together into a communicator.
- Chapter 7, Process Topologies, explains a set of utility functions meant to assist in the mapping of process groups (a linearly ordered set) to richer topological structures such as multi-dimensional grids.
- Chapter 8, MPI Environmental Management, explains how the programmer can manage
  and make inquiries of the current MPI environment. These functions are needed for the
  writing of correct, robust programs, and are especially important for the construction
  of highly-portable message-passing programs.
- Chapter 9, The Info Object, defines an opaque object, that is used as input of several MPI routines.
- Chapter 10, Process Creation and Management, defines routines that allow for creation of processes.
- Chapter 11, One-Sided Communications, defines communication routines that can be completed by a single process. These include shared-memory operations (put/get) and remote accumulate operations.
- Chapter 12, External Interfaces, defines routines designed to allow developers to layer
  on top of MPI. This includes generalized requests, routines that decode MPI opaque
  objects, and threads.
- Chapter 13, I/O, defines MPI support for parallel I/O.

- Chapter 14, Profiling Interface, explains a simple name-shifting convention that any
  MPI implementation must support. One motivation for this is the ability to put
  performance profiling calls into MPI without the need for access to the MPI source
  code. The name shift is merely an interface, it says nothing about how the actual
  profiling should be done and in fact, the name shift can be useful for other purposes.
- Chapter 15, Deprecated Functions, describes routines that are kept for reference. However usage of these functions is discouraged, as they may be deleted in future versions of the standard.
- Chapter 16, Language Bindings, describes the C++ binding, discusses Fortran issues, and describes language interoperability aspects between C, C++, and Fortran.

#### The Appendices are:

- Annex A, Language Bindings Summary, gives specific syntax in C, C++, and Fortran, for all MPI functions, constants, and types.
- Annex B, Change-Log, summarizes major changes since the previous version of the standard.
- Several Index pages are showing the locations of examples, constants and predefined handles, callback routines' prototypes, and all MPI functions.

MPI provides various interfaces to facilitate interoperability of distinct MPI implementations. Among these are the canonical data representation for MPI I/O and for MPI\_PACK\_EXTERNAL and MPI\_UNPACK\_EXTERNAL. The definition of an actual binding of these interfaces that will enable interoperability is outside the scope of this document.

A separate document consists of ideas that were discussed in the MPI Forum and deemed to have value, but are not included in the MPI Standard. They are part of the "Journal of Development" (JOD), lest good ideas be lost and in order to provide a starting point for further work. The chapters in the JOD are

- Chapter 2, Spawning Independent Processes, includes some elements of dynamic process management, in particular management of processes with which the spawning processes do not intend to communicate, that the Forum discussed at length but ultimately decided not to include in the MPI Standard.
- Chapter 3, Threads and MPI, describes some of the expected interaction between an MPI implementation and a thread library in a multi-threaded environment.
- Chapter 4, Communicator ID, describes an approach to providing identifiers for communicators.
- Chapter 5, Miscellany, discusses Miscellaneous topics in the MPI JOD, in particular single-copy routines for use in shared-memory environments and new datatype constructors.
- Chapter 6, Toward a Full Fortran 90 Interface, describes an approach to providing a more elaborate Fortran 90 interface.

- Chapter 14, Profiling Interface, explains a simple name-shifting convention that any
  MPI implementation must support. One motivation for this is the ability to put
  performance profiling calls into MPI without the need for access to the MPI source
  code. The name shift is merely an interface, it says nothing about how the actual
  profiling should be done and in fact, the name shift can be useful for other purposes.
- Chapter 15, Deprecated Functions, describes routines that are kept for reference. However usage of these functions is discouraged, as they may be deleted in future versions of the standard.
- Chapter 16, Language Bindings, describes the C++ binding, discusses Fortran issues, and describes language interoperability aspects between C, C++, and Fortran.

#### The Appendices are:

- Annex A, Language Bindings Summary, gives specific syntax in C, C++, and Fortran, for all MPI functions, constants, and types.
- Annex B, Change-Log, summarizes major changes since the previous version of the standard.
- Several Index pages are showing the locations of examples, constants and predefined handles, callback routines' prototypes, and all MPI functions.

MPI provides various interfaces to facilitate interoperability of distinct MPI implementations. Among these are the canonical data representation for MPI I/O and for MPI\_PACK\_EXTERNAL and MPI\_UNPACK\_EXTERNAL. The definition of an actual binding of these interfaces that will enable interoperability is outside the scope of this document.

A separate document consists of ideas that were discussed in the MPI Forum and deemed to have value, but are not included in the MPI Standard. They are part of the "Journal of Development" (JOD), lest good ideas be lost and in order to provide a starting point for further work. The chapters in the JOD are

- Chapter 2, Spawning Independent Processes, includes some elements of dynamic process management, in particular management of processes with which the spawning processes do not intend to communicate, that the Forum discussed at length but ultimately decided not to include in the MPI Standard.
- Chapter 3, Threads and MPI, describes some of the expected interaction between an MPI implementation and a thread library in a multi-threaded environment.
- Chapter 4, Communicator ID, describes an approach to providing identifiers for communicators.
- Chapter 5, Miscellany, discusses Miscellaneous topics in the MPI JOD, in particular single-copy routines for use in shared-memory environments and new datatype constructors.
- Chapter 6, Toward a Full Fortran 90 Interface, describes an approach to providing a more elaborate Fortran 90 interface.

11 12 13

14 15 16

> 35 36 37

41 42 43

46 47 • Chapter 7, Split Collective Communication, describes a specification for certain non-

• Chapter 8, Real-Time MPI, discusses MPI support for real time processing.

blocking collective operations.

47

• Chapter 7, Split Collective Communication, describes a specification for certain nonblocking collective operations.

• Chapter 8, Real-Time MPI, discusses MPI support for real time processing.

8

## Chapter 2

## MPI Terms and Conventions

This chapter explains notational terms and conventions used throughout the MPI document, some of the choices that have been made, and the rationale behind those choices. It is similar to the MPI-1 Terms and Conventions chapter but differs in some major and minor ways. Some of the major areas of difference are the naming conventions, some semantic definitions, file objects, Fortran 90 vs Fortran 77, C++, processes, and interaction with signals.

#### 2.1 Document Notation

Rationale. Throughout this document, the rationale for the design choices made in the interface specification is set off in this format. Some readers may wish to skip these sections, while readers interested in interface design may want to read them carefully. (End of rationale.)

Advice to users. Throughout this document, material aimed at users and that illustrates usage is set off in this format. Some readers may wish to skip these sections, while readers interested in programming in MPI may want to read them carefully. (End of advice to users.)

Advice to implementors. Throughout this document, material that is primarily commentary to implementors is set off in this format. Some readers may wish to skip these sections, while readers interested in MPI implementations may want to read them carefully. (End of advice to implementors.)

### 2.2 Naming Conventions

In many cases MPI names for C functions are of the form Class\_action\_subset. This convention originated with MPI-1. Since MPI-2 an attempt has been made to standardize the names of MPI functions according to the following rules. The C++ bindings in particular follow these rules (see Section 2.6.4 on page 18).

 In C, all routines associated with a particular type of MPI object should be of the form Class\_action\_subset or, if no subset exists, of the form Class\_action. In Fortran, all routines associated with a particular type of MPI object should be of the form CLASS\_ACTION\_SUBSET or, if no subset exists, of the form CLASS\_ACTION. For C

# Chapter 2

## MPI Terms and Conventions

This chapter explains notational terms and conventions used throughout the MPI document, some of the choices that have been made, and the rationale behind those choices. It is similar to the MPI-1 Terms and Conventions chapter but differs in some major and minor ways. Some of the major areas of difference are the naming conventions, some semantic definitions, file objects, Fortran 90 vs Fortran 77, C++, processes, and interaction with signals.

#### 2.1 Document Notation

Rationale. Throughout this document, the rationale for the design choices made in the interface specification is set off in this format. Some readers may wish to skip these sections, while readers interested in interface design may want to read them carefully. (End of rationale.)

Advice to users. Throughout this document, material aimed at users and that illustrates usage is set off in this format. Some readers may wish to skip these sections, while readers interested in programming in MPI may want to read them carefully. (End of advice to users.)

Advice to implementors. Throughout this document, material that is primarily commentary to implementors is set off in this format. Some readers may wish to skip these sections, while readers interested in MPI implementations may want to read them carefully. (End of advice to implementors.)

## 2.2 Naming Conventions

In many cases MPI names for C functions are of the form Class\_action\_subset. This convention originated with MPI-1. Since MPI-2 an attempt has been made to standardize the names of MPI functions according to the following rules. The C++ bindings in particular follow these rules (see Section 2.6.4 on page 18).

 In C, all routines associated with a particular type of MPI object should be of the form Class\_action\_subset or, if no subset exists, of the form Class\_action. In Fortran, all routines associated with a particular type of MPI object should be of the form CLASS\_ACTION\_SUBSET or, if no subset exists, of the form CLASS\_ACTION. For C 11

12

13

15

16

17

22

24 25

26 27

28

29 30

31

34

35

36 37

39

40 41

42

44

46

47

and Fortran we use the C++ terminology to define the Class. In C++, the routine is a method on Class and is named MPI::Class::Action\_subset. If the routine is associated with a certain class, but does not make sense as an object method, it is a static member function of the class.

- 2. If the routine is not associated with a class, the name should be of the form Action subset in C and ACTION SUBSET in Fortran, and in C++ should be scoped in the MPI namespace. MPI::Action subset.
- 3. The names of certain actions have been standardized. In particular, Create creates a new object, **Get** retrieves information about an object, **Set** sets this information, **Delete** deletes information. Is asks whether or not an object has a certain property.

C and Fortran names for some MPI functions (that were defined during the MPI-1 process) violate these rules in several cases. The most common exceptions are the omission of the Class name from the routine and the omission of the Action where one can be inferred.

MPI identifiers are limited to 30 characters (31 with the profiling interface). This is done to avoid exceeding the limit on some compilation systems.

### 2.3 Procedure Specification

MPI procedures are specified using a language-independent notation. The arguments of procedure calls are marked as IN. OUT or INOUT. The meanings of these are:

- IN: the call may use the input value but does not update the argument,
- OUT: the call may update the argument but does not use its input value,
- INOUT: the call may both use and update the argument.

There is one special case — if an argument is a handle to an opaque object (these terms are defined in Section 2.5.1), and the object is updated by the procedure call, then the argument is marked INOUT or OUT. It is marked this way even though the handle itself is not modified — we use the INOUT or OUT attribute to denote that what the handle references is updated. Thus, in C++, IN arguments are usually either references or pointers to const objects.

Rationale. The definition of MPI tries to avoid, to the largest possible extent, the use of INOUT arguments, because such use is error-prone, especially for scalar arguments. (End of rationale.)

MPI's use of IN, OUT and INOUT is intended to indicate to the user how an argument is to be used, but does not provide a rigorous classification that can be translated directly into all language bindings (e.g., INTENT in Fortran 90 bindings or const in C bindings). For instance, the "constant" MPI\_BOTTOM can usually be passed to OUT buffer arguments. Similarly, MPI\_STATUS\_IGNORE can be passed as the OUT status argument.

A common occurrence for MPI functions is an argument that is used as IN by some processes and OUT by other processes. Such an argument is, syntactically, an

and Fortran we use the C++ terminology to define the Class. In C++, the routine is a method on Class and is named MPI::Class::Action\_subset. If the routine is associated with a certain class, but does not make sense as an object method, it is a static member function of the class.

- 2. If the routine is not associated with a class, the name should be of the form Action subset in C and ACTION SUBSET in Fortran, and in C++ should be scoped in the MPI namespace, MPI::Action subset.
- 3. The names of certain actions have been standardized. In particular, Create creates a new object, **Get** retrieves information about an object, **Set** sets this information, **Delete** deletes information. Is asks whether or not an object has a certain property.

C and Fortran names for some MPI functions (that were defined during the MPI-1 process) violate these rules in several cases. The most common exceptions are the omission of the Class name from the routine and the omission of the Action where one can be

MPI identifiers are limited to 30 characters (31 with the profiling interface). This is done to avoid exceeding the limit on some compilation systems.

### 2.3 Procedure Specification

10

11

12

13

16

17

25

41

MPI procedures are specified using a language-independent notation. The arguments of procedure calls are marked as IN. OUT or INOUT. The meanings of these are:

- IN: the call may use the input value but does not update the argument,
- OUT: the call may update the argument but does not use its input value,
- INOUT: the call may both use and update the argument.

There is one special case — if an argument is a handle to an opaque object (these terms are defined in Section 2.5.1), and the object is updated by the procedure call, then the argument is marked INOUT or OUT. It is marked this way even though the handle itself is not modified — we use the INOUT or OUT attribute to denote that what the handle references is updated. Thus, in C++, IN arguments are usually either references or pointers to const objects.

Rationale. The definition of MPI tries to avoid, to the largest possible extent, the use of INOUT arguments, because such use is error-prone, especially for scalar arguments. (End of rationale.)

MPI's use of IN, OUT and INOUT is intended to indicate to the user how an argument is to be used, but does not provide a rigorous classification that can be translated directly into all language bindings (e.g., INTENT in Fortran 90 bindings or const in C bindings). For instance, the "constant" MPI\_BOTTOM can usually be passed to OUT buffer arguments. Similarly, MPI\_STATUS\_IGNORE can be passed as the OUT status argument.

A common occurrence for MPI functions is an argument that is used as IN by some processes and OUT by other processes. Such an argument is, syntactically, an

2.4. SEMANTIC TERMS

11

INOUT argument and is marked as such, although, semantically, it is not used in one call both for input and for output on a single process.

Another frequent situation arises when an argument value is needed only by a subset of the processes. When an argument is not significant at a process then an arbitrary value can be passed as an argument.

Unless specified otherwise, an argument of type OUT or type INOUT cannot be aliased with any other argument passed to an MPI procedure. An example of argument aliasing in C appears below. If we define a C procedure like this.

```
void copyIntBuffer( int *pin, int *pout, int len )
{    int i;
    for (i=0; i<len; ++i) *pout++ = *pin++;
}
then a call to it in the following code fragment has aliased arguments.
int a[10];
copyIntBuffer( a, a+3, 7);</pre>
```

Although the C language allows this, such usage of MPI procedures is forbidden unless otherwise specified. Note that Fortran prohibits aliasing of arguments.

All MPI functions are first specified in the language-independent notation. Immediately below this, the ISO C version of the function is shown followed by a version of the same function in Fortran and then the C++ binding. Fortran in this document refers to Fortran 90: see Section 2.6.

#### 2.4 Semantic Terms

When discussing MPI procedures the following semantic terms are used.

nonblocking A procedure is nonblocking if the procedure may return before the operation completes, and before the user is allowed to reuse resources (such as buffers) specified in the call. A nonblocking request is **started** by the call that initiates it, e.g., MPI\_ISEND. The word complete is used with respect to operations, requests, and communications. An **operation completes** when the user is allowed to reuse resources, and any output buffers have been updated; i.e. a call to MPI\_TEST will return flag = true. A **request is completed** by a call to wait, which returns, or a test or get status call which returns flag = true. This completing call has two effects: the status is extracted from the request; in the case of test and wait, if the request was nonpersistent, it is **freed**, and becomes **inactive** if it was persistent. A **communication completes** when all participating operations complete.

**blocking** A procedure is blocking if return from the procedure indicates the user is allowed to reuse resources specified in the call.

 ${f local}\,$  A procedure is local if completion of the procedure depends only on the local executing process.

non-local A procedure is non-local if completion of the operation may require the execution of some MPI procedure on another process. Such an operation may require communication occurring with another user process.

2.4. SEMANTIC TERMS 11

INOUT argument and is marked as such, although, semantically, it is not used in one call both for input and for output on a single process.

Another frequent situation arises when an argument value is needed only by a subset of the processes. When an argument is not significant at a process then an arbitrary value can be passed as an argument.

Unless specified otherwise, an argument of type OUT or type INOUT cannot be aliased with any other argument passed to an MPI procedure. An example of argument aliasing in C appears below. If we define a C procedure like this.

```
void copyIntBuffer( int *pin, int *pout, int len )
{
   int i;
   for (i=0; i<len; ++i) *pout++ = *pin++;
}</pre>
```

then a call to it in the following code fragment has aliased arguments.

```
int a[10];
copyIntBuffer( a, a+3, 7);
```

Although the C language allows this, such usage of MPI procedures is forbidden unless otherwise specified. Note that Fortran prohibits aliasing of arguments.

All MPI functions are first specified in the language-independent notation. Immediately below this, the ISO C version of the function is shown followed by a version of the same function in Fortran and then the C++ binding. Fortran in this document refers to Fortran 90; see Section 2.6.

#### 2.4 Semantic Terms

When discussing MPI procedures the following semantic terms are used.

nonblocking A procedure is nonblocking if the procedure may return before the operation completes, and before the user is allowed to reuse resources (such as buffers) specified in the call. A nonblocking request is started by the call that initiates it, e.g., MPI\_ISEND. The word complete is used with respect to operations, requests, and communications. An operation completes when the user is allowed to reuse resources, and any output buffers have been updated; i.e. a call to MPI\_TEST will return flag = true. A request is completed by a call to wait, which returns, or a test or get status call which returns flag = true. This completing call has two effects: the status is extracted from the request; in the case of test and wait, if the request was nonpersistent, it is freed, and becomes inactive if it was persistent. A communication completes when all participating operations complete.

blocking A procedure is blocking if return from the procedure indicates the user is allowed to reuse resources specified in the call.

 ${f local}\,$  A procedure is local if completion of the procedure depends only on the local executing process.

non-local A procedure is non-local if completion of the operation may require the execution of some MPI procedure on another process. Such an operation may require communication occurring with another user process.

10

12 13

14

15

16

17

18

20

21

22

23

24

25

26

27

28

29

30

31 32 33

 $^{34}$ 35

44

collective A procedure is collective if all processes in a process group need to invoke the procedure. A collective call may or may not be synchronizing. Collective calls over the same communicator must be executed in the same order by all members of the process group.

predefined A predefined datatype is a datatype with a predefined (constant) name (such as MPI\_INT, MPI\_FLOAT\_INT, or MPI\_UB) or a datatype constructed with MPI TYPE CREATE F90 INTEGER, MPI TYPE CREATE F90 REAL, or MPI\_TYPE\_CREATE\_F90\_COMPLEX. The former are named whereas the latter are

**derived** A derived datatype is any datatype that is not predefined.

portable A datatype is portable, if it is a predefined datatype, or it is derived from a portable datatype using only the type constructors MPI\_TYPE\_CONTIGUOUS. MPI\_TYPE\_VECTOR, MPI\_TYPE\_INDEXED, MPI\_TYPE\_CREATE\_INDEXED\_BLOCK. MPI\_TYPE\_CREATE\_SUBARRAY, MPI\_TYPE\_DUP, and MPI\_TYPE\_CREATE\_DARRAY. Such a datatype is portable because all displacements in the datatype are in terms of extents of one predefined datatype. Therefore, if such a datatype fits a data layout in one memory, it will fit the corresponding data layout in another memory, if the same declarations were used, even if the two systems have different architectures. On the other hand, if a datatype was constructed using MPI\_TYPE\_CREATE\_HINDEXED, MPI\_TYPE\_CREATE\_HVECTOR or MPI\_TYPE\_CREATE\_STRUCT, then the datatype contains explicit byte displacements (e.g., providing padding to meet alignment restrictions). These displacements are unlikely to be chosen correctly if they fit data layout on one memory, but are used for data layouts on another process, running on a processor with a different architecture.

equivalent Two datatypes are equivalent if they appear to have been created with the same sequence of calls (and arguments) and thus have the same typemap. Two equivalent datatypes do not necessarily have the same cached attributes or the same names.

### 2.5 Data Types

### 2.5.1 Opaque Objects

MPI manages system memory that is used for buffering messages and for storing internal representations of various MPI objects such as groups, communicators, datatypes, etc. This memory is not directly accessible to the user, and objects stored there are opaque: their size and shape is not visible to the user. Opaque objects are accessed via handles, which exist in user space. MPI procedures that operate on opaque objects are passed handle arguments to access these objects. In addition to their use by MPI calls for object access, handles can participate in assignments and comparisons.

In Fortran, all handles have type INTEGER. In C and C++, a different handle type is defined for each category of objects. In addition, handles themselves are distinct objects in C++. The C and C++ types must support the use of the assignment and equality operators.

collective A procedure is collective if all processes in a process group need to invoke the procedure. A collective call may or may not be synchronizing. Collective calls over the same communicator must be executed in the same order by all members of the process group.

predefined A predefined datatype is a datatype with a predefined (constant) name (such as MPI\_INT, MPI\_FLOAT\_INT, or MPI\_UB) or a datatype constructed with MPI TYPE CREATE F90 INTEGER, MPI TYPE CREATE F90 REAL, or MPI\_TYPE\_CREATE\_F90\_COMPLEX. The former are named whereas the latter are unnamed.

**derived** A derived datatype is any datatype that is not predefined.

portable A datatype is portable, if it is a predefined datatype, or it is derived from a portable datatype using only the type constructors MPI\_TYPE\_CONTIGUOUS, MPI\_TYPE\_VECTOR, MPI\_TYPE\_INDEXED, MPI\_TYPE\_CREATE\_INDEXED\_BLOCK, MPI\_TYPE\_CREATE\_SUBARRAY, MPI\_TYPE\_DUP, and MPI\_TYPE\_CREATE\_DARRAY. Such a datatype is portable because all displacements in the datatype are in terms of extents of one predefined datatype. Therefore, if such a datatype fits a data layout in one memory, it will fit the corresponding data layout in another memory, if the same declarations were used, even if the two systems have different architectures. On the other hand, if a datatype was constructed using MPI\_TYPE\_CREATE\_HINDEXED, MPI\_TYPE\_CREATE\_HVECTOR or MPI\_TYPE\_CREATE\_STRUCT, then the datatype contains explicit byte displacements (e.g., providing padding to meet alignment restrictions). These displacements are unlikely to be chosen correctly if they fit data layout on one memory, but are used for data layouts on another process, running on a processor with a different architecture.

equivalent Two datatypes are equivalent if they appear to have been created with the same sequence of calls (and arguments) and thus have the same typemap. Two equivalent datatypes do not necessarily have the same cached attributes or the same names.

### 2.5 Data Types

12

14

15

16

17

22

23

24

33

### 2.5.1 Opaque Objects

MPI manages system memory that is used for buffering messages and for storing internal representations of various MPI objects such as groups, communicators, datatypes, etc. This memory is not directly accessible to the user, and objects stored there are opaque: their size and shape is not visible to the user. Opaque objects are accessed via handles, which exist in user space. MPI procedures that operate on opaque objects are passed handle arguments to access these objects. In addition to their use by MPI calls for object access, handles can participate in assignments and comparisons.

In Fortran, all handles have type INTEGER. In C and C++, a different handle type is defined for each category of objects. In addition, handles themselves are distinct objects in C++. The C and C++ types must support the use of the assignment and equality operators.

2.5. DATA TYPES 13

Advice to implementors. In Fortran, the handle can be an index into a table of opaque objects in a system table; in C it can be such an index or a pointer to the object. C++ handles can simply "wrap up" a table index or pointer.

(End of advice to implementors.)

Opaque objects are allocated and deallocated by calls that are specific to each object type. These are listed in the sections where the objects are described. The calls accept a handle argument of matching type. In an allocate call this is an OUT argument that returns a valid reference to the object. In a call to deallocate this is an INOUT argument which returns with an "invalid handle" value. MPI provides an "invalid handle" constant for each object type. Comparisons to this constant are used to test for validity of the handle.

A call to a deallocate routine invalidates the handle and marks the object for deallocation. The object is not accessible to the user after the call. However, MPI need not deallocate the object immediately. Any operation pending (at the time of the deallocate) that involves this object will complete normally; the object will be deallocated afterwards.

An opaque object and its handle are significant only at the process where the object was created and cannot be transferred to another process.

MPI provides certain predefined opaque objects and predefined, static handles to these objects. The user must not free such objects. In C++, this is enforced by declaring the handles to these predefined objects to be static const.

Rationale. This design hides the internal representation used for MPI data structures, thus allowing similar calls in C, C++, and Fortran. It also avoids conflicts with the typing rules in these languages, and easily allows future extensions of functionality. The mechanism for opaque objects used here loosely follows the POSIX Fortran binding standard.

The explicit separation of handles in user space and objects in system space allows space-reclaiming and deallocation calls to be made at appropriate points in the user program. If the opaque objects were in user space, one would have to be very careful not to go out of scope before any pending operation requiring that object completed. The specified design allows an object to be marked for deallocation, the user program can then go out of scope, and the object itself still persists until any pending operations are complete.

The requirement that handles support assignment/comparison is made since such operations are common. This restricts the domain of possible implementations. The alternative would have been to allow handles to have been an arbitrary, opaque type. This would force the introduction of routines to do assignment and comparison, adding complexity, and was therefore ruled out. (End of rationale.)

Advice to users. A user may accidently create a dangling reference by assigning to a handle the value of another handle, and then deallocating the object associated with these handles. Conversely, if a handle variable is deallocated before the associated object is freed, then the object becomes inaccessible (this may occur, for example, if the handle is a local variable within a subroutine, and the subroutine is exited before the associated object is deallocated). It is the user's responsibility to avoid adding or deleting references to opaque objects, except as a result of MPI calls that allocate or deallocate such objects. (End of advice to users.)

2.5. DATA TYPES 13

Advice to implementors. In Fortran, the handle can be an index into a table of opaque objects in a system table; in C it can be such an index or a pointer to the object. C++ handles can simply "wrap up" a table index or pointer.

(End of advice to implementors.)

Opaque objects are allocated and deallocated by calls that are specific to each object type. These are listed in the sections where the objects are described. The calls accept a handle argument of matching type. In an allocate call this is an OUT argument that returns a valid reference to the object. In a call to deallocate this is an INOUT argument which returns with an "invalid handle" value. MPI provides an "invalid handle" constant for each object type. Comparisons to this constant are used to test for validity of the handle.

A call to a deallocate routine invalidates the handle and marks the object for deallocation. The object is not accessible to the user after the call. However, MPI need not deallocate the object immediately. Any operation pending (at the time of the deallocate) that involves this object will complete normally; the object will be deallocated afterwards.

An opaque object and its handle are significant only at the process where the object was created and cannot be transferred to another process.

MPI provides certain predefined opaque objects and predefined, static handles to these objects. The user must not free such objects. In C++, this is enforced by declaring the handles to these predefined objects to be static const.

Rationale. This design hides the internal representation used for MPI data structures, thus allowing similar calls in C, C++, and Fortran. It also avoids conflicts with the typing rules in these languages, and easily allows future extensions of functionality. The mechanism for opaque objects used here loosely follows the POSIX Fortran binding standard.

The explicit separation of handles in user space and objects in system space allows space-reclaiming and deallocation calls to be made at appropriate points in the user program. If the opaque objects were in user space, one would have to be very careful not to go out of scope before any pending operation requiring that object completed. The specified design allows an object to be marked for deallocation, the user program can then go out of scope, and the object itself still persists until any pending operations are complete.

The requirement that handles support assignment/comparison is made since such operations are common. This restricts the domain of possible implementations. The alternative would have been to allow handles to have been an arbitrary, opaque type. This would force the introduction of routines to do assignment and comparison, adding complexity, and was therefore ruled out. (End of rationale.)

Advice to users. A user may accidently create a dangling reference by assigning to a handle the value of another handle, and then deallocating the object associated with these handles. Conversely, if a handle variable is deallocated before the associated object is freed, then the object becomes inaccessible (this may occur, for example, if the handle is a local variable within a subroutine, and the subroutine is exited before the associated object is deallocated). It is the user's responsibility to avoid adding or deleting references to opaque objects, except as a result of MPI calls that allocate or deallocate such objects. (End of advice to users.)

12

18

22 23 24

25

29

32

39

41 42

44

45

46

47

MPI\_BOTTOM MPI\_STATUS\_IGNORE

Advice to implementors. The intended semantics of opaque objects is that opaque objects are separate from one another; each call to allocate such an object copies all the information required for the object. Implementations may avoid excessive copying by substituting referencing for copying. For example, a derived datatype may contain references to its components, rather then copies of its components; a call to MPI COMM GROUP may return a reference to the group associated with the communicator, rather than a copy of this group. In such cases, the implementation must maintain reference counts, and allocate and deallocate objects in such a way that the visible effect is as if the objects were copied. (End of advice to implementors.)

#### 2.5.2 Array Arguments

An MPI call may need an argument that is an array of opaque objects, or an array of handles. The array-of-handles is a regular array with entries that are handles to objects of the same type in consecutive locations in the array. Whenever such an array is used, an additional len argument is required to indicate the number of valid entries (unless this number can be derived otherwise). The valid entries are at the beginning of the array: len indicates how many of them there are, and need not be the size of the entire array. The same approach is followed for other array arguments. In some cases NULL handles are considered valid entries. When a NULL argument is desired for an array of statuses, one uses MPI STATUSES IGNORE.

#### 2.5.3 State

MPI procedures use at various places arguments with state types. The values of such a data type are all identified by names, and no operation is defined on them. For example, the MPI\_TYPE\_CREATE\_SUBARRAY routine has a state argument order with values MPI\_ORDER\_C and MPI\_ORDER\_FORTRAN.

#### 2.5.4 Named Constants

MPI procedures sometimes assign a special meaning to a special value of a basic type argument; e.g., tag is an integer-valued argument of point-to-point communication operations, with a special wild-card value, MPI\_ANY\_TAG. Such arguments will have a range of regular values, which is a proper subrange of the range of values of the corresponding basic type; special values (such as MPI\_ANY\_TAG) will be outside the regular range. The range of regular values, such as tag, can be queried using environmental inquiry functions (Chapter 7 of the MPI-1 document). The range of other values, such as source, depends on values given by other MPI routines (in the case of source it is the communicator size).

MPI also provides predefined named constant handles, such as MPI\_COMM\_WORLD.

All named constants, with the exceptions noted below for Fortran, can be used in initialization expressions or assignments. These constants do not change values during execution. Opaque objects accessed by constant handles are defined and do not change value between MPI initialization (MPI\_INIT) and MPI completion (MPI\_FINALIZE).

The constants that cannot be used in initialization expressions or assignments in Fortran are:

Advice to implementors. The intended semantics of opaque objects is that opaque objects are separate from one another; each call to allocate such an object copies all the information required for the object. Implementations may avoid excessive copying by substituting referencing for copying. For example, a derived datatype may contain references to its components, rather then copies of its components; a call to MPI COMM GROUP may return a reference to the group associated with the communicator, rather than a copy of this group. In such cases, the implementation must maintain reference counts, and allocate and deallocate objects in such a way that the visible effect is as if the objects were copied. (End of advice to implementors.)

#### 2.5.2 Array Arguments

14

11

22

23

24

31

41

45

46

An MPI call may need an argument that is an array of opaque objects, or an array of handles. The array-of-handles is a regular array with entries that are handles to objects of the same type in consecutive locations in the array. Whenever such an array is used, an additional len argument is required to indicate the number of valid entries (unless this number can be derived otherwise). The valid entries are at the beginning of the array: len indicates how many of them there are, and need not be the size of the entire array. The same approach is followed for other array arguments. In some cases NULL handles are considered valid entries. When a NULL argument is desired for an array of statuses, one uses MPI STATUSES IGNORE.

#### 2.5.3 State

MPI procedures use at various places arguments with state types. The values of such a data type are all identified by names, and no operation is defined on them. For example, the MPI\_TYPE\_CREATE\_SUBARRAY routine has a state argument order with values MPI\_ORDER\_C and MPI\_ORDER\_FORTRAN.

#### 2.5.4 Named Constants

MPI procedures sometimes assign a special meaning to a special value of a basic type argument; e.g., tag is an integer-valued argument of point-to-point communication operations, with a special wild-card value, MPI\_ANY\_TAG. Such arguments will have a range of regular values, which is a proper subrange of the range of values of the corresponding basic type; special values (such as MPI\_ANY\_TAG) will be outside the regular range. The range of regular values, such as tag, can be queried using environmental inquiry functions (Chapter 7 of the MPI-1 document). The range of other values, such as source, depends on values given by other MPI routines (in the case of source it is the communicator size).

MPI also provides predefined named constant handles, such as MPI\_COMM\_WORLD.

All named constants, with the exceptions noted below for Fortran, can be used in initialization expressions or assignments. These constants do not change values during execution. Opaque objects accessed by constant handles are defined and do not change value between MPI initialization (MPI\_INIT) and MPI completion (MPI\_FINALIZE).

The constants that cannot be used in initialization expressions or assignments in Fortran are:

MPI\_BOTTOM MPI\_STATUS\_IGNORE 2.6. LANGUAGE BINDING 15

MPI\_STATUSES\_IGNORE
MPI\_ERRCODES\_IGNORE
MPI\_IN\_PLACE
MPI\_ARGV\_NULL
MPI\_ARGVS\_NULL

Advice to implementors. In Fortran the implementation of these special constants may require the use of language constructs that are outside the Fortran standard. Using special values for the constants (e.g., by defining them through parameter statements) is not possible because an implementation cannot distinguish these values from legal data. Typically, these constants are implemented as predefined static variables (e.g., a variable in an MPI-declared COMMON block), relying on the fact that the target compiler passes data by address. Inside the subroutine, this address can be extracted by some mechanism outside the Fortran standard (e.g., by Fortran extensions or by implementing the function in C). (End of advice to implementors.)

#### 2.5.5 Choice

MPI functions sometimes use arguments with a *choice* (or union) data type. Distinct calls to the same routine may pass by reference actual arguments of different types. The mechanism for providing such arguments will differ from language to language. For Fortran, the document uses <type> to represent a choice variable; for C and C++, we use void \*.

#### 2.5.6 Addresses

Some MPI procedures use *address* arguments that represent an absolute address in the calling program. The datatype of such an argument is MPI\_Aint in C, MPI::Aint in C++ and INTEGER (KIND=MPI\_ADDRESS\_KIND) in Fortran. There is the MPI constant MPI\_BOTTOM to indicate the start of the address range.

## 2.5.7 File Offsets

For I/O there is a need to give the size, displacement, and offset into a file. These quantities can easily be larger than 32 bits which can be the default size of a Fortran integer. To overcome this, these quantities are declared to be INTEGER (KIND=MPI\_OFFSET\_KIND) in Fortran. In C one uses MPI\_Offset whereas in C++ one uses MPI::Offset.

# 2.6 Language Binding

This section defines the rules for MPI language binding in general and for Fortran, ISO C, and C++, in particular. (Note that ANSI C has been replaced by ISO C.) Defined here are various object representations, as well as the naming conventions used for expressing this standard. The actual calling sequences are defined elsewhere.

MPI bindings are for Fortran 90, though they are designed to be usable in Fortran 77 environments.

Since the word PARAMETER is a keyword in the Fortran language, we use the word "argument" to denote the arguments to a subroutine. These are normally referred to as parameters in C and C++, however, we expect that C and C++ programmers will

2.6. LANGUAGE BINDING 15

MPI\_STATUSES\_IGNORE
MPI\_ERRCODES\_IGNORE
MPI\_IN\_PLACE
MPI\_ARGV\_NULL
MPI\_ARGVS\_NULL

Advice to implementors. In Fortran the implementation of these special constants may require the use of language constructs that are outside the Fortran standard. Using special values for the constants (e.g., by defining them through parameter statements) is not possible because an implementation cannot distinguish these values from legal data. Typically, these constants are implemented as predefined static variables (e.g., a variable in an MPI-declared COMMON block), relying on the fact that the target compiler passes data by address. Inside the subroutine, this address can be extracted by some mechanism outside the Fortran standard (e.g., by Fortran extensions or by implementing the function in C). (End of advice to implementors.)

#### 2.5.5 Choice

15

17

22 23

24

MPI functions sometimes use arguments with a *choice* (or union) data type. Distinct calls to the same routine may pass by reference actual arguments of different types. The mechanism for providing such arguments will differ from language to language. For Fortran, the document uses <type> to represent a choice variable; for C and C++, we use void \*.

#### 2.5.6 Addresses

Some MPI procedures use *address* arguments that represent an absolute address in the calling program. The datatype of such an argument is MPI\_Aint in C, MPI::Aint in C++ and INTEGER (KIND=MPI\_ADDRESS\_KIND) in Fortran. There is the MPI constant MPI\_BOTTOM to indicate the start of the address range.

## 2.5.7 File Offsets

For I/O there is a need to give the size, displacement, and offset into a file. These quantities can easily be larger than 32 bits which can be the default size of a Fortran integer. To overcome this, these quantities are declared to be INTEGER (KIND=MPI\_OFFSET\_KIND) in Fortran. In C one uses MPI\_Offset whereas in C++ one uses MPI::Offset.

# 2.6 Language Binding

This section defines the rules for MPI language binding in general and for Fortran, ISO C, and C++, in particular. (Note that ANSI C has been replaced by ISO C.) Defined here are various object representations, as well as the naming conventions used for expressing this standard. The actual calling sequences are defined elsewhere.

MPI bindings are for Fortran 90, though they are designed to be usable in Fortran 77 environments.

Since the word PARAMETER is a keyword in the Fortran language, we use the word "argument" to denote the arguments to a subroutine. These are normally referred to as parameters in C and C++, however, we expect that C and C++ programmers will

22

23

24

29

32

33

44

understand the word "argument" (which has no specific meaning in C/C++), thus allowing us to avoid unnecessary confusion for Fortran programmers.

Since Fortran is case insensitive, linkers may use either lower case or upper case when resolving Fortran names. Users of case sensitive languages should avoid the "mpi" and "pmpi\_" prefixes.

# 2.6.1 Deprecated Names and Functions

A number of chapters refer to deprecated or replaced MPI-1 constructs. These are constructs that continue to be part of the MPI standard, as documented in Chapter 15, but that users are recommended not to continue using, since better solutions were provided with MPI-2. For example, the Fortran binding for MPI-1 functions that have address arguments uses INTEGER. This is not consistent with the C binding, and causes problems on machines with 32 bit INTEGERs and 64 bit addresses. In MPI-2, these functions were given new names with new bindings for the address arguments. The use of the old functions is deprecated. For consistency, here and in a few other cases, new C functions are also provided, even though the new functions are equivalent to the old functions. The old names are deprecated. Another example is provided by the MPI-1 predefined datatypes MPI\_UB and MPI\_LB. They are deprecated, since their use is awkward and error-prone. The MPI-2 function

MPI\_TYPE\_CREATE\_RESIZED provides a more convenient mechanism to achieve the same effect.

Table 2.1 shows a list of all of the deprecated constructs. Note that the constants MPI\_LB and MPI\_UB are replaced by the function MPI\_TYPE\_CREATE\_RESIZED; this is because their principal use was as input datatypes to MPI\_TYPE\_STRUCT to create resized datatypes. Also note that some C typedefs and Fortran subroutine names are included in this list; they are the types of callback functions.

# 2.6.2 Fortran Binding Issues

Originally, MPI-1.1 provided bindings for Fortran 77. These bindings are retained, but they are now interpreted in the context of the Fortran 90 standard. MPI can still be used with most Fortran 77 compilers, as noted below. When the term Fortran is used it means Fortran 90.

All MPI names have an MPI prefix, and all characters are capitals. Programs must not declare variables, parameters, or functions with names beginning with the prefix MPI. To avoid conflicting with the profiling interface, programs should also avoid functions with the prefix PMPI\_. This is mandated to avoid possible name collisions.

All MPI Fortran subroutines have a return code in the last argument. A few MPI operations which are functions do not have the return code argument. The return code value for successful completion is MPI\_SUCCESS. Other error codes are implementation dependent; see the error codes in Chapter 8 and Annex A.

Constants representing the maximum length of a string are one smaller in Fortran than in C and C++ as discussed in Section 16.3.9.

Handles are represented in Fortran as INTEGERS. Binary-valued variables are of type

Array arguments are indexed from one.

The MPI Fortran binding is inconsistent with the Fortran 90 standard in several respects. These inconsistencies, such as register optimization problems, have implications for understand the word "argument" (which has no specific meaning in C/C++), thus allowing us to avoid unnecessary confusion for Fortran programmers.

Since Fortran is case insensitive, linkers may use either lower case or upper case when resolving Fortran names. Users of case sensitive languages should avoid the "mpi" and "pmpi\_" prefixes.

# 2.6.1 Deprecated Names and Functions

16

22

A number of chapters refer to deprecated or replaced MPI-1 constructs. These are constructs that continue to be part of the MPI standard, as documented in Chapter 15, but that users are recommended not to continue using, since better solutions were provided with MPI-2. For example, the Fortran binding for MPI-1 functions that have address arguments uses INTEGER. This is not consistent with the C binding, and causes problems on machines with 32 bit INTEGERs and 64 bit addresses. In MPI-2, these functions were given new names with new bindings for the address arguments. The use of the old functions is deprecated. For consistency, here and in a few other cases, new C functions are also provided, even though the new functions are equivalent to the old functions. The old names are deprecated. Another example is provided by the MPI-1 predefined datatypes MPI\_UB and MPI\_LB. They are deprecated, since their use is awkward and error-prone. The MPI-2 function

MPI\_TYPE\_CREATE\_RESIZED provides a more convenient mechanism to achieve the same effect.

Table 2.1 shows a list of all of the deprecated constructs. Note that the constants MPI\_UB and MPI\_UB are replaced by the function MPI\_TYPE\_CREATE\_RESIZED; this is because their principal use was as input datatypes to MPI\_TYPE\_STRUCT to create resized datatypes. Also note that some C typedefs and Fortran subroutine names are included in this list; they are the types of callback functions.

# 2.6.2 Fortran Binding Issues

Originally, MPI-1.1 provided bindings for Fortran 77. These bindings are retained, but they are now interpreted in the context of the Fortran 90 standard. MPI can still be used with most Fortran 77 compilers, as noted below. When the term Fortran is used it means Fortran 90.

All MPI names have an MPI prefix, and all characters are capitals. Programs must not declare variables, parameters, or functions with names beginning with the prefix MPI. To avoid conflicting with the profiling interface, programs should also avoid functions with the prefix PMPI\_. This is mandated to avoid possible name collisions.

All MPI Fortran subroutines have a return code in the last argument. A few MPI operations which are functions do not have the return code argument. The return code value for successful completion is MPI\_SUCCESS. Other error codes are implementation dependent; see the error codes in Chapter 8 and Annex A.

Constants representing the maximum length of a string are one smaller in Fortran than in C and C++ as discussed in Section 16.3.9.

Handles are represented in Fortran as INTEGERS. Binary-valued variables are of type

Array arguments are indexed from one.

The MPI Fortran binding is inconsistent with the Fortran 90 standard in several respects. These inconsistencies, such as register optimization problems, have implications for 2.6. LANGUAGE BINDING 17 2.6. LANGUAGE BINDING 17

Deprecated	MPI-2 Replacement
MPI_ADDRESS	MPI_GET_ADDRESS
MPI_TYPE_HINDEXED	MPI_TYPE_CREATE_HINDEXED
MPI_TYPE_HVECTOR	MPI_TYPE_CREATE_HVECTOR
MPI_TYPE_STRUCT	MPI_TYPE_CREATE_STRUCT
MPI_TYPE_EXTENT	MPI_TYPE_GET_EXTENT
MPI_TYPE_UB	MPI_TYPE_GET_EXTENT
MPI_TYPE_LB	MPI_TYPE_GET_EXTENT
MPI_LB	MPI_TYPE_CREATE_RESIZED
MPI_UB	MPI_TYPE_CREATE_RESIZED
MPI_ERRHANDLER_CREATE	MPI_COMM_CREATE_ERRHANDLER
MPI_ERRHANDLER_GET	MPI_COMM_GET_ERRHANDLER
MPI_ERRHANDLER_SET	MPI_COMM_SET_ERRHANDLER
$MPI\_Handler\_function$	MPI_Comm_errhandler_fn
MPI_KEYVAL_CREATE	MPI_COMM_CREATE_KEYVAL
MPI_KEYVAL_FREE	MPI_COMM_FREE_KEYVAL
MPI_DUP_FN	MPI_COMM_DUP_FN
MPI_NULL_COPY_FN	MPI_COMM_NULL_COPY_FN
MPI_NULL_DELETE_FN	MPI_COMM_NULL_DELETE_FN
MPI_Copy_function	MPI_Comm_copy_attr_function
COPY_FUNCTION	COMM_COPY_ATTR_FN
MPI_Delete_function	MPI_Comm_delete_attr_function
DELETE_FUNCTION	COMM_DELETE_ATTR_FN
MPI_ATTR_DELETE	MPI_COMM_DELETE_ATTR
MPI_ATTR_GET	MPI_COMM_GET_ATTR
MPI_ATTR_PUT	MPI_COMM_SET_ATTR

Table 2.1: Deprecated constructs

user codes that are discussed in detail in Section 16.2.2. They are also inconsistent with Fortran 77.

- An MPI subroutine with a choice argument may be called with different argument types.
- An MPI subroutine with an assumed-size dummy argument may be passed an actual scalar argument.
- Many MPI routines assume that actual arguments are passed by address and that
  arguments are not copied on entrance to or exit from the subroutine.
- An MPI implementation may read or modify user data (e.g., communication buffers used by nonblocking communications) concurrently with a user program executing outside MPI calls.
- Several named "constants," such as MPI\_BOTTOM, MPI\_STATUS\_IGNORE, and MPI\_ERRCODES\_IGNORE, are not ordinary Fortran constants and require a special implementation. See Section 2.5.4 on page 14 for more information.

Deprecated	MPI-2 Replacement
MPI_ADDRESS	MPI_GET_ADDRESS
MPI_TYPE_HINDEXED	MPI_TYPE_CREATE_HINDEXED
MPI_TYPE_HVECTOR	MPI_TYPE_CREATE_HVECTOR
MPI_TYPE_STRUCT	MPI_TYPE_CREATE_STRUCT
MPI_TYPE_EXTENT	MPI_TYPE_GET_EXTENT
MPI_TYPE_UB	MPI_TYPE_GET_EXTENT
MPI_TYPE_LB	MPI_TYPE_GET_EXTENT
MPI_LB	MPI_TYPE_CREATE_RESIZED
MPI_UB	MPI_TYPE_CREATE_RESIZED
MPI_ERRHANDLER_CREATE	MPI_COMM_CREATE_ERRHANDLER
MPI_ERRHANDLER_GET	MPI_COMM_GET_ERRHANDLER
MPI_ERRHANDLER_SET	MPI_COMM_SET_ERRHANDLER
$MPI\_Handler\_function$	MPI_Comm_errhandler_fn
MPI_KEYVAL_CREATE	MPI_COMM_CREATE_KEYVAL
MPI_KEYVAL_FREE	MPI_COMM_FREE_KEYVAL
MPI_DUP_FN	MPI_COMM_DUP_FN
MPI_NULL_COPY_FN	MPI_COMM_NULL_COPY_FN
MPI_NULL_DELETE_FN	MPI_COMM_NULL_DELETE_FN
MPI_Copy_function	MPI_Comm_copy_attr_function
COPY_FUNCTION	COMM_COPY_ATTR_FN
MPI_Delete_function	MPI_Comm_delete_attr_function
DELETE_FUNCTION	COMM_DELETE_ATTR_FN
MPI_ATTR_DELETE	MPI_COMM_DELETE_ATTR
MPI_ATTR_GET	MPI_COMM_GET_ATTR
MPI_ATTR_PUT	MPI_COMM_SET_ATTR

Table 2.1: Deprecated constructs

user codes that are discussed in detail in Section 16.2.2. They are also inconsistent with Fortran 77.

- An MPI subroutine with a choice argument may be called with different argument types.
- An MPI subroutine with an assumed-size dummy argument may be passed an actual scalar argument.
- Many MPI routines assume that actual arguments are passed by address and that arguments are not copied on entrance to or exit from the subroutine.
- An MPI implementation may read or modify user data (e.g., communication buffers used by nonblocking communications) concurrently with a user program executing outside MPI calls.
- Several named "constants," such as MPl\_BOTTOM, MPl\_STATUS\_IGNORE, and MPl\_ERRCODES\_IGNORE, are not ordinary Fortran constants and require a special implementation. See Section 2.5.4 on page 14 for more information.

29 30 31

> 39 40 41

43 44 45

11

12

13

14

15

16 17

18

22

24

29

30

31

32

33

34

41

42

44

47

Additionally, MPI is inconsistent with Fortran 77 in a number of ways, as noted below.

- MPI identifiers exceed 6 characters.
- MPI identifiers may contain underscores after the first character.
- MPI requires an include file, mpif.h. On systems that do not support include files, the implementation should specify the values of named constants.
- Many routines in MPI have KIND-parameterized integers (e.g., MPI\_ADDRESS\_KIND and MPI OFFSET KIND) that hold address information. On systems that do not support Fortran 90-style parameterized types, INTEGER\*8 or INTEGER should be used
- The memory allocation routine MPI\_ALLOC\_MEM cannot be usefully used in Fortran without a language extension that allows the allocated memory to be associated with a Fortran variable.

# 2.6.3 C Binding Issues

We use the ISO C declaration format. All MPI names have an MPI\_prefix, defined constants are in all capital letters, and defined types and functions have one capital letter after the prefix. Programs must not declare variables or functions with names beginning with the prefix MPI\_. To support the profiling interface, programs should not declare functions with names beginning with the prefix PMPI\_.

The definition of named constants, function prototypes, and type definitions must be supplied in an include file mpi.h.

Almost all C functions return an error code. The successful return code will be MPI\_SUCCESS, but failure return codes are implementation dependent.

Type declarations are provided for handles to each category of opaque objects.

Array arguments are indexed from zero.

Logical flags are integers with value 0 meaning "false" and a non-zero value meaning "true."

Choice arguments are pointers of type void \*.

Address arguments are of MPI defined type MPI Aint. File displacements are of type MPI Offset. MPI Aint is defined to be an integer of the size needed to hold any valid address on the target architecture. MPI\_Offset is defined to be an integer of the size needed to hold any valid file size on the target architecture.

# 2.6.4 C++ Binding Issues

There are places in the standard that give rules for C and not for C++. In these cases, the C rule should be applied to the C++ case, as appropriate. In particular, the values of constants given in the text are the ones for C and Fortran. A cross index of these with the C++ names is given in Annex A.

We use the ISO C++ declaration format. All MPI names are declared within the scope of a namespace called MPI and therefore are referenced with an MPI:: prefix. Defined constants are in all capital letters, and class names, defined types, and functions have only their first letter capitalized. Programs must not declare variables or functions in the MPI namespace. This is mandated to avoid possible name collisions.

Additionally, MPI is inconsistent with Fortran 77 in a number of ways, as noted below.

- MPI identifiers exceed 6 characters.
- MPI identifiers may contain underscores after the first character.
- MPI requires an include file, mpif.h. On systems that do not support include files, the implementation should specify the values of named constants.
- Many routines in MPI have KIND-parameterized integers (e.g., MPI\_ADDRESS\_KIND and MPI OFFSET KIND) that hold address information. On systems that do not support Fortran 90-style parameterized types, INTEGER\*8 or INTEGER should be used instead.
- The memory allocation routine MPI\_ALLOC\_MEM cannot be usefully used in Fortran without a language extension that allows the allocated memory to be associated with a Fortran variable.

# 2.6.3 C Binding Issues

18

11

12

13

14

15

We use the ISO C declaration format. All MPI names have an MPI\_prefix, defined constants are in all capital letters, and defined types and functions have one capital letter after the prefix. Programs must not declare variables or functions with names beginning with the prefix MPI\_. To support the profiling interface, programs should not declare functions with names beginning with the prefix PMPI\_.

The definition of named constants, function prototypes, and type definitions must be supplied in an include file mpi.h.

Almost all C functions return an error code. The successful return code will be MPI\_SUCCESS, but failure return codes are implementation dependent.

Type declarations are provided for handles to each category of opaque objects.

Array arguments are indexed from zero.

Logical flags are integers with value 0 meaning "false" and a non-zero value meaning

Choice arguments are pointers of type void \*.

Address arguments are of MPI defined type MPI Aint. File displacements are of type MPI Offset. MPI Aint is defined to be an integer of the size needed to hold any valid address on the target architecture. MPI\_Offset is defined to be an integer of the size needed to hold any valid file size on the target architecture.

# 2.6.4 C++ Binding Issues

There are places in the standard that give rules for C and not for C++. In these cases, the C rule should be applied to the C++ case, as appropriate. In particular, the values of constants given in the text are the ones for C and Fortran. A cross index of these with the C++ names is given in Annex A.

We use the ISO C++ declaration format. All MPI names are declared within the scope of a namespace called MPI and therefore are referenced with an MPI:: prefix. Defined constants are in all capital letters, and class names, defined types, and functions have only their first letter capitalized. Programs must not declare variables or functions in the MPI namespace. This is mandated to avoid possible name collisions.

2.6. LANGUAGE BINDING 19

The definition of named constants, function prototypes, and type definitions must be supplied in an include file mpi.h.

Advice to implementors. The file mpi.h may contain both the C and C++ definitions. Usually one can simply use the defined value (generally \_\_cplusplus, but not required) to see if one is using C++ to protect the C++ definitions. It is possible that a C compiler will require that the source protected this way be legal C code. In this case, all the C++ definitions can be placed in a different include file and the "#include" directive can be used to include the necessary C++ definitions in the mpi.h file. (End of advice to implementors.)

11

44

C++ functions that create objects or return information usually place the object or information in the return value. Since the language neutral prototypes of MPI functions include the C++ return value as an OUT parameter, semantic descriptions of MPI functions refer to the C++ return value by that parameter name. The remaining C++ functions return void.

In some circumstances, MPI permits users to indicate that they do not want a return value. For example, the user may indicate that the status is not filled in. Unlike C and Fortran where this is achieved through a special input value, in C++ this is done by having two bindings where one has the optional argument and one does not.

C++ functions do not return error codes. If the default error handler has been set to MPI::ERRORS\_THROW\_EXCEPTIONS, the C++ exception mechanism is used to signal an error by throwing an MPI::Exception object.

It should be noted that the default error handler (i.e., MPI::ERRORS\_ARE\_FATAL) on a given type has not changed. User error handlers are also permitted. MPI::ERRORS\_RETURN simply returns control to the calling function; there is no provision for the user to retrieve the error code.

User callback functions that return integer error codes should not throw exceptions; the returned error will be handled by the MPI implementation by invoking the appropriate error handler.

Advice to users. C++ programmers that want to handle MPI errors on their own should use the MPI::ERRORS\_THROW\_EXCEPTIONS error handler, rather than MPI::ERRORS\_RETURN, that is used for that purpose in C. Care should be taken using exceptions in mixed language situations. (End of advice to users.)

Opaque object handles must be objects in themselves, and have the assignment and equality operators overridden to perform semantically like their C and Fortran counterparts.

Array arguments are indexed from zero.

Logical flags are of type bool.

Choice arguments are pointers of type void \*.

Address arguments are of MPI-defined integer type MPI::Aint, defined to be an integer of the size needed to hold any valid address on the target architecture. Analogously, MPI::Offset is an integer to hold file offsets.

Most MPI functions are methods of MPI C++ classes. MPI class names are generated from the language neutral MPI types by dropping the MPI\_ prefix and scoping the type within the MPI namespace. For example, MPI\_DATATYPE becomes MPI::Datatype.

The names of MPI functions generally follow the naming rules given. In some circumstances, the MPI function is related to a function defined already for MPI-1 with a name

2.6. LANGUAGE BINDING 19

The definition of named constants, function prototypes, and type definitions must be supplied in an include file mpi.h.

Advice to implementors. The file mpi.h may contain both the C and C++ definitions. Usually one can simply use the defined value (generally \_\_cplusplus, but not required) to see if one is using C++ to protect the C++ definitions. It is possible that a C compiler will require that the source protected this way be legal C code. In this case, all the C++ definitions can be placed in a different include file and the "#include" directive can be used to include the necessary C++ definitions in the mpi.h file. (End of advice to implementors.)

C++ functions that create objects or return information usually place the object or information in the return value. Since the language neutral prototypes of MPI functions include the C++ return value as an OUT parameter, semantic descriptions of MPI functions refer to the C++ return value by that parameter name. The remaining C++ functions return void.

In some circumstances, MPI permits users to indicate that they do not want a return value. For example, the user may indicate that the status is not filled in. Unlike C and Fortran where this is achieved through a special input value, in C++ this is done by having two bindings where one has the optional argument and one does not.

C++ functions do not return error codes. If the default error handler has been set to MPI::ERRORS\_THROW\_EXCEPTIONS, the C++ exception mechanism is used to signal an error by throwing an MPI::Exception object.

It should be noted that the default error handler (i.e., MPI::ERRORS\_ARE\_FATAL) on a given type has not changed. User error handlers are also permitted. MPI::ERRORS\_RETURN simply returns control to the calling function; there is no provision for the user to retrieve the error code

User callback functions that return integer error codes should not throw exceptions; the returned error will be handled by the MPI implementation by invoking the appropriate error handler.

Advice to users. C++ programmers that want to handle MPI errors on their own should use the MPI::ERRORS\_THROW\_EXCEPTIONS error handler, rather than MPI::ERRORS\_RETURN, that is used for that purpose in C. Care should be taken using exceptions in mixed language situations. (End of advice to users.)

Opaque object handles must be objects in themselves, and have the assignment and equality operators overridden to perform semantically like their C and Fortran counterparts.

Array arguments are indexed from zero.

Logical flags are of type bool.

Choice arguments are pointers of type void \*.

Address arguments are of MPI-defined integer type MPI::Aint, defined to be an integer of the size needed to hold any valid address on the target architecture. Analogously, MPI::Offset is an integer to hold file offsets.

Most MPI functions are methods of MPI C++ classes. MPI class names are generated from the language neutral MPI types by dropping the MPI\_ prefix and scoping the type within the MPI namespace. For example, MPI\_DATATYPE becomes MPI::Datatype.

The names of MPI functions generally follow the naming rules given. In some circumstances, the MPI function is related to a function defined already for MPI-1 with a name

15

17

18 19

20 21

22

23

24

25

28 29

30

32

33

34

39 40

41

42

43

44

45

46

47

that does not follow the naming conventions. In this circumstance, the language neutral name is in analogy to the MPI name even though this gives an MPI-2 name that violates the naming conventions. The C and Fortran names are the same as the language neutral name in this case. However, the C++ names do reflect the naming rules and can differ from the C and Fortran names. Thus, the analogous name in C++ to the MPI name may be different than the language neutral name. This results in the C++ name differing from the language neutral name. An example of this is the language neutral name of MPI\_FINALIZED and a C++ name of MPI::Is finalized.

In C++, function typedefs are made publicly within appropriate classes. However, these declarations then become somewhat cumbersome, as with the following: typedef MPI::Grequest::Query\_function();

would look like the following:

```
namespace MPI {
  class Request {
   // ...
  };
  class Grequest : public MPI::Request {
    typedef Query_function(void* extra_state, MPI::Status& status);
  };
};
```

Rather than including this scaffolding when declaring C++ typedefs, we use an abbreviated form. In particular, we explicitly indicate the class and namespace scope for the typedef of the function. Thus, the example above is shown in the text as follows:

```
typedef int MPI::Grequest::Query_function(void* extra_state,
                                          MPI::Status& status)
```

The C++ bindings presented in Annex A.4 and throughout this document were generated by applying a simple set of name generation rules to the MPI function specifications. While these guidelines may be sufficient in most cases, they may not be suitable for all situations. In cases of ambiguity or where a specific semantic statement is desired, these guidelines may be superseded as the situation dictates.

- 1. All functions, types, and constants are declared within the scope of a namespace called
- 2. Arrays of MPI handles are always left in the argument list (whether they are IN or OUT arguments).
- 3. If the argument list of an MPI function contains a scalar IN handle, and it makes sense to define the function as a method of the object corresponding to that handle, the function is made a member function of the corresponding MPI class. The member functions are named according to the corresponding MPI function name, but without the "MPI\_" prefix and without the object name prefix (if applicable). In addition:

that does not follow the naming conventions. In this circumstance, the language neutral name is in analogy to the MPI name even though this gives an MPI-2 name that violates the naming conventions. The C and Fortran names are the same as the language neutral name in this case. However, the C++ names do reflect the naming rules and can differ from the C and Fortran names. Thus, the analogous name in C++ to the MPI name may be different than the language neutral name. This results in the C++ name differing from the language neutral name. An example of this is the language neutral name of MPI\_FINALIZED and a C++ name of MPI::Is finalized.

In C++, function typedefs are made publicly within appropriate classes. However, these declarations then become somewhat cumbersome, as with the following:

```
typedef MPI::Grequest::Query_function();
```

would look like the following:

20

22

23

24

40

41

42

44

45

46

47

```
namespace MPI {
  class Request {
   // ...
 };
  class Grequest : public MPI::Request {
   typedef Query_function(void* extra_state, MPI::Status& status);
};
```

Rather than including this scaffolding when declaring C++ typedefs, we use an abbreviated form. In particular, we explicitly indicate the class and namespace scope for the typedef of the function. Thus, the example above is shown in the text as follows:

```
typedef int MPI::Grequest::Query_function(void* extra_state,
                                          MPI::Status& status)
```

The C++ bindings presented in Annex A.4 and throughout this document were generated by applying a simple set of name generation rules to the MPI function specifications. While these guidelines may be sufficient in most cases, they may not be suitable for all situations. In cases of ambiguity or where a specific semantic statement is desired, these guidelines may be superseded as the situation dictates.

- 1. All functions, types, and constants are declared within the scope of a namespace called
- 2. Arrays of MPI handles are always left in the argument list (whether they are IN or OUT arguments).
- 3. If the argument list of an MPI function contains a scalar IN handle, and it makes sense to define the function as a method of the object corresponding to that handle, the function is made a member function of the corresponding MPI class. The member functions are named according to the corresponding MPI function name, but without the "MPI\_" prefix and without the object name prefix (if applicable). In addition:

2.6. LANGUAGE BINDING 21

(a) The scalar IN handle is dropped from the argument list, and this corresponds to the dropped argument.

- (b) The function is declared const.
- 4. MPI functions are made into class functions (static) when they belong on a class but do not have a unique scalar IN or INOUT parameter of that class.
- If the argument list contains a single OUT argument that is not of type MPI\_STATUS (or an array), that argument is dropped from the list and the function returns that value.

**Example 2.1** The C++ binding for MPI\_COMM\_SIZE is int MPI::Comm::Get\_size(void) const.

- If there are multiple OUT arguments in the argument list, one is chosen as the return value and is removed from the list.
- 7. If the argument list does not contain any OUT arguments, the function returns void.

```
Example 2.2 The C++ binding for MPI_REQUEST_FREE is void MPI::Request::Free(void)
```

MPI functions to which the above rules do not apply are not members of any class, but are defined in the MPI namespace.

**Example 2.3** The C++ binding for MPI\_BUFFER\_ATTACH is void MPI::Attach\_buffer(void\* buffer, int size).

- All class names, defined types, and function names have only their first letter capitalized. Defined constants are in all capital letters.
- 10. Any IN pointer, reference, or array argument must be declared const.
- 11. Handles are passed by reference.
- Array arguments are denoted with square brackets ([]), not pointers, as this is more semantically precise.

# 2.6.5 Functions and Macros

An implementation is allowed to implement MPI\_WTIME, MPI\_WTICK, PMPI\_WTIME, PMPI\_WTICK, and the handle-conversion functions (MPI\_Group\_f2c, etc.) in Section 16.3.4, and no others, as macros in C.

Advice to implementors. Implementors should document which routines are implemented as macros. (End of advice to implementors.)

Advice to users. If these routines are implemented as macros, they will not work with the MPI profiling interface. (End of advice to users.)

2.6. LANGUAGE BINDING 21

(a) The scalar IN handle is dropped from the argument list, and this corresponds to the dropped argument.

- (b) The function is declared const.
- 4. MPI functions are made into class functions (static) when they belong on a class but do not have a unique scalar IN or INOUT parameter of that class.
- If the argument list contains a single OUT argument that is not of type MPI\_STATUS (or an array), that argument is dropped from the list and the function returns that

**Example 2.1** The C++ binding for MPI\_COMM\_SIZE is int MPI::Comm::Get\_size(void) const.

- 6. If there are multiple OUT arguments in the argument list, one is chosen as the return value and is removed from the list.
- 7. If the argument list does not contain any OUT arguments, the function returns void.

**Example 2.2** The C++ binding for MPI\_REQUEST\_FREE is void MPI::Request::Free(void)

MPI functions to which the above rules do not apply are not members of any class, but are defined in the MPI namespace.

**Example 2.3** The C++ binding for MPI\_BUFFER\_ATTACH is void MPI::Attach\_buffer(void\* buffer, int size).

- All class names, defined types, and function names have only their first letter capitalized. Defined constants are in all capital letters.
- 10. Any IN pointer, reference, or array argument must be declared const.
- 11. Handles are passed by reference.
- Array arguments are denoted with square brackets ([]), not pointers, as this is more semantically precise.

### 2.6.5 Functions and Macros

An implementation is allowed to implement MPI\_WTIME, MPI\_WTICK, PMPI\_WTIME, PMPI\_WTICK, and the handle-conversion functions (MPI\_Group\_f2c, etc.) in Section 16.3.4, and no others, as macros in C.

Advice to implementors. Implementors should document which routines are implemented as macros. (End of advice to implementors.)

Advice to users. If these routines are implemented as macros, they will not work with the MPI profiling interface. (End of advice to users.)

# 2.7 Processes

An MPI program consists of autonomous processes, executing their own code, in an MIMD style. The codes executed by each process need not be identical. The processes communicate via calls to MPI communication primitives. Typically, each process executes in its own address space, although shared-memory implementations of MPI are possible.

This document specifies the behavior of a parallel program assuming that only MPI calls are used. The interaction of an MPI program with other possible means of communication, I/O, and process management is not specified. Unless otherwise stated in the specification of the standard, MPI places no requirements on the result of its interaction with external mechanisms that provide similar or equivalent functionality. This includes, but is not limited to, interactions with external mechanisms for process control, shared and remote memory access, file system access and control, interprocess communication, process signaling, and terminal I/O. High quality implementations should strive to make the results of such interactions intuitive to users, and attempt to document restrictions where deemed necessary.

Advice to implementors. Implementations that support such additional mechanisms for functionality supported within MPI are expected to document how these interact with MPI. (End of advice to implementors.)

The interaction of MPI and threads is defined in Section 12.4.

# 2.8 Error Handling

MPI provides the user with reliable message transmission. A message sent is always received correctly, and the user does not need to check for transmission errors, time-outs, or other error conditions. In other words, MPI does not provide mechanisms for dealing with failures in the communication system. If the MPI implementation is built on an unreliable underlying mechanism, then it is the job of the implementor of the MPI subsystem to insulate the user from this unreliability, or to reflect unrecoverable errors as failures. Whenever possible, such failures will be reflected as errors in the relevant communication call. Similarly, MPI itself provides no mechanisms for handling processor failures.

Of course, MPI programs may still be erroneous. A **program error** can occur when an MPI call is made with an incorrect argument (non-existing destination in a send operation, buffer too small in a receive operation, etc.). This type of error would occur in any implementation. In addition, a **resource error** may occur when a program exceeds the amount of available system resources (number of pending messages, system buffers, etc.). The occurrence of this type of error depends on the amount of available resources in the system and the resource allocation mechanism used; this may differ from system to system. A high-quality implementation will provide generous limits on the important resources so as to alleviate the portability problem this represents.

In C and Fortran, almost all MPI calls return a code that indicates successful completion of the operation. Whenever possible, MPI calls return an error code if an error occurred during the call. By default, an error detected during the execution of the MPI library causes the parallel computation to abort, except for file operations. However, MPI provides mechanisms for users to change this default and to handle recoverable errors. The user may specify that no error is fatal, and handle error codes returned by MPI calls by himself

# 2.7 Processes

An MPI program consists of autonomous processes, executing their own code, in an MIMD style. The codes executed by each process need not be identical. The processes communicate via calls to MPI communication primitives. Typically, each process executes in its own address space, although shared-memory implementations of MPI are possible.

This document specifies the behavior of a parallel program assuming that only MPI calls are used. The interaction of an MPI program with other possible means of communication, I/O, and process management is not specified. Unless otherwise stated in the specification of the standard, MPI places no requirements on the result of its interaction with external mechanisms that provide similar or equivalent functionality. This includes, but is not limited to, interactions with external mechanisms for process control, shared and remote memory access, file system access and control, interprocess communication, process signaling, and terminal I/O. High quality implementations should strive to make the results of such interactions intuitive to users, and attempt to document restrictions where deemed necessary.

Advice to implementors. Implementations that support such additional mechanisms for functionality supported within MPI are expected to document how these interact with MPI. (End of advice to implementors.)

The interaction of MPI and threads is defined in Section 12.4.

# 2.8 Error Handling

MPI provides the user with reliable message transmission. A message sent is always received correctly, and the user does not need to check for transmission errors, time-outs, or other error conditions. In other words, MPI does not provide mechanisms for dealing with failures in the communication system. If the MPI implementation is built on an unreliable underlying mechanism, then it is the job of the implementor of the MPI subsystem to insulate the user from this unreliability, or to reflect unrecoverable errors as failures. Whenever possible, such failures will be reflected as errors in the relevant communication call. Similarly, MPI itself provides no mechanisms for handling processor failures.

Of course, MPI programs may still be erroneous. A **program error** can occur when an MPI call is made with an incorrect argument (non-existing destination in a send operation, buffer too small in a receive operation, etc.). This type of error would occur in any implementation. In addition, a **resource error** may occur when a program exceeds the amount of available system resources (number of pending messages, system buffers, etc.). The occurrence of this type of error depends on the amount of available resources in the system and the resource allocation mechanism used; this may differ from system to system. A high-quality implementation will provide generous limits on the important resources so as to alleviate the portability problem this represents.

In C and Fortran, almost all MPI calls return a code that indicates successful completion of the operation. Whenever possible, MPI calls return an error code if an error occurred during the call. By default, an error detected during the execution of the MPI library causes the parallel computation to abort, except for file operations. However, MPI provides mechanisms for users to change this default and to handle recoverable errors. The user may specify that no error is fatal, and handle error codes returned by MPI calls by himself

or herself. Also, the user may provide his or her own error-handling routines, which will be invoked whenever an MPI call returns abnormally. The MPI error handling facilities are described in Section 8.3. The return values of C++ functions are not error codes. If the default error handler has been set to MPI::ERRORS\_THROW\_EXCEPTIONS, the C++ exception mechanism is used to signal an error by throwing an MPI::Exception object. See also Section 16.1.8 on page 457.

Several factors limit the ability of MPI calls to return with meaningful error codes when an error occurs. MPI may not be able to detect some errors; other errors may be too expensive to detect in normal execution mode; finally some errors may be "catastrophic" and may prevent MPI from returning control to the caller in a consistent state.

Another subtle issue arises because of the nature of asynchronous communications: MPI calls may initiate operations that continue asynchronously after the call returned. Thus, the operation may return with a code indicating successful completion, yet later cause an error exception to be raised. If there is a subsequent call that relates to the same operation (e.g., a call that verifies that an asynchronous operation has completed) then the error argument associated with this call will be used to indicate the nature of the error. In a few cases, the error may occur after all calls that relate to the operation have completed, so that no error value can be used to indicate the nature of the error (e.g., an error on the receiver in a send with the ready mode). Such an error must be treated as fatal, since information cannot be returned for the user to recover from it.

This document does not specify the state of a computation after an erroneous MPI call has occurred. The desired behavior is that a relevant error code be returned, and the effect of the error be localized to the greatest possible extent. E.g., it is highly desirable that an erroneous receive call will not cause any part of the receiver's memory to be overwritten, beyond the area specified for receiving the message.

Implementations may go beyond this document in supporting in a meaningful manner MPI calls that are defined here to be erroneous. For example, MPI specifies strict type matching rules between matching send and receive operations: it is erroneous to send a floating point variable and receive an integer. Implementations may go beyond these type matching rules, and provide automatic type conversion in such situations. It will be helpful to generate warnings for such non-conforming behavior.

MPI defines a way for users to create new error codes as defined in Section 8.5.

# 2.9 Implementation Issues

There are a number of areas where an MPI implementation may interact with the operating environment and system. While MPI does not mandate that any services (such as signal handling) be provided, it does strongly suggest the behavior to be provided if those services are available. This is an important point in achieving portability across platforms that provide the same set of services.

# 2.9.1 Independence of Basic Runtime Routines

MPI programs require that library routines that are part of the basic language environment (such as write in Fortran and printf and malloc in ISO C) and are executed after MPI\_INIT and before MPI\_FINALIZE operate independently and that their *completion* is independent of the action of other processes in an MPI program.

or herself. Also, the user may provide his or her own error-handling routines, which will be invoked whenever an MPI call returns abnormally. The MPI error handling facilities are described in Section 8.3. The return values of C++ functions are not error codes. If the default error handler has been set to MPI::ERRORS\_THROW\_EXCEPTIONS, the C++ exception mechanism is used to signal an error by throwing an MPI::Exception object. See also Section 16.1.8 on page 457.

Several factors limit the ability of MPI calls to return with meaningful error codes when an error occurs. MPI may not be able to detect some errors; other errors may be too expensive to detect in normal execution mode; finally some errors may be "catastrophic" and may prevent MPI from returning control to the caller in a consistent state.

Another subtle issue arises because of the nature of asynchronous communications: MPI calls may initiate operations that continue asynchronously after the call returned. Thus, the operation may return with a code indicating successful completion, yet later cause an error exception to be raised. If there is a subsequent call that relates to the same operation (e.g., a call that verifies that an asynchronous operation has completed) then the error argument associated with this call will be used to indicate the nature of the error. In a few cases, the error may occur after all calls that relate to the operation have completed, so that no error value can be used to indicate the nature of the error (e.g., an error on the receiver in a send with the ready mode). Such an error must be treated as fatal, since information cannot be returned for the user to recover from it.

This document does not specify the state of a computation after an erroneous MPI call has occurred. The desired behavior is that a relevant error code be returned, and the effect of the error be localized to the greatest possible extent. E.g., it is highly desirable that an erroneous receive call will not cause any part of the receiver's memory to be overwritten, beyond the area specified for receiving the message.

Implementations may go beyond this document in supporting in a meaningful manner MPI calls that are defined here to be erroneous. For example, MPI specifies strict type matching rules between matching send and receive operations: it is erroneous to send a floating point variable and receive an integer. Implementations may go beyond these type matching rules, and provide automatic type conversion in such situations. It will be helpful to generate warnings for such non-conforming behavior.

MPI defines a way for users to create new error codes as defined in Section 8.5.

# 2.9 Implementation Issues

There are a number of areas where an MPI implementation may interact with the operating environment and system. While MPI does not mandate that any services (such as signal handling) be provided, it does strongly suggest the behavior to be provided if those services are available. This is an important point in achieving portability across platforms that provide the same set of services.

# 2.9.1 Independence of Basic Runtime Routines

MPI programs require that library routines that are part of the basic language environment (such as write in Fortran and printf and malloc in ISO C) and are executed after MPI\_INIT and before MPI\_FINALIZE operate independently and that their *completion* is independent of the action of other processes in an MPI program.

22 23

24 25

29

34 35

41

42 44

47

Note that this in no way prevents the creation of library routines that provide parallel services whose operation is collective. However, the following program is expected to complete in an ISO C environment regardless of the size of MPI\_COMM\_WORLD (assuming that printf is available at the executing nodes).

```
int rank:
    MPI_Init((void *)0, (void *)0);
    MPI Comm rank(MPI COMM WORLD, &rank):
    if (rank == 0) printf("Starting program\n");
    MPI Finalize():
10
```

The corresponding Fortran and C++ programs are also expected to complete.

An example of what is not required is any particular ordering of the action of these routines when called by several tasks. For example, MPI makes neither requirements nor recommendations for the output from the following program (again assuming that I/O is available at the executing nodes).

```
MPI Comm rank(MPI COMM WORLD, &rank):
printf("Output from task rank %d\n", rank);
```

In addition, calls that fail because of resource exhaustion or other error are not considered a violation of the requirements here (however, they are required to complete, just not to complete successfully).

# 2.9.2 Interaction with Signals

MPI does not specify the interaction of processes with signals and does not require that MPI be signal safe. The implementation may reserve some signals for its own use. It is required that the implementation document which signals it uses, and it is strongly recommended that it not use SIGALRM, SIGFPE, or SIGIO. Implementations may also prohibit the use of MPI calls from within signal handlers.

In multithreaded environments, users can avoid conflicts between signals and the MPI library by catching signals only on threads that do not execute MPI calls. High quality single-threaded implementations will be signal safe: an MPI call suspended by a signal will resume and complete normally after the signal is handled.

# 2.10 Examples

The examples in this document are for illustration purposes only. They are not intended to specify the standard. Furthermore, the examples have not been carefully checked or verified.

Note that this in no way prevents the creation of library routines that provide parallel services whose operation is collective. However, the following program is expected to complete in an ISO C environment regardless of the size of MPI\_COMM\_WORLD (assuming that printf is available at the executing nodes).

```
int rank:
MPI_Init((void *)0, (void *)0);
MPI Comm rank(MPI COMM WORLD, &rank):
if (rank == 0) printf("Starting program\n");
MPI Finalize():
```

24

23

41

47

The corresponding Fortran and C++ programs are also expected to complete.

An example of what is not required is any particular ordering of the action of these routines when called by several tasks. For example, MPI makes neither requirements nor recommendations for the output from the following program (again assuming that I/O is available at the executing nodes).

```
MPI Comm rank(MPI COMM WORLD, &rank):
printf("Output from task rank %d\n", rank);
```

In addition, calls that fail because of resource exhaustion or other error are not considered a violation of the requirements here (however, they are required to complete, just not to complete successfully).

# 2.9.2 Interaction with Signals

MPI does not specify the interaction of processes with signals and does not require that MPI be signal safe. The implementation may reserve some signals for its own use. It is required that the implementation document which signals it uses, and it is strongly recommended that it not use SIGALRM, SIGFPE, or SIGIO, Implementations may also prohibit the use of MPI calls from within signal handlers.

In multithreaded environments, users can avoid conflicts between signals and the MPI library by catching signals only on threads that do not execute MPI calls. High quality single-threaded implementations will be signal safe: an MPI call suspended by a signal will resume and complete normally after the signal is handled.

# 2.10 Examples

The examples in this document are for illustration purposes only. They are not intended to specify the standard. Furthermore, the examples have not been carefully checked or verified.

# Chapter 3

# Point-to-Point Communication

# 3.1 Introduction

Sending and receiving of messages by processes is the basic MPI communication mechanism. The basic point-to-point communication operations are **send** and **receive**. Their use is illustrated in the example below.

```
#include "mpi.h"
main( argc, argv )
int argc;
char **argv;
    char message[20]:
    int myrank;
    MPI Status status:
    MPI_Init( &argc, &argv );
    MPI_Comm_rank( MPI_COMM_WORLD, &myrank );
    if (myrank == 0) /* code for process zero */
        strcpy(message, "Hello, there");
        MPI Send(message, strlen(message)+1, MPI CHAR, 1, 99, MPI COMM WORLD):
    else if (myrank == 1) /* code for process one */
        MPI_Recv(message, 20, MPI_CHAR, 0, 99, MPI_COMM_WORLD, &status);
        printf("received :%s:\n". message);
    MPI_Finalize();
```

In this example, process zero (myrank = 0) sends a message to process one using the send operation MPI\_SEND. The operation specifies a send buffer in the sender memory from which the message data is taken. In the example above, the send buffer consists of the storage containing the variable message in the memory of process zero. The location, size and type of the send buffer are specified by the first three parameters of the send operation. The message sent will contain the 13 characters of this variable. In addition,

47

# Chapter 3

# Point-to-Point Communication

# 3.1 Introduction

Sending and receiving of messages by processes is the basic MPI communication mechanism. The basic point-to-point communication operations are **send** and **receive**. Their use is illustrated in the example below.

```
#include "mpi.h"
main( argc, argv )
int argc;
char **argv:
    char message[20]:
    int myrank;
    MPI Status status:
   MPI_Init( &argc, &argv );
   MPI_Comm_rank( MPI_COMM_WORLD, &myrank );
    if (myrank == 0) /* code for process zero */
       strcpy(message,"Hello, there");
       MPI_Send(message, strlen(message)+1, MPI_CHAR, 1, 99, MPI_COMM_WORLD);
    else if (myrank == 1) /* code for process one */
       MPI_Recv(message, 20, MPI_CHAR, 0, 99, MPI_COMM_WORLD, &status);
       printf("received :%s:\n", message);
    MPI_Finalize();
}
```

In this example, process zero (myrank = 0) sends a message to process one using the send operation MPI\_SEND. The operation specifies a send buffer in the sender memory from which the message data is taken. In the example above, the send buffer consists of the storage containing the variable message in the memory of process zero. The location, size and type of the send buffer are specified by the first three parameters of the send operation. The message sent will contain the 13 characters of this variable. In addition,

11

12

13

15

17

18

22

23

24

25

28

29

30

31

32 33

34

35

39

41

42

43

44

45

46

47

the send operation associates an **envelope** with the message. This envelope specifies the message destination and contains distinguishing information that can be used by the receive operation to select a particular message. The last three parameters of the send operation, along with the rank of the sender, specify the envelope for the message sent. Process one (myrank = 1) receives this message with the **receive** operation MPI RECV. The message to be received is selected according to the value of its envelope, and the message data is stored into the receive buffer. In the example above, the receive buffer consists of the storage containing the string message in the memory of process one. The first three parameters of the receive operation specify the location, size and type of the receive buffer. The next three parameters are used for selecting the incoming message. The last parameter is used to return information on the message just received.

The next sections describe the blocking send and receive operations. We discuss send. receive, blocking communication semantics, type matching requirements, type conversion in heterogeneous environments, and more general communication modes. Nonblocking communication is addressed next, followed by channel-like constructs and send-receive operations, Nonblocking communication is addressed next, followed by channel-like constructs and send-receive operations, ending with a description of the "dummy" process, MPI PROC NULL.

# Blocking Send and Receive Operations

# 3.2.1 Blocking Send

The syntax of the blocking send operation is given below.

#### MPI\_SEND(buf, count, datatype, dest, tag, comm)

```
buf
 IN
                                      initial address of send buffer (choice)
  IN
           count
                                      number of elements in send buffer (nonnegative inte-
                                      ger)
  IN
                                      datatype of each send buffer element (handle)
           datatype
  IN
           dest
                                      rank of destination (integer)
  IN
           tag
                                      message tag (integer)
  IN
                                      communicator (handle)
int MPI_Send(void* buf, int count, MPI_Datatype datatype, int dest,
              int tag, MPI_Comm comm)
MPI_SEND(BUF, COUNT, DATATYPE, DEST, TAG, COMM, IERROR)
    <type> BUF(*)
    INTEGER COUNT, DATATYPE, DEST, TAG, COMM, IERROR
void MPI::Comm::Send(const void* buf, int count, const
              MPI::Datatype& datatype, int dest, int tag) const
```

The blocking semantics of this call are described in Section 3.4.

the send operation associates an **envelope** with the message. This envelope specifies the message destination and contains distinguishing information that can be used by the receive operation to select a particular message. The last three parameters of the send operation, along with the rank of the sender, specify the envelope for the message sent. Process one (myrank = 1) receives this message with the **receive** operation MPI RECV. The message to be received is selected according to the value of its envelope, and the message data is stored into the receive buffer. In the example above, the receive buffer consists of the storage containing the string message in the memory of process one. The first three parameters of the receive operation specify the location, size and type of the receive buffer. The next three parameters are used for selecting the incoming message. The last parameter is used to return information on the message just received.

The next sections describe the blocking send and receive operations. We discuss send. receive, blocking communication semantics, type matching requirements, type conversion in heterogeneous environments, and more general communication modes. Nonblocking communication is addressed next, followed by channel-like constructs and send-receive operations, Nonblocking communication is addressed next, followed by channel-like constructs and send-receive operations, ending with a description of the "dummy" process. MPI PROC NULL.

# 3.2 Blocking Send and Receive Operations

# 3.2.1 Blocking Send

26

12

23

45

46

47

The syntax of the blocking send operation is given below.

#### MPI\_SEND(buf, count, datatype, dest, tag, comm)

	022	(bar, coarre, datatype, dest, tag	5, 66)
3	IN	buf	initial address of send buffer (choice)
)	IN	count	number of elements in send buffer (nonnegative integer) $$
2	IN	datatype	datatype of each send buffer element (handle)
3	IN	dest	rank of destination (integer)
1	IN	tag	message tag (integer)
3	IN	comm	communicator (handle)
7 3	int MPI_S	end(void* buf, int count, int tag, MPI_Comm con	$ exttt{MPI\_Datatype}$ datatype, int dest, $ exttt{nm}$ )
2	<type< td=""><td>BUF, COUNT, DATATYPE, DES &gt; BUF(*) ER COUNT, DATATYPE, DEST,</td><td></td></type<>	BUF, COUNT, DATATYPE, DES > BUF(*) ER COUNT, DATATYPE, DEST,	
1	<pre>void MPI::Comm::Send(const void* buf, int count, const</pre>		

The blocking semantics of this call are described in Section 3.4.

### 3.2.2 Message Data

The send buffer specified by the MPI\_SEND operation consists of count successive entries of the type indicated by datatype, starting with the entry at address buf. Note that we specify the message length in terms of number of *elements*, not number of *bytes*. The former is machine independent and closer to the application level.

The data part of the message consists of a sequence of count values, each of the type indicated by datatype. count may be zero, in which case the data part of the message is empty. The basic datatypes that can be specified for message data values correspond to the basic datatypes of the host language. Possible values of this argument for Fortran and the corresponding Fortran types are listed in Table 3.1.

MPI datatype	Fortran datatype
MPI_INTEGER	INTEGER
MPI_REAL	REAL
MPI_DOUBLE_PRECISION	DOUBLE PRECISION
MPI_COMPLEX	COMPLEX
MPI_LOGICAL	LOGICAL
MPI_CHARACTER	CHARACTER(1)
MPI_BYTE	
MPI_PACKED	

Table 3.1: Predefined MPI datatypes corresponding to Fortran datatypes

Possible values for this argument for C and the corresponding C types are listed in Table 3.2.

The datatypes MPI\_BYTE and MPI\_PACKED do not correspond to a Fortran or C datatype. A value of type MPI\_BYTE consists of a byte (8 binary digits). A byte is uninterpreted and is different from a character. Different machines may have different representations for characters, or may use more than one byte to represent characters. On the other hand, a byte has the same binary value on all machines. The use of the type MPI\_PACKED is explained in Section 4.2.

MPI requires support of these datatypes, which match the basic datatypes of Fortran and ISO C. Additional MPI datatypes should be provided if the host language has additional data types: MPI\_DOUBLE\_COMPLEX for double precision complex in Fortran declared to be of type DOUBLE COMPLEX; MPI\_REAL2, MPI\_REAL4 and MPI\_REAL8 for Fortran reals, declared to be of type REAL\*2, REAL\*4 and REAL\*8, respectively; MPI\_INTEGER1 MPI\_INTEGER2 and MPI\_INTEGER4 for Fortran integers, declared to be of type INTEGER\*1, INTEGER\*2 and INTEGER\*4, respectively; etc.

Rationale. One goal of the design is to allow for MPI to be implemented as a library, with no need for additional preprocessing or compilation. Thus, one cannot assume that a communication call has information on the datatype of variables in the communication buffer; this information must be supplied by an explicit argument. The need for such datatype information will become clear in Section 3.3.2. (End of rationale.)

# 3.2.2 Message Data

27

11

47

The send buffer specified by the MPI\_SEND operation consists of count successive entries of the type indicated by datatype, starting with the entry at address buf. Note that we specify the message length in terms of number of *elements*, not number of *bytes*. The former is machine independent and closer to the application level.

The data part of the message consists of a sequence of count values, each of the type indicated by datatype. count may be zero, in which case the data part of the message is empty. The basic datatypes that can be specified for message data values correspond to the basic datatypes of the host language. Possible values of this argument for Fortran and the corresponding Fortran types are listed in Table 3.1.

MPI datatype	Fortran datatype
MPI_INTEGER	INTEGER
MPI_REAL	REAL
MPI_DOUBLE_PRECISION	DOUBLE PRECISION
MPI_COMPLEX	COMPLEX
MPI_LOGICAL	LOGICAL
MPI_CHARACTER	CHARACTER(1)
MPI_BYTE	
MPI_PACKED	

Table 3.1: Predefined MPI datatypes corresponding to Fortran datatypes

Possible values for this argument for C and the corresponding C types are listed in Table 3.2.

The datatypes MPI\_BYTE and MPI\_PACKED do not correspond to a Fortran or C datatype. A value of type MPI\_BYTE consists of a byte (8 binary digits). A byte is uninterpreted and is different from a character. Different machines may have different representations for characters, or may use more than one byte to represent characters. On the other hand, a byte has the same binary value on all machines. The use of the type MPI\_PACKED is explained in Section 4.2.

MPI requires support of these datatypes, which match the basic datatypes of Fortran and ISO C. Additional MPI datatypes should be provided if the host language has additional data types: MPI\_DOUBLE\_COMPLEX for double precision complex in Fortran declared to be of type DOUBLE COMPLEX; MPI\_REAL2, MPI\_REAL4 and MPI\_REAL8 for Fortran reals, declared to be of type REAL\*2, REAL\*4 and REAL\*8, respectively; MPI\_INTEGER1 MPI\_INTEGER2 and MPI\_INTEGER4 for Fortran integers, declared to be of type INTEGER\*1, INTEGER\*2 and INTEGER\*4, respectively; etc.

Rationale. One goal of the design is to allow for MPI to be implemented as a library, with no need for additional preprocessing or compilation. Thus, one cannot assume that a communication call has information on the datatype of variables in the communication buffer; this information must be supplied by an explicit argument. The need for such datatype information will become clear in Section 3.3.2. (End of rationale.)

27

34

35

39

41

42

47

MP	I datatype	C datatype
MPI	_CHAR	signed char
		(treated as printable character)
MPI	_SHORT	signed short int
MPI	_INT	signed int
MPI	_LONG	signed long int
MPI	_LONG_LONG_INT	signed long long int
MPI	_LONG_LONG (as a synonym)	signed long long int
MPI	_SIGNED_CHAR	signed char
		(treated as integral value)
MPI	_UNSIGNED_CHAR	unsigned char
		(treated as integral value)
MPI	_UNSIGNED_SHORT	unsigned short int
MPI	_UNSIGNED	unsigned int
MPI	_UNSIGNED_LONG	unsigned long int
MPI	_UNSIGNED_LONG_LONG	unsigned long long int
MPI	_FLOAT	float
MPI	_DOUBLE	double
MPI	_LONG_DOUBLE	long double
MPI	_WCHAR	wchar_t
		(defined in <stddef.h>)</stddef.h>
		(treated as printable character)
MPI	_BYTE	
MPI	_PACKED	

Table 3.2: Predefined MPI datatypes corresponding to C datatypes

# 3.2.3 Message Envelope

In addition to the data part, messages carry information that can be used to distinguish messages and selectively receive them. This information consists of a fixed number of fields, which we collectively call the **message envelope**. These fields are

source destination tag communicator

The message source is implicitly determined by the identity of the message sender. The other fields are specified by arguments in the send operation.

The message destination is specified by the dest argument.

The integer-valued message tag is specified by the tag argument. This integer can be used by the program to distinguish different types of messages. The range of valid tag values is 0,...,UB, where the value of UB is implementation dependent. It can be found by querying the value of the attribute MPI\_TAG\_UB, as described in Chapter 8. MPI requires that UB be no less than 32767.

The comm argument specifies the **communicator** that is used for the send operation. Communicators are explained in Chapter 6; below is a brief summary of their usage.

1	MPI datatype	C datatype
2	MPI_CHAR	signed char
3		(treated as printable character)
4	MPI_SHORT	signed short int
5	MPI_INT	signed int
6	MPI_LONG	signed long int
7	MPI_LONG_LONG_INT	signed long long int
8	MPI_LONG_LONG (as a synonym)	signed long long int
9	MPI_SIGNED_CHAR	signed char
10		(treated as integral value)
11	MPI_UNSIGNED_CHAR	unsigned char
12		(treated as integral value)
13	MPI_UNSIGNED_SHORT	unsigned short int
14	MPI_UNSIGNED	unsigned int
15	MPI_UNSIGNED_LONG	unsigned long int
16	MPI_UNSIGNED_LONG_LONG	unsigned long long int
17	MPI_FLOAT	float
18	MPI_DOUBLE	double
19	MPI_LONG_DOUBLE	long double
20	MPI_WCHAR	wchar_t
21		(defined in <stddef.h>)</stddef.h>
22		(treated as printable character)
23	MPI_BYTE	
24	MPI_PACKED	

Table 3.2: Predefined MPI datatypes corresponding to C datatypes

# 3.2.3 Message Envelope

34

35

41

47

In addition to the data part, messages carry information that can be used to distinguish messages and selectively receive them. This information consists of a fixed number of fields, which we collectively call the **message envelope**. These fields are

source destination tag communicator

The message source is implicitly determined by the identity of the message sender. The other fields are specified by arguments in the send operation.

The message destination is specified by the dest argument.

The integer-valued message tag is specified by the tag argument. This integer can be used by the program to distinguish different types of messages. The range of valid tag values is 0,...,UB, where the value of UB is implementation dependent. It can be found by querying the value of the attribute MPI\_TAG\_UB, as described in Chapter 8. MPI requires that UB be no less than 32767.

The comm argument specifies the **communicator** that is used for the send operation. Communicators are explained in Chapter 6; below is a brief summary of their usage.

A communicator specifies the communication context for a communication operation. Each communication context provides a separate "communication universe:" messages are always received within the context they were sent, and messages sent in different contexts do not interfere

29

23

The communicator also specifies the set of processes that share this communication context. This **process group** is ordered and processes are identified by their rank within this group. Thus, the range of valid values for dest is 0, ..., n-1, where n is the number of processes in the group. (If the communicator is an inter-communicator, then destinations are identified by their rank in the remote group. See Chapter 6.)

A predefined communicator MPI\_COMM\_WORLD is provided by MPI. It allows communication with all processes that are accessible after MPI initialization and processes are identified by their rank in the group of MPI\_COMM\_WORLD.

Advice to users. Users that are comfortable with the notion of a flat name space for processes, and a single communication context, as offered by most existing communication libraries, need only use the predefined variable MPI\_COMM\_WORLD as the comm argument. This will allow communication with all the processes available at initialization time.

Users may define new communicators, as explained in Chapter 6. Communicators provide an important encapsulation mechanism for libraries and modules. They allow modules to have their own disjoint communication universe and their own process numbering scheme. (End of advice to users.)

Advice to implementors. The message envelope would normally be encoded by a fixed-length message header. However, the actual encoding is implementation dependent. Some of the information (e.g., source or destination) may be implicit, and need not be explicitly carried by messages. Also, processes may be identified by relative ranks, or absolute ids, etc. (End of advice to implementors.)

#### 3.2.4 Blocking Receive

The syntax of the blocking receive operation is given below.

#### MPI\_RECV (buf, count, datatype, source, tag, comm, status)

		• • • • • •	,	
(	TUC	buf	initial address of receive buffer (choice)	:
I	N	count	number of elements in receive buffer (non-negative integer) $$	:
I	N	datatype	data type of each receive buffer element (handle)	
I	N	source	rank of source (integer)	
I	N	tag	message tag (integer)	
I	N	comm	communicator (handle)	
(	TUC	status	status object (Status)	

A communicator specifies the communication context for a communication operation. Each communication context provides a separate "communication universe:" messages are always received within the context they were sent, and messages sent in different contexts do not interfere.

The communicator also specifies the set of processes that share this communication context. This **process group** is ordered and processes are identified by their rank within this group. Thus, the range of valid values for **dest** is 0, ..., n-1, where n is the number of processes in the group. (If the communicator is an inter-communicator, then destinations are identified by their rank in the remote group. See Chapter 6.)

A predefined communicator MPI\_COMM\_WORLD is provided by MPI. It allows communication with all processes that are accessible after MPI initialization and processes are identified by their rank in the group of MPI\_COMM\_WORLD.

Advice to users. Users that are comfortable with the notion of a flat name space for processes, and a single communication context, as offered by most existing communication libraries, need only use the predefined variable MPI\_COMM\_WORLD as the comm argument. This will allow communication with all the processes available at initialization time

Users may define new communicators, as explained in Chapter 6. Communicators provide an important encapsulation mechanism for libraries and modules. They allow modules to have their own disjoint communication universe and their own process numbering scheme. (End of advice to users.)

Advice to implementors. The message envelope would normally be encoded by a fixed-length message header. However, the actual encoding is implementation dependent. Some of the information (e.g., source or destination) may be implicit, and need not be explicitly carried by messages. Also, processes may be identified by relative ranks, or absolute ids, etc. (End of advice to implementors.)

#### 3.2.4 Blocking Receive

The syntax of the blocking receive operation is given below.

#### MPI\_RECV (buf, count, datatype, source, tag, comm, status)

OUT	buf	initial address of receive buffer (choice)
IN	count	number of elements in receive buffer (non-negative in teger) $$
IN	datatype	datatype of each receive buffer element (handle)
IN	source	rank of source (integer)
IN	tag	message tag (integer)
IN	comm	communicator (handle)
OUT	status	status object (Status)

11

12

17 18

20 21

22

23

24

25

26

27

28

29

30

32

33

34

11

22

```
MPI_RECV(BUF, COUNT, DATATYPE, SOURCE, TAG, COMM, STATUS, IERROR)

<type> BUF(*)

INTEGER COUNT, DATATYPE, SOURCE, TAG, COMM, STATUS(MPI_STATUS_SIZE),

IERROR

void MPI::Comm::Recv(void* buf, int count, const MPI::Datatype& datatype,

int source, int tag, MPI::Status& status) const

void MPI::Comm::Recv(void* buf, int count, const MPI::Datatype& datatype,

int source. int tag) const
```

The blocking semantics of this call are described in Section 3.4.

The receive buffer consists of the storage containing count consecutive elements of the type specified by datatype, starting at address buf. The length of the received message must be less than or equal to the length of the receive buffer. An overflow error occurs if all incoming data does not fit, without truncation, into the receive buffer.

If a message that is shorter than the receive buffer arrives, then only those locations corresponding to the (shorter) message are modified.

Advice to users. The MPI\_PROBE function described in Section 3.8 can be used to receive messages of unknown length. ( $End\ of\ advice\ to\ users.$ )

Advice to implementors. Even though no specific behavior is mandated by MPI for erroneous programs, the recommended handling of overflow situations is to return in status information about the source and tag of the incoming message. The receive operation will return an error code. A quality implementation will also ensure that no memory that is outside the receive buffer will ever be overwritten.

In the case of a message shorter than the receive buffer, MPI is quite strict in that it allows no modification of the other locations. A more lenient statement would allow for some optimizations but this is not allowed. The implementation must be ready to end a copy into the receiver memory exactly at the end of the receive buffer, even if it is an odd address. (End of advice to implementors.)

The selection of a message by a receive operation is governed by the value of the message envelope. A message can be received by a receive operation if its envelope matches the source, tag and comm values specified by the receive operation. The receiver may specify a wildcard MPI\_ANY\_SOURCE value for source, and/or a wildcard MPI\_ANY\_TAG value for tag, indicating that any source and/or tag are acceptable. It cannot specify a wildcard value for comm. Thus, a message can be received by a receive operation only if it is addressed to the receiving process, has a matching communicator, has matching source unless source=MPI\_ANY\_SOURCE in the pattern, and has a matching tag unless tag=MPI\_ANY\_TAG in the pattern.

The message tag is specified by the tag argument of the receive operation. The argument source, if different from MPI\_ANY\_SOURCE, is specified as a rank within the process group associated with that same communicator (remote process group, for intercommunicators). Thus, the range of valid values for the source argument is  $\{0,...,n-1\}\cup\{MPI\_ANY\_SOURCE\}$ , where n is the number of processes in this group.

Note the asymmetry between send and receive operations: A receive operation may accept messages from an arbitrary sender, on the other hand, a send operation must specify

```
MPI_RECV(BUF, COUNT, DATATYPE, SOURCE, TAG, COMM, STATUS, IERROR)

<type> BUF(*)

INTEGER COUNT, DATATYPE, SOURCE, TAG, COMM, STATUS(MPI_STATUS_SIZE),

IERROR

void MPI::Comm::Recv(void* buf, int count, const MPI::Datatype& datatype,

int source, int tag, MPI::Status& status) const

void MPI::Comm::Recv(void* buf, int count, const MPI::Datatype& datatype,

int source, int tag) const
```

The blocking semantics of this call are described in Section 3.4.

The receive buffer consists of the storage containing count consecutive elements of the type specified by datatype, starting at address buf. The length of the received message must be less than or equal to the length of the receive buffer. An overflow error occurs if all incoming data does not fit, without truncation, into the receive buffer.

If a message that is shorter than the receive buffer arrives, then only those locations corresponding to the (shorter) message are modified.

Advice to users. The MPI\_PROBE function described in Section 3.8 can be used to receive messages of unknown length. (End of advice to users.)

Advice to implementors. Even though no specific behavior is mandated by MPI for erroneous programs, the recommended handling of overflow situations is to return in status information about the source and tag of the incoming message. The receive operation will return an error code. A quality implementation will also ensure that no memory that is outside the receive buffer will ever be overwritten.

In the case of a message shorter than the receive buffer, MPI is quite strict in that it allows no modification of the other locations. A more lenient statement would allow for some optimizations but this is not allowed. The implementation must be ready to end a copy into the receiver memory exactly at the end of the receive buffer, even if it is an odd address. (End of advice to implementors.)

The selection of a message by a receive operation is governed by the value of the message envelope. A message can be received by a receive operation if its envelope matches the source, tag and comm values specified by the receive operation. The receiver may specify a wildcard MPI\_ANY\_SOURCE value for source, and/or a wildcard MPI\_ANY\_TAG value for tag, indicating that any source and/or tag are acceptable. It cannot specify a wildcard value for comm. Thus, a message can be received by a receive operation only if it is addressed to the receiving process, has a matching communicator, has matching source unless source=MPI\_ANY\_SOURCE in the pattern, and has a matching tag unless tag=MPI\_ANY\_TAG in the pattern.

The message tag is specified by the tag argument of the receive operation. The argument source, if different from MPI\_ANY\_SOURCE, is specified as a rank within the process group associated with that same communicator (remote process group, for intercommunicators). Thus, the range of valid values for the source argument is  $\{0,...,n-1\}\cup\{MPI\_ANY\_SOURCE\}$ , where n is the number of processes in this group.

Note the asymmetry between send and receive operations: A receive operation may accept messages from an arbitrary sender, on the other hand, a send operation must specify

a unique receiver. This matches a "push" communication mechanism, where data transfer is effected by the sender (rather than a "pull" mechanism, where data transfer is effected by the receiver).

31

44

Source = destination is allowed, that is, a process can send a message to itself. (However, it is unsafe to do so with the blocking send and receive operations described above, since this may lead to deadlock. See Section 3.5.)

Advice to implementors. Message context and other communicator information can be implemented as an additional tag field. It differs from the regular message tag in that wild card matching is not allowed on this field, and that value setting for this field is controlled by communicator manipulation functions. (End of advice to implementors.)

#### 3.2.5 Return Status

The source or tag of a received message may not be known if wildcard values were used in the receive operation. Also, if multiple requests are completed by a single MPI function (see Section 3.7.5), a distinct error code may need to be returned for each request. The information is returned by the status argument of MPI\_RECV. The type of status is MPI\_defined. Status variables need to be explicitly allocated by the user, that is, they are not system objects.

In C, status is a structure that contains three fields named MPI\_SOURCE, MPI\_TAG, and MPI\_ERROR; the structure may contain additional fields. Thus, status.MPI\_SOURCE, status.MPI\_TAG and status.MPI\_ERROR contain the source, tag, and

error code, respectively, of the received message.

In Fortran, status is an array of INTEGERs of size MPI\_STATUS\_SIZE. The constants
MPI\_SOURCE. MPI\_TAG and MPI\_ERROR are the indices of the entries that store the source.

tag and error fields. Thus, status(MPI\_SOURCE), status(MPI\_TAG) and status(MPI\_FRROR) contain respectively the source tag and error code of the receiver

status(MPI\_ERROR) contain, respectively, the source, tag and error code of the received message.

In C++, the status object is handled through the following methods:

int MPI::Status::Get\_source() const
void MPI::Status::Set\_source(int source)
int MPI::Status::Get\_tag() const
void MPI::Status::Set\_tag(int tag)
int MPI::Status::Get\_error() const
void MPI::Status::Set\_error(int error)

In general, message-passing calls do not modify the value of the error code field of status variables. This field may be updated only by the functions in Section 3.7.5 which return multiple statuses. The field is updated if and only if such function returns with an error code of MPI\_ERR\_IN\_STATUS.

Rationale. The error field in status is not needed for calls that return only one status, such as MPI\_WAIT, since that would only duplicate the information returned by the function itself. The current design avoids the additional overhead of setting it, in such

a unique receiver. This matches a "push" communication mechanism, where data transfer is effected by the sender (rather than a "pull" mechanism, where data transfer is effected by the receiver).

Source = destination is allowed, that is, a process can send a message to itself. (However, it is unsafe to do so with the blocking send and receive operations described above, since this may lead to deadlock. See Section 3.5.)

Advice to implementors. Message context and other communicator information can be implemented as an additional tag field. It differs from the regular message tag in that wild card matching is not allowed on this field, and that value setting for this field is controlled by communicator manipulation functions. (End of advice to implementors.)

## 3.2.5 Return Status

The source or tag of a received message may not be known if wildcard values were used in the receive operation. Also, if multiple requests are completed by a single MPI function (see Section 3.7.5), a distinct error code may need to be returned for each request. The information is returned by the status argument of MPI\_RECV. The type of status is MPI-defined. Status variables need to be explicitly allocated by the user, that is, they are not system objects.

In C, status is a structure that contains three fields named MPI\_SOURCE, MPI\_TAG, and MPI\_ERROR; the structure may contain additional fields. Thus, status.MPI\_SOURCE, status.MPI\_TAG and status.MPI\_ERROR contain the source, tag, and error code, respectively, of the received message.

In Fortran, status is an array of INTEGERs of size MPI\_STATUS\_SIZE. The constants MPI\_SOURCE, MPI\_TAG and MPI\_ERROR are the indices of the entries that store the source, tag and error fields. Thus,  $status(MPI_SOURCE)$ ,  $status(MPI_TAG)$  and  $status(MPI_ERROR)$  contain, respectively, the source, tag and error code of the received

In C++, the status object is handled through the following methods:

int MPI::Status::Get\_source() const
void MPI::Status::Set\_source(int source)
int MPI::Status::Get\_tag() const
void MPI::Status::Set\_tag(int tag)
int MPI::Status::Get\_error() const
void MPI::Status::Set\_error(int error)

In general, message-passing calls do not modify the value of the error code field of status variables. This field may be updated only by the functions in Section 3.7.5 which return multiple statuses. The field is updated if and only if such function returns with an error code of MPI\_ERR\_IN\_STATUS.

Rationale. The error field in status is not needed for calls that return only one status, such as MPI\_WAIT, since that would only duplicate the information returned by the function itself. The current design avoids the additional overhead of setting it, in such

11

12

13 14

15

17

18

20

22

23

24 25

26

27

28

29

30

31

32

33

34

35

36

37

41

42

43

44

45

46

47

cases. The field is needed for calls that return multiple statuses, since each request may have had a different failure. (End of rationale.)

The status argument also returns information on the length of the message received. However, this information is not directly available as a field of the status variable and a call to MPI GET COUNT is required to "decode" this information.

# MPI\_GET\_COUNT(status, datatype, count)

```
IN
           status
                                         return status of receive operation (Status)
 IN
                                        datatype of each receive buffer entry (handle)
           datatype
 OUT
           count
                                        number of received entries (integer)
int MPI_Get_count(MPI_Status *status, MPI_Datatype datatype, int *count)
```

INTEGER STATUS(MPI\_STATUS\_SIZE), DATATYPE, COUNT, IERROR

MPI\_GET\_COUNT(STATUS, DATATYPE, COUNT, IERROR)

int MPI::Status::Get\_count(const MPI::Datatype& datatype) const

Returns the number of entries received. (Again, we count *entries*, each of type *datatype*, not bytes.) The datatype argument should match the argument provided by the receive call that set the status variable. (We shall later see, in Section 4.1.11, that MPI GET COUNT may return, in certain situations, the value MPI UNDEFINED.)

Rationale. Some message-passing libraries use INOUT count, tag and source arguments, thus using them both to specify the selection criteria for incoming messages and return the actual envelope values of the received message. The use of a separate status argument prevents errors that are often attached with INOUT argument (e.g., using the MPI\_ANY\_TAG constant as the tag in a receive). Some libraries use calls that refer implicitly to the "last message received." This is not thread safe.

The datatype argument is passed to MPI\_GET\_COUNT so as to improve performance. A message might be received without counting the number of elements it contains, and the count value is often not needed. Also, this allows the same function to be used after a call to MPI PROBE or MPI IPROBE. With a status from MPI PROBE or MPI\_IPROBE, the same datatypes are allowed as in a call to MPI\_RECV to receive this message. (End of rationale.)

The value returned as the count argument of MPI\_GET\_COUNT for a datatype of length zero where zero bytes have been transferred is zero. If the number of bytes transferred is greater than zero, MPI\_UNDEFINED is returned.

Rationale. Zero-length datatypes may be created in a number of cases. An important case is MPI TYPE CREATE DARRAY, where the definition of the particular darray results in an empty block on some MPI process. Programs written in an SPMD style will not check for this special case and may want to use MPI\_GET\_COUNT to check the status. (End of rationale.)

cases. The field is needed for calls that return multiple statuses, since each request may have had a different failure. (End of rationale.)

The status argument also returns information on the length of the message received. However, this information is not directly available as a field of the status variable and a call to MPI GET COUNT is required to "decode" this information.

### MPI\_GET\_COUNT(status, datatype, count)

32

12

15

17

23

25

41

42

46

47

```
status
                                           return status of receive operation (Status)
IN
           datatype
                                           datatype of each receive buffer entry (handle)
OUT
           count
                                           number of received entries (integer)
```

int MPI\_Get\_count(MPI\_Status \*status, MPI\_Datatype datatype, int \*count)

MPI\_GET\_COUNT(STATUS, DATATYPE, COUNT, IERROR) INTEGER STATUS(MPI\_STATUS\_SIZE), DATATYPE, COUNT, IERROR

int MPI::Status::Get\_count(const MPI::Datatype& datatype) const

Returns the number of entries received. (Again, we count *entries*, each of type *datatype*, not bytes.) The datatype argument should match the argument provided by the receive call that set the status variable. (We shall later see, in Section 4.1.11, that MPI GET COUNT may return, in certain situations, the value MPI UNDEFINED.)

Rationale. Some message-passing libraries use INOUT count, tag and source arguments, thus using them both to specify the selection criteria for incoming messages and return the actual envelope values of the received message. The use of a separate status argument prevents errors that are often attached with INOUT argument (e.g., using the MPI\_ANY\_TAG constant as the tag in a receive). Some libraries use calls that refer implicitly to the "last message received." This is not thread safe.

The datatype argument is passed to MPI\_GET\_COUNT so as to improve performance. A message might be received without counting the number of elements it contains, and the count value is often not needed. Also, this allows the same function to be used after a call to MPI PROBE or MPI IPROBE. With a status from MPI PROBE or MPI\_IPROBE, the same datatypes are allowed as in a call to MPI\_RECV to receive this message. (End of rationale.)

The value returned as the count argument of MPI\_GET\_COUNT for a datatype of length zero where zero bytes have been transferred is zero. If the number of bytes transfered is greater than zero, MPI\_UNDEFINED is returned.

Rationale. Zero-length datatypes may be created in a number of cases. An important case is MPI\_TYPE\_CREATE\_DARRAY, where the definition of the particular darray results in an empty block on some MPI process. Programs written in an SPMD style will not check for this special case and may want to use MPI\_GET\_COUNT to check the status. (End of rationale.)

Advice to users. The buffer size required for the receive can be affected by data conversions and by the stride of the receive datatype. In most cases, the safest approach is to use the same datatype with MPI\_GET\_COUNT and the receive. (End of advice to users.)

33

All send and receive operations use the buf, count, datatype, source, dest, tag, comm and status arguments in the same way as the blocking MPI\_SEND and MPI\_RECV operations described in this section.

#### 3.2.6 Passing MPI\_STATUS\_IGNORE for Status

MPI STATUS.

Every call to MPI\_RECV includes a status argument, wherein the system can return details about the message received. There are also a number of other MPI calls where status is returned. An object of type MPI\_STATUS is not an MPI opaque object; its structure is declared in mpi.h and mpif.h, and it exists in the user's program. In many cases, application programs are constructed so that it is unnecessary for them to examine the status fields. In these cases, it is a waste for the user to allocate a status object, and it is particularly wasteful for the MPI implementation to fill in fields in this object.

To cope with this problem, there are two predefined constants, MPI\_STATUS\_IGNORE and MPI\_STATUSES\_IGNORE, which when passed to a receive, wait, or test function, inform the implementation that the status fields are not to be filled in. Note that MPI\_STATUS\_IGNORE is not a special type of MPI\_STATUS object; rather, it is a special value for the argument. In C one would expect it to be NULL, not the address of a special

MPI\_STATUS\_IGNORE, and the array version MPI\_STATUSES\_IGNORE, can be used everywhere a status argument is passed to a receive, wait, or test function. MPI\_STATUS\_IGNORE cannot be used when status is an IN argument. Note that in Fortran MPI\_STATUS\_IGNORE and MPI\_STATUSES\_IGNORE are objects like MPI\_BOTTOM (not usable for initialization or assignment). See Section 2.5.4.

In general, this optimization can apply to all functions for which status or an array of statuses is an OUT argument. Note that this converts status into an INOUT argument. The functions that can be passed MPI\_STATUS\_IGNORE are all the various forms of MPI\_RECV, MPI\_TEST, and MPI\_WAIT, as well as MPI\_REQUEST\_GET\_STATUS. When an array is passed, as in the MPI\_{TEST|WAIT}{ALL|SOME} functions, a separate constant, MPI\_STATUSES\_IGNORE, is passed for the array argument. It is possible for an MPI function

to return MPI\_ERR\_IN\_STATUS even when MPI\_STATUS\_IGNORE or MPI\_STATUSES\_IGNORE has been passed to that function.

MPI\_STATUS\_IGNORE and MPI\_STATUSES\_IGNORE are not required to have the same

MPI\_STATUS\_IGNORE and MPI\_STATUSES\_IGNORE are not required to have the same values in C and Fortran.

It is not allowed to have some of the statuses in an array of statuses for  $\mathsf{MPI\_\{TEST|WAIT\}\{ALL|SOME\}} \text{ functions set to MPI\_STATUS\_IGNORE; one either specifies ignoring } all \text{ of the statuses in such a call with MPI\_STATUSES\_IGNORE, or } none \text{ of them by passing normal statuses in all positions in the array of statuses.}$ 

There are no C++ bindings for MPI\_STATUS\_IGNORE or MPI\_STATUSES\_IGNORE. To allow an OUT or INOUT MPI::Status argument to be ignored, all MPI C++ bindings that have OUT or INOUT MPI::Status parameters are overloaded with a second version that omits the OUT or INOUT MPI::Status parameter.

# **Example 3.1** The C++ bindings for MPI\_PROBE are:

Advice to users. The buffer size required for the receive can be affected by data conversions and by the stride of the receive datatype. In most cases, the safest approach is to use the same datatype with MPI\_GET\_COUNT and the receive. (End of advice to users.)

All send and receive operations use the buf, count, datatype, source, dest, tag, comm and status arguments in the same way as the blocking MPI\_SEND and MPI\_RECV operations described in this section.

#### 3.2.6 Passing MPI\_STATUS\_IGNORE for Status

MPI STATUS.

Every call to MPI\_RECV includes a status argument, wherein the system can return details about the message received. There are also a number of other MPI calls where status is returned. An object of type MPI\_STATUS is not an MPI opaque object; its structure is declared in mpi.h and mpif.h, and it exists in the user's program. In many cases, application programs are constructed so that it is unnecessary for them to examine the status fields. In these cases, it is a waste for the user to allocate a status object, and it is particularly wasteful for the MPI implementation to fill in fields in this object.

To cope with this problem, there are two predefined constants, MPI\_STATUS\_IGNORE and MPI\_STATUSES\_IGNORE, which when passed to a receive, wait, or test function, inform the implementation that the status fields are not to be filled in. Note that MPI\_STATUS\_IGNORE is not a special type of MPI\_STATUS object; rather, it is a special value for the argument. In C one would expect it to be NULL, not the address of a special

MPI\_STATUS\_IGNORE, and the array version MPI\_STATUSES\_IGNORE, can be used everywhere a status argument is passed to a receive, wait, or test function. MPI\_STATUS\_IGNORE cannot be used when status is an IN argument. Note that in Fortran MPI\_STATUS\_IGNORE and MPI\_STATUSES\_IGNORE are objects like MPI\_BOTTOM (not usable for initialization or assignment). See Section 2.5.4.

In general, this optimization can apply to all functions for which status or an array of statuses is an OUT argument. Note that this converts status into an INOUT argument. The functions that can be passed MPI\_STATUS\_IGNORE are all the various forms of MPI\_RECV, MPI\_TEST, and MPI\_WAIT, as well as MPI\_REQUEST\_GET\_STATUS. When an array is passed, as in the MPI\_{TEST|WAIT}{ALL|SOME} functions, a separate constant, MPI\_STATUSES\_IGNORE, is passed for the array argument. It is possible for an MPI function

MPI\_STATUSES\_IGNORE, is passed for the array argument. It is possible for an MPI function to return MPI\_ERR\_IN\_STATUS even when MPI\_STATUS\_IGNORE or MPI\_STATUSES\_IGNORE has been passed to that function.

 $\mathsf{MPI\_STATUS\_IGNORE}$  and  $\mathsf{MPI\_STATUSES\_IGNORE}$  are not required to have the same values in C and Fortran.

It is not allowed to have some of the statuses in an array of statuses for MPI\_{TEST|WAIT}{ALL|SOME} functions set to MPI\_STATUS\_IGNORE; one either specifies ignoring *all* of the statuses in such a call with MPI\_STATUSES\_IGNORE, or *none* of them by passing normal statuses in all positions in the array of statuses.

There are no C++ bindings for MPI\_STATUS\_IGNORE or MPI\_STATUSES\_IGNORE. To allow an OUT or INOUT MPI::Status argument to be ignored, all MPI C++ bindings that have OUT or INOUT MPI::Status parameters are overloaded with a second version that omits the OUT or INOUT MPI::Status parameter.

## Example 3.1 The C++ bindings for MPI\_PROBE are:

11 12

13

14 15

16

21

22

24

25

29

34

35

39

40

41

42

43

44

45

46

47

12

15

16

21

24

40

41

42

43

46

47

```
\label{eq:probe} \begin{tabular}{ll} void $MPI::Comm::Probe(int source, int tag, $MPI::Status\& status)$ constvoid $MPI::Comm::Probe(int source, int tag)$ const $$Void $$V
```

# 3.3 Data Type Matching and Data Conversion

# 3.3.1 Type Matching Rules

One can think of message transfer as consisting of the following three phases.

- 1. Data is pulled out of the send buffer and a message is assembled.
- 2. A message is transferred from sender to receiver.
- 3. Data is pulled from the incoming message and disassembled into the receive buffer.

Type matching has to be observed at each of these three phases: The type of each variable in the sender buffer has to match the type specified for that entry by the send operation; the type specified by the send operation has to match the type specified by the receive operation; and the type of each variable in the receive buffer has to match the type specified for that entry by the receive operation. A program that fails to observe these three rules is erroneous.

To define type matching more precisely, we need to deal with two issues: matching of types of the host language with types specified in communication operations; and matching of types at sender and receiver.

The types of a send and receive match (phase two) if both operations use identical names. That is, MPI\_INTEGER matches MPI\_INTEGER, MPI\_REAL matches MPI\_REAL, and so on. There is one exception to this rule, discussed in Section 4.2, the type MPI\_PACKED can match any other type.

The type of a variable in a host program matches the type specified in the communication operation if the datatype name used by that operation corresponds to the basic type of the host program variable. For example, an entry with type name MPI\_INTEGER matches a Fortran variable of type INTEGER. A table giving this correspondence for Fortran and C appears in Section 3.2.2. There are two exceptions to this last rule: an entry with type name MPI\_BYTE or MPI\_PACKED can be used to match any byte of storage (on a byte-addressable machine), irrespective of the datatype of the variable that contains this byte. The type MPI\_PACKED is used to send data that has been explicitly packed, or receive data that will be explicitly unpacked, see Section 4.2. The type MPI\_BYTE allows one to transfer the binary value of a byte in memory unchanged.

To summarize, the type matching rules fall into the three categories below.

- Communication of typed values (e.g., with datatype different from MPI\_BYTE), where
  the datatypes of the corresponding entries in the sender program, in the send call, in
  the receive call and in the receiver program must all match.
- Communication of untyped values (e.g., of datatype MPI\_BYTE), where both sender
  and receiver use the datatype MPI\_BYTE. In this case, there are no requirements on
  the types of the corresponding entries in the sender and the receiver programs, nor is
  it required that they be the same.
- Communication involving packed data, where MPI\_PACKED is used.

void MPI::Comm::Probe(int source, int tag, MPI::Status& status) const void MPI::Comm::Probe(int source, int tag) const

# 3.3 Data Type Matching and Data Conversion

# 3.3.1 Type Matching Rules

One can think of message transfer as consisting of the following three phases.

- 1. Data is pulled out of the send buffer and a message is assembled
- 2. A message is transferred from sender to receiver.
- 3. Data is pulled from the incoming message and disassembled into the receive buffer.

Type matching has to be observed at each of these three phases: The type of each variable in the sender buffer has to match the type specified for that entry by the send operation; the type specified by the send operation has to match the type specified by the receive operation; and the type of each variable in the receive buffer has to match the type specified for that entry by the receive operation. A program that fails to observe these three rules is erroneous.

To define type matching more precisely, we need to deal with two issues: matching of types of the host language with types specified in communication operations; and matching of types at sender and receiver.

The types of a send and receive match (phase two) if both operations use identical names. That is, MPI\_INTEGER matches MPI\_INTEGER, MPI\_REAL matches MPI\_REAL, and so on. There is one exception to this rule, discussed in Section 4.2, the type MPI\_PACKED can match any other type.

The type of a variable in a host program matches the type specified in the communication operation if the datatype name used by that operation corresponds to the basic type of the host program variable. For example, an entry with type name MPI\_INTEGER matches a Fortran variable of type INTEGER. A table giving this correspondence for Fortran and C appears in Section 3.2.2. There are two exceptions to this last rule: an entry with type name MPI\_BYTE or MPI\_PACKED can be used to match any byte of storage (on a byte-addressable machine), irrespective of the datatype of the variable that contains this byte. The type MPI\_PACKED is used to send data that has been explicitly packed, or receive data that will be explicitly unpacked, see Section 4.2. The type MPI\_BYTE allows one to transfer the binary value of a byte in memory unchanged.

To summarize, the type matching rules fall into the three categories below.

- Communication of typed values (e.g., with datatype different from MPI\_BYTE), where
  the datatypes of the corresponding entries in the sender program, in the send call, in
  the receive call and in the receiver program must all match.
- Communication of untyped values (e.g., of datatype MPI\_BYTE), where both sender
  and receiver use the datatype MPI\_BYTE. In this case, there are no requirements on
  the types of the corresponding entries in the sender and the receiver programs, nor is
  it required that they be the same.
- Communication involving packed data, where MPI\_PACKED is used

The following examples illustrate the first two cases.

**Example 3.2** Sender and receiver specify matching types.

```
CALL MPI_COMM_RANK(comm, rank, ierr)

IF (rank.EQ.0) THEN

CALL MPI_SEND(a(1), 10, MPI_REAL, 1, tag, comm, ierr)

ELSE IF (rank.EQ.1) THEN

CALL MPI_RECV(b(1), 15, MPI_REAL, 0, tag, comm, status, ierr)

END IF
```

This code is correct if both a and b are real arrays of size  $\geq 10$ . (In Fortran, it might be correct to use this code even if a or b have size < 10: e.g., when a(1) can be equivalenced to an array with ten reals.)

35

12

14

3.4

47

**Example 3.3** Sender and receiver do not specify matching types.

```
CALL MPI_COMM_RANK(comm, rank, ierr)
IF (rank.EQ.0) THEN
    CALL MPI_SEND(a(1), 10, MPI_REAL, 1, tag, comm, ierr)
ELSE IF (rank.EQ.1) THEN
    CALL MPI_RECV(b(1), 40, MPI_BYTE, 0, tag, comm, status, ierr)
END IF
```

This code is erroneous, since sender and receiver do not provide matching datatype arguments.

Example 3.4 Sender and receiver specify communication of untyped values.

```
CALL MPI_COMM_RANK(comm, rank, ierr)

IF (rank.EQ.0) THEN

CALL MPI_SEND(a(1), 40, MPI_BYTE, 1, tag, comm, ierr)

ELSE IF (rank.EQ.1) THEN

CALL MPI_RECV(b(1), 60, MPI_BYTE, 0, tag, comm, status, ierr)

END IF
```

This code is correct, irrespective of the type and size of a and b (unless this results in an out of bound memory access).

Advice to users. If a buffer of type MPI\_BYTE is passed as an argument to MPI\_SEND, then MPI will send the data stored at contiguous locations, starting from the address indicated by the buf argument. This may have unexpected results when the data layout is not as a casual user would expect it to be. For example, some Fortran compilers implement variables of type CHARACTER as a structure that contains the character length and a pointer to the actual string. In such an environment, sending and receiving a Fortran CHARACTER variable using the MPI\_BYTE type will not have the anticipated result of transferring the character string. For this reason, the user is advised to use typed communications whenever possible. (End of advice to users.)

The following examples illustrate the first two cases.

```
Example 3.2 Sender and receiver specify matching types.
```

```
CALL MPI_COMM_RANK(comm, rank, ierr)

IF (rank.EQ.0) THEN

CALL MPI_SEND(a(1), 10, MPI_REAL, 1, tag, comm, ierr)

ELSE IF (rank.EQ.1) THEN

CALL MPI_RECV(b(1), 15, MPI_REAL, 0, tag, comm, status, ierr)

END IF
```

This code is correct if both a and b are real arrays of size  $\geq 10$ . (In Fortran, it might be correct to use this code even if a or b have size < 10: e.g., when a(1) can be equivalenced to an array with ten reals.)

**Example 3.3** Sender and receiver do not specify matching types.

```
CALL MPI_COMM_RANK(comm, rank, ierr)
IF (rank.EQ.0) THEN
    CALL MPI_SEND(a(1), 10, MPI_REAL, 1, tag, comm, ierr)
ELSE IF (rank.EQ.1) THEN
    CALL MPI_RECV(b(1), 40, MPI_BYTE, 0, tag, comm, status, ierr)
END IF
```

This code is erroneous, since sender and receiver do not provide matching datatype arguments.

Example 3.4 Sender and receiver specify communication of untyped values.

```
CALL MPI_COMM_RANK(comm, rank, ierr)

IF (rank.EQ.0) THEN

CALL MPI_SEND(a(1), 40, MPI_BYTE, 1, tag, comm, ierr)

ELSE IF (rank.EQ.1) THEN

CALL MPI_RECV(b(1), 60, MPI_BYTE, 0, tag, comm, status, ierr)

END IF
```

This code is correct, irrespective of the type and size of a and b (unless this results in an out of bound memory access).

Advice to users. If a buffer of type MPI\_BYTE is passed as an argument to MPI\_SEND, then MPI will send the data stored at contiguous locations, starting from the address indicated by the buf argument. This may have unexpected results when the data layout is not as a casual user would expect it to be. For example, some Fortran compilers implement variables of type CHARACTER as a structure that contains the character length and a pointer to the actual string. In such an environment, sending and receiving a Fortran CHARACTER variable using the MPI\_BYTE type will not have the anticipated result of transferring the character string. For this reason, the user is advised to use typed communications whenever possible. (End of advice to users.)

15

17

18

21 22

23

24

25

27

28

29

30

31

32

33

34

35

36

39

41

42

47

The type MPI\_CHARACTER matches one character of a Fortran variable of type CHARACTER, rather then the entire character string stored in the variable. Fortran variables of type CHARACTER or substrings are transferred as if they were arrays of characters. This is illustrated in the example below.

Example 3.5 Transfer of Fortran CHARACTERs.

```
CHARACTER*10 a
CHARACTER*10 b

CALL MPI_COMM_RANK(comm, rank, ierr)
IF (rank.EQ.0) THEN
    CALL MPI_SEND(a, 5, MPI_CHARACTER, 1, tag, comm, ierr)
ELSE IF (rank.EQ.1) THEN
    CALL MPI_RECV(b(6:10), 5, MPI_CHARACTER, 0, tag, comm, status, ierr)
END IF
```

The last five characters of string b at process 1 are replaced by the first five characters of string a at process 0.

Rationale. The alternative choice would be for MPI\_CHARACTER to match a character of arbitrary length. This runs into problems.

A Fortran character variable is a constant length string, with no special termination symbol. There is no fixed convention on how to represent characters, and how to store their length. Some compilers pass a character argument to a routine as a pair of arguments, one holding the address of the string and the other holding the length of string. Consider the case of an MPI communication call that is passed a communication buffer with type defined by a derived datatype (Section 4.1). If this communicator buffer contains variables of type CHARACTER then the information on their length will not be passed to the MPI routine.

This problem forces us to provide explicit information on character length with the MPI call. One could add a length parameter to the type MPI\_CHARACTER, but this does not add much convenience and the same functionality can be achieved by defining a suitable derived datatype. (*End of rationale*.)

Advice to implementors. Some compilers pass Fortran CHARACTER arguments as a structure with a length and a pointer to the actual string. In such an environment, the MPI call needs to dereference the pointer in order to reach the string. (End of advice to implementors.)

# 3.3.2 Data Conversion

One of the goals of MPI is to support parallel computations across heterogeneous environments. Communication in a heterogeneous environment may require data conversions. We use the following terminology.

type conversion changes the datatype of a value, e.g., by rounding a REAL to an INTEGER.

```
Type MPI_CHARACTER
```

36

22

23

24

41

The type MPI\_CHARACTER matches one character of a Fortran variable of type CHARACTER, rather then the entire character string stored in the variable. Fortran variables of type CHARACTER or substrings are transferred as if they were arrays of characters. This is illustrated in the example below.

Example 3.5 Transfer of Fortran CHARACTERs.

```
CHARACTER*10 a
CHARACTER*10 b

CALL MPI_COMM_RANK(comm, rank, ierr)
IF (rank.EQ.0) THEN
    CALL MPI_SEND(a, 5, MPI_CHARACTER, 1, tag, comm, ierr)
ELSE IF (rank.EQ.1) THEN
    CALL MPI_RECV(b(6:10), 5, MPI_CHARACTER, 0, tag, comm, status, ierr)
END IF
```

The last five characters of string b at process 1 are replaced by the first five characters of string a at process 0.

Rationale. The alternative choice would be for MPI\_CHARACTER to match a character of arbitrary length. This runs into problems.

A Fortran character variable is a constant length string, with no special termination symbol. There is no fixed convention on how to represent characters, and how to store their length. Some compilers pass a character argument to a routine as a pair of arguments, one holding the address of the string and the other holding the length of string. Consider the case of an MPI communication call that is passed a communication buffer with type defined by a derived datatype (Section 4.1). If this communicator buffer contains variables of type CHARACTER then the information on their length will not be passed to the MPI routine.

This problem forces us to provide explicit information on character length with the MPI call. One could add a length parameter to the type MPI\_CHARACTER, but this does not add much convenience and the same functionality can be achieved by defining a suitable derived datatype. (*End of rationale*.)

Advice to implementors. Some compilers pass Fortran CHARACTER arguments as a structure with a length and a pointer to the actual string. In such an environment, the MPI call needs to dereference the pointer in order to reach the string. (End of advice to implementors.)

# 3.3.2 Data Conversion

One of the goals of MPI is to support parallel computations across heterogeneous environments. Communication in a heterogeneous environment may require data conversions. We use the following terminology.

type conversion changes the datatype of a value, e.g., by rounding a REAL to an INTEGER.

**representation conversion** changes the binary representation of a value, e.g., from Hex floating point to IEEE floating point.

37

The type matching rules imply that MPI communication never entails type conversion. On the other hand, MPI requires that a representation conversion be performed when a typed value is transferred across environments that use different representations for the datatype of this value. MPI does not specify rules for representation conversion. Such conversion is expected to preserve integer, logical or character values, and to convert a floating point value to the nearest value that can be represented on the target system.

Overflow and underflow exceptions may occur during floating point conversions. Conversion of integers or characters may also lead to exceptions when a value that can be represented in one system cannot be represented in the other system. An exception occurring during representation conversion results in a failure of the communication. An error occurs either in the send operation, or the receive operation, or both.

If a value sent in a message is untyped (i.e., of type MPI\_BYTE), then the binary representation of the byte stored at the receiver is identical to the binary representation of the byte loaded at the sender. This holds true, whether sender and receiver run in the same or in distinct environments. No representation conversion is required. (Note that representation conversion may occur when values of type MPI\_CHARACTER or MPI\_CHAR are transferred, for example, from an EBCDIC encoding to an ASCII encoding.)

No conversion need occur when an MPI program executes in a homogeneous system, where all processes run in the same environment.

Consider the three examples, 3.2–3.4. The first program is correct, assuming that a and b are REAL arrays of size  $\geq 10$ . If the sender and receiver execute in different environments, then the ten real values that are fetched from the send buffer will be converted to the representation for reals on the receiver site before they are stored in the receive buffer. While the number of real elements fetched from the send buffer equal the number of real elements stored in the receive buffer, the number of bytes stored need not equal the number of bytes loaded. For example, the sender may use a four byte representation and the receiver an eight byte representation for reals.

The second program is erroneous, and its behavior is undefined.

The third program is correct. The exact same sequence of forty bytes that were loaded from the send buffer will be stored in the receive buffer, even if sender and receiver run in a different environment. The message sent has exactly the same length (in bytes) and the same binary representation as the message received. If a and b are of different types, or if they are of the same type but different data representations are used, then the bits stored in the receive buffer may encode values that are different from the values they encoded in the send buffer.

Data representation conversion also applies to the envelope of a message: source, destination and tag are all integers that may need to be converted.

Advice to implementors. The current definition does not require messages to carry data type information. Both sender and receiver provide complete data type information. In a heterogeneous environment, one can either use a machine independent encoding such as XDR, or have the receiver convert from the sender representation to its own, or even have the sender do the conversion.

Additional type information might be added to messages in order to allow the system to detect mismatches between datatype at sender and receiver. This might be particularly useful in a slower but safer debug mode. (*End of advice to implementors*.)

**representation conversion** changes the binary representation of a value, e.g., from Hex floating point to IEEE floating point.

The type matching rules imply that MPI communication never entails type conversion. On the other hand, MPI requires that a representation conversion be performed when a typed value is transferred across environments that use different representations for the datatype of this value. MPI does not specify rules for representation conversion. Such conversion is expected to preserve integer, logical or character values, and to convert a floating point value to the nearest value that can be represented on the target system.

Overflow and underflow exceptions may occur during floating point conversions. Conversion of integers or characters may also lead to exceptions when a value that can be represented in one system cannot be represented in the other system. An exception occurring during representation conversion results in a failure of the communication. An error occurs either in the send operation, or the receive operation, or both.

If a value sent in a message is untyped (i.e., of type MPI\_BYTE), then the binary representation of the byte stored at the receiver is identical to the binary representation of the byte loaded at the sender. This holds true, whether sender and receiver run in the same or in distinct environments. No representation conversion is required. (Note that representation conversion may occur when values of type MPI\_CHARACTER or MPI\_CHAR are transferred, for example, from an EBCDIC encoding to an ASCII encoding.)

No conversion need occur when an MPI program executes in a homogeneous system, where all processes run in the same environment.

Consider the three examples, 3.2–3.4. The first program is correct, assuming that a and b are REAL arrays of size  $\geq 10$ . If the sender and receiver execute in different environments, then the ten real values that are fetched from the send buffer will be converted to the representation for reals on the receiver site before they are stored in the receive buffer. While the number of real elements fetched from the send buffer equal the number of real elements stored in the receive buffer, the number of bytes stored need not equal the number of bytes loaded. For example, the sender may use a four byte representation and the receiver an eight byte representation for reals.

The second program is erroneous, and its behavior is undefined.

The third program is correct. The exact same sequence of forty bytes that were loaded from the send buffer will be stored in the receive buffer, even if sender and receiver run in a different environment. The message sent has exactly the same length (in bytes) and the same binary representation as the message received. If a and b are of different types, or if they are of the same type but different data representations are used, then the bits stored in the receive buffer may encode values that are different from the values they encoded in the send buffer.

Data representation conversion also applies to the envelope of a message: source, destination and tag are all integers that may need to be converted.

Advice to implementors. The current definition does not require messages to carry data type information. Both sender and receiver provide complete data type information. In a heterogeneous environment, one can either use a machine independent encoding such as XDR, or have the receiver convert from the sender representation to its own, or even have the sender do the conversion.

Additional type information might be added to messages in order to allow the system to detect mismatches between datatype at sender and receiver. This might be particularly useful in a slower but safer debug mode. (End of advice to implementors.)

22

23

24

25

29

30

31

32

33

34

35

36

39

40

41

42

44

11

24

29

41

MPI requires support for inter-language communication, i.e., if messages are sent by a C or C++ process and received by a Fortran process, or vice-versa. The behavior is defined in Section 16.3 on page 478.

#### 3.4 Communication Modes

The send call described in Section 3.2.1 is **blocking**: it does not return until the message data and envelope have been safely stored away so that the sender is free to access and overwrite the send buffer. The message might be copied directly into the matching receive buffer, or it might be copied into a temporary system buffer.

Message buffering decouples the send and receive operations. A blocking send can complete as soon as the message was buffered, even if no matching receive has been executed by the receiver. On the other hand, message buffering can be expensive, as it entails additional memory-to-memory copying, and it requires the allocation of memory for buffering. MPI offers the choice of several communication modes that allow one to control the choice of the communication protocol.

The send call described in Section 3.2.1 uses the **standard** communication mode. In this mode, it is up to MPI to decide whether outgoing messages will be buffered. MPI may buffer outgoing messages. In such a case, the send call may complete before a matching receive is invoked. On the other hand, buffer space may be unavailable, or MPI may choose not to buffer outgoing messages, for performance reasons. In this case, the send call will not complete until a matching receive has been posted, and the data has been moved to the receiver.

Thus, a send in standard mode can be started whether or not a matching receive has been posted. It may complete before a matching receive is posted. The standard mode send is **non-local**: successful completion of the send operation may depend on the occurrence of a matching receive.

Rationale. The reluctance of MPI to mandate whether standard sends are buffering or not stems from the desire to achieve portable programs. Since any system will run out of buffer resources as message sizes are increased, and some implementations may want to provide little buffering, MPI takes the position that correct (and therefore, portable) programs do not rely on system buffering in standard mode. Buffering may improve the performance of a correct program, but it doesn't affect the result of the program. If the user wishes to guarantee a certain amount of buffering, the user-provided buffer system of Section 3.6 should be used, along with the buffered-mode send. (End of rationale.)

There are three additional communication modes.

A **buffered** mode send operation can be started whether or not a matching receive has been posted. It may complete before a matching receive is posted. However, unlike the standard send, this operation is **local**, and its completion does not depend on the occurrence of a matching receive. Thus, if a send is executed and no matching receive is posted, then MPI must buffer the outgoing message, so as to allow the send call to complete. An error will occur if there is insufficient buffer space. The amount of available buffer space is controlled by the user — see Section 3.6. Buffer allocation by the user may be required for the buffered mode to be effective.

MPI requires support for inter-language communication, i.e., if messages are sent by a C or C++ process and received by a Fortran process, or vice-versa. The behavior is defined in Section 16.3 on page 478.

#### 3.4 Communication Modes

The send call described in Section 3.2.1 is **blocking**: it does not return until the message data and envelope have been safely stored away so that the sender is free to access and overwrite the send buffer. The message might be copied directly into the matching receive buffer, or it might be copied into a temporary system buffer.

Message buffering decouples the send and receive operations. A blocking send can complete as soon as the message was buffered, even if no matching receive has been executed by the receiver. On the other hand, message buffering can be expensive, as it entails additional memory-to-memory copying, and it requires the allocation of memory for buffering. MPI offers the choice of several communication modes that allow one to control the choice of the communication protocol.

The send call described in Section 3.2.1 uses the **standard** communication mode. In this mode, it is up to MPI to decide whether outgoing messages will be buffered. MPI may buffer outgoing messages. In such a case, the send call may complete before a matching receive is invoked. On the other hand, buffer space may be unavailable, or MPI may choose not to buffer outgoing messages, for performance reasons. In this case, the send call will not complete until a matching receive has been posted, and the data has been moved to the receiver.

Thus, a send in standard mode can be started whether or not a matching receive has been posted. It may complete before a matching receive is posted. The standard mode send is **non-local**: successful completion of the send operation may depend on the occurrence of a matching receive.

Rationale. The reluctance of MPI to mandate whether standard sends are buffering or not stems from the desire to achieve portable programs. Since any system will run out of buffer resources as message sizes are increased, and some implementations may want to provide little buffering, MPI takes the position that correct (and therefore, portable) programs do not rely on system buffering in standard mode. Buffering may improve the performance of a correct program, but it doesn't affect the result of the program. If the user wishes to guarantee a certain amount of buffering, the user-provided buffer system of Section 3.6 should be used, along with the buffered-mode send. (End of rationale.)

There are three additional communication modes.

A **buffered** mode send operation can be started whether or not a matching receive has been posted. It may complete before a matching receive is posted. However, unlike the standard send, this operation is **local**, and its completion does not depend on the occurrence of a matching receive. Thus, if a send is executed and no matching receive is posted, then MPI must buffer the outgoing message, so as to allow the send call to complete. An error will occur if there is insufficient buffer space. The amount of available buffer space is controlled by the user — see Section 3.6. Buffer allocation by the user may be required for the buffered mode to be effective.

A send that uses the **synchronous** mode can be started whether or not a matching receive was posted. However, the send will complete successfully only if a matching receive is posted, and the receive operation has started to receive the message sent by the synchronous send. Thus, the completion of a synchronous send not only indicates that the send buffer can be reused, but it also indicates that the receiver has reached a certain point in its execution, namely that it has started executing the matching receive. If both sends and receives are blocking operations then the use of the synchronous mode provides synchronous communication semantics: a communication does not complete at either end before both processes rendezvous at the communication. A send executed in this mode is **non-local**.

A send that uses the **ready** communication mode may be started *only* if the matching receive is already posted. Otherwise, the operation is erroneous and its outcome is undefined. On some systems, this allows the removal of a hand-shake operation that is otherwise required and results in improved performance. The completion of the send operation does not depend on the status of a matching receive, and merely indicates that the send buffer can be reused. A send operation that uses the ready mode has the same semantics as a standard send operation, or a synchronous send operation; it is merely that the sender provides additional information to the system (namely that a matching receive is already posted), that can save some overhead. In a correct program, therefore, a ready send could be replaced by a standard send with no effect on the behavior of the program other than performance.

Three additional send functions are provided for the three additional communication modes. The communication mode is indicated by a one letter prefix: B for buffered, S for synchronous, and R for ready.

#### MPI\_BSEND (buf, count, datatype, dest, tag, comm)

	_Boz. 1B (bai, count, datatype,	4551, 146, 5511111)	
IN	buf	initial address of send buffer (choice)	
IN	count	number of elements in send buffer (non-negative integer) $$	
IN	datatype	data type of each send buffer element (handle)	
IN	dest	rank of destination (integer)	
IN	tag	message tag (integer)	
IN	comm	communicator (handle)	
<pre>int MPI_Bsend(void* buf, int count, MPI_Datatype datatype, int dest,</pre>			
MPI_BSEND(BUF, COUNT, DATATYPE, DEST, TAG, COMM, IERROR) <type> BUF(*) INTEGER COUNT, DATATYPE, DEST, TAG, COMM, IERROR</type>			
<pre>void MPI::Comm::Bsend(const void* buf, int count, const</pre>			
	Send in buffered mode.		

A send that uses the **synchronous** mode can be started whether or not a matching receive was posted. However, the send will complete successfully only if a matching receive is posted, and the receive operation has started to receive the message sent by the synchronous send. Thus, the completion of a synchronous send not only indicates that the send buffer can be reused, but it also indicates that the receiver has reached a certain point in its execution, namely that it has started executing the matching receive. If both sends and receives are blocking operations then the use of the synchronous mode provides synchronous communication semantics: a communication does not complete at either end before both processes rendezvous at the communication. A send executed in this mode is **non-local**.

A send that uses the **ready** communication mode may be started *only* if the matching receive is already posted. Otherwise, the operation is erroneous and its outcome is undefined. On some systems, this allows the removal of a hand-shake operation that is otherwise required and results in improved performance. The completion of the send operation does not depend on the status of a matching receive, and merely indicates that the send buffer can be reused. A send operation that uses the ready mode has the same semantics as a standard send operation, or a synchronous send operation; it is merely that the sender provides additional information to the system (namely that a matching receive is already posted), that can save some overhead. In a correct program, therefore, a ready send could be replaced by a standard send with no effect on the behavior of the program other than performance.

Three additional send functions are provided for the three additional communication modes. The communication mode is indicated by a one letter prefix:  $\mathsf{B}$  for buffered,  $\mathsf{S}$  for synchronous, and  $\mathsf{R}$  for ready.

# MPI\_BSEND (buf, count, datatype, dest, tag, comm)

IN	buf	initial address of send buffer (choice)
IN	count	number of elements in send buffer (non-negative integer) $$
IN	datatype	datatype of each send buffer element (handle)
IN	dest	rank of destination (integer)
IN	tag	message tag (integer)
IN	comm	communicator (handle)

```
MPI_BSEND(BUF, COUNT, DATATYPE, DEST, TAG, COMM, IERROR)
<type> BUF(*)
INTEGER COUNT, DATATYPE, DEST, TAG, COMM, IERROR
```

Send in buffered mode.

11

12

13

15

16

18

19

21 22

23

26

28

29

33

35

39

40

41

43

```
MPI_SSEND (buf, count, datatype, dest, tag, comm)
       IN
                buf
                                            initial address of send buffer (choice)
       IN
                count
                                            number of elements in send buffer (non-negative inte-
       IN
                datatype
                                            datatype of each send buffer element (handle)
       IN
                dest
                                            rank of destination (integer)
       IN
                                            message tag (integer)
                tag
       IN
                                            communicator (handle)
                comm
     int MPI_Ssend(void* buf, int count, MPI_Datatype datatype, int dest,
                    int tag. MPI Comm comm)
14
     MPI_SSEND(BUF, COUNT, DATATYPE, DEST, TAG, COMM, IERROR)
         <type> BUF(*)
         INTEGER COUNT, DATATYPE, DEST, TAG, COMM, IERROR
17
     void MPI::Comm::Ssend(const void* buf, int count, const
                    MPI::Datatype& datatype, int dest, int tag) const
20
         Send in synchronous mode.
     MPI_RSEND (buf, count, datatype, dest, tag, comm)
24
       IN
                buf
                                            initial address of send buffer (choice)
25
       IN
                count
                                            number of elements in send buffer (non-negative inte-
27
                                            ger)
       IN
                datatype
                                            datatype of each send buffer element (handle)
                                            rank of destination (integer)
30
       IN
                dest
31
       IN
                tag
                                            message tag (integer)
32
       IN
                                            communicator (handle)
                comm
34
     int MPI_Rsend(void* buf, int count, MPI_Datatype datatype, int dest,
                    int tag, MPI_Comm comm)
36
     MPI_RSEND(BUF, COUNT, DATATYPE, DEST, TAG, COMM, IERROR)
         <type> BUF(*)
         INTEGER COUNT, DATATYPE, DEST, TAG, COMM, IERROR
     void MPI::Comm::Rsend(const void* buf, int count, const
42
                    MPI::Datatype& datatype, int dest, int tag) const
         Send in ready mode.
44
```

There is only one receive operation, but it matches any of the send modes. The receive operation described in the last section is **blocking**: it returns only after the receive buffer contains the newly received message. A receive can complete before the matching send has completed (of course, it can complete only after the matching send has started).

```
MPI_SSEND (buf, count, datatype, dest, tag, comm)
       IN
                 buf
                                            initial address of send buffer (choice)
       IN
                                            number of elements in send buffer (non-negative inte-
                 count
       IN
                datatype
                                            datatype of each send buffer element (handle)
       IN
                dest
                                            rank of destination (integer)
       IN
                                            message tag (integer)
                 tag
       IN
                                            communicator (handle)
                 comm
11
12
     int MPI_Ssend(void* buf, int count, MPI_Datatype datatype, int dest,
13
                    int tag. MPI Comm comm)
14
     MPI_SSEND(BUF, COUNT, DATATYPE, DEST, TAG, COMM, IERROR)
15
          <type> BUF(*)
16
         INTEGER COUNT, DATATYPE, DEST, TAG, COMM, IERROR
17
     void MPI::Comm::Ssend(const void* buf, int count, const
                    MPI::Datatype& datatype, int dest, int tag) const
         Send in synchronous mode.
22
23
     MPI_RSEND (buf, count, datatype, dest, tag, comm)
                 buf
                                            initial address of send buffer (choice)
25
       IN
                 count
                                            number of elements in send buffer (non-negative inte-
       IN
                 datatype
                                            datatype of each send buffer element (handle)
       IN
                                            rank of destination (integer)
                dest
       IN
                 tag
                                            message tag (integer)
       IN
                                            communicator (handle)
                 comm
     int MPI_Rsend(void* buf, int count, MPI_Datatype datatype, int dest,
                    int tag, MPI_Comm comm)
     MPI RSEND(BUF, COUNT, DATATYPE, DEST, TAG, COMM, IERROR)
          <type> BUF(*)
         INTEGER COUNT, DATATYPE, DEST, TAG, COMM, IERROR
     void MPI::Comm::Rsend(const void* buf, int count, const
41
42
                    MPI::Datatype& datatype, int dest, int tag) const
```

Send in ready mode.

40

There is only one receive operation, but it matches any of the send modes. The receive operation described in the last section is **blocking**: it returns only after the receive buffer contains the newly received message. A receive can complete before the matching send has completed (of course, it can complete only after the matching send has started).

In a multi-threaded implementation of MPI, the system may de-schedule a thread that is blocked on a send or receive operation, and schedule another thread for execution in the same address space. In such a case it is the user's responsibility not to access or modify a communication buffer until the communication completes. Otherwise, the outcome of the computation is undefined.

41

Rationale. We prohibit read accesses to a send buffer while it is being used, even though the send operation is not supposed to alter the content of this buffer. This may seem more stringent than necessary, but the additional restriction causes little loss of functionality and allows better performance on some systems — consider the case where data transfer is done by a DMA engine that is not cache-coherent with the main processor. (End of rationale.)

Advice to implementors. Since a synchronous send cannot complete before a matching receive is posted, one will not normally buffer messages sent by such an operation.

It is recommended to choose buffering over blocking the sender, whenever possible, for standard sends. The programmer can signal his or her preference for blocking the sender until a matching receive occurs by using the synchronous send mode.

A possible communication protocol for the various communication modes is outlined below.

ready send: The message is sent as soon as possible.

synchronous send: The sender sends a request-to-send message. The receiver stores this request. When a matching receive is posted, the receiver sends back a permission-to-send message, and the sender now sends the message.

standard send: First protocol may be used for short messages, and second protocol for long messages.

buffered send: The sender copies the message into a buffer and then sends it with a nonblocking send (using the same protocol as for standard send).

Additional control messages might be needed for flow control and error recovery. Of course, there are many other possible protocols.

Ready send can be implemented as a standard send. In this case there will be no performance advantage (or disadvantage) for the use of ready send.

A standard send can be implemented as a synchronous send. In such a case, no data buffering is needed. However, users may expect some buffering.

In a multi-threaded environment, the execution of a blocking communication should block only the executing thread, allowing the thread scheduler to de-schedule this thread and schedule another thread for execution. (End of advice to implementors.)

# 3.5 Semantics of Point-to-Point Communication

A valid MPI implementation guarantees certain general properties of point-to-point communication, which are described in this section.

In a multi-threaded implementation of MPI, the system may de-schedule a thread that is blocked on a send or receive operation, and schedule another thread for execution in the same address space. In such a case it is the user's responsibility not to access or modify a communication buffer until the communication completes. Otherwise, the outcome of the computation is undefined.

Rationale. We prohibit read accesses to a send buffer while it is being used, even though the send operation is not supposed to alter the content of this buffer. This may seem more stringent than necessary, but the additional restriction causes little loss of functionality and allows better performance on some systems — consider the case where data transfer is done by a DMA engine that is not cache-coherent with the main processor. (End of rationale.)

Advice to implementors. Since a synchronous send cannot complete before a matching receive is posted, one will not normally buffer messages sent by such an operation.

It is recommended to choose buffering over blocking the sender, whenever possible, for standard sends. The programmer can signal his or her preference for blocking the sender until a matching receive occurs by using the synchronous send mode.

A possible communication protocol for the various communication modes is outlined below.

ready send: The message is sent as soon as possible.

synchronous send: The sender sends a request-to-send message. The receiver stores this request. When a matching receive is posted, the receiver sends back a permission-to-send message, and the sender now sends the message.

standard send: First protocol may be used for short messages, and second protocol for long messages.

buffered send: The sender copies the message into a buffer and then sends it with a nonblocking send (using the same protocol as for standard send).

Additional control messages might be needed for flow control and error recovery. Of course, there are many other possible protocols.

Ready send can be implemented as a standard send. In this case there will be no performance advantage (or disadvantage) for the use of ready send.

A standard send can be implemented as a synchronous send. In such a case, no data buffering is needed. However, users may expect some buffering.

In a multi-threaded environment, the execution of a blocking communication should block only the executing thread, allowing the thread scheduler to de-schedule this thread and schedule another thread for execution. (End of advice to implementors.)

# 3.5 Semantics of Point-to-Point Communication

A valid MPI implementation guarantees certain general properties of point-to-point communication, which are described in this section.

.2

14 15 16

> 25 26 27

> 39 40 41

44 45

47 48

12

13

15

17

18

29

32

33

34

39

Order Messages are non-overtaking: If a sender sends two messages in succession to the same destination, and both match the same receive, then this operation cannot receive the second message if the first one is still pending. If a receiver posts two receives in succession, and both match the same message, then the second receive operation cannot be satisfied by this message, if the first one is still pending. This requirement facilitates matching of sends to receives. It guarantees that message-passing code is deterministic, if processes are single-threaded and the wildcard MPI\_ANY\_SOURCE is not used in receives. (Some of the calls described later, such as MPI\_CANCEL or MPI\_WAITANY, are additional sources of nondeterminism.)

If a process has a single thread of execution, then any two communications executed by this process are ordered. On the other hand, if the process is multi-threaded, then the semantics of thread execution may not define a relative order between two send operations executed by two distinct threads. The operations are logically concurrent, even if one physically precedes the other. In such a case, the two messages sent can be received in any order. Similarly, if two receive operations that are logically concurrent receive two successively sent messages, then the two messages can match the two receives in either order.

**Example 3.6** An example of non-overtaking messages.

```
20
21 CALL MPI_COMM_RANK(comm, rank, ierr)
22 IF (rank.EQ.0) THEN
23 CALL MPI_BSEND(buf1, count, MPI_REAL, 1, tag, comm, ierr)
24 CALL MPI_BSEND(buf2, count, MPI_REAL, 1, tag, comm, ierr)
25 ELSE IF (rank.EQ.1) THEN
26 CALL MPI_RECV(buf1, count, MPI_REAL, 0, MPI_ANY_TAG, comm, status, ierr)
27 CALL MPI_RECV(buf2, count, MPI_REAL, 0, tag, comm, status, ierr)
28 END IF
```

The message sent by the first send must be received by the first receive, and the message sent by the second send must be received by the second receive.

Progress If a pair of matching send and receives have been initiated on two processes, then at least one of these two operations will complete, independently of other actions in the system: the send operation will complete, unless the receive is satisfied by another message, and completes; the receive operation will complete, unless the message sent is consumed by another matching receive that was posted at the same destination process.

**Example 3.7** An example of two, intertwined matching pairs.

```
CALL MPI_COMM_RANK(comm, rank, ierr)

IF (rank.EQ.0) THEN

CALL MPI_BSEND(buf1, count, MPI_REAL, 1, tag1, comm, ierr)

CALL MPI_SSEND(buf2, count, MPI_REAL, 1, tag2, comm, ierr)

ELSE IF (rank.EQ.1) THEN

CALL MPI_RECV(buf1, count, MPI_REAL, 0, tag2, comm, status, ierr)

CALL MPI_RECV(buf2, count, MPI_REAL, 0, tag1, comm, status, ierr)

END IF
```

Order Messages are non-overtaking: If a sender sends two messages in succession to the same destination, and both match the same receive, then this operation cannot receive the second message if the first one is still pending. If a receiver posts two receives in succession, and both match the same message, then the second receive operation cannot be satisfied by this message, if the first one is still pending. This requirement facilitates matching of sends to receives. It guarantees that message-passing code is deterministic, if processes are single-threaded and the wildcard MPI\_ANY\_SOURCE is not used in receives. (Some of the calls described later, such as MPI\_CANCEL or MPI\_WAITANY, are additional sources of nondeterminism.)

If a process has a single thread of execution, then any two communications executed by this process are ordered. On the other hand, if the process is multi-threaded, then the semantics of thread execution may not define a relative order between two send operations executed by two distinct threads. The operations are logically concurrent, even if one physically precedes the other. In such a case, the two messages sent can be received in any order. Similarly, if two receive operations that are logically concurrent receive two successively sent messages, then the two messages can match the two receives in either order.

Example 3.6 An example of non-overtaking messages.

42

17

18

```
CALL MPI_COMM_RANK(comm, rank, ierr)

IF (rank.EQ.0) THEN

CALL MPI_BSEND(buf1, count, MPI_REAL, 1, tag, comm, ierr)

CALL MPI_BSEND(buf2, count, MPI_REAL, 1, tag, comm, ierr)

ELSE IF (rank.EQ.1) THEN

CALL MPI_RECV(buf1, count, MPI_REAL, 0, MPI_ANY_TAG, comm, status, ierr)

CALL MPI_RECV(buf2, count, MPI_REAL, 0, tag, comm, status, ierr)

END IF
```

The message sent by the first send must be received by the first receive, and the message sent by the second send must be received by the second receive.

Progress If a pair of matching send and receives have been initiated on two processes, then at least one of these two operations will complete, independently of other actions in the system: the send operation will complete, unless the receive is satisfied by another message, and completes; the receive operation will complete, unless the message sent is consumed by another matching receive that was posted at the same destination process.

**Example 3.7** An example of two, intertwined matching pairs.

```
CALL MPI_COMM_RANK(comm, rank, ierr)

IF (rank.EQ.0) THEN

CALL MPI_BSEND(buf1, count, MPI_REAL, 1, tag1, comm, ierr)

CALL MPI_SSEND(buf2, count, MPI_REAL, 1, tag2, comm, ierr)

ELSE IF (rank.EQ.1) THEN

CALL MPI_RECV(buf1, count, MPI_REAL, 0, tag2, comm, status, ierr)

CALL MPI_RECV(buf2, count, MPI_REAL, 0, tag1, comm, status, ierr)

END IF
```

Both processes invoke their first communication call. Since the first send of process zero uses the buffered mode, it must complete, irrespective of the state of process one. Since no matching receive is posted, the message will be copied into buffer space. (If insufficient buffer space is available, then the program will fail.) The second send is then invoked. At that point, a matching pair of send and receive operation is enabled, and both operations must complete. Process one next invokes its second receive call, which will be satisfied by the buffered message. Note that process one received the messages in the reverse order they were sent.

43

Fairness MPI makes no guarantee of fairness in the handling of communication. Suppose that a send is posted. Then it is possible that the destination process repeatedly posts a receive that matches this send, yet the message is never received, because it is each time overtaken by another message, sent from another source. Similarly, suppose that a receive was posted by a multi-threaded process. Then it is possible that messages that match this receive are repeatedly received, yet the receive is never satisfied, because it is overtaken by other receives posted at this node (by other executing threads). It is the programmer's responsibility to prevent starvation in such situations.

Resource limitations Any pending communication operation consumes system resources that are limited. Errors may occur when lack of resources prevent the execution of an MPI call. A quality implementation will use a (small) fixed amount of resources for each pending send in the ready or synchronous mode and for each pending receive. However, buffer space may be consumed to store messages sent in standard mode, and must be consumed to store messages sent in buffered mode, when no matching receive is available. The amount of space available for buffering will be much smaller than program data memory on many systems. Then, it will be easy to write programs that overrun available buffer space.

MPI allows the user to provide buffer memory for messages sent in the buffered mode. Furthermore, MPI specifies a detailed operational model for the use of this buffer. An MPI implementation is required to do no worse than implied by this model. This allows users to avoid buffer overflows when they use buffered sends. Buffer allocation and use is described in Section 3.6.

A buffered send operation that cannot complete because of a lack of buffer space is erroneous. When such a situation is detected, an error is signalled that may cause the program to terminate abnormally. On the other hand, a standard send operation that cannot complete because of lack of buffer space will merely block, waiting for buffer space to become available or for a matching receive to be posted. This behavior is preferable in many situations. Consider a situation where a producer repeatedly produces new values and sends them to a consumer. Assume that the producer produces new values faster than the consumer can consume them. If buffered sends are used, then a buffer overflow will result. Additional synchronization has to be added to the program so as to prevent this from occurring. If standard sends are used, then the producer will be automatically throttled, as its send operations will block when buffer space is unavailable.

In some situations, a lack of buffer space leads to deadlock situations. This is illustrated by the examples below.

Example 3.8 An exchange of messages.

CALL MPI\_COMM\_RANK(comm, rank, ierr)

Both processes invoke their first communication call. Since the first send of process zero uses the buffered mode, it must complete, irrespective of the state of process one. Since no matching receive is posted, the message will be copied into buffer space. (If insufficient buffer space is available, then the program will fail.) The second send is then invoked. At that point, a matching pair of send and receive operation is enabled, and both operations must complete. Process one next invokes its second receive call, which will be satisfied by the buffered message. Note that process one received the messages in the reverse order they were sent.

Fairness MPI makes no guarantee of fairness in the handling of communication. Suppose that a send is posted. Then it is possible that the destination process repeatedly posts a receive that matches this send, yet the message is never received, because it is each time overtaken by another message, sent from another source. Similarly, suppose that a receive was posted by a multi-threaded process. Then it is possible that messages that match this receive are repeatedly received, yet the receive is never satisfied, because it is overtaken by other receives posted at this node (by other executing threads). It is the programmer's responsibility to prevent starvation in such situations.

Resource limitations Any pending communication operation consumes system resources that are limited. Errors may occur when lack of resources prevent the execution of an MPI call. A quality implementation will use a (small) fixed amount of resources for each pending send in the ready or synchronous mode and for each pending receive. However, buffer space may be consumed to store messages sent in standard mode, and must be consumed to store messages sent in buffered mode, when no matching receive is available. The amount of space available for buffering will be much smaller than program data memory on many systems. Then, it will be easy to write programs that overrun available buffer space.

MPI allows the user to provide buffer memory for messages sent in the buffered mode. Furthermore, MPI specifies a detailed operational model for the use of this buffer. An MPI implementation is required to do no worse than implied by this model. This allows users to avoid buffer overflows when they use buffered sends. Buffer allocation and use is described in Section 3.6.

A buffered send operation that cannot complete because of a lack of buffer space is erroneous. When such a situation is detected, an error is signalled that may cause the program to terminate abnormally. On the other hand, a standard send operation that cannot complete because of lack of buffer space will merely block, waiting for buffer space to become available or for a matching receive to be posted. This behavior is preferable in many situations. Consider a situation where a producer repeatedly produces new values and sends them to a consumer. Assume that the producer produces new values faster than the consumer can consume them. If buffered sends are used, then a buffer overflow will result. Additional synchronization has to be added to the program so as to prevent this from occurring. If standard sends are used, then the producer will be automatically throttled, as its send operations will block when buffer space is unavailable.

In some situations, a lack of buffer space leads to deadlock situations. This is illustrated by the examples below.

Example 3.8 An exchange of messages.

CALL MPI\_COMM\_RANK(comm, rank, ierr)

24

25

27

41

42 43

44

45

46

47

```
IF (rank.EQ.0) THEN
    CALL MPI_SEND(sendbuf, count, MPI_REAL, 1, tag, comm, ierr)
    CALL MPI RECV(recvbuf, count, MPI_REAL, 1, tag, comm, status, ierr)
ELSE IF (rank.EQ.1) THEN
    CALL MPI_RECV(recvbuf, count, MPI_REAL, 0, tag, comm, status, ierr)
    CALL MPI SEND(sendbuf, count, MPI REAL, 0, tag, comm, ierr)
END IF
```

This program will succeed even if no buffer space for data is available. The standard send operation can be replaced, in this example, with a synchronous send,

**Example 3.9** An errant attempt to exchange messages.

```
CALL MPI COMM RANK(comm, rank, ierr)
    IF (rank.EQ.0) THEN
15
        CALL MPI_RECV(recybuf, count, MPI_REAL, 1, tag, comm, status, ierr)
        CALL MPI SEND(sendbuf, count, MPI REAL, 1, tag, comm, ierr)
    ELSE IF (rank.EQ.1) THEN
        CALL MPI_RECV(recvbuf, count, MPI_REAL, 0, tag, comm, status, ierr)
        CALL MPI_SEND(sendbuf, count, MPI_REAL, 0, tag, comm, ierr)
20
    END IF
21
```

The receive operation of the first process must complete before its send, and can complete only if the matching send of the second processor is executed. The receive operation of the second process must complete before its send and can complete only if the matching send of the first process is executed. This program will always deadlock. The same holds for any other send mode.

Example 3.10 An exchange that relies on buffering.

```
CALL MPI_COMM_RANK(comm, rank, ierr)
    IF (rank.EQ.0) THEN
        CALL MPI_SEND(sendbuf, count, MPI_REAL, 1, tag, comm, ierr)
        CALL MPI_RECV(recvbuf, count, MPI_REAL, 1, tag, comm, status, ierr)
    ELSE IF (rank.EQ.1) THEN
34
        CALL MPI_SEND(sendbuf, count, MPI_REAL, 0, tag, comm, ierr)
35
        CALL MPI RECV(recybuf, count, MPI REAL, 0, tag, comm, status, ierr)
    END IF
```

The message sent by each process has to be copied out before the send operation returns and the receive operation starts. For the program to complete, it is necessary that at least one of the two messages sent be buffered. Thus, this program can succeed only if the communication system can buffer at least count words of data.

Advice to users. When standard send operations are used, then a deadlock situation may occur where both processes are blocked because buffer space is not available. The same will certainly happen, if the synchronous mode is used. If the buffered mode is used, and not enough buffer space is available, then the program will not complete either. However, rather than a deadlock situation, we shall have a buffer overflow error.

```
IF (rank.EQ.0) THEN
   CALL MPI_SEND(sendbuf, count, MPI_REAL, 1, tag, comm, ierr)
   CALL MPI RECV(recvbuf, count, MPI_REAL, 1, tag, comm, status, ierr)
ELSE IF (rank.EQ.1) THEN
   CALL MPI_RECV(recvbuf, count, MPI_REAL, 0, tag, comm, status, ierr)
   CALL MPI SEND(sendbuf, count, MPI REAL, 0, tag, comm, ierr)
END IF
```

This program will succeed even if no buffer space for data is available. The standard send operation can be replaced, in this example, with a synchronous send.

Example 3.9 An errant attempt to exchange messages.

44

44

46

47

```
CALL MPI COMM RANK(comm, rank, ierr)
IF (rank.EQ.0) THEN
   CALL MPI_RECV(recybuf, count, MPI_REAL, 1, tag, comm, status, ierr)
   CALL MPI SEND(sendbuf, count, MPI REAL, 1, tag, comm, ierr)
ELSE IF (rank.EQ.1) THEN
   CALL MPI_RECV(recybuf, count, MPI_REAL, 0, tag, comm, status, ierr)
   CALL MPI_SEND(sendbuf, count, MPI_REAL, 0, tag, comm, ierr)
END IF
```

The receive operation of the first process must complete before its send, and can complete only if the matching send of the second processor is executed. The receive operation of the second process must complete before its send and can complete only if the matching send of the first process is executed. This program will always deadlock. The same holds for any other send mode.

Example 3.10 An exchange that relies on buffering.

```
CALL MPI_COMM_RANK(comm, rank, ierr)
IF (rank.EQ.0) THEN
   CALL MPI_SEND(sendbuf, count, MPI_REAL, 1, tag, comm, ierr)
   CALL MPI_RECV(recvbuf, count, MPI_REAL, 1, tag, comm, status, ierr)
ELSE IF (rank.EQ.1) THEN
   CALL MPI_SEND(sendbuf, count, MPI_REAL, 0, tag, comm, ierr)
   CALL MPI RECV(recybuf, count, MPI REAL, 0, tag, comm, status, ierr)
END IF
```

The message sent by each process has to be copied out before the send operation returns and the receive operation starts. For the program to complete, it is necessary that at least one of the two messages sent be buffered. Thus, this program can succeed only if the communication system can buffer at least count words of data.

Advice to users. When standard send operations are used, then a deadlock situation may occur where both processes are blocked because buffer space is not available. The same will certainly happen, if the synchronous mode is used. If the buffered mode is used, and not enough buffer space is available, then the program will not complete either. However, rather than a deadlock situation, we shall have a buffer overflow error.

A program is "safe" if no message buffering is required for the program to complete. One can replace all sends in such program with synchronous sends, and the program will still run correctly. This conservative programming style provides the best portability, since program completion does not depend on the amount of buffer space available or on the communication protocol used.

45

20

22

43

44

Many programmers prefer to have more leeway and opt to use the "unsafe" programming style shown in example 3.10. In such cases, the use of standard sends is likely to provide the best compromise between performance and robustness: quality implementations will provide sufficient buffering so that "common practice" programs will not deadlock. The buffered send mode can be used for programs that require more buffering, or in situations where the programmer wants more control. This mode might also be used for debugging purposes, as buffer overflow conditions are easier to diagnose than deadlock conditions.

Nonblocking message-passing operations, as described in Section 3.7, can be used to avoid the need for buffering outgoing messages. This prevents deadlocks due to lack of buffer space, and improves performance, by allowing overlap of computation and communication, and avoiding the overheads of allocating buffers and copying messages into buffers. (End of advice to users.)

# 3.6 Buffer Allocation and Usage

A user may specify a buffer to be used for buffering messages sent in buffered mode. Buffering is done by the sender.

# MPI\_BUFFER\_ATTACH(buffer, size)

buffer

IN size buffer size, in bytes (non-negative integer)

int MPI Buffer attach(void\* buffer, int size)

initial buffer address (choice)

MPI\_BUFFER\_ATTACH(BUFFER, SIZE, IERROR)
<type> BUFFER(\*)
INTEGER SIZE, IERROR

void MPI::Attach\_buffer(void\* buffer, int size)

Provides to MPI a buffer in the user's memory to be used for buffering outgoing messages. The buffer is used only by messages sent in buffered mode. Only one buffer can be attached to a process at a time.

# MPI\_BUFFER\_DETACH(buffer\_addr, size)

OUT buffer\_addr initial buffer address (choice)
OUT size buffer size, in bytes (non-negative integer)

int MPI Buffer detach(void\* buffer addr. int\* size)

A program is "safe" if no message buffering is required for the program to complete. One can replace all sends in such program with synchronous sends, and the program will still run correctly. This conservative programming style provides the best portability, since program completion does not depend on the amount of buffer space available or on the communication protocol used.

Many programmers prefer to have more leeway and opt to use the "unsafe" programming style shown in example 3.10. In such cases, the use of standard sends is likely to provide the best compromise between performance and robustness: quality implementations will provide sufficient buffering so that "common practice" programs will not deadlock. The buffered send mode can be used for programs that require more buffering, or in situations where the programmer wants more control. This mode might also be used for debugging purposes, as buffer overflow conditions are easier to diagnose than deadlock conditions.

Nonblocking message-passing operations, as described in Section 3.7, can be used to avoid the need for buffering outgoing messages. This prevents deadlocks due to lack of buffer space, and improves performance, by allowing overlap of computation and communication, and avoiding the overheads of allocating buffers and copying messages into buffers. (End of advice to users.)

# 3.6 Buffer Allocation and Usage

A user may specify a buffer to be used for buffering messages sent in buffered mode. Buffering is done by the sender.

# MPI\_BUFFER\_ATTACH(buffer, size)

IN buffer initial buffer address (choice)

IN size buffer size, in bytes (non-negative integer)

int MPI Buffer attach(void\* buffer. int size)

void MPI::Attach\_buffer(void\* buffer, int size)

Provides to MPI a buffer in the user's memory to be used for buffering outgoing messages. The buffer is used only by messages sent in buffered mode. Only one buffer can be attached to a process at a time.

# MPI\_BUFFER\_DETACH(buffer\_addr, size)

OUT buffer\_addr initial buffer address (choice)
OUT size buffer size, in bytes (non-negative integer)

int MPI Buffer detach(void\* buffer addr. int\* size)

23

24

25

27

28

29

30

32

33

34

35

45

46

47

22

23

24

32

33

46

47

Detach the buffer currently associated with MPI. The call returns the address and the size of the detached buffer. This operation will block until all messages currently in the buffer have been transmitted. Upon return of this function, the user may reuse or deallocate the space taken by the buffer.

Example 3.11 Calls to attach and detach buffers.

```
#define BUFFSIZE 10000
int size
char *buff;

MPI_Buffer_attach( malloc(BUFFSIZE), BUFFSIZE);

** a buffer of 10000 bytes can now be used by MPI_Bsend */
MPI_Buffer_detach( &buff, &size);

** Buffer size reduced to zero */
MPI_Buffer_attach( buff, size);

MPI_Buffer of 10000 bytes available again */
```

Advice to users. Even though the C functions MPl\_Buffer\_attach and MPl\_Buffer\_detach both have a first argument of type void\*, these arguments are used differently: A pointer to the buffer is passed to MPl\_Buffer\_attach; the address of the pointer is passed to MPl\_Buffer\_detach, so that this call can return the pointer value. (End of advice to users.)

Rationale. Both arguments are defined to be of type void\* (rather than void\* and void\*\*, respectively), so as to avoid complex type casts. E.g., in the last example, &buff, which is of type char\*\*, can be passed as argument to MPI\_Buffer\_detach without type casting. If the formal parameter had type void\*\* then we would need a type cast before and after the call. (End of rationale.)

The statements made in this section describe the behavior of MPI for buffered-mode sends. When no buffer is currently associated, MPI behaves as if a zero-sized buffer is associated with the process.

MPI must provide as much buffering for outgoing messages as if outgoing message data were buffered by the sending process, in the specified buffer space, using a circular, contiguous-space allocation policy. We outline below a model implementation that defines this policy. MPI may provide more buffering, and may use a better buffer allocation algorithm than described below. On the other hand, MPI may signal an error whenever the simple buffering allocator described below would run out of space. In particular, if no buffer is explicitly associated with the process, then any buffered send may cause an error.

MPI does not provide mechanisms for querying or controlling buffering done by standard mode sends. It is expected that vendors will provide such information for their implementations.

Rationale. There is a wide spectrum of possible implementations of buffered communication: buffering can be done at sender, at receiver, or both; buffers can be

```
MPI_BUFFER_DETACH(BUFFER_ADDR, SIZE, IERROR)

type> BUFFER_ADDR(*)

INTEGER SIZE, IERROR

multiple int MPI::Detach_buffer(void*& buffer)
```

Detach the buffer currently associated with MPI. The call returns the address and the size of the detached buffer. This operation will block until all messages currently in the buffer have been transmitted. Upon return of this function, the user may reuse or deallocate the space taken by the buffer.

**Example 3.11** Calls to attach and detach buffers.

```
#define BUFFSIZE 10000
int size

char *buff;

MPI_Buffer_attach( malloc(BUFFSIZE), BUFFSIZE);

/* a buffer of 10000 bytes can now be used by MPI_Bsend */

MPI_Buffer_detach( &buff, &size);

/* Buffer size reduced to zero */

MPI_Buffer_attach( buff, size);

/* Buffer of 10000 bytes available again */
```

Advice to users. Even though the C functions MPl\_Buffer\_attach and MPl\_Buffer\_detach both have a first argument of type void\*, these arguments are used differently: A pointer to the buffer is passed to MPl\_Buffer\_attach; the address of the pointer is passed to MPl\_Buffer\_detach, so that this call can return the pointer value. (End of advice to users.)

Rationale. Both arguments are defined to be of type void\* (rather than void\* and void\*\*, respectively), so as to avoid complex type casts. E.g., in the last example, &buff, which is of type char\*\*, can be passed as argument to MPI\_Buffer\_detach without type casting. If the formal parameter had type void\*\* then we would need a type cast before and after the call. (End of rationale.)

The statements made in this section describe the behavior of MPI for buffered-mode sends. When no buffer is currently associated, MPI behaves as if a zero-sized buffer is associated with the process.

MPI must provide as much buffering for outgoing messages as if outgoing message data were buffered by the sending process, in the specified buffer space, using a circular, contiguous-space allocation policy. We outline below a model implementation that defines this policy. MPI may provide more buffering, and may use a better buffer allocation algorithm than described below. On the other hand, MPI may signal an error whenever the simple buffering allocator described below would run out of space. In particular, if no buffer is explicitly associated with the process, then any buffered send may cause an error.

MPI does not provide mechanisms for querying or controlling buffering done by standard mode sends. It is expected that vendors will provide such information for their implementations.

Rationale. There is a wide spectrum of possible implementations of buffered communication: buffering can be done at sender, at receiver, or both; buffers can be

dedicated to one sender-receiver pair, or be shared by all communications; buffering can be done in real or in virtual memory; it can use dedicated memory, or memory shared by other processes; buffer space may be allocated statically or be changed dynamically; etc. It does not seem feasible to provide a portable mechanism for querying or controlling buffering that would be compatible with all these choices, yet provide meaningful information. (End of rationale.)

47

#### 3.6.1 Model Implementation of Buffered Mode

The model implementation uses the packing and unpacking functions described in Section 4.2 and the nonblocking communication functions described in Section 3.7.

We assume that a circular queue of pending message entries (PME) is maintained. Each entry contains a communication request handle that identifies a pending nonblocking send, a pointer to the next entry and the packed message data. The entries are stored in successive locations in the buffer. Free space is available between the queue tail and the queue head.

A buffered send call results in the execution of the following code.

- Traverse sequentially the PME queue from head towards the tail, deleting all entries
  for communications that have completed, up to the first entry with an uncompleted
  request; update queue head to point to that entry.
- Compute the number, n, of bytes needed to store an entry for the new message. An upper bound on n can be computed as follows: A call to the function MPI\_PACK\_SIZE(count, datatype, comm, size), with the count, datatype and comm arguments used in the MPI\_BSEND call, returns an upper bound on the amount of space needed to buffer the message data (see Section 4.2). The MPI constant MPI\_BSEND\_OVERHEAD provides an upper bound on the additional space consumed by the entry (e.g., for pointers or envelope information).
- Find the next contiguous empty space of n bytes in buffer (space following queue tail, or space at start of buffer if queue tail is too close to end of buffer). If space is not found then raise buffer overflow error.
- Append to end of PME queue in contiguous space the new entry that contains request handle, next pointer and packed message data; MPI\_PACK is used to pack data.
- Post nonblocking send (standard mode) for packed data.
- Return

# 3.7 Nonblocking Communication

One can improve performance on many systems by overlapping communication and computation. This is especially true on systems where communication can be executed autonomously by an intelligent communication controller. Light-weight threads are one mechanism for achieving such overlap. An alternative mechanism that often leads to better performance is to use **nonblocking communication**. A nonblocking **send start** call initiates the send operation, but does not complete it. The send start call can return before the message was copied out of the send buffer. A separate **send complete** call is needed

dedicated to one sender-receiver pair, or be shared by all communications; buffering can be done in real or in virtual memory; it can use dedicated memory, or memory shared by other processes; buffer space may be allocated statically or be changed dynamically; etc. It does not seem feasible to provide a portable mechanism for querying or controlling buffering that would be compatible with all these choices, yet provide meaningful information. (End of rationale.)

#### 3.6.1 Model Implementation of Buffered Mode

The model implementation uses the packing and unpacking functions described in Section 4.2 and the nonblocking communication functions described in Section 3.7.

We assume that a circular queue of pending message entries (PME) is maintained. Each entry contains a communication request handle that identifies a pending nonblocking send, a pointer to the next entry and the packed message data. The entries are stored in successive locations in the buffer. Free space is available between the queue tail and the queue head.

A buffered send call results in the execution of the following code.

- Traverse sequentially the PME queue from head towards the tail, deleting all entries for communications that have completed, up to the first entry with an uncompleted request; update queue head to point to that entry.
- Compute the number, n, of bytes needed to store an entry for the new message. An upper bound on n can be computed as follows: A call to the function MPI\_PACK\_SIZE(count, datatype, comm, size), with the count, datatype and comm arguments used in the MPI\_BSEND call, returns an upper bound on the amount of space needed to buffer the message data (see Section 4.2). The MPI constant MPI\_BSEND\_OVERHEAD provides an upper bound on the additional space consumed by the entry (e.g., for pointers or envelope information).
- Find the next contiguous empty space of n bytes in buffer (space following queue tail, or space at start of buffer if queue tail is too close to end of buffer). If space is not found then raise buffer overflow error.
- Append to end of PME queue in contiguous space the new entry that contains request handle, next pointer and packed message data; MPI\_PACK is used to pack data.
- Post nonblocking send (standard mode) for packed data.
- Return

# 3.7 Nonblocking Communication

One can improve performance on many systems by overlapping communication and computation. This is especially true on systems where communication can be executed autonomously by an intelligent communication controller. Light-weight threads are one mechanism for achieving such overlap. An alternative mechanism that often leads to better performance is to use **nonblocking communication**. A nonblocking **send start** call initiates the send operation, but does not complete it. The send start call can return before the message was copied out of the send buffer. A separate **send complete** call is needed

12

13

15

17

18

20 21

22

23

24

25

27

29

30

31

32

34

35

36

39

40

41

42

43

44

45

46

47

to complete the communication, i.e., to verify that the data has been copied out of the send buffer. With suitable hardware, the transfer of data out of the sender memory may proceed concurrently with computations done at the sender after the send was initiated and before it completed. Similarly, a nonblocking receive start call initiates the receive operation, but does not complete it. The call can return before a message is stored into the receive buffer. A separate **receive complete** call is needed to complete the receive operation and verify that the data has been received into the receive buffer. With suitable hardware, the transfer of data into the receiver memory may proceed concurrently with computations done after the receive was initiated and before it completed. The use of nonblocking receives may also avoid system buffering and memory-to-memory copying, as information is provided early on the location of the receive buffer.

Nonblocking send start calls can use the same four modes as blocking sends: standard, buffered, synchronous and ready. These carry the same meaning. Sends of all modes, ready excepted, can be started whether a matching receive has been posted or not; a nonblocking ready send can be started only if a matching receive is posted. In all cases, the send start call is local: it returns immediately, irrespective of the status of other processes. If the call causes some system resource to be exhausted, then it will fail and return an error code. Quality implementations of MPI should ensure that this happens only in "pathological" cases. That is, an MPI implementation should be able to support a large number of pending nonblocking

The send-complete call returns when data has been copied out of the send buffer. It may carry additional meaning, depending on the send mode.

If the send mode is synchronous, then the send can complete only if a matching receive has started. That is, a receive has been posted, and has been matched with the send. In this case, the send-complete call is non-local. Note that a synchronous, nonblocking send may complete, if matched by a nonblocking receive, before the receive complete call occurs. (It can complete as soon as the sender "knows" the transfer will complete, but before the receiver "knows" the transfer will complete.)

If the send mode is buffered then the message must be buffered if there is no pending receive. In this case, the send-complete call is local, and must succeed irrespective of the status of a matching receive.

If the send mode is standard then the send-complete call may return before a matching receive is posted, if the message is buffered. On the other hand, the send-complete may not complete until a matching receive is posted, and the message was copied into the receive buffer.

Nonblocking sends can be matched with blocking receives, and vice-versa.

Advice to users. The completion of a send operation may be delayed, for standard mode, and must be delayed, for synchronous mode, until a matching receive is posted. The use of nonblocking sends in these two cases allows the sender to proceed ahead of the receiver, so that the computation is more tolerant of fluctuations in the speeds of the two processes.

Nonblocking sends in the buffered and ready modes have a more limited impact. A nonblocking send will return as soon as possible, whereas a blocking send will return after the data has been copied out of the sender memory. The use of nonblocking sends is advantageous in these cases only if data copying can be concurrent with computation.

to complete the communication, i.e., to verify that the data has been copied out of the send buffer. With suitable hardware, the transfer of data out of the sender memory may proceed concurrently with computations done at the sender after the send was initiated and before it completed. Similarly, a nonblocking receive start call initiates the receive operation, but does not complete it. The call can return before a message is stored into the receive buffer. A separate **receive complete** call is needed to complete the receive operation and verify that the data has been received into the receive buffer. With suitable hardware, the transfer of data into the receiver memory may proceed concurrently with computations done after the receive was initiated and before it completed. The use of nonblocking receives may also avoid system buffering and memory-to-memory copying, as information is provided early on the location of the receive buffer.

48

12

13

31

41

45

46

Nonblocking send start calls can use the same four modes as blocking sends: standard buffered, synchronous and ready. These carry the same meaning. Sends of all modes, ready excepted, can be started whether a matching receive has been posted or not; a nonblocking ready send can be started only if a matching receive is posted. In all cases, the send start call is local: it returns immediately, irrespective of the status of other processes. If the call causes some system resource to be exhausted, then it will fail and return an error code. Quality implementations of MPI should ensure that this happens only in "pathological" cases. That is, an MPI implementation should be able to support a large number of pending nonblocking

The send-complete call returns when data has been copied out of the send buffer. It may carry additional meaning, depending on the send mode.

If the send mode is synchronous, then the send can complete only if a matching receive has started. That is, a receive has been posted, and has been matched with the send. In this case, the send-complete call is non-local. Note that a synchronous, nonblocking send may complete, if matched by a nonblocking receive, before the receive complete call occurs. (It can complete as soon as the sender "knows" the transfer will complete, but before the receiver "knows" the transfer will complete.)

If the send mode is buffered then the message must be buffered if there is no pending receive. In this case, the send-complete call is local, and must succeed irrespective of the status of a matching receive.

If the send mode is standard then the send-complete call may return before a matching receive is posted, if the message is buffered. On the other hand, the send-complete may not complete until a matching receive is posted, and the message was copied into the receive

Nonblocking sends can be matched with blocking receives, and vice-versa.

Advice to users. The completion of a send operation may be delayed, for standard mode, and must be delayed, for synchronous mode, until a matching receive is posted. The use of nonblocking sends in these two cases allows the sender to proceed ahead of the receiver, so that the computation is more tolerant of fluctuations in the speeds of the two processes.

Nonblocking sends in the buffered and ready modes have a more limited impact. A nonblocking send will return as soon as possible, whereas a blocking send will return after the data has been copied out of the sender memory. The use of nonblocking sends is advantageous in these cases only if data copying can be concurrent with computation.

The message-passing model implies that communication is initiated by the sender. The communication will generally have lower overhead if a receive is already posted when the sender initiates the communication (data can be moved directly to the receive buffer, and there is no need to queue a pending send request). However, a receive operation can complete only after the matching send has occurred. The use of nonblocking receives allows one to achieve lower communication overheads without blocking the receiver while it waits for the send. (End of advice to users.)

49

19

20

# 3.7.1 Communication Request Objects

Nonblocking communications use opaque request objects to identify communication operations and match the operation that initiates the communication with the operation that terminates it. These are system objects that are accessed via a handle. A request object identifies various properties of a communication operation, such as the send mode, the communication buffer that is associated with it, its context, the tag and destination arguments to be used for a send, or the tag and source arguments to be used for a receive. In addition, this object stores information about the status of the pending communication operation.

#### 3.7.2 Communication Initiation

We use the same naming conventions as for blocking communication: a prefix of B, S, or R is used for buffered, synchronous or ready mode. In addition a prefix of I (for immediate) indicates that the call is nonblocking.

### MPI\_ISEND(buf, count, datatype, dest, tag, comm, request)

IN	buf	initial address of send buffer (choice)
IN	count	number of elements in send buffer (non-negative integer) $$
IN	datatype	data type of each send buffer element (handle)
IN	dest	rank of destination (integer)
IN	tag	message tag (integer)
IN	comm	communicator (handle)
OUT	request	communication request (handle)

MPI\_ISEND(BUF, COUNT, DATATYPE, DEST, TAG, COMM, REQUEST, IERROR)
<type> BUF(\*)

INTEGER COUNT, DATATYPE, DEST, TAG, COMM, REQUEST, IERROR

Start a standard mode, nonblocking send.

The message-passing model implies that communication is initiated by the sender. The communication will generally have lower overhead if a receive is already posted when the sender initiates the communication (data can be moved directly to the receive buffer, and there is no need to queue a pending send request). However, a receive operation can complete only after the matching send has occurred. The use of nonblocking receives allows one to achieve lower communication overheads without blocking the receiver while it waits for the send. (End of advice to users.)

# 3.7.1 Communication Request Objects

Nonblocking communications use opaque request objects to identify communication operations and match the operation that initiates the communication with the operation that terminates it. These are system objects that are accessed via a handle. A request object identifies various properties of a communication operation, such as the send mode, the communication buffer that is associated with it, its context, the tag and destination arguments to be used for a send, or the tag and source arguments to be used for a receive. In addition, this object stores information about the status of the pending communication operation.

#### 3.7.2 Communication Initiation

We use the same naming conventions as for blocking communication: a prefix of B, S, or R is used for buffered, synchronous or ready mode. In addition a prefix of I (for immediate) indicates that the call is nonblocking.

### MPI\_ISEND(buf, count, datatype, dest, tag, comm, request)

IN	buf	initial address of send buffer (choice)
IN	count	number of elements in send buffer (non-negative integer) $% \left( \frac{1}{2} \right) = \frac{1}{2} \left( \frac{1}{2} \right) \left$
IN	datatype	data type of each send buffer element (handle)
IN	dest	rank of destination (integer)
IN	tag	message tag (integer)
IN	comm	communicator (handle)
OUT	request	communication request (handle)

MPI\_ISEND(BUF, COUNT, DATATYPE, DEST, TAG, COMM, REQUEST, IERROR) type> BUF(\*)

INTEGER COUNT, DATATYPE, DEST, TAG, COMM, REQUEST, IERROR

MPI::Request MPI::Comm::Isend(const void\* buf, int count, const MPI::Datatype& datatype, int dest, int tag) const

Start a standard mode, nonblocking send.

```
MPI_IBSEND(buf, count, datatype, dest, tag, comm, request)
       IN
                 buf
                                             initial address of send buffer (choice)
       IN
                 count
                                             number of elements in send buffer (non-negative inte-
       IN
                 datatype
                                             datatype of each send buffer element (handle)
       IN
                 dest
                                             rank of destination (integer)
       IN
                                             message tag (integer)
                 tag
10
       IN
                                             communicator (handle)
                 comm
11
       OUT
                 request
                                             communication request (handle)
12
13
     int MPI_Ibsend(void* buf, int count, MPI_Datatype datatype, int dest,
14
                    int tag, MPI_Comm comm, MPI_Request *request)
15
16
     MPI_IBSEND(BUF, COUNT, DATATYPE, DEST, TAG, COMM, REQUEST, IERROR)
17
         <type> BUF(*)
18
         INTEGER COUNT, DATATYPE, DEST, TAG, COMM, REQUEST, IERROR
     MPI::Request MPI::Comm::Ibsend(const void* buf, int count, const
20
                    MPI::Datatype& datatype, int dest, int tag) const
21
22
         Start a buffered mode, nonblocking send.
23
24
     MPI ISSEND(buf, count, datatype, dest, tag, comm, request)
25
26
       IN
                 buf
                                             initial address of send buffer (choice)
27
       IN
                 count
                                             number of elements in send buffer (non-negative inte-
28
                                             ger)
29
                                             datatype of each send buffer element (handle)
30
       IN
                 datatype
31
       IN
                 dest
                                             rank of destination (integer)
32
       IN
                                             message tag (integer)
                 tag
33
       IN
                                             communicator (handle)
34
                 comm
35
       OUT
                 request
                                             communication request (handle)
36
     int MPI_Issend(void* buf, int count, MPI_Datatype datatype, int dest,
                    int tag, MPI_Comm comm, MPI_Request *request)
39
     MPI_ISSEND(BUF, COUNT, DATATYPE, DEST, TAG, COMM, REQUEST, IERROR)
40
          <type> BUF(*)
41
42
         INTEGER COUNT, DATATYPE, DEST, TAG, COMM, REQUEST, IERROR
43
     MPI::Request MPI::Comm::Issend(const void* buf. int count. const
44
                    MPI::Datatype& datatype, int dest, int tag) const
45
46
         Start a synchronous mode, nonblocking send.
47
```

```
MPI_IBSEND(buf, count, datatype, dest, tag, comm, request)
       IN
                 buf
                                            initial address of send buffer (choice)
       IN
                 count
                                            number of elements in send buffer (non-negative inte-
       IN
                datatype
                                            datatype of each send buffer element (handle)
       IN
                 dest
                                            rank of destination (integer)
       IN
                                            message tag (integer)
                 tag
       IN
                                            communicator (handle)
                 comm
11
       OUT
                 request
                                            communication request (handle)
12
     int MPI_Ibsend(void* buf, int count, MPI_Datatype datatype, int dest,
                    int tag, MPI_Comm comm, MPI_Request *request)
15
16
     MPI_IBSEND(BUF, COUNT, DATATYPE, DEST, TAG, COMM, REQUEST, IERROR)
17
          <type> BUF(*)
18
         INTEGER COUNT, DATATYPE, DEST, TAG, COMM, REQUEST, IERROR
     MPI::Request MPI::Comm::Ibsend(const void* buf, int count, const
                    MPI::Datatype& datatype, int dest, int tag) const
21
22
         Start a buffered mode, nonblocking send.
23
24
     MPI ISSEND(buf, count, datatype, dest, tag, comm, request)
       INI
                 buf
                                            initial address of send buffer (choice)
       IN
                                            number of elements in send buffer (non-negative inte-
                 count
       IN
                                            datatype of each send buffer element (handle)
30
                datatype
       IN
                dest
                                            rank of destination (integer)
       IN
                                            message tag (integer)
                 tag
       IN
                 comm
                                            communicator (handle)
34
35
       OUT
                 request
                                            communication request (handle)
     int MPI_Issend(void* buf, int count, MPI_Datatype datatype, int dest,
                    int tag, MPI_Comm comm, MPI_Request *request)
     MPI_ISSEND(BUF, COUNT, DATATYPE, DEST, TAG, COMM, REQUEST, IERROR)
          <type> BUF(*)
41
42
         INTEGER COUNT, DATATYPE, DEST, TAG, COMM, REQUEST, IERROR
     MPI::Request MPI::Comm::Issend(const void* buf, int count, const
                    MPI::Datatype& datatype, int dest, int tag) const
```

Start a synchronous mode, nonblocking send.

50

46

47

- 5	1	
·	1	

MPI_IRS	END(buf, count, dataty	pe, dest, tag, comm, request)	1	MPI_IRSE	END(buf, count, datat	ype, dest, tag, comm, request)
IN	buf	initial address of send buffer (choice)	2	IN	buf	initial address of send buffer (choi
IN	count	number of elements in send buffer (non-negative integer) $$	4 5	IN	count	number of elements in send buffer ger)
IN	datatype	datatype of each send buffer element (handle)	6	IN	datatype	datatype of each send buffer element
IN	dest	rank of destination (integer)	7	IN	dest	rank of destination (integer)
IN	tag	message tag (integer)	9	IN	tag	message tag (integer)
IN	comm	communicator (handle)	10	IN	comm	communicator (handle)
OUT	request	communication request (handle)	11 12	OUT	request	communication request (handle)
int MPI		int count, MPI_Datatype datatype, int dest, Comm comm, MPI_Request *request)	13 14 15	int MPI_		int count, MPI_Datatype datatype, in_Comm comm, MPI_Request *request)
<ty< td=""><td>pe&gt; BUF(*)</td><td>ATYPE, DEST, TAG, COMM, REQUEST, IERROR) E, DEST, TAG, COMM, REQUEST, IERROR</td><td>16 17 18</td><td><typ< td=""><td>e&gt; BUF(*)</td><td>TATYPE, DEST, TAG, COMM, REQUEST, IF PE, DEST, TAG, COMM, REQUEST, IERROF</td></typ<></td></ty<>	pe> BUF(*)	ATYPE, DEST, TAG, COMM, REQUEST, IERROR) E, DEST, TAG, COMM, REQUEST, IERROR	16 17 18	<typ< td=""><td>e&gt; BUF(*)</td><td>TATYPE, DEST, TAG, COMM, REQUEST, IF PE, DEST, TAG, COMM, REQUEST, IERROF</td></typ<>	e> BUF(*)	TATYPE, DEST, TAG, COMM, REQUEST, IF PE, DEST, TAG, COMM, REQUEST, IERROF
MPI::Re	-	send(const void* buf, int count, const & datatype, int dest, int tag) const	19 20 21	MPI::Rec	•	rsend(const void* buf, int count, co e& datatype, int dest, int tag) con
Star	t a ready mode nonblo	cking send.	22 23	Start	a ready mode nonbl	ocking send.
MPI_IRE	CV (buf, count, datatyp	pe, source, tag, comm, request)	24 25	MPI_IRE	CV (buf, count, dataty	rpe, source, tag, comm, request)
OUT	buf	initial address of receive buffer (choice)	26	OUT	buf	initial address of receive buffer (cl
IN	count	number of elements in receive buffer (non-negative integer) $$	27 28 29	IN	count	number of elements in receive buff teger)
IN	datatype	datatype of each receive buffer element (handle)	30	IN	datatype	datatype of each receive buffer ele
IN	source	rank of source (integer)	31	IN	source	rank of source (integer)
IN	tag	message tag (integer)	32 33	IN	tag	message tag (integer)
IN	comm	communicator (handle)	34	IN	comm	communicator (handle)
OUT	request	communication request (handle)	35 36	OUT	request	communication request (handle)
int MPI		nt count, MPI_Datatype datatype, int source, Comm comm, MPI_Request *request)	37 38 39	int MPI_	· ·	int count, MPI_Datatype datatype, ir _Comm comm, MPI_Request *request)
<ty< td=""><td>pe&gt; BUF(*)</td><td>TYPE, SOURCE, TAG, COMM, REQUEST, IERROR) E, SOURCE, TAG, COMM, REQUEST, IERROR</td><td>40 41 42</td><td><typ< td=""><td>e&gt; BUF(*)</td><td>ATYPE, SOURCE, TAG, COMM, REQUEST, 1 PE, SOURCE, TAG, COMM, REQUEST, IERF</td></typ<></td></ty<>	pe> BUF(*)	TYPE, SOURCE, TAG, COMM, REQUEST, IERROR) E, SOURCE, TAG, COMM, REQUEST, IERROR	40 41 42	<typ< td=""><td>e&gt; BUF(*)</td><td>ATYPE, SOURCE, TAG, COMM, REQUEST, 1 PE, SOURCE, TAG, COMM, REQUEST, IERF</td></typ<>	e> BUF(*)	ATYPE, SOURCE, TAG, COMM, REQUEST, 1 PE, SOURCE, TAG, COMM, REQUEST, IERF
	quest MPI::Comm::Ir	ecv(void* buf, int count, const & datatype, int source, int tag) const	43 44 45		uest MPI::Comm::I	recv(void* buf, int count, const e& datatype, int source, int tag) c
Star	t a nonblocking receive	<u>.</u>	46 47	Start	a nonblocking receiv	re.

MPI_IRSE	END(buf, count, datatype, dest	, tag, comm, request)
IN	buf	initial address of send buffer (choice)
IN	count	number of elements in send buffer (non-negative integer) $$
IN	datatype	data type of each send buffer element (handle)
IN	dest	rank of destination (integer)
IN	tag	message tag (integer)
IN	comm	communicator (handle)
OUT	request	communication request (handle)
int MPI_	·	nnt, MPI_Datatype datatype, int dest, omm, MPI_Request *request)
<typ< td=""><td>e&gt; BUF(*)</td><td>DEST, TAG, COMM, REQUEST, IERROR) T, TAG, COMM, REQUEST, IERROR</td></typ<>	e> BUF(*)	DEST, TAG, COMM, REQUEST, IERROR) T, TAG, COMM, REQUEST, IERROR
MPI::Req		onst void* buf, int count, const type, int dest, int tag) const
Start a ready mode nonblocking send.		
	CV (buf, count, datatype, sourc	e, tag, comm, request)
	CV (buf, count, datatype, sourc	e, tag, comm, request) initial address of receive buffer (choice)
MPI_IRE(	,	- ,
MPI_IREC	buf	initial address of receive buffer (choice) number of elements in receive buffer (non-negative in-
MPI_IREC OUT IN	buf count	initial address of receive buffer (choice) number of elements in receive buffer (non-negative integer)
MPI_IREC OUT IN IN	buf count datatype	initial address of receive buffer (choice) number of elements in receive buffer (non-negative integer) datatype of each receive buffer element (handle)
MPI_IRECOUT IN IN IN	buf count datatype source	initial address of receive buffer (choice) number of elements in receive buffer (non-negative integer) datatype of each receive buffer element (handle) rank of source (integer)
MPI_IRECOUT IN IN IN IN IN	buf count datatype source tag	initial address of receive buffer (choice) number of elements in receive buffer (non-negative integer) datatype of each receive buffer element (handle) rank of source (integer) message tag (integer)
MPI_IRECOUT IN IN IN IN IN IN OUT	buf count  datatype source tag comm request  Irecv(void* buf, int coun	initial address of receive buffer (choice) number of elements in receive buffer (non-negative integer) datatype of each receive buffer element (handle) rank of source (integer) message tag (integer) communicator (handle)
MPI_IRECOUT IN IN IN IN IN OUT int MPI_ MPI_IRECO <typ< td=""><td>buf count  datatype source tag comm request  Irecv(void* buf, int coun int tag, MPI_Comm co V(BUF, COUNT, DATATYPE, Se&gt; BUF(*)</td><td>initial address of receive buffer (choice) number of elements in receive buffer (non-negative integer) datatype of each receive buffer element (handle) rank of source (integer) message tag (integer) communicator (handle) communication request (handle)</td></typ<>	buf count  datatype source tag comm request  Irecv(void* buf, int coun int tag, MPI_Comm co V(BUF, COUNT, DATATYPE, Se> BUF(*)	initial address of receive buffer (choice) number of elements in receive buffer (non-negative integer) datatype of each receive buffer element (handle) rank of source (integer) message tag (integer) communicator (handle) communication request (handle)
MPI_IRECOUT IN IN IN IN IN OUT int MPI_ MPI_IRECO <typ inte<="" td=""><td>buf count  datatype source tag comm request  Irecv(void* buf, int coun int tag, MPI_Comm co V(BUF, COUNT, DATATYPE, S e&gt; BUF(*) GER COUNT, DATATYPE, SOUR uest MPI::Comm::Irecv(void*)</td><td>initial address of receive buffer (choice) number of elements in receive buffer (non-negative integer) datatype of each receive buffer element (handle) rank of source (integer) message tag (integer) communicator (handle) communication request (handle) at, MPI_Datatype datatype, int source, comm, MPI_Request *request) SOURCE, TAG, COMM, REQUEST, IERROR) ACCE, TAG, COMM, REQUEST, IERROR</td></typ>	buf count  datatype source tag comm request  Irecv(void* buf, int coun int tag, MPI_Comm co V(BUF, COUNT, DATATYPE, S e> BUF(*) GER COUNT, DATATYPE, SOUR uest MPI::Comm::Irecv(void*)	initial address of receive buffer (choice) number of elements in receive buffer (non-negative integer) datatype of each receive buffer element (handle) rank of source (integer) message tag (integer) communicator (handle) communication request (handle) at, MPI_Datatype datatype, int source, comm, MPI_Request *request) SOURCE, TAG, COMM, REQUEST, IERROR) ACCE, TAG, COMM, REQUEST, IERROR

3.7. NONBLOCKING COMMUNICATION

11

12

13

15

17

22

24

29

34

11

12

13

15 16

These calls allocate a communication request object and associate it with the request handle (the argument request). The request can be used later to query the status of the communication or wait for its completion.

A nonblocking send call indicates that the system may start copying data out of the send buffer. The sender should not access any part of the send buffer after a nonblocking send operation is called, until the send completes.

A nonblocking receive call indicates that the system may start writing data into the receive buffer. The receiver should not access any part of the receive buffer after a nonblocking receive operation is called, until the receive completes.

Advice to users. To prevent problems with the argument copying and register optimization done by Fortran compilers, please note the hints in subsections "Problems Due to Data Copying and Sequence Association," and "A Problem with Register Optimization" in Section 16.2.2 on pages 463 and 466. (End of advice to users.)

### 3.7.3 Communication Completion

The functions MPI\_WAIT and MPI\_TEST are used to complete a nonblocking communication. The completion of a send operation indicates that the sender is now free to update the locations in the send buffer (the send operation itself leaves the content of the send buffer unchanged). It does not indicate that the message has been received, rather, it may have been buffered by the communication subsystem. However, if a synchronous mode send was used, the completion of the send operation indicates that a matching receive was initiated, and that the message will eventually be received by this matching receive.

The completion of a receive operation indicates that the receive buffer contains the received message, the receiver is now free to access it, and that the status object is set. It does not indicate that the matching send operation has completed (but indicates, of course, that the send was initiated).

We shall use the following terminology: A **null** handle is a handle with value MPI\_REQUEST\_NULL. A persistent request and the handle to it are **inactive** if the request is not associated with any ongoing communication (see Section 3.9). A handle is **active** if it is neither null nor inactive. An **empty** status is a status which is set to return tag = MPI\_ANY\_TAG, source = MPI\_ANY\_SOURCE, error = MPI\_SUCCESS, and is also internally configured so that calls to MPI\_GET\_COUNT and MPI\_GET\_ELEMENTS return count = 0 and MPI\_TEST\_CANCELLED returns false. We set a status variable to empty when the value returned by it is not significant. Status is set in this way so as to prevent errors due to accesses of stale information.

The fields in a status object returned by a call to MPI\_WAIT, MPI\_TEST, or any of the other derived functions (MPI\_{TEST|WAIT}{ALL|SOME|ANY}), where the request corresponds to a send call, are undefined, with two exceptions: The error status field will contain valid information if the wait or test call returned with MPI\_ERR\_IN\_STATUS; and the returned status can be queried by the call MPI\_TEST\_CANCELLED.

Error codes belonging to the error class MPI\_ERR\_IN\_STATUS should be returned only by the MPI completion functions that take arrays of MPI\_STATUS. For the functions MPI\_TEST, MPI\_TESTANY, MPI\_WAIT, and MPI\_WAITANY, which return a single MPI\_STATUS value, the normal MPI error return process should be used (not the MPI\_ERROR field in the MPI\_STATUS argument).

These calls allocate a communication request object and associate it with the request handle (the argument request). The request can be used later to query the status of the communication or wait for its completion.

A nonblocking send call indicates that the system may start copying data out of the send buffer. The sender should not access any part of the send buffer after a nonblocking send operation is called, until the send completes.

A nonblocking receive call indicates that the system may start writing data into the receive buffer. The receiver should not access any part of the receive buffer after a nonblocking receive operation is called, until the receive completes.

Advice to users. To prevent problems with the argument copying and register optimization done by Fortran compilers, please note the hints in subsections "Problems Due to Data Copying and Sequence Association," and "A Problem with Register Optimization" in Section 16.2.2 on pages 463 and 466. (End of advice to users.)

#### 3.7.3 Communication Completion

The functions MPI\_WAIT and MPI\_TEST are used to complete a nonblocking communication. The completion of a send operation indicates that the sender is now free to update the locations in the send buffer (the send operation itself leaves the content of the send buffer unchanged). It does not indicate that the message has been received, rather, it may have been buffered by the communication subsystem. However, if a synchronous mode send was used, the completion of the send operation indicates that a matching receive was initiated, and that the message will eventually be received by this matching receive.

The completion of a receive operation indicates that the receive buffer contains the received message, the receiver is now free to access it, and that the status object is set. It does not indicate that the matching send operation has completed (but indicates, of course, that the send was initiated).

We shall use the following terminology: A **null** handle is a handle with value MPI\_REQUEST\_NULL. A persistent request and the handle to it are **inactive** if the request is not associated with any ongoing communication (see Section 3.9). A handle is **active** if it is neither null nor inactive. An **empty** status is a status which is set to return tag = MPI\_ANY\_TAG, source = MPI\_ANY\_SOURCE, error = MPI\_SUCCESS, and is also internally configured so that calls to MPI\_GET\_COUNT and MPI\_GET\_ELEMENTS return count = 0 and MPI\_TEST\_CANCELLED returns false. We set a status variable to empty when the value returned by it is not significant. Status is set in this way so as to prevent errors due to accesses of stale information.

The fields in a status object returned by a call to MPI\_WAIT, MPI\_TEST, or any of the other derived functions (MPI\_{TEST|WAIT}{ALL|SOME|ANY}), where the request corresponds to a send call, are undefined, with two exceptions: The error status field will contain valid information if the wait or test call returned with MPI\_ERR\_IN\_STATUS; and the returned status can be queried by the call MPI\_TEST\_CANCELLED.

Error codes belonging to the error class MPI\_ERR\_IN\_STATUS should be returned only by the MPI completion functions that take arrays of MPI\_STATUS. For the functions MPI\_TEST, MPI\_TESTANY, MPI\_WAIT, and MPI\_WAITANY, which return a single MPI\_STATUS value, the normal MPI error return process should be used (not the MPI\_ERROR field in the MPI\_STATUS argument).

11

17

22

23

31

34

47

MPI\_WAIT(REQUEST, STATUS, IERROR) INTEGER REQUEST, STATUS(MPI\_STATUS\_SIZE), IERROR void MPI::Request::Wait(MPI::Status& status)

void MPI::Request::Wait()

A call to MPI WAIT returns when the operation identified by request is complete. If the communication object associated with this request was created by a nonblocking send or receive call, then the object is deallocated by the call to MPI\_WAIT and the request handle is set to MPI\_REQUEST\_NULL. MPI\_WAIT is a non-local operation.

The call returns, in status, information on the completed operation. The content of the status object for a receive operation can be accessed as described in Section 3.2.5. The status object for a send operation may be queried by a call to MPI TEST CANCELLED (see Section 3.8).

One is allowed to call MPI\_WAIT with a null or inactive request argument. In this case the operation returns immediately with empty status.

Advice to users. Successful return of MPI WAIT after a MPI IBSEND implies that the user send buffer can be reused — i.e., data has been sent out or copied into a buffer attached with MPI\_BUFFER\_ATTACH. Note that, at this point, we can no longer cancel the send (see Section 3.8). If a matching receive is never posted, then the buffer cannot be freed. This runs somewhat counter to the stated goal of MPI CANCEL (always being able to free program space that was committed to the communication subsystem). (End of advice to users.)

Advice to implementors. In a multi-threaded environment, a call to MPI\_WAIT should block only the calling thread, allowing the thread scheduler to schedule another thread for execution. (End of advice to implementors.)

#### MPI\_TEST(request, flag, status)

LOGICAL FLAG

INOUT request communication request (handle) OUT flag true if operation completed (logical) OUT status status object (Status) int MPI\_Test(MPI\_Request \*request, int \*flag, MPI\_Status \*status) MPI\_TEST(REQUEST, FLAG, STATUS, IERROR)

INTEGER REQUEST, STATUS(MPI\_STATUS\_SIZE), IERROR

```
3.7. NONBLOCKING COMMUNICATION
```

```
MPI_WAIT(request, status)
 INOUT
                                    request (handle)
          request
 OUT
          status
                                    status object (Status)
int MPI_Wait(MPI_Request *request, MPI_Status *status)
MPI_WAIT(REQUEST, STATUS, IERROR)
    INTEGER REQUEST, STATUS(MPI_STATUS_SIZE), IERROR
void MPI::Request::Wait(MPI::Status& status)
void MPI::Request::Wait()
```

A call to MPI WAIT returns when the operation identified by request is complete. If the communication object associated with this request was created by a nonblocking send or receive call, then the object is deallocated by the call to MPI\_WAIT and the request handle is set to MPI\_REQUEST\_NULL. MPI\_WAIT is a non-local operation.

The call returns, in status, information on the completed operation. The content of the status object for a receive operation can be accessed as described in Section 3.2.5. The status object for a send operation may be queried by a call to MPI TEST CANCELLED (see Section 3.8).

One is allowed to call MPI\_WAIT with a null or inactive request argument. In this case the operation returns immediately with empty status.

Advice to users. Successful return of MPI WAIT after a MPI IBSEND implies that the user send buffer can be reused — i.e., data has been sent out or copied into a buffer attached with MPI\_BUFFER\_ATTACH. Note that, at this point, we can no longer cancel the send (see Section 3.8). If a matching receive is never posted, then the buffer cannot be freed. This runs somewhat counter to the stated goal of MPI CANCEL (always being able to free program space that was committed to the communication subsystem). (End of advice to users.)

Advice to implementors. In a multi-threaded environment, a call to MPI\_WAIT should block only the calling thread, allowing the thread scheduler to schedule another thread for execution. (End of advice to implementors.)

#### MPI\_TEST(request, flag, status)

INOUT	request	communication request (handle)
OUT	flag	true if operation completed (logical)
OUT	status	status object (Status)

```
int MPI_Test(MPI_Request *request, int *flag, MPI_Status *status)
MPI_TEST(REQUEST, FLAG, STATUS, IERROR)
```

LOGICAL FLAG INTEGER REQUEST, STATUS(MPI\_STATUS\_SIZE), IERROR

11

12

13

15

16

17

18

20

21

22

23

24

25

27

29

33

35

40

42 43 44

45

15

16

17

18

22

23

24

```
bool MPI::Request::Test(MPI::Status& status)
bool MPI::Request::Test()
```

A call to MPI\_TEST returns flag = true if the operation identified by request is complete. In such a case, the status object is set to contain information on the completed operation; if the communication object was created by a nonblocking send or receive, then it is deallocated and the request handle is set to MPI REQUEST NULL. The call returns flag = false, otherwise. In this case, the value of the status object is undefined. MPI TEST is a local operation.

The return status object for a receive operation carries information that can be accessed as described in Section 3.2.5. The status object for a send operation carries information that can be accessed by a call to MPI\_TEST\_CANCELLED (see Section 3.8).

One is allowed to call MPI TEST with a null or inactive request argument. In such a case the operation returns with flag = true and empty status.

The functions MPI\_WAIT and MPI\_TEST can be used to complete both sends and receives.

Advice to users. The use of the nonblocking MPI\_TEST call allows the user to schedule alternative activities within a single thread of execution. An event-driven thread scheduler can be emulated with periodic calls to MPI\_TEST. (End of advice to users.)

Rationale. The function MPI\_TEST returns with flag = true exactly in those situations where the function MPI WAIT returns: both functions return in such case the same value in status. Thus, a blocking Wait can be easily replaced by a nonblocking Test. (End of rationale.)

Example 3.12 Simple usage of nonblocking operations and MPI WAIT.

```
CALL MPI_COMM_RANK(comm, rank, ierr)
    IF (rank.EQ.0) THEN
        CALL MPI ISEND(a(1), 10, MPI REAL, 1, tag, comm, request, ierr)
32
        **** do some computation to mask latency ****
        CALL MPI_WAIT(request, status, ierr)
34
    ELSE IF (rank.EQ.1) THEN
        CALL MPI IRECV(a(1), 15, MPI REAL, 0, tag, comm, request, ierr)
        **** do some computation to mask latency ****
        CALL MPI_WAIT(request, status, ierr)
    END IF
39
```

A request object can be deallocated without waiting for the associated communication to complete, by using the following operation.

```
MPI_REQUEST_FREE(request)
 INOUT request
                                    communication request (handle)
int MPI_Request_free(MPI_Request *request)
```

```
bool MPI::Request::Test()
   A call to MPI_TEST returns flag = true if the operation identified by
```

bool MPI::Request::Test(MPI::Status& status)

request is complete. In such a case, the status object is set to contain information on the completed operation; if the communication object was created by a nonblocking send or receive, then it is deallocated and the request handle is set to MPI REQUEST NULL. The call returns flag = false, otherwise. In this case, the value of the status object is undefined. MPI TEST is a local operation.

The return status object for a receive operation carries information that can be accessed as described in Section 3.2.5. The status object for a send operation carries information that can be accessed by a call to MPI\_TEST\_CANCELLED (see Section 3.8).

One is allowed to call MPI TEST with a null or inactive request argument. In such a case the operation returns with flag = true and empty status.

The functions MPI\_WAIT and MPI\_TEST can be used to complete both sends and receives.

Advice to users. The use of the nonblocking MPI\_TEST call allows the user to schedule alternative activities within a single thread of execution. An event-driven thread scheduler can be emulated with periodic calls to MPI\_TEST. (End of advice to users.)

Rationale. The function MPI\_TEST returns with flag = true exactly in those situations where the function MPI WAIT returns: both functions return in such case the same value in status. Thus, a blocking Wait can be easily replaced by a nonblocking Test. (End of rationale.)

Example 3.12 Simple usage of nonblocking operations and MPI WAIT.

```
CALL MPI_COMM_RANK(comm, rank, ierr)
IF (rank.EQ.0) THEN
   CALL MPI ISEND(a(1), 10, MPI REAL, 1, tag, comm, request, ierr)
   **** do some computation to mask latency ****
   CALL MPI_WAIT(request, status, ierr)
ELSE IF (rank.EQ.1) THEN
   CALL MPI IRECV(a(1), 15, MPI REAL, 0, tag, comm, request, ierr)
   **** do some computation to mask latency ****
   CALL MPI_WAIT(request, status, ierr)
END IF
```

A request object can be deallocated without waiting for the associated communication to complete, by using the following operation.

```
MPI_REQUEST_FREE(request)
 INOUT
         request
                                    communication request (handle)
int MPI_Request_free(MPI_Request *request)
```

MPI REQUEST FREE (REQUEST, IERROR)

11

```
MPI_REQUEST_FREE(REQUEST, IERROR)
INTEGER REQUEST, IERROR
```

```
void MPI::Request::Free()
```

Mark the request object for deallocation and set request to MPI\_REQUEST\_NULL. An ongoing communication that is associated with the request will be allowed to complete. The request will be deallocated only after its completion.

Rationale. The MPI\_REQUEST\_FREE mechanism is provided for reasons of performance and convenience on the sending side. (End of rationale.)

55

11

Advice to users. Once a request is freed by a call to MPI\_REQUEST\_FREE, it is not possible to check for the successful completion of the associated communication with calls to MPI\_WAIT or MPI\_TEST. Also, if an error occurs subsequently during the communication, an error code cannot be returned to the user — such an error must be treated as fatal. Questions arise as to how one knows when the operations have completed when using MPI\_REQUEST\_FREE. Depending on the program logic, there may be other ways in which the program knows that certain operations have completed and this makes usage of MPI\_REQUEST\_FREE practical. For example, an active send request could be freed when the logic of the program is such that the receiver sends a reply to the message sent — the arrival of the reply informs the sender that the send has completed and the send buffer can be reused. An active receive request should never be freed as the receiver will have no way to verify that the receive has completed and the receive buffer can be reused. (End of advice to users.)

#### Example 3.13 An example using MPI\_REQUEST\_FREE.

```
CALL MPI COMM RANK(MPI COMM WORLD, rank, ierr)
IF (rank.EQ.0) THEN
   DO i=1, n
     CALL MPI ISEND(outval, 1, MPI REAL, 1, 0, MPI COMM WORLD, reg. ierr)
     CALL MPI_REQUEST_FREE(req, ierr)
     CALL MPI IRECV(inval. 1. MPI REAL. 1. 0. MPI COMM WORLD, reg. ierr)
                                                                               34
     CALL MPI_WAIT(reg, status, ierr)
   END DO
ELSE IF (rank.EQ.1) THEN
   CALL MPI_IRECV(inval, 1, MPI_REAL, 0, 0, MPI_COMM_WORLD, req, ierr)
   CALL MPI_WAIT(reg, status, ierr)
   DO I=1. n-1
      CALL MPI ISEND(outval, 1, MPI REAL, 0, 0, MPI COMM WORLD, reg. ierr)
      CALL MPI_REQUEST_FREE(req, ierr)
      CALL MPI IRECV(inval. 1. MPI REAL. 0. 0. MPI COMM WORLD, reg. ierr)
      CALL MPI_WAIT(reg, status, ierr)
                                                                                44
                                                                                45
   CALL MPI_ISEND(outval, 1, MPI_REAL, 0, 0, MPI_COMM_WORLD, req, ierr)
   CALL MPI WAIT(reg. status, ierr)
END IF
```

```
INTEGER REQUEST, IERROR

void MPI::Request::Free()

Mark the request chiest for deallegation and set request to MPI REQUEST.
```

Mark the request object for deallocation and set request to MPI\_REQUEST\_NULL. An ongoing communication that is associated with the request will be allowed to complete. The request will be deallocated only after its completion.

Rationale. The MPI\_REQUEST\_FREE mechanism is provided for reasons of performance and convenience on the sending side. (End of rationale.)

Advice to users. Once a request is freed by a call to MPI\_REQUEST\_FREE, it is not possible to check for the successful completion of the associated communication with calls to MPI\_WAIT or MPI\_TEST. Also, if an error occurs subsequently during the communication, an error code cannot be returned to the user — such an error must be treated as fatal. Questions arise as to how one knows when the operations have completed when using MPI\_REQUEST\_FREE. Depending on the program logic, there may be other ways in which the program knows that certain operations have completed and this makes usage of MPI\_REQUEST\_FREE practical. For example, an active send request could be freed when the logic of the program is such that the receiver sends a reply to the message sent — the arrival of the reply informs the sender that the send has completed and the send buffer can be reused. An active receive request should never be freed as the receiver will have no way to verify that the receive has completed and the receive buffer can be reused. (End of advice to users.)

#### Example 3.13 An example using MPI\_REQUEST\_FREE.

```
CALL MPI COMM RANK(MPI COMM WORLD, rank, ierr)
IF (rank.EQ.0) THEN
   DO i=1, n
     CALL MPI ISEND(outval, 1, MPI REAL, 1, 0, MPI COMM WORLD, reg. ierr)
     CALL MPI_REQUEST_FREE(req, ierr)
     CALL MPI IRECV(inval. 1. MPI REAL. 1. 0. MPI COMM WORLD, reg. ierr)
     CALL MPI_WAIT(reg, status, ierr)
    END DO
ELSE IF (rank.EQ.1) THEN
   CALL MPI_IRECV(inval, 1, MPI_REAL, 0, 0, MPI_COMM_WORLD, req, ierr)
   CALL MPI_WAIT(reg, status, ierr)
   DO I=1. n-1
       CALL MPI ISEND(outval, 1, MPI REAL, 0, 0, MPI COMM WORLD, reg. ierr)
       CALL MPI_REQUEST_FREE(req, ierr)
       CALL MPI IRECV(inval. 1, MPI REAL. 0, 0, MPI COMM WORLD, reg. ierr)
       CALL MPI_WAIT(reg, status, ierr)
   CALL MPI_ISEND(outval, 1, MPI_REAL, 0, 0, MPI_COMM_WORLD, req, ierr)
   CALL MPI WAIT(reg. status, ierr)
END IF
```

23

24

25

27

29

43

44

47

The semantics of nonblocking communication is defined by suitably extending the definitions in Section 3.5.

Order Nonblocking communication operations are ordered according to the execution order of the calls that initiate the communication. The non-overtaking requirement of Section 3.5 is extended to nonblocking communication, with this definition of order being used.

**Example 3.14** Message ordering for nonblocking operations.

```
CALL MPI_COMM_RANK(comm, rank, ierr)

IF (RANK.EQ.0) THEN

CALL MPI_ISEND(a, 1, MPI_REAL, 1, 0, comm, r1, ierr)

CALL MPI_ISEND(b, 1, MPI_REAL, 1, 0, comm, r2, ierr)

ELSE IF (rank.EQ.1) THEN

CALL MPI_IRECV(a, 1, MPI_REAL, 0, MPI_ANY_TAG, comm, r1, ierr)

CALL MPI_IRECV(b, 1, MPI_REAL, 0, 0, comm, r2, ierr)

END IF

CALL MPI_WAIT(r1, status, ierr)

CALL MPI_WAIT(r2, status, ierr)
```

The first send of process zero will match the first receive of process one, even if both messages are sent before process one executes either receive.

Progress A call to MPI\_WAIT that completes a receive will eventually terminate and return if a matching send has been started, unless the send is satisfied by another receive. In particular, if the matching send is nonblocking, then the receive should complete even if no call is executed by the sender to complete the send. Similarly, a call to MPI\_WAIT that completes a send will eventually return if a matching receive has been started, unless the receive is satisfied by another send, and even if no call is executed to complete the receive.

**Example 3.15** An illustration of progress semantics.

```
CALL MPI_COMM_RANK(comm, rank, ierr)

IF (RANK.EQ.0) THEN

CALL MPI_SSEND(a, 1, MPI_REAL, 1, 0, comm, ierr)

CALL MPI_SEND(b, 1, MPI_REAL, 1, 1, comm, ierr)

ELSE IF (rank.EQ.1) THEN

CALL MPI_IRECV(a, 1, MPI_REAL, 0, 0, comm, r, ierr)

CALL MPI_RECV(b, 1, MPI_REAL, 0, 1, comm, status, ierr)

CALL MPI_WAIT(r, status, ierr)

END IF
```

This code should not deadlock in a correct MPI implementation. The first synchronous send of process zero must complete after process one posts the matching (nonblocking) receive even if process one has not yet reached the completing wait call. Thus, process zero will continue and execute the second send, allowing process one to complete execution.

3.7.4 Semantics of Nonblocking Communications

56

24

The semantics of nonblocking communication is defined by suitably extending the definitions in Section 3.5.

Order Nonblocking communication operations are ordered according to the execution order of the calls that initiate the communication. The non-overtaking requirement of Section 3.5 is extended to nonblocking communication, with this definition of order being used.

Example 3.14 Message ordering for nonblocking operations.

```
CALL MPI_COMM_RANK(comm, rank, ierr)

IF (RANK.EQ.O) THEN

CALL MPI_ISEND(a, 1, MPI_REAL, 1, 0, comm, r1, ierr)

CALL MPI_ISEND(b, 1, MPI_REAL, 1, 0, comm, r2, ierr)

ELSE IF (rank.EQ.1) THEN

CALL MPI_IRECV(a, 1, MPI_REAL, 0, MPI_ANY_TAG, comm, r1, ierr)

CALL MPI_IRECV(b, 1, MPI_REAL, 0, 0, comm, r2, ierr)

END IF

CALL MPI_WAIT(r1, status, ierr)

CALL MPI_WAIT(r2, status, ierr)

CALL MPI_WAIT(r2, status, ierr)
```

The first send of process zero will match the first receive of process one, even if both messages are sent before process one executes either receive.

Progress A call to MPI\_WAIT that completes a receive will eventually terminate and return if a matching send has been started, unless the send is satisfied by another receive. In particular, if the matching send is nonblocking, then the receive should complete even if no call is executed by the sender to complete the send. Similarly, a call to MPI\_WAIT that completes a send will eventually return if a matching receive has been started, unless the receive is satisfied by another send, and even if no call is executed to complete the receive.

Example 3.15 An illustration of progress semantics.

```
CALL MPI_COMM_RANK(comm, rank, ierr)

IF (RANK.EQ.0) THEN

CALL MPI_SSEND(a, 1, MPI_REAL, 1, 0, comm, ierr)

CALL MPI_SEND(b, 1, MPI_REAL, 1, 1, comm, ierr)

ELSE IF (rank.EQ.1) THEN

CALL MPI_IRECV(a, 1, MPI_REAL, 0, 0, comm, r, ierr)

CALL MPI_RECV(b, 1, MPI_REAL, 0, 1, comm, status, ierr)

CALL MPI_WAIT(r, status, ierr)

END IF
```

This code should not deadlock in a correct MPI implementation. The first synchronous send of process zero must complete after process one posts the matching (nonblocking) receive even if process one has not yet reached the completing wait call. Thus, process zero will continue and execute the second send, allowing process one to complete execution.

If an MPI\_TEST that completes a receive is repeatedly called with the same arguments, and a matching send has been started, then the call will eventually return flag = true, unless the send is satisfied by another receive. If an MPI\_TEST that completes a send is repeatedly called with the same arguments, and a matching receive has been started, then the call will eventually return flag = true, unless the receive is satisfied by another send.

57

14 15

22 23

24

3.4

#### 3.7.5 Multiple Completions

It is convenient to be able to wait for the completion of any, some, or all the operations in a list, rather than having to wait for a specific message. A call to MPI WAITANY or MPI\_TESTANY can be used to wait for the completion of one out of several operations. A call to MPI WAITALL or MPI TESTALL can be used to wait for all pending operations in a list. A call to MPI\_WAITSOME or MPI\_TESTSOME can be used to complete all enabled operations in a list.

```
MPI_WAITANY (count, array_of_requests, index, status)
```

```
IN
                                          list length (non-negative integer)
          count
INOUT
          array_of_requests
                                          array of requests (array of handles)
OUT
          index
                                          index of handle for operation that completed (integer)
OUT
                                          status object (Status)
          status
```

```
int MPI_Waitany(int count, MPI_Request *array_of_requests, int *index,
             MPI Status *status)
```

```
MPI_WAITANY(COUNT, ARRAY_OF_REQUESTS, INDEX, STATUS, IERROR)
   INTEGER COUNT, ARRAY_OF_REQUESTS(*), INDEX, STATUS(MPI_STATUS_SIZE),
   IERROR
```

```
static int MPI::Request::Waitany(int count,
             MPI::Request array_of_requests[], MPI::Status& status)
static int MPI::Request::Waitany(int count,
             MPI::Request array of requests[])
```

Blocks until one of the operations associated with the active requests in the array has completed. If more then one operation is enabled and can terminate, one is arbitrarily chosen. Returns in index the index of that request in the array and returns in status the status of the completing communication. (The array is indexed from zero in C, and from one in Fortran.) If the request was allocated by a nonblocking communication operation, then it is deallocated and the request handle is set to MPI\_REQUEST\_NULL.

The array of requests list may contain null or inactive handles. If the list contains no active handles (list has length zero or all entries are null or inactive), then the call returns immediately with index = MPI\_UNDEFINED, and a empty status.

The execution of MPI\_WAITANY(count, array\_of\_requests, index, status) has the same effect as the execution of MPI\_WAIT(&array\_of\_requests[i], status), where i is the value returned by index (unless the value of index is MPI\_UNDEFINED). MPI\_WAITANY with an array containing one active entry is equivalent to MPI\_WAIT.

If an MPI\_TEST that completes a receive is repeatedly called with the same arguments, and a matching send has been started, then the call will eventually return flag = true, unless the send is satisfied by another receive. If an MPI\_TEST that completes a send is repeatedly called with the same arguments, and a matching receive has been started, then the call will eventually return flag = true, unless the receive is satisfied by another send.

#### 3.7.5 Multiple Completions

It is convenient to be able to wait for the completion of any, some, or all the operations in a list, rather than having to wait for a specific message. A call to MPI WAITANY or MPI\_TESTANY can be used to wait for the completion of one out of several operations. A call to MPI WAITALL or MPI TESTALL can be used to wait for all pending operations in a list. A call to MPI\_WAITSOME or MPI\_TESTSOME can be used to complete all enabled operations in a list.

#### MPI\_WAITANY (count, array\_of\_requests, index, status)

IN	count	list length (non-negative integer)
INOUT	array_of_requests	array of requests (array of handles)
OUT	index	index of handle for operation that completed (integer)
OUT	status	status object (Status)

```
int MPI_Waitany(int count, MPI_Request *array_of_requests, int *index,
             MPI Status *status)
```

```
MPI_WAITANY(COUNT, ARRAY_OF_REQUESTS, INDEX, STATUS, IERROR)
   INTEGER COUNT, ARRAY_OF_REQUESTS(*), INDEX, STATUS(MPI_STATUS_SIZE)
   IERROR
```

```
static int MPI::Request::Waitany(int count,
             MPI::Request array_of_requests[], MPI::Status& status)
```

```
static int MPI::Request::Waitanv(int count.
             MPI::Request array of requests[])
```

Blocks until one of the operations associated with the active requests in the array has completed. If more then one operation is enabled and can terminate, one is arbitrarily chosen. Returns in index the index of that request in the array and returns in status the status of the completing communication. (The array is indexed from zero in C, and from one in Fortran.) If the request was allocated by a nonblocking communication operation, then it is deallocated and the request handle is set to MPI REQUEST NULL.

The array of requests list may contain null or inactive handles. If the list contains no active handles (list has length zero or all entries are null or inactive), then the call returns immediately with index = MPI\_UNDEFINED, and a empty status.

The execution of MPI\_WAITANY(count, array\_of\_requests, index, status) has the same effect as the execution of MPI\_WAIT(&array\_of\_requests[i], status), where i is the value returned by index (unless the value of index is MPI\_UNDEFINED). MPI\_WAITANY with an array containing one active entry is equivalent to MPI\_WAIT.

25

27

28

29

30

31

32

33

34

35

36

37

39

40

42

43

44

45 46

47

```
MPI_TESTANY(count, array_of_requests, index, flag, status)
       IN
                                            list length (non-negative integer)
                count
       INOUT
                array_of_requests
                                            array of requests (array of handles)
       OUT
                index
                                            index of operation that completed, or
                                            MPI UNDEFINED if none completed (integer)
       OUT
                flag
                                            true if one of the operations is complete (logical)
       OUT
                status
                                            status object (Status)
10
     int MPI_Testany(int count, MPI_Request *array_of_requests, int *index,
12
                    int *flag, MPI_Status *status)
13
     MPI_TESTANY(COUNT, ARRAY_OF_REQUESTS, INDEX, FLAG, STATUS, IERROR)
14
         LOGICAL FLAG
15
         INTEGER COUNT, ARRAY_OF_REQUESTS(*), INDEX, STATUS(MPI_STATUS_SIZE),
16
         TERROR.
17
18
     static bool MPI::Request::Testany(int count,
19
                    MPI::Request array_of_requests[], int& index,
20
                    MPI::Status& status)
     static bool MPI::Request::Testany(int count,
22
                    MPI::Request array_of_requests[], int& index)
23
```

Tests for completion of either one or none of the operations associated with active handles. In the former case, it returns flag = true, returns in index the index of this request in the array, and returns in status the status of that operation; if the request was allocated by a nonblocking communication call then the request is deallocated and the handle is set to MPI\_REQUEST\_NULL. (The array is indexed from zero in C, and from one in Fortran.) In the latter case (no operation completed), it returns flag = false, returns a value of MPI\_UNDEFINED in index and status is undefined.

The array may contain null or inactive handles. If the array contains no active handles then the call returns immediately with  $\mathsf{flag} = \mathsf{true}$ ,  $\mathsf{index} = \mathsf{MPI\_UNDEFINED}$ , and an empty status.

If the array of requests contains active handles then the execution of MPI\_TESTANY(count, array\_of\_requests, index, status) has the same effect as the execution of MPI\_TEST( &array\_of\_requests[i], flag, status), for i=0, 1, ..., count-1, in some arbitrary order, until one call returns flag = true, or all fail. In the former case, index is set to the last value of i, and in the latter case, it is set to MPI\_UNDEFINED. MPI\_TESTANY with an array containing one active entry is equivalent to MPI\_TEST.

Rationale. The function MPI\_TESTANY returns with flag = true exactly in those situations where the function MPI\_WAITANY returns; both functions return in that case the same values in the remaining parameters. Thus, a blocking MPI\_WAITANY can be easily replaced by a nonblocking MPI\_TESTANY. The same relation holds for the other pairs of Wait and Test functions defined in this section. (End of rationale.)

```
MPI_TESTANY(count, array_of_requests, index, flag, status)
      IN
                                            list length (non-negative integer)
                count
      INOUT
                array_of_requests
                                            array of requests (array of handles)
       OUT
                index
                                            index of operation that completed, or
                                            MPI UNDEFINED if none completed (integer)
       OUT
                flag
                                            true if one of the operations is complete (logical)
       OUT
                status
                                            status object (Status)
     int MPI_Testany(int count, MPI_Request *array_of_requests, int *index,
12
                    int *flag, MPI_Status *status)
13
     MPI_TESTANY(COUNT, ARRAY_OF_REQUESTS, INDEX, FLAG, STATUS, IERROR)
         LOGICAL FLAG
15
         INTEGER COUNT, ARRAY_OF_REQUESTS(*), INDEX, STATUS(MPI_STATUS_SIZE),
16
         IERROR
17
     static bool MPI::Request::Testany(int count,
                    MPI::Request array_of_requests[], int& index,
                    MPI::Status& status)
     static bool MPI::Request::Testany(int count,
22
                    MPI::Request array_of_requests[], int& index)
23
```

58

24

25

31

32

33

34

41

42

44

45

46

47

Tests for completion of either one or none of the operations associated with active handles. In the former case, it returns flag = true, returns in index the index of this request in the array, and returns in status the status of that operation; if the request was allocated by a nonblocking communication call then the request is deallocated and the handle is set to MPl\_REQUEST\_NULL. (The array is indexed from zero in C, and from one in Fortran.) In the latter case (no operation completed), it returns flag = false, returns a value of MPl\_UNDEFINED in index and status is undefined.

The array may contain null or inactive handles. If the array contains no active handles then the call returns immediately with flag=true,  $index=MPI\_UNDEFINED$ , and an empty status

If the array of requests contains active handles then the execution of MPI\_TESTANY(count, array\_of\_requests, index, status) has the same effect as the execution of MPI\_TEST( &array\_of\_requests[i], flag, status), for i=0, 1, ..., count-1, in some arbitrary order, until one call returns flag = true, or all fail. In the former case, index is set to the last value of i, and in the latter case, it is set to MPI\_UNDEFINED. MPI\_TESTANY with an array containing one active entry is equivalent to MPI\_TEST.

Rationale. The function MPI\_TESTANY returns with flag = true exactly in those situations where the function MPI\_WAITANY returns; both functions return in that case the same values in the remaining parameters. Thus, a blocking MPI\_WAITANY can be easily replaced by a nonblocking MPI\_TESTANY. The same relation holds for the other pairs of Wait and Test functions defined in this section. (End of rationale.)

```
        IN
        count
        lists length (non-negative integer)

        INOUT
        array_of_requests
        array of requests (array of handles)

        OUT
        array_of_statuses
        array of status objects (array of Status)
```

44 45

```
MPI_WAITALL(COUNT, ARRAY_OF_REQUESTS, ARRAY_OF_STATUSES, IERROR)
INTEGER COUNT, ARRAY_OF_REQUESTS(*)
INTEGER ARRAY_OF_STATUSES(MPI_STATUS_SIZE,*), IERROR
```

Blocks until all communication operations associated with active handles in the list complete, and return the status of all these operations (this includes the case where no handle in the list is active). Both arrays have the same number of valid entries. The i-th entry in array\_of\_statuses is set to the return status of the i-th operation. Requests that were created by nonblocking communication operations are deallocated and the corresponding handles in the array are set to MPI\_REQUEST\_NULL. The list may contain null or inactive handles. The call sets to empty the status of each such entry.

The error-free execution of MPI\_WAITALL(count, array\_of\_requests, array\_of\_statuses) has the same effect as the execution of

 $MPI\_WAIT(\&array\_of\_request[i], \&array\_of\_statuses[i]), \ for \ i=0,..., \ count-1, \ in \ some \ arbitrary \ order. \ MPI\_WAITALL \ with \ an \ array \ of \ length \ one \ is \ equivalent \ to \ MPI\_WAIT.$ 

When one or more of the communications completed by a call to MPI\_WAITALL fail, it is desireable to return specific information on each communication. The function MPI\_WAITALL will return in such case the error code MPI\_ERR\_IN\_STATUS and will set the error field of each status to a specific error code. This code will be MPI\_SUCCESS, if the specific communication completed; it will be another specific error code, if it failed; or it can be MPI\_ERR\_PENDING if it has neither failed nor completed. The function MPI\_WAITALL will return MPI\_SUCCESS if no request had an error, or will return another error code if it failed for other reasons (such as invalid arguments). In such cases, it will not update the error fields of the statuses.

Rationale. This design streamlines error handling in the application. The application code need only test the (single) function result to determine if an error has occurred. It needs to check each individual status only when an error occurred. (End of rationale.)

```
MPI_WAITALL( count, array_of_requests, array_of_statuses)
 IN
           count
                                     lists length (non-negative integer)
 INOUT
          array of requests
                                     array of requests (array of handles)
 OUT
          array_of_statuses
                                     array of status objects (array of Status)
int MPI Waitall(int count. MPI Request *array of requests.
              MPI_Status *array_of_statuses)
MPI_WAITALL(COUNT, ARRAY_OF_REQUESTS, ARRAY_OF_STATUSES, IERROR)
    INTEGER COUNT, ARRAY OF REQUESTS(*)
    INTEGER ARRAY_OF_STATUSES(MPI_STATUS_SIZE,*), IERROR
static void MPI::Request::Waitall(int count,
              MPI::Request array_of_requests[],
              MPI::Status array_of_statuses[])
static void MPI::Request::Waitall(int count,
              MPI::Request array_of_requests[])
```

Blocks until all communication operations associated with active handles in the list complete, and return the status of all these operations (this includes the case where no handle in the list is active). Both arrays have the same number of valid entries. The i-th entry in array\_of\_statuses is set to the return status of the i-th operation. Requests that were created by nonblocking communication operations are deallocated and the corresponding handles in the array are set to MPI\_REQUEST\_NULL. The list may contain null or inactive handles. The call sets to empty the status of each such entry.

The error-free execution of MPI\_WAITALL(count, array\_of\_requests, array\_of\_statuses) has the same effect as the execution of

MPI\_WAIT(&array\_of\_request[i], &array\_of\_statuses[i]), for i=0 ,..., count-1, in some arbitrary order. MPI\_WAITALL with an array of length one is equivalent to MPI\_WAIT.

When one or more of the communications completed by a call to MPI\_WAITALL fail, it is desireable to return specific information on each communication. The function MPI\_WAITALL will return in such case the error code MPI\_ERR\_IN\_STATUS and will set the error field of each status to a specific error code. This code will be MPI\_SUCCESS, if the specific communication completed; it will be another specific error code, if it failed; or it can be MPI\_ERR\_PENDING if it has neither failed nor completed. The function MPI\_WAITALL will return MPI\_SUCCESS if no request had an error, or will return another error code if it failed for other reasons (such as invalid arguments). In such cases, it will not update the error fields of the statuses.

Rationale. This design streamlines error handling in the application. The application code need only test the (single) function result to determine if an error has occurred. It needs to check each individual status only when an error occurred. (End of rationale.)

```
60
```

47

```
MPI_TESTALL(count, array_of_requests, flag, array_of_statuses)
       IN
                 count
                                              lists length (non-negative integer)
       INOUT
                                              array of requests (array of handles)
                 array of requests
       OUT
                 flag
                                              (logical)
       OUT
                 array_of_statuses
                                              array of status objects (array of Status)
     int MPI_Testall(int count, MPI_Request *array_of_requests, int *flag,
                     MPI Status *array of statuses)
10
     MPI TESTALL(COUNT, ARRAY OF REQUESTS, FLAG, ARRAY OF STATUSES, IERROR)
12
          LOGICAL FLAG
13
          INTEGER COUNT, ARRAY_OF_REQUESTS(*),
14
          ARRAY OF STATUSES (MPI STATUS SIZE.*). IERROR
15
      static bool MPI::Request::Testall(int count.
                     MPI::Request array_of_requests[],
17
                     MPI::Status array of statuses[])
18
     static bool MPI::Request::Testall(int count,
20
                     MPI::Request array_of_requests[])
21
          Returns flag = true if all communications associated with active handles in the array
22
     have completed (this includes the case where no handle in the list is active). In this case,
23
     each status entry that corresponds to an active handle request is set to the status of the
     corresponding communication: if the request was allocated by a nonblocking communication
     call then it is deallocated, and the handle is set to MPI REQUEST NULL. Each status entry
     that corresponds to a null or inactive handle is set to empty.
          Otherwise, flag = false is returned, no request is modified and the values of the status
     entries are undefined. This is a local operation.
29
          Errors that occurred during the execution of MPI_TESTALL are handled as errors in
     MPI WAITALL
32
33
      MPI_WAITSOME(incount, array_of_requests, outcount, array_of_indices, array_of_statuses)
34
35
       IN
                 incount
                                              length of array_of_requests (non-negative integer)
36
37
       INOUT
                 array_of_requests
                                              array of requests (array of handles)
38
       OUT
                 outcount
                                              number of completed requests (integer)
39
       OUT
                 array_of_indices
                                              array of indices of operations that completed (array of
40
                                              integers)
41
42
       OUT
                 array_of_statuses
                                              array of status objects for operations that completed
43
                                              (array of Status)
44
```

int MPI\_Waitsome(int incount, MPI\_Request \*array\_of\_requests,

MPI Status \*arrav of statuses)

int \*outcount. int \*array of indices.

```
MPI_TESTALL(count, array_of_requests, flag, array_of_statuses)
       IN
                 count
                                              lists length (non-negative integer)
       INOUT
                                              array of requests (array of handles)
                 array of requests
       OUT
                 flag
                                              (logical)
       OUT
                 array_of_statuses
                                              array of status objects (array of Status)
     int MPI_Testall(int count, MPI_Request *array_of_requests, int *flag,
                     MPI Status *array of statuses)
     MPI TESTALL(COUNT, ARRAY OF REQUESTS, FLAG, ARRAY OF STATUSES, IERROR)
12
         LOGICAL FLAG
13
         INTEGER COUNT, ARRAY_OF_REQUESTS(*),
         ARRAY OF STATUSES(MPI STATUS SIZE.*). IERROR
     static bool MPI::Request::Testall(int count,
                     MPI::Request array_of_requests[],
                     MPI::Status array of statuses[])
     static bool MPI::Request::Testall(int count,
                     MPI::Request array_of_requests[])
21
         Returns flag = true if all communications associated with active handles in the array
22
     have completed (this includes the case where no handle in the list is active). In this case,
     each status entry that corresponds to an active handle request is set to the status of the
     corresponding communication: if the request was allocated by a nonblocking communication
     call then it is deallocated, and the handle is set to MPI REQUEST NULL. Each status entry
     that corresponds to a null or inactive handle is set to empty.
         Otherwise, flag = false is returned, no request is modified and the values of the status
     entries are undefined. This is a local operation.
         Errors that occurred during the execution of MPI_TESTALL are handled as errors in
     MPI WAITALL
     MPI_WAITSOME(incount, array_of_requests, outcount, array_of_indices, array_of_statuses)
35
       IN
                 incount
                                              length of array_of_requests (non-negative integer)
36
       INOUT
                 array_of_requests
                                              array of requests (array of handles)
       OUT
                 outcount
                                              number of completed requests (integer)
       OUT
                 array_of_indices
                                              array of indices of operations that completed (array of
40
                                              integers)
41
42
                 array_of_statuses
       OUT
                                              array of status objects for operations that completed
                                              (array of Status)
44
     int MPI_Waitsome(int incount, MPI_Request *array_of_requests,
```

int \*outcount. int \*array of indices.

MPI Status \*arrav of statuses)

31

34

Waits until at least one of the operations associated with active handles in the list have completed. Returns in outcount the number of requests from the list array\_of\_requests that have completed. Returns in the first outcount locations of the array array\_of\_indices the indices of these operations (index within the array array\_of\_requests; the array is indexed from zero in C and from one in Fortran). Returns in the first outcount locations of the array array\_of\_status the status for these completed operations. If a request that completed was allocated by a nonblocking communication call, then it is deallocated, and the associated handle is set to MPI\_REQUEST\_NULL.

If the list contains no active handles, then the call returns immediately with  $\mathsf{outcount} = \mathsf{MPI\_UNDEFINED}.$ 

When one or more of the communications completed by MPI\_WAITSOME fails, then it is desirable to return specific information on each communication. The arguments outcount, array\_of\_indices and array\_of\_statuses will be adjusted to indicate completion of all communications that have succeeded or failed. The call will return the error code MPI\_ERR\_IN\_STATUS and the error field of each status returned will be set to indicate success or to indicate the specific error that occurred. The call will return MPI\_SUCCESS if no request resulted in an error, and will return another error code if it failed for other reasons (such as invalid arguments). In such cases, it will not update the error fields of the statuses.

MPI\_TESTSOME(incount, array\_of\_requests, outcount, array\_of\_indices, array\_of\_statuses)

IN	incount	length of array_of_requests (non-negative integer)	3
INOUT	array_of_requests	array of requests (array of handles)	3
OUT	outcount	number of completed requests (integer)	3
OUT	array_of_indices	array of indices of operations that completed (array of integers) $$	3
OUT	array_of_statuses	array of status objects for operations that completed (array of Status)	4
			4

Waits until at least one of the operations associated with active handles in the list have completed. Returns in outcount the number of requests from the list array\_of\_requests that have completed. Returns in the first outcount locations of the array array\_of\_indices the indices of these operations (index within the array array\_of\_requests; the array is indexed from zero in C and from one in Fortran). Returns in the first outcount locations of the array array\_of\_status the status for these completed operations. If a request that completed was allocated by a nonblocking communication call, then it is deallocated, and the associated handle is set to MPI\_REQUEST\_NULL.

If the list contains no active handles, then the call returns immediately with  $\mathsf{outcount} = \mathsf{MPI\_UNDEFINED}.$ 

When one or more of the communications completed by MPI\_WAITSOME fails, then it is desirable to return specific information on each communication. The arguments outcount, array\_of\_indices and array\_of\_statuses will be adjusted to indicate completion of all communications that have succeeded or failed. The call will return the error code MPI\_ERR\_IN\_STATUS and the error field of each status returned will be set to indicate success or to indicate the specific error that occurred. The call will return MPI\_SUCCESS if no request resulted in an error, and will return another error code if it failed for other reasons (such as invalid arguments). In such cases, it will not update the error fields of the statuses.

MPI\_TESTSOME(incount, array\_of\_requests, outcount, array\_of\_indices, array\_of\_statuses)

IN	incount	length of array_of_requests (non-negative integer)
INOUT	array_of_requests	array of requests (array of handles)
OUT	outcount	number of completed requests (integer)
OUT	array_of_indices	array of indices of operations that completed (array of integers) $$
OUT	array_of_statuses	array of status objects for operations that completed (array of Status)

MPI WAITSOME.

22

23

24

25

26

27

28

29

30

32

33

34

```
62
```

15

22

23

24

```
MPI TESTSOME(INCOUNT, ARRAY OF REQUESTS, OUTCOUNT, ARRAY OF INDICES,
                  ARRAY_OF_STATUSES, IERROR)
        INTEGER INCOUNT, ARRAY_OF_REQUESTS(*), OUTCOUNT, ARRAY_OF_INDICES(*),
        ARRAY OF STATUSES(MPI STATUS SIZE.*), IERROR
    static int MPI::Request::Testsome(int incount.
                  MPI::Request array_of_requests[], int array_of_indices[],
                  MPI::Status array of statuses[])
    static int MPI::Request::Testsome(int incount.
10
                  MPI::Request array_of_requests[], int array_of_indices[])
11
        Behaves like MPI WAITSOME, except that it returns immediately. If no operation has
12
    completed it returns outcount = 0. If there is no active handle in the list it returns outcount
    = MPI_UNDEFINED.
        MPI_TESTSOME is a local operation, which returns immediately, whereas
```

MPI\_WAITSOME will block until a communication completes, if it was passed a list that contains at least one active handle. Both calls fulfill a fairness requirement: If a request for a receive repeatedly appears in a list of requests passed to MPI\_WAITSOME or MPI\_TESTSOME, and a matching send has been posted, then the receive will eventually

succeed, unless the send is satisfied by another receive; and similarly for send requests.

Errors that occur during the execution of MPI\_TESTSOME are handled as for

Advice to users. The use of MPI\_TESTSOME is likely to be more efficient than the use of MPI\_TESTANY. The former returns information on all completed communications, with the latter, a new call is required for each communication that completes.

A server with multiple clients can use MPI\_WAITSOME so as not to starve any client. Clients send messages to the server with service requests. The server calls MPI\_WAITSOME with one receive request for each client, and then handles all receives that completed. If a call to MPI\_WAITANY is used instead, then one client could starve while requests from another client always sneak in first. (*End of advice to users*.)

Advice to implementors. MPI\_TESTSOME should complete as many pending communications as possible. (End of advice to implementors.)

Example 3.16 Client-server code (starvation can occur).

```
37
    CALL MPI_COMM_SIZE(comm, size, ierr)
39
    CALL MPI_COMM_RANK(comm, rank, ierr)
40
    IF(rank .GT. 0) THEN
                                  ! client code
41
        DO WHILE(.TRUE.)
42
           CALL MPI_ISEND(a, n, MPI_REAL, 0, tag, comm, request, ierr)
43
           CALL MPI_WAIT(request, status, ierr)
44
        END DO
45
    ELSE
                  ! rank=0 -- server code
46
           DO i=1, size-1
47
              CALL MPI_IRECV(a(1,i), n, MPI_REAL, i tag,
                        comm, request_list(i), ierr)
```

```
MPI_TESTSOME(INCOUNT, ARRAY_OF_REQUESTS, OUTCOUNT, ARRAY_OF_INDICES,
ARRAY_OF_STATUSES, IERROR)

INTEGER INCOUNT, ARRAY_OF_REQUESTS(*), OUTCOUNT, ARRAY_OF_INDICES(*),
ARRAY_OF_STATUSES(MPI_STATUS_SIZE,*), IERROR

static int MPI::Request::Testsome(int incount,
MPI::Request array_of_requests[], int array_of_indices[],
MPI::Status array_of_statuses[])

static int MPI::Request::Testsome(int incount,
MPI::Request array_of_requests[], int array_of_indices[])
```

Behaves like MPI\_WAITSOME, except that it returns immediately. If no operation has completed it returns outcount = 0. If there is no active handle in the list it returns outcount  $= MPI_UNDEFINED$ .

MPI\_TESTSOME is a local operation, which returns immediately, whereas MPI\_WAITSOME will block until a communication completes, if it was passed a list that contains at least one active handle. Both calls fulfill a fairness requirement: If a request for a receive repeatedly appears in a list of requests passed to MPI\_WAITSOME or MPI\_TESTSOME, and a matching send has been posted, then the receive will eventually succeed, unless the send is satisfied by another receive; and similarly for send requests.

Errors that occur during the execution of  $\mathsf{MPI\_TESTSOME}$  are handled as for  $\mathsf{MPI\_WAITSOME}$ .

Advice to users. The use of MPI\_TESTSOME is likely to be more efficient than the use of MPI\_TESTANY. The former returns information on all completed communications, with the latter, a new call is required for each communication that completes.

A server with multiple clients can use MPI\_WAITSOME so as not to starve any client. Clients send messages to the server with service requests. The server calls MPI\_WAITSOME with one receive request for each client, and then handles all receives that completed. If a call to MPI\_WAITANY is used instead, then one client could starve while requests from another client always sneak in first. (*End of advice to users*.)

Advice to implementors. MPI\_TESTSOME should complete as many pending communications as possible. (End of advice to implementors.)

Example 3.16 Client-server code (starvation can occur).

```
CALL MPI_COMM_SIZE(comm, size, ierr)
    CALL MPI_COMM_RANK(comm, rank, ierr)
    IF(rank .GT. 0) THEN
                                  ! client code
        DO WHILE(.TRUE.)
42
            CALL MPI_ISEND(a, n, MPI_REAL, 0, tag, comm, request, ierr)
           CALL MPI_WAIT(request, status, ierr)
44
        END DO
45
    ELSE.
                  ! rank=0 -- server code
46
           DO i=1. size-1
47
               CALL MPI_IRECV(a(1,i), n, MPI_REAL, i tag,
                        comm, request_list(i), ierr)
```

END DO

```
END DO
       DO WHILE(.TRUE.)
          CALL MPI_WAITANY(size-1, request_list, index, status, ierr)
          CALL DO SERVICE(a(1,index)) ! handle one message
          CALL MPI_IRECV(a(1, index), n, MPI_REAL, index, tag,
                    comm. request list(index), ierr)
       END DO
END IF
Example 3.17 Same code, using MPI WAITSOME.
CALL MPI_COMM_SIZE(comm, size, ierr)
CALL MPI COMM RANK(comm, rank, ierr)
IF(rank .GT. 0) THEN
                             ! client code
    DO WHILE(.TRUE.)
       CALL MPI_ISEND(a, n, MPI_REAL, 0, tag, comm, request, ierr)
       CALL MPI WAIT(request, status, ierr)
    END DO
ELSE
             ! rank=0 -- server code
    DO i=1, size-1
       CALL MPI_IRECV(a(1,i), n, MPI_REAL, i, tag,
                      comm. request list(i). ierr)
    END DO
    DO WHILE(.TRUE.)
       CALL MPI_WAITSOME(size, request_list, numdone,
                        indices, statuses, ierr)
      DO i=1, numdone
          CALL DO_SERVICE(a(1, indices(i)))
          CALL MPI_IRECV(a(1, indices(i)), n, MPI_REAL, 0, tag,
                       comm, request_list(indices(i)), ierr)
       END DO
    END DO
END IF
```

63

40

41

43 44

## 3.7.6 Non-destructive Test of status

This call is useful for accessing the information associated with a request, without freeing the request (in case the user is expected to access it later). It allows one to layer libraries more conveniently, since multiple layers of software may access the same completed request and extract from it the status information.

```
DO WHILE(.TRUE.)
          CALL MPI_WAITANY(size-1, request_list, index, status, ierr)
          CALL DO SERVICE(a(1.index)) ! handle one message
          CALL MPI_IRECV(a(1, index), n, MPI_REAL, index, tag,
                    comm. request list(index). ierr)
       END DO
END IF
Example 3.17 Same code, using MPI WAITSOME.
CALL MPI COMM SIZE(comm, size, ierr)
CALL MPI COMM RANK(comm, rank, ierr)
IF(rank .GT. 0) THEN
                             ! client code
    DO WHILE(.TRUE.)
       CALL MPI_ISEND(a, n, MPI_REAL, 0, tag, comm, request, ierr)
       CALL MPI WAIT(request, status, ierr)
    END DO
ELSE
             ! rank=0 -- server code
    DO i=1, size-1
       CALL MPI_IRECV(a(1,i), n, MPI_REAL, i, tag,
                      comm. request list(i). ierr)
    END DO
   DO WHILE(.TRUE.)
       CALL MPI_WAITSOME(size, request_list, numdone,
                        indices, statuses, ierr)
       DO i=1, numdone
          CALL DO_SERVICE(a(1, indices(i)))
          CALL MPI_IRECV(a(1, indices(i)), n, MPI_REAL, 0, tag,
                       comm, request_list(indices(i)), ierr)
       END DO
    END DO
END IF
```

#### 3.7.6 Non-destructive Test of status

This call is useful for accessing the information associated with a request, without freeing the request (in case the user is expected to access it later). It allows one to layer libraries more conveniently, since multiple layers of software may access the same completed request and extract from it the status information.

22

23

24

27

28

29

32 33 21

22

47

```
MPI_REQUEST_GET_STATUS( request, flag, status )
      IN
                                          request (handle)
               request
      OUT
               flag
                                          boolean flag, same as from MPI TEST (logical)
      OUT
                                          MPI_STATUS object if flag is true (Status)
               status
    int MPI_Request_get_status(MPI_Request request, int *flag,
                   MPI_Status *status)
    MPI REQUEST GET STATUS ( REQUEST, FLAG, STATUS, IERROR)
         INTEGER REQUEST, STATUS(MPI STATUS SIZE), IERROR
         LOGICAL FLAG
12
13
     bool MPI::Request::Get status(MPI::Status& status) const
14
15
    bool MPI::Request::Get_status() const
```

Sets flag=true if the operation is complete, and, if so, returns in status the request status. However, unlike test or wait, it does not deallocate or inactivate the request; a subsequent call to test, wait or free should be executed with that request. It sets flag=false if the operation is not complete.

## 3.8 Probe and Cancel

The MPI\_PROBE and MPI\_IPROBE operations allow incoming messages to be checked for, without actually receiving them. The user can then decide how to receive them, based on the information returned by the probe (basically, the information returned by status). In particular, the user may allocate memory for the receive buffer, according to the length of the probed message.

The MPI\_CANCEL operation allows pending communications to be canceled. This is required for cleanup. Posting a send or a receive ties up user resources (send or receive buffers), and a cancel may be needed to free these resources gracefully.

```
MPI_IPROBE(source, tag, comm, flag, status)
```

```
34
35
       IN
                source
                                            source rank, or MPI ANY SOURCE (integer)
36
       IN
                                            tag value or MPI_ANY_TAG (integer)
                tag
       IN
                comm
                                            communicator (handle)
       OUT
                flag
                                            (logical)
39
40
       OUT
                status
                                            status object (Status)
41
42
     int MPI_Iprobe(int source, int tag, MPI_Comm comm, int *flag,
                   MPI Status *status)
44
    MPI_IPROBE(SOURCE, TAG, COMM, FLAG, STATUS, IERROR)
         LOGICAL FLAG
46
         INTEGER SOURCE, TAG, COMM, STATUS(MPI_STATUS_SIZE), IERROR
47
```

```
MPI_REQUEST_GET_STATUS( request, flag, status )
      IN
                                          request (handle)
                request
      OUT
                flag
                                          boolean flag, same as from MPL TEST (logical)
      OUT
                                          MPI_STATUS object if flag is true (Status)
               status
     int MPI_Request_get_status(MPI_Request request, int *flag,
                   MPI_Status *status)
     MPI REQUEST GET STATUS ( REQUEST, FLAG, STATUS, IERROR)
         INTEGER REQUEST, STATUS(MPI STATUS SIZE), IERROR
         LOGICAL FLAG
     bool MPI::Request::Get status(MPI::Status& status) const
     bool MPI::Request::Get_status() const
15
```

Sets flag=true if the operation is complete, and, if so, returns in status the request status. However, unlike test or wait, it does not deallocate or inactivate the request; a subsequent call to test, wait or free should be executed with that request. It sets flag=false if the operation is not complete.

## 3.8 Probe and Cancel

The MPI\_PROBE and MPI\_IPROBE operations allow incoming messages to be checked for, without actually receiving them. The user can then decide how to receive them, based on the information returned by the probe (basically, the information returned by status). In particular, the user may allocate memory for the receive buffer, according to the length of the probed message.

The MPI\_CANCEL operation allows pending communications to be canceled. This is required for cleanup. Posting a send or a receive ties up user resources (send or receive buffers), and a cancel may be needed to free these resources gracefully.

```
MPI_IPROBE(source, tag, comm, flag, status)
```

```
IN
                source
                                            source rank, or MPI ANY SOURCE (integer)
35
       IN
                                            tag value or MPI_ANY_TAG (integer)
                tag
       IN
                                            communicator (handle)
                comm
                flag
       OUT
                                            (logical)
       OUT
                                            status object (Status)
                status
     int MPI Iprobe(int source, int tag, MPI Comm comm, int *flag,
                    MPI Status *status)
44
     MPI_IPROBE(SOURCE, TAG, COMM, FLAG, STATUS, IERROR)
         LOGICAL FLAG
```

INTEGER SOURCE, TAG, COMM, STATUS (MPI\_STATUS\_SIZE), IERROR

3.8. PROBE AND CANCEL 65

```
bool MPI::Comm::Iprobe(int source, int tag, MPI::Status& status) const
bool MPI::Comm::Iprobe(int source, int tag) const
```

MPI\_IPROBE(source, tag, comm, flag, status) returns flag = true if there is a message that can be received and that matches the pattern specified by the arguments source, tag, and comm. The call matches the same message that would have been received by a call to MPI\_RECV(..., source, tag, comm, status) executed at the same point in the program, and returns in status the same value that would have been returned by MPI\_RECV(). Otherwise, the call returns flag = false, and leaves status undefined.

If MPI\_IPROBE returns flag = true, then the content of the status object can be subsequently accessed as described in Section 3.2.5 to find the source, tag and length of the probed message.

A subsequent receive executed with the same communicator, and the source and tag returned in status by MPI\_IPROBE will receive the message that was matched by the probe, if no other intervening receive occurs after the probe, and the send is not successfully cancelled before the receive. If the receiving process is multi-threaded, it is the user's responsibility to ensure that the last condition holds.

The source argument of MPI\_PROBE can be MPI\_ANY\_SOURCE, and the tag argument can be MPI\_ANY\_TAG, so that one can probe for messages from an arbitrary source and/or with an arbitrary tag. However, a specific communication context must be provided with the comm argument.

It is not necessary to receive a message immediately after it has been probed for, and the same message may be probed for several times before it is received.

#### MPI\_PROBE(source, tag, comm, status)

IN	source	source rank, or $MPI\_ANY\_SOURCE$ (integer)
IN	tag	tag value, or $MPI\_ANY\_TAG$ (integer)
IN	comm	communicator (handle)
OUT	status	status object (Status)

 $\verb|void MPI::Comm::Probe(int source, int tag, MPI::Status\& status)| const|\\$ 

void MPI::Comm::Probe(int source, int tag) const

 $\mathsf{MPI\_PROBE}$  behaves like  $\mathsf{MPI\_IPROBE}$  except that it is a blocking call that returns only after a matching message has been found.

The MPI implementation of MPI\_PROBE and MPI\_IPROBE needs to guarantee progress: if a call to MPI\_PROBE has been issued by a process, and a send that matches the probe has been initiated by some process, then the call to MPI\_PROBE will return, unless the message is received by another concurrent receive operation (that is executed by another thread at the probing process). Similarly, if a process busy waits with MPI\_IPROBE and

3.8. PROBE AND CANCEL 65

```
bool MPI::Comm::Iprobe(int source, int tag, MPI::Status& status) const
bool MPI::Comm::Iprobe(int source, int tag) const
```

MPI\_IPROBE(source, tag, comm, flag, status) returns flag = true if there is a message that can be received and that matches the pattern specified by the arguments source, tag, and comm. The call matches the same message that would have been received by a call to MPI\_RECV(..., source, tag, comm, status) executed at the same point in the program, and returns in status the same value that would have been returned by MPI\_RECV(). Otherwise, the call returns flag = false, and leaves status undefined.

If MPI\_IPROBE returns flag = true, then the content of the status object can be subsequently accessed as described in Section 3.2.5 to find the source, tag and length of the probed message.

A subsequent receive executed with the same communicator, and the source and tag returned in status by MPI\_IPROBE will receive the message that was matched by the probe, if no other intervening receive occurs after the probe, and the send is not successfully cancelled before the receive. If the receiving process is multi-threaded, it is the user's responsibility to ensure that the last condition holds.

The source argument of MPI\_PROBE can be MPI\_ANY\_SOURCE, and the tag argument can be MPI\_ANY\_TAG, so that one can probe for messages from an arbitrary source and/or with an arbitrary tag. However, a specific communication context must be provided with the comm argument.

It is not necessary to receive a message immediately after it has been probed for, and the same message may be probed for several times before it is received.

#### MPI\_PROBE(source, tag, comm, status)

21

IN	source	source rank, or MPI_ANY_SOURCE (integer)
IN	tag	tag value, or $MPI\_ANY\_TAG$ (integer)
IN	comm	communicator (handle)
OUT	status	status object (Status)

int MPI\_Probe(int source, int tag, MPI\_Comm comm, MPI\_Status \*status)

MPI\_PROBE(SOURCE, TAG, COMM, STATUS, IERROR)

INTEGER SOURCE, TAG, COMM, STATUS(MPI\_STATUS\_SIZE), IERROR

void MPI::Comm::Probe(int source, int tag, MPI::Status& status) const

void MPI::Comm::Probe(int source, int tag) const

MPI\_PROBE behaves like MPI\_IPROBE except that it is a blocking call that returns only after a matching message has been found.

The MPI implementation of MPI\_PROBE and MPI\_IPROBE needs to guarantee progress: if a call to MPI\_PROBE has been issued by a process, and a send that matches the probe has been initiated by some process, then the call to MPI\_PROBE will return, unless the message is received by another concurrent receive operation (that is executed by another thread at the probing process). Similarly, if a process busy waits with MPI\_IPROBE and

23 24

44

45

46

47

```
a matching message has been issued, then the call to \mathsf{MPI\_IPROBE} will eventually return \mathsf{flag} = \mathsf{true} unless the message is received by another concurrent receive operation.
```

**Example 3.18** Use blocking probe to wait for an incoming message.

```
CALL MPI COMM RANK(comm, rank, ierr)
           IF (rank.EQ.0) THEN
                 CALL MPI_SEND(i, 1, MPI_INTEGER, 2, 0, comm, ierr)
           ELSE IF (rank.EQ.1) THEN
                 CALL MPI SEND(x. 1, MPI REAL, 2, 0, comm, ierr)
10
           ELSE IF (rank.EQ.2) THEN
11
                D0 i=1.2
12
                   CALL MPI_PROBE(MPI_ANY_SOURCE, 0,
13
                                    comm. status. ierr)
14
                   IF (status(MPI SOURCE) .EQ. 0) THEN
15
    100
                        CALL MPI_RECV(i, 1, MPI_INTEGER, 0, 0, comm, status, ierr)
                   ELSE
17
    200
                        CALL MPI RECV(x, 1, MPI REAL, 1, 0, comm, status, ierr)
18
                   END IF
                END DO
20
            END IF
21
```

Each message is received with the right type.

**Example 3.19** A similar program to the previous example, but now it has a problem.

```
25
26
            CALL MPI COMM RANK(comm, rank, ierr)
27
            IF (rank.EQ.0) THEN
28
                 CALL MPI_SEND(i, 1, MPI_INTEGER, 2, 0, comm, ierr)
29
            ELSE IF (rank.EQ.1) THEN
30
                 CALL MPI_SEND(x, 1, MPI_REAL, 2, 0, comm, ierr)
31
            ELSE IF (rank.EQ.2) THEN
32
                D0 i=1, 2
33
                   CALL MPI_PROBE(MPI_ANY_SOURCE, 0,
34
                                    comm, status, ierr)
35
                   IF (status(MPI SOURCE) .EQ. 0) THEN
36
                         CALL MPI_RECV(i, 1, MPI_INTEGER, MPI_ANY_SOURCE,
     100
                                       0, comm, status, ierr)
                   ELSE
39
    200
                         CALL MPI RECV(x, 1, MPI REAL, MPI ANY SOURCE,
40
                                       0, comm, status, ierr)
41
                   END IF
42
                END DO
43
            END IF
```

We slightly modified example 3.18, using MPI\_ANY\_SOURCE as the source argument in the two receive calls in statements labeled 100 and 200. The program is now incorrect: the receive operation may receive a message that is distinct from the message probed by the preceding call to MPI\_PROBE.

a matching message has been issued, then the call to MPI\_IPROBE will eventually return flag = true unless the message is received by another concurrent receive operation.

**Example 3.18** Use blocking probe to wait for an incoming message.

```
CALL MPI COMM RANK(comm, rank, ierr)
            IF (rank.EQ.0) THEN
                 CALL MPI_SEND(i, 1, MPI_INTEGER, 2, 0, comm, ierr)
            ELSE IF (rank.EQ.1) THEN
                 CALL MPI SEND(x, 1, MPI REAL, 2, 0, comm, ierr)
            ELSE IF (rank.EQ.2) THEN
                DO i=1, 2
                   CALL MPI PROBE(MPI ANY SOURCE, O.
13
                                   comm. status. ierr)
                   IF (status(MPI SOURCE) .EQ. 0) THEN
15
    100
                        CALL MPI_RECV(i, 1, MPI_INTEGER, 0, 0, comm, status, ierr)
                   ELSE
17
    200
                        CALL MPI RECV(x, 1, MPI REAL, 1, 0, comm, status, ierr)
                   END IF
                END DO
            END IF
21
```

Each message is received with the right type.

**Example 3.19** A similar program to the previous example, but now it has a problem.

```
CALL MPI COMM RANK(comm, rank, ierr)
            IF (rank.EQ.0) THEN
                 CALL MPI_SEND(i, 1, MPI_INTEGER, 2, 0, comm, ierr)
            ELSE IF (rank.EQ.1) THEN
                 CALL MPI_SEND(x, 1, MPI_REAL, 2, 0, comm, ierr)
31
            ELSE IF (rank.EQ.2) THEN
               DO i=1, 2
33
                   CALL MPI_PROBE(MPI_ANY_SOURCE, 0,
34
                                   comm, status, ierr)
35
                   IF (status(MPI SOURCE) .EQ. 0) THEN
    100
                        CALL MPI_RECV(i, 1, MPI_INTEGER, MPI_ANY_SOURCE,
                                      0, comm, status, ierr)
                   ELSE
    200
                        CALL MPI_RECV(x, 1, MPI_REAL, MPI_ANY_SOURCE,
                                      0, comm, status, ierr)
41
                   END IF
42
                END DO
           END IF
44
```

We slightly modified example 3.18, using MPI\_ANY\_SOURCE as the source argument in the two receive calls in statements labeled 100 and 200. The program is now incorrect: the receive operation may receive a message that is distinct from the message probed by the preceding call to MPI\_PROBE.

3.8. PROBE AND CANCEL 67

Advice to implementors. A call to MPI\_PROBE(source, tag, comm, status) will match

the message that would have been received by a call to MPI\_RECV(..., source, tag, comm, status) executed at the same point. Suppose that this message has source s, tag t and communicator c. If the tag argument in the probe call has value MPI\_ANY\_TAG then the message probed will be the earliest pending message from source s with communicator c and any tag; in any case, the message probed will be the earliest pending message from source s with tag t and communicator c (this is the message that would have been received, so as to preserve message order). This message continues as the earliest pending message from source s with tag t and communicator c, until it is received. A receive operation subsequent to the probe that uses the same communicator as the probe and uses the tag and source values returned by the probe, must receive this message, unless it has already been received by another receive operation. (End of advice to implementors.)

A call to MPI\_CANCEL marks for cancellation a pending, nonblocking communication operation (send or receive). The cancel call is local. It returns immediately, possibly before the communication is actually canceled. It is still necessary to complete a communication that has been marked for cancellation, using a call to MPI\_REQUEST\_FREE, MPI\_WAIT or MPI\_TEST (or any of the derived operations).

If a communication is marked for cancellation, then a MPI\_WAIT call for that communication is guaranteed to return, irrespective of the activities of other processes (i.e., MPI\_WAIT behaves as a local function); similarly if MPI\_TEST is repeatedly called in a busy wait loop for a canceled communication, then MPI\_TEST will eventually be successful.

MPI\_CANCEL can be used to cancel a communication that uses a persistent request (see Section 3.9), in the same way it is used for nonpersistent requests. A successful cancellation cancels the active communication, but not the request itself. After the call to MPI\_CANCEL and the subsequent call to MPI\_WAIT or MPI\_TEST, the request becomes inactive and can be activated for a new communication.

The successful cancellation of a buffered send frees the buffer space occupied by the pending message.

Either the cancellation succeeds, or the communication succeeds, but not both. If a send is marked for cancellation, then it must be the case that either the send completes normally, in which case the message sent was received at the destination process, or that the send is successfully canceled, in which case no part of the message was received at the destination. Then, any matching receive has to be satisfied by another send. If a receive is marked for cancellation, then it must be the case that either the receive completes normally,

3.8. PROBE AND CANCEL 67

Advice to implementors. A call to MPI\_PROBE(source, tag, comm, status) will match the message that would have been received by a call to MPI\_RECV(..., source, tag, comm, status) executed at the same point. Suppose that this message has source s, tag t and communicator c. If the tag argument in the probe call has value MPI\_ANY\_TAG then the message probed will be the earliest pending message from source s with communicator c and any tag; in any case, the message probed will be the earliest pending message from source s with tag t and communicator c (this is the message that would have been received, so as to preserve message order). This message continues as the earliest pending message from source s with tag t and communicator c, until it is received. A receive operation subsequent to the probe that uses the same communicator as the probe and uses the tag and source values returned by the probe, must receive this message, unless it has already been received by another receive operation. (End of advice to implementors.)

MPI\_CANCEL(request)

IN request communication request (handle)

int MPI\_Cancel(MPI\_Request \*request)

MPI\_CANCEL(REQUEST, IERROR)
INTEGER REQUEST, IERROR

void MPI::Request::Cancel() const

A call to MPI\_CANCEL marks for cancellation a pending, nonblocking communication operation (send or receive). The cancel call is local. It returns immediately, possibly before the communication is actually canceled. It is still necessary to complete a communication that has been marked for cancellation, using a call to MPI\_REQUEST\_FREE, MPI\_WAIT or MPI\_TEST (or any of the derived operations).

If a communication is marked for cancellation, then a MPI\_WAIT call for that communication is guaranteed to return, irrespective of the activities of other processes (i.e., MPI\_WAIT behaves as a local function); similarly if MPI\_TEST is repeatedly called in a busy wait loop for a canceled communication, then MPI\_TEST will eventually be successful

MPI\_CANCEL can be used to cancel a communication that uses a persistent request (see Section 3.9), in the same way it is used for nonpersistent requests. A successful cancellation cancels the active communication, but not the request itself. After the call to MPI\_CANCEL and the subsequent call to MPI\_WAIT or MPI\_TEST, the request becomes inactive and can be activated for a new communication.

The successful cancellation of a buffered send frees the buffer space occupied by the pending message.

Either the cancellation succeeds, or the communication succeeds, but not both. If a send is marked for cancellation, then it must be the case that either the send completes normally, in which case the message sent was received at the destination process, or that the send is successfully canceled, in which case no part of the message was received at the destination. Then, any matching receive has to be satisfied by another send. If a receive is marked for cancellation, then it must be the case that either the receive completes normally.

12 13

14

15

16

17 18

22

23 24

25

26 27

28

29

30

31

32

33

34

35

39

44

or that the receive is successfully canceled, in which case no part of the receive buffer is altered. Then, any matching send has to be satisfied by another receive.

If the operation has been canceled, then information to that effect will be returned in the status argument of the operation that completes the communication.

```
MPI_TEST_CANCELLED(status, flag)

IN status status object (Status)

OUT flag (logical)

int MPI_Test_cancelled(MPI_Status *status, int *flag)

MPI_TEST_CANCELLED(STATUS, FLAG, IERROR)

LOGICAL FLAG

INTEGER STATUS(MPI_STATUS_SIZE), IERROR

bool MPI::Status::Is_cancelled() const
```

Returns flag = true if the communication associated with the status object was canceled successfully. In such a case, all other fields of status (such as count or tag) are undefined. Returns flag = false, otherwise. If a receive operation might be canceled then one should call MPI\_TEST\_CANCELLED first, to check whether the operation was canceled, before checking on the other fields of the return status.

Advice to users. Cancel can be an expensive operation that should be used only exceptionally. (End of advice to users.)

Advice to implementors. If a send operation uses an "eager" protocol (data is transferred to the receiver before a matching receive is posted), then the cancellation of this send may require communication with the intended receiver in order to free allocated buffers. On some systems this may require an interrupt to the intended receiver. Note that, while communication may be needed to implement

MPI\_CANCEL, this is still a local operation, since its completion does not depend on the code executed by other processes. If processing is required on another process, this should be transparent to the application (hence the need for an interrupt and an interrupt handler). (End of advice to implementors.)

## 3.9 Persistent Communication Requests

Often a communication with the same argument list is repeatedly executed within the inner loop of a parallel computation. In such a situation, it may be possible to optimize the communication by binding the list of communication arguments to a **persistent** communication request once and, then, repeatedly using the request to initiate and complete messages. The persistent request thus created can be thought of as a communication port or a "half-channel." It does not provide the full functionality of a conventional channel, since there is no binding of the send port to the receive port. This construct allows reduction of the overhead for communication between the process and communication controller, but not of the overhead for communication between one communication controller and another.

or that the receive is successfully canceled, in which case no part of the receive buffer is altered. Then, any matching send has to be satisfied by another receive.

If the operation has been canceled, then information to that effect will be returned in the status argument of the operation that completes the communication.

```
MPI_TEST_CANCELLED(status, flag)

Notation status status object (Status)

OUT flag (logical)

int MPI_Test_cancelled(MPI_Status *status, int *flag)

MPI_TEST_CANCELLED(STATUS, FLAG, IERROR)

LOGICAL FLAG
INTEGER STATUS(MPI_STATUS_SIZE), IERROR

bool MPI::Status::Is_cancelled() const
```

68

24

34

35

Returns  $\mathsf{flag} = \mathsf{true}$  if the communication associated with the status object was canceled successfully. In such a case, all other fields of  $\mathsf{status}$  (such as  $\mathsf{count}$  or  $\mathsf{tag}$ ) are undefined. Returns  $\mathsf{flag} = \mathsf{false}$ , otherwise. If a receive operation might be canceled then one should call MPI\_TEST\_CANCELLED first, to check whether the operation was canceled, before checking on the other fields of the return status.

Advice to users. Cancel can be an expensive operation that should be used only exceptionally. (End of advice to users.)

Advice to implementors. If a send operation uses an "eager" protocol (data is transferred to the receiver before a matching receive is posted), then the cancellation of this send may require communication with the intended receiver in order to free allocated buffers. On some systems this may require an interrupt to the intended receiver. Note that, while communication may be needed to implement

MPI\_CANCEL, this is still a local operation, since its completion does not depend on the code executed by other processes. If processing is required on another process, this should be transparent to the application (hence the need for an interrupt and an interrupt handler). (End of advice to implementors.)

## 3.9 Persistent Communication Requests

Often a communication with the same argument list is repeatedly executed within the inner loop of a parallel computation. In such a situation, it may be possible to optimize the communication by binding the list of communication arguments to a **persistent** communication request once and, then, repeatedly using the request to initiate and complete messages. The persistent request thus created can be thought of as a communication port or a "half-channel." It does not provide the full functionality of a conventional channel, since there is no binding of the send port to the receive port. This construct allows reduction of the overhead for communication between the process and communication controller, but not of the overhead for communication between one communication controller and another.

It is not necessary that messages sent with a persistent request be received by a receive operation using a persistent request, or vice versa.

69

22

23

24

45

A persistent communication request is created using one of the five following calls. These calls involve no communication.

#### MPI\_SEND\_INIT(buf, count, datatype, dest, tag, comm, request)

IN	buf	initial address of send buffer (choice)
IN	count	${\it number\ of\ elements\ sent\ (non-negative\ integer)}$
IN	datatype	type of each element (handle)
IN	dest	rank of destination (integer)
IN	tag	message tag (integer)
IN	comm	communicator (handle)
OUT	request	communication request (handle)

INTEGER REQUEST, COUNT, DATATYPE, DEST, TAG, COMM, REQUEST, IERROR

Creates a persistent communication request for a standard mode send operation, and binds to it all the arguments of a send operation.

#### MPI\_BSEND\_INIT(buf, count, datatype, dest, tag, comm, request)

buf

	<b>.</b>	initial address of solid station (enough)	
IN	count	number of elements sent (non-negative integer)	3
IN	datatype	type of each element (handle)	3
IN	dest	rank of destination (integer)	3
IN	tag	message tag (integer)	3
IN	comm	communicator (handle)	3
OUT	request	communication request (handle)	4
			4

initial address of send buffer (choice)

INTEGER REQUEST, COUNT, DATATYPE, DEST, TAG, COMM, REQUEST, IERROR

It is not necessary that messages sent with a persistent request be received by a receive operation using a persistent request, or vice versa.

A persistent communication request is created using one of the five following calls. These calls involve no communication.

#### MPI\_SEND\_INIT(buf, count, datatype, dest, tag, comm, request)

IN	buf	initial address of send buffer (choice)
IN	count	number of elements sent (non-negative integer)
IN	datatype	type of each element (handle)
IN	dest	rank of destination (integer)
IN	tag	message tag (integer)
IN	comm	communicator (handle)
OUT	request	communication request (handle)

INTEGER REQUEST, COUNT, DATATYPE, DEST, TAG, COMM, REQUEST, IERROR

Creates a persistent communication request for a standard mode send operation, and binds to it all the arguments of a send operation.

#### MPI\_BSEND\_INIT(buf, count, datatype, dest, tag, comm, request)

IN	buf	initial address of send buffer (choice)
IN	count	number of elements sent (non-negative integer)
IN	datatype	type of each element (handle)
IN	dest	rank of destination (integer)
IN	tag	message tag (integer)
IN	comm	communicator (handle)
OUT	request	communication request (handle)

INTEGER REQUEST, COUNT, DATATYPE, DEST, TAG, COMM, REQUEST, IERROR

IN

IN

IN

IN

IN

IN

OUT

10

11

12

13

14

15

16

17

18

19 20

21

22

23

24

25

26

27 28 29

30

31

32

33

34

35

36

37

39

41

42

43

44

45

46

IN

IN

IN

IN

IN

IN

OUT

```
CHAPTER 3. POINT-TO-POINT COMMUNICATION
MPI::Prequest MPI::Comm::Bsend init(const void* buf. int count. const
               MPI::Datatype& datatype, int dest, int tag) const
    Creates a persistent communication request for a buffered mode send.
MPI_SSEND_INIT(buf, count, datatype, dest, tag, comm, request)
           buf
                                       initial address of send buffer (choice)
           count
                                       number of elements sent (non-negative integer)
           datatype
                                       type of each element (handle)
           dest
                                       rank of destination (integer)
                                                                                                               12
                                       message tag (integer)
                                                                                                               13
           tag
           comm
                                       communicator (handle)
                                                                                                               15
           request
                                       communication request (handle)
                                                                                                               16
int MPI Ssend init(void* buf, int count, MPI Datatype datatype, int dest,
              int tag, MPI_Comm comm, MPI_Request *request)
MPI SSEND INIT(BUF, COUNT, DATATYPE, DEST, TAG, COMM, REQUEST, IERROR)
    <type> BUF(*)
                                                                                                               22
    INTEGER COUNT, DATATYPE, DEST, TAG, COMM, REQUEST, IERROR
                                                                                                               23
MPI::Prequest MPI::Comm::Ssend_init(const void* buf, int count, const
               MPI::Datatype& datatype, int dest, int tag) const
    Creates a persistent communication object for a synchronous mode send operation.
MPI_RSEND_INIT(buf, count, datatype, dest, tag, comm, request)
           buf
                                       initial address of send buffer (choice)
           count
                                       number of elements sent (non-negative integer)
                                                                                                               32
                                                                                                               33
           datatype
                                       type of each element (handle)
           dest
                                       rank of destination (integer)
                                                                                                               35
                                       message tag (integer)
           tag
           comm
                                       communicator (handle)
                                       communication request (handle)
           request
```

int MPI\_Rsend\_init(void\* buf, int count, MPI\_Datatype datatype, int dest,

int tag, MPI\_Comm comm, MPI\_Request \*request)

MPI RSEND INIT(BUF, COUNT, DATATYPE, DEST, TAG, COMM, REQUEST, IERROR)

MPI::Prequest MPI::Comm::Rsend\_init(const void\* buf, int count, const

MPI::Datatype& datatype, int dest, int tag) const

INTEGER COUNT, DATATYPE, DEST, TAG, COMM, REQUEST, IERROR

```
MPI_SSEND_INIT(buf, count, datatype, dest, tag, comm, request)
       IN
                buf
                                            initial address of send buffer (choice)
       IN
                count
                                            number of elements sent (non-negative integer)
       IN
                datatype
                                            type of each element (handle)
                dest
                                            rank of destination (integer)
       IN
                                            message tag (integer)
                tag
       IN
                 comm
                                            communicator (handle)
       OUT
                request
                                            communication request (handle)
     int MPI Ssend init(void* buf. int count. MPI Datatype datatype. int dest.
                    int tag, MPI_Comm comm, MPI_Request *request)
     MPI_SSEND_INIT(BUF, COUNT, DATATYPE, DEST, TAG, COMM, REQUEST, IERROR)
         <type> BUF(*)
         INTEGER COUNT, DATATYPE, DEST, TAG, COMM, REQUEST, IERROR
     MPI::Prequest MPI::Comm::Ssend_init(const void* buf, int count, const
                    MPI::Datatype& datatype, int dest, int tag) const
         Creates a persistent communication object for a synchronous mode send operation.
     MPI_RSEND_INIT(buf, count, datatype, dest, tag, comm, request)
       IN
                buf
                                            initial address of send buffer (choice)
       IN
                                            number of elements sent (non-negative integer)
                count
       IN
                datatype
                                            type of each element (handle)
       IN
                dest
                                            rank of destination (integer)
       IN
                                            message tag (integer)
                tag
       IN
                comm
                                            communicator (handle)
       OUT
                                            communication request (handle)
                request
     int MPI_Rsend_init(void* buf, int count, MPI_Datatype datatype, int dest,
                    int tag, MPI_Comm comm, MPI_Request *request)
42
     MPI_RSEND_INIT(BUF, COUNT, DATATYPE, DEST, TAG, COMM, REQUEST, IERROR)
44
         <type> BUF(*)
45
         INTEGER COUNT, DATATYPE, DEST, TAG, COMM, REQUEST, IERROR
     MPI::Prequest MPI::Comm::Rsend_init(const void* buf, int count, const
                    MPI::Datatype& datatype, int dest, int tag) const
```

MPI::Prequest MPI::Comm::Bsend init(const void\* buf. int count. const

Creates a persistent communication request for a buffered mode send.

MPI::Datatype& datatype, int dest, int tag) const

70

. . .

21

31

Creates a persistent communication object for a ready mode send operation.

MPI\_RECV\_INIT(buf, count, datatype, source, tag, comm, request)

OUT	buf	initial address of receive buffer (choice)
IN	count	number of elements received (non-negative integer)
IN	datatype	type of each element (handle)
IN	source	${\rm rank\ of\ source\ or\ MPI\_ANY\_SOURCE\ (integer)}$
IN	tag	message tag or $MPI\_ANY\_TAG$ (integer)
IN	comm	communicator (handle)
OUT	request	communication request (handle)

INTEGER COUNT, DATATYPE, SOURCE, TAG, COMM, REQUEST, IERROR

Creates a persistent communication request for a receive operation. The argument buf is marked as OUT because the user gives permission to write on the receive buffer by passing the argument to MPI\_RECV\_INIT.

A persistent communication request is inactive after it was created — no active communication is attached to the request.

A communication (send or receive) that uses a persistent request is initiated by the function  $\mathsf{MPI\_START}.$ 

#### MPI START(request)

INOUT request communication request (handle) 34

int MPI\_Start(MPI\_Request \*request)

MPI\_START(REQUEST, IERROR)

INTEGER REQUEST, IERROR

void MPI::Prequest::Start()

The argument, request, is a handle returned by one of the previous five calls. The associated request should be inactive. The request becomes active once the call is made.

If the request is for a send with ready mode, then a matching receive should be posted before the call is made. The communication buffer should not be accessed after the call, and until the operation completes.

The call is local, with similar semantics to the nonblocking communication operations described in Section 3.7. That is, a call to MPI\_START with a request created by

Creates a persistent communication object for a ready mode send operation.

## MPI\_RECV\_INIT(buf, count, datatype, source, tag, comm, request)

001	bui	ilitial address of feceive bullet (choice)
IN	count	number of elements received (non-negative integer)
IN	datatype	type of each element (handle)
IN	source	${\rm rank\ of\ source\ or\ MPI\_ANY\_SOURCE\ (integer)}$
IN	tag	message tag or $MPI\_ANY\_TAG$ (integer)
IN	comm	communicator (handle)
OUT	request	communication request (handle)

initial address of receive buffer (aboise)

INTEGER COUNT, DATATYPE, SOURCE, TAG, COMM, REQUEST, IERROR

MPI::Prequest MPI::Comm::Recv\_init(void\* buf, int count, const
MPI::Datatype& datatype, int source, int tag) const

Creates a persistent communication request for a receive operation. The argument buf is marked as OUT because the user gives permission to write on the receive buffer by passing the argument to MPI\_RECV\_INIT.

A persistent communication request is inactive after it was created — no active communication is attached to the request.

A communication (send or receive) that uses a persistent request is initiated by the function  $\mathsf{MPI\_START}$ .

#### MPI\_START(request)

OUT

INOUT request communication request (handle)

int MPI\_Start(MPI\_Request \*request)

MPI\_START(REQUEST, IERROR)

INTEGER REQUEST, IERROR

void MPI::Prequest::Start()

The argument, request, is a handle returned by one of the previous five calls. The associated request should be inactive. The request becomes active once the call is made.

If the request is for a send with ready mode, then a matching receive should be posted before the call is made. The communication buffer should not be accessed after the call, and until the operation completes.

The call is local, with similar semantics to the nonblocking communication operations described in Section 3.7. That is, a call to MPI\_START with a request created by

13

15

16 17

18

20

22

24

25

29

32 33

34 35

41 42

43

44

45

46 47 12

13

24

25

42

47

MPI\_SEND\_INIT starts a communication in the same manner as a call to MPI\_ISEND; a call to MPI\_START with a request created by MPI\_BSEND\_INIT starts a communication in the same manner as a call to MPI\_IBSEND; and so on.

```
MPI_STARTALL(count, array_of_requests)
```

```
IN count list length (non-negative integer)

INOUT array_of_requests array of requests (array of handle)

int MPI_Startall(int count, MPI_Request *array_of_requests)

MPI_STARTALL(COUNT, ARRAY_OF_REQUESTS, IERROR)

INTEGER COUNT, ARRAY_OF_REQUESTS(*), IERROR

static void MPI::Prequest::Startall(int count,
```

MPI::Prequest array\_of\_requests[])

Start all communications associated with requests in array\_of\_requests. A call to MPI\_STARTALL(count, array\_of\_requests) has the same effect as calls to MPI\_START (&array\_of\_requests[i]), executed for i=0,..., count-1, in some arbitrary order.

A communication started with a call to MPI\_START or MPI\_STARTALL is completed by a call to MPI\_WAIT, MPI\_TEST, or one of the derived functions described in Section 3.7.5. The request becomes inactive after successful completion of such call. The request is not deallocated and it can be activated anew by an MPI\_START or MPI\_STARTALL call.

A persistent request is deallocated by a call to MPI\_REQUEST\_FREE (Section 3.7.3).

The call to MPI\_REQUEST\_FREE can occur at any point in the program after the persistent request was created. However, the request will be deallocated only after it becomes inactive. Active receive requests should not be freed. Otherwise, it will not be possible to check that the receive has completed. It is preferable, in general, to free requests when they are inactive. If this rule is followed, then the functions described in this section will be invoked in a sequence of the form,

#### Create (Start Complete)\* Free

where \* indicates zero or more repetitions. If the same communication object is used in several concurrent threads, it is the user's responsibility to coordinate calls so that the correct sequence is obeyed.

A send operation initiated with MPI\_START can be matched with any receive operation and, likewise, a receive operation initiated with MPI\_START can receive messages generated by any send operation.

Advice to users. To prevent problems with the argument copying and register optimization done by Fortran compilers, please note the hints in subsections "Problems Due to Data Copying and Sequence Association," and "A Problem with Register Optimization" in Section 16.2.2 on pages 463 and 466. (End of advice to users.)

MPI\_SEND\_INIT starts a communication in the same manner as a call to MPI\_ISEND; a call to MPI\_START with a request created by MPI\_BSEND\_INIT starts a communication in the same manner as a call to MPI\_IBSEND; and so on.

```
MPI_STARTALL(count, array_of_requests)
```

```
IN count list length (non-negative integer)

INOUT array_of_requests array of requests (array of handle)

int MPI_Startall(int count, MPI_Request *array_of_requests)

MPI_STARTALL(COUNT, ARRAY_OF_REQUESTS, IERROR)
    INTEGER COUNT, ARRAY_OF_REQUESTS(*), IERROR

static void MPI::Prequest::Startall(int count,
```

MPI::Prequest array\_of\_requests[])

Start all communications associated with requests in  $array\_of\_requests$ . A call to MPI\_STARTALL(count,  $array\_of\_requests$ ) has the same effect as calls to

MPI\_START (&array\_of\_requests[i]), executed for i=0,..., count-1, in some arbitrary order. A communication started with a call to MPI\_START or MPI\_STARTALL is completed by a call to MPI\_WAIT, MPI\_TEST, or one of the derived functions described in Section 3.7.5. The request becomes inactive after successful completion of such call. The request is not deallocated and it can be activated anew by an MPI\_START or MPI\_STARTALL call.

A persistent request is deallocated by a call to MPI\_REQUEST\_FREE (Section 3.7.3).

The call to MPI\_REQUEST\_FREE can occur at any point in the program after the persistent request was created. However, the request will be deallocated only after it becomes inactive. Active receive requests should not be freed. Otherwise, it will not be possible to check that the receive has completed. It is preferable, in general, to free requests when they are inactive. If this rule is followed, then the functions described in this section will be invoked in a sequence of the form,

#### Create (Start Complete)\* Free

where \* indicates zero or more repetitions. If the same communication object is used in several concurrent threads, it is the user's responsibility to coordinate calls so that the correct sequence is obeyed.

A send operation initiated with MPI\_START can be matched with any receive operation and, likewise, a receive operation initiated with MPI\_START can receive messages generated by any send operation.

Advice to users. To prevent problems with the argument copying and register optimization done by Fortran compilers, please note the hints in subsections "Problems Due to Data Copying and Sequence Association," and "A Problem with Register Optimization" in Section 16.2.2 on pages 463 and 466. (End of advice to users.)

3.10. SEND-RECEIVE 73

#### 3.10 Send-Receive

The **send-receive** operations combine in one call the sending of a message to one destination and the receiving of another message, from another process. The two (source and destination) are possibly the same. A send-receive operation is very useful for executing a shift operation across a chain of processes. If blocking sends and receives are used for such a shift, then one needs to order the sends and receives correctly (for example, even processes send, then receive, odd processes receive first, then send) so as to prevent cyclic dependencies that may lead to deadlock. When a send-receive operation is used, the communication subsystem takes care of these issues. The send-receive operation can be used in conjunction with the functions described in Chapter 7 in order to perform shifts on various logical topologies. Also, a send-receive operation is useful for implementing remote procedure calls.

A message sent by a send-receive operation can be received by a regular receive operation or probed by a probe operation; a send-receive operation can receive a message sent by a regular send operation.

MPI\_SENDRECV(sendbuf, sendcount, sendtype, dest, sendtag, recvbuf, recvcount, recvtype, source, recvtag, comm, status)

IN	sendbuf	initial address of send buffer (choice)
IN	sendcount	number of elements in send buffer (non-negative integer) $$
IN	sendtype	type of elements in send buffer (handle)
IN	dest	rank of destination (integer)
IN	sendtag	send tag (integer)
OUT	recvbuf	initial address of receive buffer (choice)
IN	recvcount	number of elements in receive buffer (non-negative integer) $$
IN IN	recvtype	
		teger)
IN	recvtype	teger) type of elements in receive buffer (handle)
IN IN	recvtype source	teger) type of elements in receive buffer (handle) rank of source (integer)
IN IN IN	recvtype source recvtag	teger) type of elements in receive buffer (handle) rank of source (integer) receive tag (integer)

```
int MPI_Sendrecv(void *sendbuf, int sendcount, MPI_Datatype sendtype,
             int dest, int sendtag, void *recvbuf, int recvcount,
             MPI_Datatype recvtype, int source, int recvtag, MPI_Comm comm,
             MPI_Status *status)
```

```
MPI_SENDRECV(SENDBUF, SENDCOUNT, SENDTYPE, DEST, SENDTAG, RECVBUF,
             RECVCOUNT, RECVTYPE, SOURCE, RECVTAG, COMM, STATUS, IERROR)
   <type> SENDBUF(*), RECVBUF(*)
   INTEGER SENDCOUNT, SENDTYPE, DEST, SENDTAG, RECVCOUNT, RECVTYPE,
   SOURCE, RECVTAG, COMM, STATUS(MPI_STATUS_SIZE), IERROR
```

3.10. SEND-RECEIVE 73

#### 3.10 Send-Receive

16

44

45

The send-receive operations combine in one call the sending of a message to one destination and the receiving of another message, from another process. The two (source and destination) are possibly the same. A send-receive operation is very useful for executing a shift operation across a chain of processes. If blocking sends and receives are used for such a shift, then one needs to order the sends and receives correctly (for example, even processes send, then receive, odd processes receive first, then send) so as to prevent cyclic dependencies that may lead to deadlock. When a send-receive operation is used, the communication subsystem takes care of these issues. The send-receive operation can be used in conjunction with the functions described in Chapter 7 in order to perform shifts on various logical topologies. Also, a send-receive operation is useful for implementing remote procedure calls.

A message sent by a send-receive operation can be received by a regular receive operation or probed by a probe operation; a send-receive operation can receive a message sent by a regular send operation.

MPI\_SENDRECV(sendbuf, sendcount, sendtype, dest, sendtag, recvbuf, recvcount, recvtype, source, recytag, comm, status)

IN	sendbuf	initial address of send buffer (choice)
IN	sendcount	number of elements in send buffer (non-negative integer) $$
IN	sendtype	type of elements in send buffer (handle)
IN	dest	rank of destination (integer)
IN	sendtag	send tag (integer)
OUT	recvbuf	initial address of receive buffer (choice)
IN	recvcount	number of elements in receive buffer (non-negative integer) $$
IN	recvtype	type of elements in receive buffer (handle)
IN	source	rank of source (integer)
IN	recvtag	receive tag (integer)
IN	comm	communicator (handle)
OUT	status	status object (Status)

int MPI\_Sendrecv(void \*sendbuf, int sendcount, MPI\_Datatype sendtype, int dest, int sendtag, void \*recvbuf, int recvcount, MPI\_Datatype recvtype, int source, int recvtag, MPI\_Comm comm, MPI\_Status \*status)

MPI\_SENDRECV(SENDBUF, SENDCOUNT, SENDTYPE, DEST, SENDTAG, RECVBUF, RECVCOUNT, RECVTYPE, SOURCE, RECVTAG, COMM, STATUS, IERROR) <type> SENDBUF(\*), RECVBUF(\*) INTEGER SENDCOUNT, SENDTYPE, DEST, SENDTAG, RECVCOUNT, RECVTYPE,

SOURCE, RECVTAG, COMM, STATUS(MPI\_STATUS\_SIZE), IERROR

37 38

```
void MPI::Comm::Sendrecv(const void *sendbuf.int sendcount.const
                    MPI::Datatype& sendtype, int dest, int sendtag, void *recvbuf,
                   int recycount, const MPI::Datatype& recytype, int source,
                   int recytag, MPI::Status& status) const
     void MPI::Comm::Sendrecv(const void *sendbuf. int sendcount. const
                    MPI::Datatype& sendtype, int dest, int sendtag, void *recvbuf,
                   int recvcount, const MPI::Datatype& recvtype, int source,
                   int recvtag) const
10
         Execute a blocking send and receive operation. Both send and receive use the same
11
     communicator, but possibly different tags. The send buffer and receive buffers must be
12
     disjoint, and may have different lengths and datatypes.
13
         The semantics of a send-receive operation is what would be obtained if the caller forked
     two concurrent threads, one to execute the send, and one to execute the receive, followed
15
     by a join of these two threads.
16
17
     MPI_SENDRECV_REPLACE(buf, count, datatype, dest, sendtag, source, recytag, comm, sta-
18
     tus)
19
20
       INOUT
                buf
                                           initial address of send and receive buffer (choice)
                                           number of elements in send and receive buffer (non-
       IN
                count
22
                                           negative integer)
23
                                           type of elements in send and receive buffer (handle)
       IN
                datatype
24
       IN
                dest
                                           rank of destination (integer)
25
26
       IN
                sendtag
                                            send message tag (integer)
27
       IN
                                           rank of source (integer)
                source
28
       IN
                                           receive message tag (integer)
                recvtag
29
30
       IN
                                           communicator (handle)
                comm
31
       OUT
                status
                                           status object (Status)
32
33
     int MPI_Sendrecv_replace(void* buf, int count, MPI_Datatype datatype,
34
                   int dest, int sendtag, int source, int recvtag, MPI_Comm comm.
35
                   MPI Status *status)
36
     MPI_SENDRECV_REPLACE(BUF, COUNT, DATATYPE, DEST, SENDTAG, SOURCE, RECVTAG,
                    COMM, STATUS, IERROR)
39
         <type> BUF(*)
40
         INTEGER COUNT, DATATYPE, DEST, SENDTAG, SOURCE, RECVTAG, COMM,
41
         STATUS(MPI_STATUS_SIZE), IERROR
42
     void MPI::Comm::Sendrecv_replace(void* buf, int count, const
                    MPI::Datatype& datatype, int dest, int sendtag, int source,
44
                   int recytag, MPI::Status& status) const
45
46
     void MPI::Comm::Sendrecv_replace(void* buf, int count, const
47
                   MPI::Datatype& datatype, int dest, int sendtag, int source,
```

int recvtag) const

```
74
                                    CHAPTER 3. POINT-TO-POINT COMMUNICATION
     void MPI::Comm::Sendrecv(const void *sendbuf.int sendcount.const
                    MPI::Datatype& sendtype, int dest, int sendtag, void *recvbuf,
                    int recvcount, const MPI::Datatype& recvtype, int source,
                    int recytag. MPI::Status& status) const
     void MPI::Comm::Sendrecv(const void *sendbuf. int sendcount. const
                    MPI::Datatype& sendtype, int dest, int sendtag, void *recvbuf,
                    int recvcount, const MPI::Datatype& recvtype, int source,
                    int recvtag) const
         Execute a blocking send and receive operation. Both send and receive use the same
     communicator, but possibly different tags. The send buffer and receive buffers must be
     disjoint, and may have different lengths and datatypes.
         The semantics of a send-receive operation is what would be obtained if the caller forked
     two concurrent threads, one to execute the send, and one to execute the receive, followed
     by a join of these two threads.
     MPI_SENDRECV_REPLACE(buf, count, datatype, dest, sendtag, source, recvtag, comm, sta-
     tus)
20
       INOUT
                buf
                                            initial address of send and receive buffer (choice)
       IN
                                            number of elements in send and receive buffer (non-
                 count
22
                                            negative integer)
23
       IN
                                            type of elements in send and receive buffer (handle)
                datatype
24
       IN
                dest
                                            rank of destination (integer)
       IN
                sendtag
                                            send message tag (integer)
       IN
                                            rank of source (integer)
                source
       IN
                                            receive message tag (integer)
                 recvtag
       INI
                                            communicator (handle)
                 comm
```

```
OUT
               status
                                        status object (Status)
    int MPI_Sendrecv_replace(void* buf, int count, MPI_Datatype datatype,
                  int dest, int sendtag, int source, int recvtag, MPI_Comm comm.
                  MPI Status *status)
    MPI_SENDRECV_REPLACE(BUF, COUNT, DATATYPE, DEST, SENDTAG, SOURCE, RECVTAG,
                  COMM, STATUS, IERROR)
         <type> BUF(*)
        INTEGER COUNT, DATATYPE, DEST, SENDTAG, SOURCE, RECVTAG, COMM,
        STATUS(MPI_STATUS_SIZE), IERROR
    void MPI::Comm::Sendrecv_replace(void* buf, int count, const
                  MPI::Datatype& datatype, int dest, int sendtag, int source,
44
                  int recvtag, MPI::Status& status) const
    void MPI::Comm::Sendrecv_replace(void* buf, int count, const
47
                  MPI::Datatype& datatype, int dest, int sendtag, int source,
                  int recvtag) const
```

3.11. NULL PROCESSES

Execute a blocking send and receive. The same buffer is used both for the send and for the receive, so that the message sent is replaced by the message received.

Advice to implementors. Additional intermediate buffering is needed for the "replace" variant. (End of advice to implementors.)

75

#### 3.11 Null Processes

In many instances, it is convenient to specify a "dummy" source or destination for communication. This simplifies the code that is needed for dealing with boundaries, for example, in the case of a non-circular shift done with calls to send-receive.

The special value MPI\_PROC\_NULL can be used instead of a rank wherever a source or a destination argument is required in a call. A communication with process MPI\_PROC\_NULL has no effect. A send to MPI\_PROC\_NULL succeeds and returns as soon as possible. A receive from MPI\_PROC\_NULL succeeds and returns as soon as possible with no modifications to the receive buffer. When a receive with source = MPI\_PROC\_NULL is executed then the status object returns source = MPI\_PROC\_NULL, tag = MPI\_ANY\_TAG and count = 0.

3.11. NULL PROCESSES 75

Execute a blocking send and receive. The same buffer is used both for the send and for the receive, so that the message sent is replaced by the message received.

Advice to implementors. Additional intermediate buffering is needed for the "replace" variant. (End of advice to implementors.)

#### 3.11 Null Processes

In many instances, it is convenient to specify a "dummy" source or destination for communication. This simplifies the code that is needed for dealing with boundaries, for example, in the case of a non-circular shift done with calls to send-receive.

The special value MPI\_PROC\_NULL can be used instead of a rank wherever a source or a destination argument is required in a call. A communication with process MPI\_PROC\_NULL has no effect. A send to MPI\_PROC\_NULL succeeds and returns as soon as possible. A receive from MPI\_PROC\_NULL succeeds and returns as soon as possible with no modifications to the receive buffer. When a receive with source = MPI\_PROC\_NULL is executed then the status object returns source = MPI\_PROC\_NULL, tag = MPI\_ANY\_TAG and count = 0.

## Chapter 4

# **Datatypes**

Basic datatypes were introduced in Section 3.2.2 Message Data on page 27 and in Section 3.3 Data Type Matching and Data Conversion on page 34. In this chapter, this model is extended to describe any data layout. We consider general datatypes that allow one to transfer efficiently heterogeneous and noncontiguous data. We conclude with the description of calls for explicit packing and unpacking of messages.

## 4.1 Derived Datatypes

Up to here, all point to point communication have involved only buffers containing a sequence of identical basic datatypes. This is too constraining on two accounts. One often wants to pass messages that contain values with different datatypes (e.g., an integer count, followed by a sequence of real numbers); and one often wants to send noncontiguous data (e.g., a sub-block of a matrix). One solution is to pack noncontiguous data into a contiguous buffer at the sender site and unpack it at the receiver site. This has the disadvantage of requiring additional memory-to-memory copy operations at both sites, even when the communication subsystem has scatter-gather capabilities. Instead, MPI provides mechanisms to specify more general, mixed, and noncontiguous communication buffers. It is up to the implementation to decide whether data should be first packed in a contiguous buffer before being transmitted, or whether it can be collected directly from where it resides.

The general mechanisms provided here allow one to transfer directly, without copying, objects of various shape and size. It is not assumed that the MPI library is cognizant of the objects declared in the host language. Thus, if one wants to transfer a structure, or an array section, it will be necessary to provide in MPI a definition of a communication buffer that mimics the definition of the structure or array section in question. These facilities can be used by library designers to define communication functions that can transfer objects defined in the host language — by decoding their definitions as available in a symbol table or a dope vector. Such higher-level communication functions are not part of MPI.

More general communication buffers are specified by replacing the basic datatypes that have been used so far with derived datatypes that are constructed from basic datatypes using the constructors described in this section. These methods of constructing derived datatypes can be applied recursively.

A general datatype is an opaque object that specifies two things:

• A sequence of basic datatypes

## Chapter 4

# **Datatypes**

11

Basic datatypes were introduced in Section 3.2.2 Message Data on page 27 and in Section 3.3 Data Type Matching and Data Conversion on page 34. In this chapter, this model is extended to describe any data layout. We consider general datatypes that allow one to transfer efficiently heterogeneous and noncontiguous data. We conclude with the description of calls for explicit packing and unpacking of messages.

## 4.1 Derived Datatypes

Up to here, all point to point communication have involved only buffers containing a sequence of identical basic datatypes. This is too constraining on two accounts. One often wants to pass messages that contain values with different datatypes (e.g., an integer count, followed by a sequence of real numbers); and one often wants to send noncontiguous data (e.g., a sub-block of a matrix). One solution is to pack noncontiguous data into a contiguous buffer at the sender site and unpack it at the receiver site. This has the disadvantage of requiring additional memory-to-memory copy operations at both sites, even when the communication subsystem has scatter-gather capabilities. Instead, MPI provides mechanisms to specify more general, mixed, and noncontiguous communication buffers. It is up to the implementation to decide whether data should be first packed in a contiguous buffer before being transmitted, or whether it can be collected directly from where it resides.

The general mechanisms provided here allow one to transfer directly, without copying, objects of various shape and size. It is not assumed that the MPI library is cognizant of the objects declared in the host language. Thus, if one wants to transfer a structure, or an array section, it will be necessary to provide in MPI a definition of a communication buffer that mimics the definition of the structure or array section in question. These facilities can be used by library designers to define communication functions that can transfer objects defined in the host language — by decoding their definitions as available in a symbol table or a dope vector. Such higher-level communication functions are not part of MPI.

More general communication buffers are specified by replacing the basic datatypes that have been used so far with derived datatypes that are constructed from basic datatypes using the constructors described in this section. These methods of constructing derived datatypes can be applied recursively.

A general datatype is an opaque object that specifies two things:

• A sequence of basic datatypes

78 CHAPTER 4. DATATYPES

• A sequence of integer (byte) displacements

The displacements are not required to be positive, distinct, or in increasing order. Therefore, the order of items need not coincide with their order in store, and an item may appear more than once. We call such a pair of sequences (or sequence of pairs) a **type** map. The sequence of basic datatypes (displacements ignored) is the **type signature** of the datatype.

Let

12

13

22

24

25

29

33

35

36

39 40

41

42 43

44

```
Typemap = \{(type_0, disp_0), ..., (type_{n-1}, disp_{n-1})\}.
```

be such a type map, where  $type_i$  are basic types, and  $disp_i$  are displacements. Let

$$Typesig = \{type_0, ..., type_{n-1}\}$$

be the associated type signature. This type map, together with a base address buf, specifies a communication buffer: the communication buffer that consists of n entries, where the i-th entry is at address  $buf + disp_i$  and has type  $type_i$ . A message assembled from such a communication buffer will consist of n values, of the types defined by Typesig.

Most datatype constructors have replication count or block length arguments. Allowed values are nonnegative integers. If the value is zero, no elements are generated in the type map and there is no effect on datatype bounds or extent.

We can use a handle to a general datatype as an argument in a send or receive operation, instead of a basic datatype argument. The operation MPI\_SEND(buf, 1, datatype,...) will use the send buffer defined by the base address buf and the general datatype associated with datatype; it will generate a message with the type signature determined by the datatype argument. MPI\_RECV(buf, 1, datatype,...) will use the receive buffer defined by the base address buf and the general datatype associated with datatype.

General datatypes can be used in all send and receive operations. We discuss, in Section 4.1.11, the case where the second argument count has value > 1.

The basic datatypes presented in Section 3.2.2 are particular cases of a general datatype, and are predefined. Thus,  $\mathsf{MPI\_INT}$  is a predefined handle to a datatype with type map  $\{(\mathsf{int},0)\}$ , with one entry of type int and displacement zero. The other basic datatypes are similar.

The **extent** of a datatype is defined to be the span from the first byte to the last byte occupied by entries in this datatype, rounded up to satisfy alignment requirements. That is, if

 $Typemap = \{(type_0, disp_0), ..., (type_{n-1}, disp_{n-1})\},\$ 

then

$$lb(Typemap) = \min_{j} disp_{j},$$

$$ub(Typemap) = \max_{j} (disp_{j} + sizeof(type_{j})) + \epsilon, \text{ and}$$

$$extent(Typemap) = ub(Typemap) - lb(Typemap). \tag{4.1}$$

If  $type_i$  requires alignment to a byte address that is a multiple of  $k_i$ , then  $\epsilon$  is the least nonnegative increment needed to round extent(Typemap) to the next multiple of  $\max_i k_i$ . The complete definition of **extent** is given on page 96.

78 CHAPTER 4. DATATYPES

• A sequence of integer (byte) displacements

The displacements are not required to be positive, distinct, or in increasing order. Therefore, the order of items need not coincide with their order in store, and an item may appear more than once. We call such a pair of sequences (or sequence of pairs) a **type** map. The sequence of basic datatypes (displacements ignored) is the **type signature** of the datatype.

Let

$$Typemap = \{(type_0, disp_0), ..., (type_{n-1}, disp_{n-1})\}$$

be such a type map, where  $type_i$  are basic types, and  $disp_i$  are displacements. Let

$$Typesig = \{type_0, ..., type_{n-1}\}$$

be the associated type signature. This type map, together with a base address buf, specifies a communication buffer: the communication buffer that consists of n entries, where the i-th entry is at address  $buf + disp_i$  and has type  $type_i$ . A message assembled from such a communication buffer will consist of n values, of the types defined by Typesiq.

Most datatype constructors have replication count or block length arguments. Allowed values are nonnegative integers. If the value is zero, no elements are generated in the type map and there is no effect on datatype bounds or extent.

We can use a handle to a general datatype as an argument in a send or receive operation, instead of a basic datatype argument. The operation MPI\_SEND(buf, 1, datatype,...) will use the send buffer defined by the base address buf and the general datatype associated with datatype; it will generate a message with the type signature determined by the datatype argument. MPI\_RECV(buf, 1, datatype,...) will use the receive buffer defined by the base address buf and the general datatype associated with datatype.

General datatypes can be used in all send and receive operations. We discuss, in Section 4.1.11, the case where the second argument count has value > 1.

The basic datatypes presented in Section 3.2.2 are particular cases of a general datatype, and are predefined. Thus,  $\mathsf{MPI\_INT}$  is a predefined handle to a datatype with type map  $\{(\mathsf{int},0)\}$ , with one entry of type int and displacement zero. The other basic datatypes are similar.

The **extent** of a datatype is defined to be the span from the first byte to the last byte occupied by entries in this datatype, rounded up to satisfy alignment requirements. That is, if

$$Typemap = \{(type_0, disp_0), ..., (type_{n-1}, disp_{n-1})\}.$$

then

35

41

$$\begin{array}{lll} lb(Typemap) & = & \displaystyle \min_{j} disp_{j}, \\ ub(Typemap) & = & \displaystyle \max_{j} (disp_{j} + sizeof(type_{j})) + \epsilon, \text{ and} \\ extent(Typemap) & = & ub(Typemap) - lb(Typemap). \end{array} \tag{4.1}$$

If  $type_i$  requires alignment to a byte address that is a multiple of  $k_i$ , then  $\epsilon$  is the least nonnegative increment needed to round extent(Typemap) to the next multiple of  $\max_i k_i$ . The complete definition of **extent** is given on page 96.

4.1. DERIVED DATATYPES

79

11

21 22

**Example 4.1** Assume that  $Type = \{(double, 0), (char, 8)\}$  (a double at displacement zero, followed by a char at displacement eight). Assume, furthermore, that doubles have to be strictly aligned at addresses that are multiples of eight. Then, the extent of this datatype is 16 (9 rounded to the next multiple of 8). A datatype that consists of a character immediately followed by a double will also have an extent of 16.

Rationale. The definition of extent is motivated by the assumption that the amount of padding added at the end of each structure in an array of structures is the least needed to fulfill alignment constraints. More explicit control of the extent is provided in Section 4.1.6. Such explicit control is needed in cases where the assumption does not hold, for example, where union types are used. (End of rationale.)

## 4.1.1 Type Constructors with Explicit Addresses

In Fortran, the functions MPI\_TYPE\_CREATE\_HVECTOR, MPI\_TYPE\_CREATE\_HINDEXED, MPI\_TYPE\_CREATE\_STRUCT, and MPI\_GET\_ADDRESS accept arguments of type INTEGER(KIND=MPI\_ADDRESS\_KIND), wherever arguments of type MPI\_Aint and MPI::Aint are used in C and C++. On Fortran 77 systems that do not support the Fortran 90 KIND notation, and where addresses are 64 bits whereas default INTEGERs are 32 bits, these arguments will be of type INTEGER\*8.

#### 4.1.2 Datatype Constructors

Contiguous The simplest datatype constructor is MPI\_TYPE\_CONTIGUOUS which allows replication of a datatype into contiguous locations.

#### MPI\_TYPE\_CONTIGUOUS(count, oldtype, newtype)

IN	count	replication count (nonnegative integer)
IN	oldtype	old datatype (handle)
OUT	newtype	new datatype (handle)

MPI\_TYPE\_CONTIGUOUS(COUNT, OLDTYPE, NEWTYPE, IERROR)
INTEGER COUNT, OLDTYPE, NEWTYPE, IERROR

MPI::Datatype MPI::Datatype::Create\_contiguous(int count) const

newtype is the datatype obtained by concatenating count copies of oldtype. Concatenation is defined using *extent* as the size of the concatenated copies.

**Example 4.2** Let oldtype have type map  $\{(double, 0), (char, 8)\}$ , with extent 16, and let count = 3. The type map of the datatype returned by newtype is

```
\{(double, 0), (char, 8), (double, 16), (char, 24), (double, 32), (char, 40)\};
```

i.e., alternating double and char elements, with displacements 0, 8, 16, 24, 32, 40.

4.1. DERIVED DATATYPES 79

**Example 4.1** Assume that  $Type = \{(double, 0), (char, 8)\}$  (a double at displacement zero, followed by a char at displacement eight). Assume, furthermore, that doubles have to be strictly aligned at addresses that are multiples of eight. Then, the extent of this datatype is 16 (9 rounded to the next multiple of 8). A datatype that consists of a character immediately followed by a double will also have an extent of 16.

Rationale. The definition of extent is motivated by the assumption that the amount of padding added at the end of each structure in an array of structures is the least needed to fulfill alignment constraints. More explicit control of the extent is provided in Section 4.1.6. Such explicit control is needed in cases where the assumption does not hold, for example, where union types are used. (End of rationale.)

13

22

#### 4.1.1 Type Constructors with Explicit Addresses

In Fortran, the functions MPI\_TYPE\_CREATE\_HVECTOR, MPI\_TYPE\_CREATE\_HINDEXED, MPI\_TYPE\_CREATE\_STRUCT, and MPI\_GET\_ADDRESS accept arguments of type INTEGER(KIND=MPI\_ADDRESS\_KIND), wherever arguments of type MPI\_Aint and MPI::Aint are used in C and C++. On Fortran 77 systems that do not support the Fortran 90 KIND notation, and where addresses are 64 bits whereas default INTEGERs are 32 bits, these arguments will be of type INTEGER\*8.

#### 4.1.2 Datatype Constructors

Contiguous The simplest datatype constructor is MPI\_TYPE\_CONTIGUOUS which allows replication of a datatype into contiguous locations.

#### MPI\_TYPE\_CONTIGUOUS(count, oldtype, newtype)

IN	count	replication count (nonnegative integer)
IN	oldtype	old datatype (handle)
OUT	newtype	new datatype (handle)

MPI\_TYPE\_CONTIGUOUS(COUNT, OLDTYPE, NEWTYPE, IERROR)
INTEGER COUNT, OLDTYPE, NEWTYPE, IERROR

MPI::Datatype MPI::Datatype::Create\_contiguous(int count) const

newtype is the datatype obtained by concatenating count copies of oldtype. Concatenation is defined using *extent* as the size of the concatenated copies.

**Example 4.2** Let oldtype have type map  $\{(double, 0), (char, 8)\}$ , with extent 16, and let count = 3. The type map of the datatype returned by newtype is

```
\{(double, 0), (char, 8), (double, 16), (char, 24), (double, 32), (char, 40)\};
```

i.e., alternating double and char elements, with displacements 0, 8, 16, 24, 32, 40.

80 CHAPTER 4. DATATYPES

```
In general, assume that the type map of {\sf oldtype} is
```

```
\{(type_0, disp_0), ..., (type_{n-1}, disp_{n-1})\},\
```

with extent ex. Then newtype has a type map with count  $\cdot$  n entries defined by:

```
\{(type_0, disp_0), ..., (type_{n-1}, disp_{n-1}), (type_0, disp_0 + ex), ..., (type_{n-1}, disp_{n-1} + ex), ..., (type_{n-1}, disp_{n-1} + ex), ..., (type_{n-1}, disp_{n-1}), (type_{n-1}, disp_{n-1
```

```
..., (type_0, disp_0 + ex \cdot (count - 1)), ..., (type_{n-1}, disp_{n-1} + ex \cdot (count - 1)).
```

Vector The function MPI\_TYPE\_VECTOR is a more general constructor that allows replication of a datatype into locations that consist of equally spaced blocks. Each block is obtained by concatenating the same number of copies of the old datatype. The spacing between blocks is a multiple of the extent of the old datatype.

### MPI\_TYPE\_VECTOR( count, blocklength, stride, oldtype, newtype)

IN	count	number of blocks (nonnegative integer)
IN	blocklength	number of elements in each block (nonnegative integer) $$
IN	stride	number of elements between start of each block (integer) $$
IN	oldtype	old datatype (handle)
OUT	newtype	new datatype (handle)

MPI\_TYPE\_VECTOR(COUNT, BLOCKLENGTH, STRIDE, OLDTYPE, NEWTYPE, IERROR)
INTEGER COUNT, BLOCKLENGTH, STRIDE, OLDTYPE, NEWTYPE, IERROR

**Example 4.3** Assume, again, that oldtype has type map {(double, 0), (char, 8)}, with extent 16. A call to MPI\_TYPE\_VECTOR( 2, 3, 4, oldtype, newtype) will create the datatype with type map,

```
\{(double, 0), (char, 8), (double, 16), (char, 24), (double, 32), (char, 40), (double, 64), (char, 72), (double, 80), (char, 88), (double, 96), (char, 104)\}.
```

That is, two blocks with three copies each of the old type, with a stride of 4 elements  $(4 \cdot 16)$  bytes) between the blocks.

80 CHAPTER 4. DATATYPES

Vector The function MPI\_TYPE\_VECTOR is a more general constructor that allows replication of a datatype into locations that consist of equally spaced blocks. Each block is obtained by concatenating the same number of copies of the old datatype. The spacing between blocks is a multiple of the extent of the old datatype.

MPI\_TYPE\_VECTOR( count, blocklength, stride, oldtype, newtype)

IN	count	number of blocks (nonnegative integer)
IN	blocklength	number of elements in each block (nonnegative integer) $$
IN	stride	number of elements between start of each block (integer) $$
IN	oldtype	old datatype (handle)
OUT	newtype	new datatype (handle)

MPI\_TYPE\_VECTOR(COUNT, BLOCKLENGTH, STRIDE, OLDTYPE, NEWTYPE, IERROR)
INTEGER COUNT, BLOCKLENGTH, STRIDE, OLDTYPE, NEWTYPE, IERROR

**Example 4.3** Assume, again, that oldtype has type map {(double, 0), (char, 8)}, with extent 16. A call to MPI\_TYPE\_VECTOR( 2, 3, 4, oldtype, newtype) will create the datatype with type map,

```
\{(double, 0), (char, 8), (double, 16), (char, 24), (double, 32), (char, 40), (double, 64), (char, 72), (double, 80), (char, 88), (double, 96), (char, 104)\}.
```

That is, two blocks with three copies each of the old type, with a stride of 4 elements  $(4 \cdot 16)$  bytes) between the blocks.

32

32 33

Example 4.4 A call to MPI\_TYPE\_VECTOR(3, 1, -2, oldtype, newtype) will create the datatype,

```
\{(double, 0), (char, 8), (double, -32), (char, -24), (double, -64), (char, -56)\}.
```

In general, assume that oldtype has type map,

$$\{(type_0, disp_0), ..., (type_{n-1}, disp_{n-1})\},\$$

with extent ex. Let bl be the blocklength. The newly created datatype has a type map with count  $\cdot$  bl  $\cdot$  n entries:

```
\{(type_0, disp_0), ..., (type_{n-1}, disp_{n-1}),
(type_0, disp_0 + ex), ..., (type_{n-1}, disp_{n-1} + ex), ...,
(type_0, disp_0 + (bl - 1) \cdot ex), ..., (type_{n-1}, disp_{n-1} + (bl - 1) \cdot ex),
(type_0, disp_0 + stride \cdot ex), ..., (type_{n-1}, disp_{n-1} + stride \cdot ex), ...,
(type_0, disp_0 + (stride + bl - 1) \cdot ex), ..., (type_{n-1}, disp_{n-1} + (stride + bl - 1) \cdot ex), ...,
(type_0, disp_0 + stride \cdot (count - 1) \cdot ex), ...,
(type_{n-1}, disp_{n-1} + stride \cdot (count - 1) \cdot ex), ...,
(type_0, disp_0 + (stride \cdot (count - 1) + bl - 1) \cdot ex), ...,
(type_{n-1}, disp_{n-1} + (stride \cdot (count - 1) + bl - 1) \cdot ex)
```

A call to MPI\_TYPE\_CONTIGUOUS(count, oldtype, newtype) is equivalent to a call to MPI\_TYPE\_VECTOR(count, 1, 1, oldtype, newtype), or to a call to MPI\_TYPE\_VECTOR(1, count, n, oldtype, newtype), n arbitrary.

Hyector The function MPI TYPE CREATE HYECTOR is identical to MPI TYPE VECTOR, except that stride is given in bytes, rather than in elements. The use for both types of vector constructors is illustrated in Section 4.1.14. (H stands for "heterogeneous").

#### MPI\_TYPE\_CREATE\_HVECTOR( count, blocklength, stride, oldtype, newtype)

IN	count	number of blocks (nonnegative integer)
IN	blocklength	number of elements in each block (nonnegative integer) $$
IN	stride	number of bytes between start of each block (integer)
IN	oldtype	old datatype (handle)
OUT	newtype	new datatype (handle)

4.1. DERIVED DATATYPES

Example 4.4 A call to MPI\_TYPE\_VECTOR(3, 1, -2, oldtype, newtype) will create the datatype,

```
\{(double, 0), (char, 8), (double, -32), (char, -24), (double, -64), (char, -56)\}.
```

In general, assume that oldtype has type map,

$$\{(type_0, disp_0), ..., (type_{n-1}, disp_{n-1})\},\$$

with extent ex. Let bl be the blocklength. The newly created datatype has a type map with count  $\cdot$  bl  $\cdot$  n entries:

```
\{(type_0, disp_0), ..., (type_{n-1}, disp_{n-1}),
(type_0, disp_0 + ex), ..., (type_{n-1}, disp_{n-1} + ex), ...,
(type_0, disp_0 + (bl - 1) \cdot ex), ..., (type_{n-1}, disp_{n-1} + (bl - 1) \cdot ex),
(type_0, disp_0 + stride \cdot ex), ..., (type_{n-1}, disp_{n-1} + stride \cdot ex), ...,
(type_0, disp_0 + (stride + bl - 1) \cdot ex), ..., (type_{n-1}, disp_{n-1} + (stride + bl - 1) \cdot ex), ...,
(type_0, disp_0 + stride \cdot (count - 1) \cdot ex), ...,
(type_{n-1}, disp_{n-1} + stride \cdot (count - 1) \cdot ex), ...,
(type_0, disp_0 + (stride \cdot (count - 1) + bl - 1) \cdot ex), ...,
(type_{n-1}, disp_{n-1} + (stride \cdot (count - 1) + bl - 1) \cdot ex)
```

A call to MPI\_TYPE\_CONTIGUOUS(count, oldtype, newtype) is equivalent to a call to MPI\_TYPE\_VECTOR(count, 1, 1, oldtype, newtype), or to a call to MPI\_TYPE\_VECTOR(1, count, n, oldtype, newtype), n arbitrary.

Hyector The function MPI TYPE CREATE HYECTOR is identical to MPI TYPE VECTOR, except that stride is given in bytes, rather than in elements. The use for both types of vector constructors is illustrated in Section 4.1.14. (H stands for "heterogeneous").

#### MPI\_TYPE\_CREATE\_HVECTOR( count, blocklength, stride, oldtype, newtype)

IN	count	number of blocks (nonnegative integer)
IN	blocklength	number of elements in each block (nonnegative integer)
IN	stride	number of bytes between start of each block (integer)
IN	oldtype	old datatype (handle)
OUT	newtype	new datatype (handle)

82 CHAPTER 4. DATATYPES

```
int MPI_Type_create_hvector(int count, int blocklength, MPI_Aint stride,
                  MPI_Datatype oldtype, MPI_Datatype *newtype)
    MPI TYPE CREATE HVECTOR(COUNT, BLOCKLENGTH, STRIDE, OLDTYPE, NEWTYPE,
                  IERROR)
        INTEGER COUNT, BLOCKLENGTH, OLDTYPE, NEWTYPE, IERROR
        INTEGER(KIND=MPI_ADDRESS_KIND) STRIDE
    MPI::Datatype MPI::Datatype::Create_hvector(int count, int blocklength,
                  MPI::Aint stride) const
        This function replaces MPI_TYPE_HVECTOR, whose use is deprecated. See also Chap-
    ter 15.
12
13
14
        Assume that oldtype has type map,
```

$$\{(type_0, disp_0), ..., (type_{n-1}, disp_{n-1})\},\$$

10

11

15

16

17

20

21 22

23

24 25

26 27

28 29

30 31

32 33

34 35

36 37 39

40

41

42

44

47

with extent ex. Let bl be the blocklength. The newly created datatype has a type map with count  $\cdot$  bl  $\cdot$  n entries:

```
\{(type_0, disp_0), ..., (type_{n-1}, disp_{n-1}),
(type_0, disp_0 + ex), ..., (type_{n-1}, disp_{n-1} + ex), ...,
(type_0, disp_0 + (bl - 1) \cdot ex), ..., (type_{n-1}, disp_{n-1} + (bl - 1) \cdot ex),
(type_0, disp_0 + stride), ..., (type_{n-1}, disp_{n-1} + stride), ...,
(type_0, disp_0 + stride + (bl - 1) \cdot ex), ...,
(type_{n-1}, disp_{n-1} + stride + (bl - 1) \cdot ex), \dots,
(type_0, disp_0 + stride \cdot (count - 1)), ..., (type_{n-1}, disp_{n-1} + stride \cdot (count - 1)), ...,
(type_0, disp_0 + stride \cdot (count - 1) + (bl - 1) \cdot ex), \dots
(type_{n-1}, disp_{n-1} + stride \cdot (count - 1) + (bl - 1) \cdot ex).
```

Indexed The function MPI\_TYPE\_INDEXED allows replication of an old datatype into a sequence of blocks (each block is a concatenation of the old datatype), where each block can contain a different number of copies and have a different displacement. All block displacements are multiples of the old type extent.

82 CHAPTER 4. DATATYPES

```
int MPI_Type_create_hvector(int count, int blocklength, MPI_Aint stride,
                        MPI_Datatype oldtype, MPI_Datatype *newtype)
      MPI TYPE CREATE HVECTOR(COUNT, BLOCKLENGTH, STRIDE, OLDTYPE, NEWTYPE,
                        IERROR)
           INTEGER COUNT, BLOCKLENGTH, OLDTYPE, NEWTYPE, IERROR
           INTEGER(KIND=MPI_ADDRESS_KIND) STRIDE
      MPI::Datatype MPI::Datatype::Create_hvector(int count, int blocklength,
                        MPI::Aint stride) const
           This function replaces MPI_TYPE_HVECTOR, whose use is deprecated. See also Chap-
      ter 15.
12
13
14
           Assume that oldtype has type map,
15
            \{(type_0, disp_0), ..., (type_{n-1}, disp_{n-1})\},\
16
      with extent ex. Let bl be the blocklength. The newly created datatype has a type map with
      count \cdot bl \cdot n entries:
             \{(type_0, disp_0), ..., (type_{n-1}, disp_{n-1}),
22
            (type_0, disp_0 + ex), ..., (type_{n-1}, disp_{n-1} + ex), ...,
            (type_0, disp_0 + (\mathsf{bl} - 1) \cdot ex), ..., (type_{n-1}, disp_{n-1} + (\mathsf{bl} - 1) \cdot ex),
            (type_0, disp_0 + stride), ..., (type_{n-1}, disp_{n-1} + stride), ...,
            (type_0, disp_0 + stride + (bl - 1) \cdot ex), ...,
            (type_{n-1}, disp_{n-1} + stride + (bl - 1) \cdot ex), \dots,
             (type_0, disp_0 + stride \cdot (count - 1)), ..., (type_{n-1}, disp_{n-1} + stride \cdot (count - 1)), ...,
            (type_0, disp_0 + stride \cdot (count - 1) + (bl - 1) \cdot ex), ...,
            (type_{n-1}, disp_{n-1} + stride \cdot (count - 1) + (bl - 1) \cdot ex).
```

Indexed The function MPI\_TYPE\_INDEXED allows replication of an old datatype into a sequence of blocks (each block is a concatenation of the old datatype), where each block can contain a different number of copies and have a different displacement. All block displacements are multiples of the old type extent.

44

47

4.1. DERIVED DATATYPES 83

IN	count	number of blocks - also number of entries in
		array_of_displacements and array_of_blocklengths (nonnegative integer) $$
IN	array_of_blocklengths	number of elements per block (array of nonnegative integers) $$
IN	array_of_displacements	displacement for each block, in multiples of $oldtype$ extent (array of integer)
IN	oldtype	old datatype (handle)
OUT	newtype	new datatype (handle)
int MPI	_Type_indexed(int count,	<pre>int *array_of_blocklengths,</pre>
	int *array_of_disp MPI_Datatype *newt	lacements, MPI_Datatype oldtype, ype)
MPI_TYP	•	F_BLOCKLENGTHS, ARRAY_OF_DISPLACEMENTS,
Thirm	OLDTYPE, NEWTYPE,	
	EGER COUNT, ARRAY_OF_BLOC TYPE, NEWTYPE, IERROR	CKLENGTHS(*), ARRAY_OF_DISPLACEMENTS(*),
MPI::Da	tatype MPI::Datatype::Cre	eate indexed(int count.
	const int array_of	_blocklengths[],
	const int array_of	
(3, 1) an	const int array_of const int array_of	_blocklengths[],
(3, 1) an a dataty	const int array_of_const int array_of_de 4.5 Let oldtype have type de det D = (4,0). A call to MP pe with type map,	_blocklengths[], _displacements[]) const $ \\ \max \ \{(double, 0), (char, 8)\}, \ \mathrm{with \ extent} \ 16. \ \mathrm{Let} \ B =$
(3, 1) an a dataty {(d	const int array_of_const int array_of_de 4.5 Let oldtype have type de det D = (4,0). A call to MP pe with type map,	_blocklengths[], _displacements[]) const map {(double,0),(char,8)}, with extent 16. Let B = I_TYPE_INDEXED(2, B, D, oldtype, newtype) returns
(3, 1) an a dataty {(do	const int array_of const int array_of const int array_of de 4.5 Let oldtype have type ded let D = (4, 0). A call to MP pe with type map, louble, 64), (char, 72), (double, 8 buble, 0), (char, 8)}.	_blocklengths[], _displacements[]) const map {(double,0),(char,8)}, with extent 16. Let B = I_TYPE_INDEXED(2, B, D, oldtype, newtype) returns
(3, 1) an a dataty (do	const int array_of const int array_of const int array_of de 4.5 Let oldtype have type ded let D = (4, 0). A call to MP pe with type map, louble, 64), (char, 72), (double, 8 buble, 0), (char, 8)}.	_blocklengths[], _displacements[]) const map {(double,0), (char,8)}, with extent 16. Let B = I_TYPE_INDEXED(2, B, D, oldtype, newtype) returns 80), (char, 88), (double, 96), (char, 104), tarting at displacement 64, and one copy starting at
(3, 1) and a dataty (c) (do (do )) That is, displaced In g	const int array_of const int array_of const int array_of de 4.5 Let oldtype have type de det D = (4, 0). A call to MP pe with type map, louble, 64), (char, 72), (double, 8 buble, 0), (char, 8)}.  three copies of the old type senent 0.	_blocklengths[], _displacements[]) const  map {(double,0),(char,8)}, with extent 16. Let B = I_TYPE_INDEXED(2, B, D, oldtype, newtype) returns  80),(char,88),(double,96),(char,104),  tarting at displacement 64, and one copy starting at  as type map,
(3, 1) an a dataty: {(c) (dc) (That is, displacer  In g {(t) with ex	const int array_of_const int array_of_const int array_of_de 4.5 Let oldtype have type de det D = (4, 0). A call to MP pe with type map, louble, 64), (char, 72), (double, 8 buble, 0), (char, 8)}.  three copies of the old type senent 0.  eneral, assume that oldtype have type_0, disp_0),, (type_{n-1}, disp_tent ex. Let B be the	_blocklengths[], _displacements[]) const  map {(double,0),(char,8)}, with extent 16. Let B = I_TYPE_INDEXED(2, B, D, oldtype, newtype) returns  80),(char,88),(double,96),(char,104),  tarting at displacement 64, and one copy starting at  as type map,
(3, 1) an a dataty {(c) (dc) (dc) That is, displacer  In g {(t) (t) (t) (t) (t) (t) (t) (t) (t) (t)	const int array_of_const int array_of_const int array_of_de 4.5 Let oldtype have type de det D = (4, 0). A call to MP pe with type map, louble, 64), (char, 72), (double, 8 buble, 0), (char, 8)}.  three copies of the old type senent 0.  eneral, assume that oldtype have type_0, disp_0),, (type_{n-1}, disp_tent ex. Let B be the	_blocklengths[], _displacements[]) const  map {(double,0), (char,8)}, with extent 16. Let B = I_TYPE_INDEXED(2, B, D, oldtype, newtype) returns  80), (char, 88), (double, 96), (char, 104),  tarting at displacement 64, and one copy starting at  as type map, $n-1$ ),  array_of_blocklength argument and D be the enewly created datatype has $n \cdot \sum_{i=0}^{\text{count}-1} B[i]$ entries:
(3, 1) an a dataty: {(c) (dc) (That is, displacer  In g {(t) with ex erray_of_ {(t)	const int array_of_const int array_of_const int array_of_de 4.5 Let oldtype have type de det D = $(4, 0)$ . A call to MP pe with type map, louble, $64$ ), (char, $72$ ), (double, $8$ ) buble, $0$ ), (char, $8$ ).  three copies of the old type senent $0$ .  eneral, assume that oldtype have $ype_0, disp_0$ ,, $(type_{n-1}, disp_0, disp_0, disp_0 + D[0] \cdot ex$ ),, $(type_0, disp_0, disp_0, disp_0, disp_0, disp_0, disp_0, disp_0,, (type_0, disp_0, disp_0, disp_0,)$	_blocklengths[], _displacements[]) const map {(double,0), (char,8)}, with extent 16. Let B = I_TYPE_INDEXED(2, B, D, oldtype, newtype) returns 80), (char, 88), (double, 96), (char, 104), tarting at displacement 64, and one copy starting at as type map, $n-1$ }, array_of_blocklength argument and D be the newly created datatype has $n \cdot \sum_{i=0}^{\text{count}-1} B[i]$ entries:

4.1. DERIVED DATATYPES 83

```
MPI_TYPE_INDEXED( count, array_of_blocklengths, array_of_displacements, oldtype, new-
type)
  IN
                                      number of blocks - also number of entries in
           count
                                      array_of_displacements and array_of_blocklengths (non-
                                      negative integer)
  IN
           array_of_blocklengths
                                      number of elements per block (array of nonnegative
                                      integers)
  IN
           array_of_displacements
                                      displacement for each block, in multiples of oldtype
                                      extent (array of integer)
  IN
           oldtype
                                      old datatype (handle)
  OUT
           newtype
                                      new datatype (handle)
int MPI_Type_indexed(int count, int *array_of_blocklengths,
              int *array_of_displacements, MPI_Datatype oldtype,
              MPI_Datatype *newtype)
MPI_TYPE_INDEXED(COUNT, ARRAY_OF_BLOCKLENGTHS, ARRAY_OF_DISPLACEMENTS,
              OLDTYPE, NEWTYPE, IERROR)
    INTEGER COUNT, ARRAY_OF_BLOCKLENGTHS(*), ARRAY_OF_DISPLACEMENTS(*),
    OLDTYPE, NEWTYPE, IERROR
MPI::Datatype MPI::Datatype::Create_indexed(int count,
              const int array_of_blocklengths[],
              const int array_of_displacements[]) const
```

**Example 4.5** Let oldtype have type map  $\{(double, 0), (char, 8)\}$ , with extent 16. Let B = (3, 1) and let D = (4, 0). A call to MPI\_TYPE\_INDEXED(2, B, D, oldtype, newtype) returns a datatype with type map,

23

```
\{(\mathsf{double}, 64), (\mathsf{char}, 72), (\mathsf{double}, 80), (\mathsf{char}, 88), (\mathsf{double}, 96), (\mathsf{char}, 104), \\ (\mathsf{double}, 0), (\mathsf{char}, 8)\}.
```

That is, three copies of the old type starting at displacement 64, and one copy starting at displacement 0.

```
In general, assume that oldtype has type map,
```

```
\{(type_0, disp_0), ..., (type_{n-1}, disp_{n-1})\},\
```

with extent ex. Let B be the array\_of\_blocklength argument and D be the array\_of\_displacements argument. The newly created datatype has  $n \cdot \sum_{i=0}^{\mathsf{count}-1} \mathsf{B}[i]$  entries:

$$\begin{split} &\{(type_0, disp_0 + \mathsf{D}[0] \cdot ex), ..., (type_{n-1}, disp_{n-1} + \mathsf{D}[0] \cdot ex), ..., \\ &(type_0, disp_0 + (\mathsf{D}[0] + \mathsf{B}[0] - 1) \cdot ex), ..., (type_{n-1}, disp_{n-1} + (\mathsf{D}[0] + \mathsf{B}[0] - 1) \cdot ex), ..., \\ &(type_0, disp_0 + \mathsf{D}[\mathsf{count} - 1] \cdot ex), ..., (type_{n-1}, disp_{n-1} + \mathsf{D}[\mathsf{count} - 1] \cdot ex), ..., \end{split}$$

84 CHAPTER 4. DATATYPES

```
(type_0, disp_0 + (\mathsf{D}[\mathsf{count} - 1] + \mathsf{B}[\mathsf{count} - 1] - 1) \cdot ex), ...,
           (tupe_{n-1}, disp_{n-1} + (D[count - 1] + B[count - 1] - 1) \cdot ex).
          A call to MPI TYPE VECTOR(count, blocklength, stride, oldtype, newtype) is equivalent
     to a call to MPI TYPE INDEXED(count, B. D. oldtype, newtype) where
           D[i] = j \cdot \text{stride}, \ j = 0, ..., \text{count} - 1,
10
     and
11
           B[i] = blocklength, i = 0, ..., count - 1.
12
13
     Hindexed The function MPI TYPE CREATE HINDEXED is identical to
15
     MPI TYPE INDEXED, except that block displacements in array of displacements are spec-
     ified in bytes, rather than in multiples of the oldtype extent.
17
18
      MPI_TYPE_CREATE_HINDEXED( count, array_of_blocklengths, array_of_displacements, old-
19
      type, newtype)
20
21
       IN
                  count
                                               number of blocks — also number of entries in
22
                                               array of displacements and array of blocklengths (non-
23
                                               negative integer)
24
        IN
                  array_of_blocklengths
                                               number of elements in each block (array of nonnega-
25
                                               tive integers)
26
        IN
                  array_of_displacements
                                               byte displacement of each block (array of integer)
27
28
        IN
                  oldtype
                                               old datatype (handle)
29
        OUT
                  newtype
                                               new datatype (handle)
30
      int MPI_Type_create_hindexed(int count, int array_of_blocklengths[],
                     MPI_Aint array_of_displacements[], MPI_Datatype oldtype,
33
                     MPI_Datatype *newtype)
34
     MPI TYPE CREATE HINDEXED(COUNT, ARRAY OF BLOCKLENGTHS.
35
                     ARRAY_OF_DISPLACEMENTS, OLDTYPE, NEWTYPE, IERROR)
36
37
          INTEGER COUNT, ARRAY_OF_BLOCKLENGTHS(*), OLDTYPE, NEWTYPE, IERROR
38
          INTEGER(KIND=MPI_ADDRESS_KIND) ARRAY_OF_DISPLACEMENTS(*)
39
     MPI::Datatype MPI::Datatype::Create_hindexed(int count,
40
                     const int array_of_blocklengths[],
41
                     const MPI::Aint array_of_displacements[]) const
42
43
          This function replaces MPI_TYPE_HINDEXED, whose use is deprecated. See also Chap-
44
     ter 15.
45
46
          Assume that oldtype has type map.
47
           \{(type_0, disp_0), ..., (type_{n-1}, disp_{n-1})\},\
```

84 CHAPTER 4. DATATYPES

```
(type_0, disp_0 + (\mathsf{D}[\mathsf{count} - 1] + \mathsf{B}[\mathsf{count} - 1] - 1) \cdot ex), ...,
           (type_{n-1}, disp_{n-1} + (D[count - 1] + B[count - 1] - 1) \cdot ex)
          A call to MPI TYPE VECTOR(count, blocklength, stride, oldtype, newtype) is equivalent
     to a call to MPI TYPE INDEXED(count, B. D. oldtype, newtype) where
           D[j] = j \cdot \text{stride}, \ j = 0, ..., \text{count} - 1,
     and
11
           B[i] = blocklength, i = 0, ..., count - 1.
12
     Hindexed The function MPI TYPE CREATE HINDEXED is identical to
     MPI TYPE INDEXED, except that block displacements in array of displacements are spec-
     ified in bytes, rather than in multiples of the oldtype extent.
     MPI_TYPE_CREATE_HINDEXED( count, array_of_blocklengths, array_of_displacements, old-
     type, newtype)
21
       IN
                                               number of blocks — also number of entries in
                  count
22
                                               array of displacements and array of blocklengths (non-
23
                                               negative integer)
24
       IN
                 array_of_blocklengths
                                               number of elements in each block (array of nonnega-
                                               tive integers)
       IN
                  array_of_displacements
                                               byte displacement of each block (array of integer)
       IN
                 oldtype
                                               old datatype (handle)
       OUT
                 newtype
                                               new datatype (handle)
     int MPI_Type_create_hindexed(int count, int array_of_blocklengths[],
                     MPI_Aint array_of_displacements[], MPI_Datatype oldtype,
                     MPI_Datatype *newtype)
     MPI TYPE CREATE HINDEXED(COUNT, ARRAY OF BLOCKLENGTHS.
                     ARRAY_OF_DISPLACEMENTS, OLDTYPE, NEWTYPE, IERROR)
          INTEGER COUNT, ARRAY_OF_BLOCKLENGTHS(*), OLDTYPE, NEWTYPE, IERROR
          INTEGER(KIND=MPI_ADDRESS_KIND) ARRAY_OF_DISPLACEMENTS(*)
     MPI::Datatype MPI::Datatype::Create_hindexed(int count,
                     const int array_of_blocklengths[],
41
                     const MPI::Aint array_of_displacements[]) const
43
         This function replaces MPI_TYPE_HINDEXED, whose use is deprecated. See also Chap-
44
     ter 15.
45
46
          Assume that oldtype has type map,
47
           \{(type_0, disp_0), ..., (type_{n-1}, disp_{n-1})\},\
```

4.1. DERIVED DATATYPES 85

with extent ex. Let B be the array\_of\_blocklength argument and D be the array\_of\_displacements argument. The newly created datatype has a type map with  $n \cdot \sum_{i=0}^{\text{count}-1} \mathsf{B}[i]$  entries:

$$\begin{split} &\{(type_0, disp_0 + \mathsf{D}[0]), ..., (type_{n-1}, disp_{n-1} + \mathsf{D}[0]), ..., \\ &(type_0, disp_0 + \mathsf{D}[0] + (\mathsf{B}[0] - 1) \cdot ex), ..., \\ &(type_{n-1}, disp_{n-1} + \mathsf{D}[0] + (\mathsf{B}[0] - 1) \cdot ex), ..., \\ &(type_0, disp_0 + \mathsf{D}[\mathsf{count} - 1]), ..., (type_{n-1}, disp_{n-1} + \mathsf{D}[\mathsf{count} - 1]), ..., \\ &(type_0, disp_0 + \mathsf{D}[\mathsf{count} - 1] + (\mathsf{B}[\mathsf{count} - 1] - 1) \cdot ex), ..., \\ &(type_{n-1}, disp_{n-1} + \mathsf{D}[\mathsf{count} - 1] + (\mathsf{B}[\mathsf{count} - 1] - 1) \cdot ex)\}. \end{split}$$

Indexed\_block This function is the same as MPI\_TYPE\_INDEXED except that the block-length is the same for all blocks. There are many codes using indirect addressing arising from unstructured grids where the blocksize is always 1 (gather/scatter). The following convenience function allows for constant blocksize and arbitrary displacements.

22

23

41

# $\label{eq:mpl_type} MPI\_TYPE\_CREATE\_INDEXED\_BLOCK (count, blocklength, array\_of\_displacements, oldtype, newtype)$

IN	count	length of array of displacements (non-negative integer) $$
IN	blocklength	size of block (non-negative integer)
IN	array_of_displacements	array of displacements (array of integer)
IN	oldtype	old datatype (handle)
OUT	newtype	new datatype (handle)

MPI\_TYPE\_CREATE\_INDEXED\_BLOCK(COUNT, BLOCKLENGTH, ARRAY\_OF\_DISPLACEMENTS, OLDTYPE, NEWTYPE, IERROR)

INTEGER COUNT, BLOCKLENGTH, ARRAY\_OF\_DISPLACEMENTS(\*), OLDTYPE, NEWTYPE. IERROR

 4.1. DERIVED DATATYPES 85

with extent ex. Let B be the array\_of\_blocklength argument and D be the array\_of\_displacements argument. The newly created datatype has a type map with  $n \cdot \sum_{i=0}^{\text{count}-1} \mathsf{B}[i]$  entries:

$$\begin{split} &\{(type_0, disp_0 + \mathsf{D}[0]), ..., (type_{n-1}, disp_{n-1} + \mathsf{D}[0]), ..., \\ &(type_0, disp_0 + \mathsf{D}[0] + (\mathsf{B}[0] - 1) \cdot ex), ..., \\ &(type_{n-1}, disp_{n-1} + \mathsf{D}[0] + (\mathsf{B}[0] - 1) \cdot ex), ..., \\ &(type_0, disp_0 + \mathsf{D}[\mathsf{count} - 1]), ..., (type_{n-1}, disp_{n-1} + \mathsf{D}[\mathsf{count} - 1]), ..., \\ &(type_0, disp_0 + \mathsf{D}[\mathsf{count} - 1] + (\mathsf{B}[\mathsf{count} - 1] - 1) \cdot ex), ..., \\ &(type_{n-1}, disp_{n-1} + \mathsf{D}[\mathsf{count} - 1] + (\mathsf{B}[\mathsf{count} - 1] - 1) \cdot ex)\}. \end{split}$$

15

22

23

42

Indexed\_block This function is the same as MPI\_TYPE\_INDEXED except that the block-length is the same for all blocks. There are many codes using indirect addressing arising from unstructured grids where the blocksize is always 1 (gather/scatter). The following convenience function allows for constant blocksize and arbitrary displacements.

MPI\_TYPE\_CREATE\_INDEXED\_BLOCK(count, blocklength, array\_of\_displacements, oldtype, newtype)

IN	count	length of array of displacements (non-negative integer)
IN	blocklength	size of block (non-negative integer)
IN	array_of_displacements	array of displacements (array of integer)
IN	oldtype	old datatype (handle)
OUT	newtype	new datatype (handle)

MPI\_TYPE\_CREATE\_INDEXED\_BLOCK(COUNT, BLOCKLENGTH, ARRAY\_OF\_DISPLACEMENTS, OLDTYPE, NEWTYPE, IERROR)

INTEGER COUNT, BLOCKLENGTH, ARRAY\_OF\_DISPLACEMENTS(\*), OLDTYPE, NEWTYPE, IERROR

 86 CHAPTER 4. DATATYPES

```
Struct MPI TYPE STRUCT is the most general type constructor. It further generalizes
     MPI_TYPE_CREATE_HINDEXED in that it allows each block to consist of replications of
     different datatypes.
     MPI_TYPE_CREATE_STRUCT(count, array_of_blocklengths, array_of_displacements,
     array_of_types, newtype)
       IN
                  count
                                               number of blocks (nonnegative integer) — also number
                                               of entries in arrays array_of_types,
10
                                               array_of_displacements and array_of_blocklengths
11
        IN
                  array_of_blocklength
                                               number of elements in each block (array of nonnega-
12
                                               tive integer)
13
        IN
                  array_of_displacements
                                               byte displacement of each block (array of integer)
14
15
        IN
                  array_of_types
                                               type of elements in each block (array of handles to
16
                                               datatype objects)
17
        OUT
                  newtype
                                               new datatype (handle)
18
      int MPI Type create struct(int count, int array of blocklengths[].
                      MPI_Aint array_of_displacements[],
21
                     MPI_Datatype array_of_types[], MPI_Datatype *newtype)
22
23
     MPI TYPE CREATE STRUCT(COUNT, ARRAY OF BLOCKLENGTHS.
24
                      ARRAY_OF_DISPLACEMENTS, ARRAY_OF_TYPES, NEWTYPE, IERROR)
25
          INTEGER COUNT, ARRAY_OF_BLOCKLENGTHS(*), ARRAY_OF_TYPES(*), NEWTYPE,
26
27
          INTEGER(KIND=MPI ADDRESS KIND) ARRAY OF DISPLACEMENTS(*)
28
      static MPI::Datatype MPI::Datatype::Create_struct(int count,
29
                     const int array_of_blocklengths[], const MPI::Aint
30
                      array_of_displacements[],
31
                     const MPI::Datatype array_of_types[])
32
33
          This function replaces MPI TYPE STRUCT, whose use is deprecated. See also Chap-
^{34}
     ter 15.
35
36
      Example 4.6 Let type1 have type map,
           \{(\mathsf{double}, 0), (\mathsf{char}, 8)\},\
38
      with extent 16. Let B = (2, 1, 3), D = (0, 16, 26), and T = (MPI\_FLOAT, type1, MPI\_CHAR).
     Then a call to MPI TYPE STRUCT(3, B. D. T. newtype) returns a datatype with type map.
41
42
           \{(\mathsf{float}, 0), (\mathsf{float}, 4), (\mathsf{double}, 16), (\mathsf{char}, 24), (\mathsf{char}, 26), (\mathsf{char}, 27), (\mathsf{char}, 28)\}.
     That is, two copies of MPI_FLOAT starting at 0, followed by one copy of type1 starting at
44
     16, followed by three copies of MPI CHAR, starting at 26, (We assume that a float occupies
```

four bytes.)

46

47

86 CHAPTER 4. DATATYPES

```
Struct MPI TYPE STRUCT is the most general type constructor. It further generalizes
     MPI_TYPE_CREATE_HINDEXED in that it allows each block to consist of replications of
     different datatypes.
     MPI_TYPE_CREATE_STRUCT(count, array_of_blocklengths, array_of_displacements,
     array_of_types, newtype)
       IN
                 count
                                             number of blocks (nonnegative integer) — also number
                                             of entries in arrays array_of_types,
                                             array_of_displacements and array_of_blocklengths
11
       IN
                 array_of_blocklength
                                             number of elements in each block (array of nonnega-
12
                                             tive integer)
13
       IN
                 array_of_displacements
                                             byte displacement of each block (array of integer)
14
15
       IN
                 array_of_types
                                             type of elements in each block (array of handles to
16
                                             datatype objects)
17
       OUT
                 newtype
                                             new datatype (handle)
18
     int MPI Type create struct(int count. int array of blocklengths[].
                    MPI_Aint array_of_displacements[],
                    MPI_Datatype array_of_types[], MPI_Datatype *newtype)
22
     MPI TYPE CREATE STRUCT(COUNT, ARRAY OF BLOCKLENGTHS.
24
                    ARRAY_OF_DISPLACEMENTS, ARRAY_OF_TYPES, NEWTYPE, IERROR)
25
         INTEGER COUNT, ARRAY_OF_BLOCKLENGTHS(*), ARRAY_OF_TYPES(*), NEWTYPE,
          INTEGER(KIND=MPI ADDRESS KIND) ARRAY OF DISPLACEMENTS(*)
     static MPI::Datatype MPI::Datatype::Create_struct(int count,
                    const int array_of_blocklengths[], const MPI::Aint
                    array_of_displacements[],
                    const MPI::Datatype array_of_types[])
33
         This function replaces MPI TYPE STRUCT, whose use is deprecated. See also Chap-
34
     Example 4.6 Let type1 have type map,
           \{(\mathsf{double}, 0), (\mathsf{char}, 8)\},\
     with extent 16. Let B = (2, 1, 3), D = (0, 16, 26), and T = (MPI\_FLOAT, type1, MPI\_CHAR).
     Then a call to MPI TYPE STRUCT(3, B, D, T, newtype) returns a datatype with type map,
42
           \{(float, 0), (float, 4), (double, 16), (char, 24), (char, 26), (char, 27), (char, 28)\}.
     That is, two copies of MPI_FLOAT starting at 0, followed by one copy of type1 starting at
     16, followed by three copies of MPI CHAR, starting at 26. (We assume that a float occupies
```

four bytes.)

46

47

In general, let T be the array\_of\_types argument, where T[i] is a handle to,

$$typemap_i = \{(type_0^i, disp_0^i), ..., (type_{n-1}^i, disp_{n-1}^i)\},\$$

with extent  $ex_i$ . Let B be the array\_of\_blocklength argument and D be the array\_of\_displacements argument. Let c be the count argument. Then the newly created datatype has a type map with  $\sum_{i=0}^{c-1} B[i] \cdot n_i$  entries:

$$\begin{split} &\{(type_0^0, disp_0^0 + \mathsf{D}[\mathsf{0}]), ..., (type_{n_0}^0, disp_{n_0}^0 + \mathsf{D}[\mathsf{0}]), ..., \\ &(type_0^0, disp_0^0 + \mathsf{D}[\mathsf{0}] + (\mathsf{B}[\mathsf{0}] - 1) \cdot ex_0), ..., (type_{n_0}^0, disp_{n_0}^0 + \mathsf{D}[\mathsf{0}] + (\mathsf{B}[\mathsf{0}] - 1) \cdot ex_0), ..., \\ &(type_0^{\mathsf{c}-1}, disp_0^{\mathsf{c}-1} + \mathsf{D}[\mathsf{c}-1]), ..., (type_{n_{\mathsf{c}-1}-1}^{\mathsf{c}-1}, disp_{n_{\mathsf{c}-1}-1}^{\mathsf{c}-1} + \mathsf{D}[\mathsf{c}-1]), ..., \\ &(type_0^{\mathsf{c}-1}, disp_0^{\mathsf{c}-1} + \mathsf{D}[\mathsf{c}-1] + (\mathsf{B}[\mathsf{c}-1] - 1) \cdot ex_{\mathsf{c}-1}), ..., \\ &(type_{n_{\mathsf{c}-1}-1}^{\mathsf{c}-1}, disp_{n_{\mathsf{c}-1}-1}^{\mathsf{c}-1} + \mathsf{D}[\mathsf{c}-1] + (\mathsf{B}[\mathsf{c}-1] - 1) \cdot ex_{\mathsf{c}-1})\}. \end{split}$$

A call to MPI\_TYPE\_CREATE\_HINDEXED(count, B, D, oldtype, newtype) is equivalent to a call to MPI\_TYPE\_CREATE\_STRUCT(count, B, D, T, newtype), where each entry of T is equal to oldtype.

### 4.1.3 Subarray Datatype Constructor

MPI\_TYPE\_CREATE\_SUBARRAY(ndims, array\_of\_sizes, array\_of\_subsizes, array\_of\_starts, order, oldtype, newtype)

	/	
IN	ndims	number of array dimensions (positive integer)
IN	array_of_sizes	number of elements of type oldtype in each dimension of the full array (array of positive integers)
IN	array_of_subsizes	number of elements of type oldtype in each dimension of the subarray (array of positive integers)
IN	array_of_starts	starting coordinates of the subarray in each dimension (array of nonnegative integers)
IN	order	array storage order flag (state)
IN	oldtype	array element datatype (handle)
OUT	newtype	new datatype (handle)

MPI\_TYPE\_CREATE\_SUBARRAY(NDIMS, ARRAY\_OF\_SIZES, ARRAY\_OF\_SUBSIZES,

ARRAY\_OF\_STARTS, ORDER, OLDTYPE, NEWTYPE, IERROR)

INTEGER NDIMS, ARRAY\_OF\_SIZES(\*), ARRAY\_OF\_SUBSIZES(\*),

ARRAY\_OF\_STARTS(\*), ORDER, OLDTYPE, NEWTYPE, IERROR

4.1. DERIVED DATATYPES 87

In general, let T be the array\_of\_types argument, where T[i] is a handle to,

$$typemap_i = \{(type_0^i, disp_0^i), ..., (type_{n_i-1}^i, disp_{n_i-1}^i)\},$$

with extent  $ex_i$ . Let B be the array\_of\_blocklength argument and D be the array\_of\_displacements argument. Let c be the count argument. Then the newly created datatype has a type map with  $\sum_{i=0}^{c-1} B[i] \cdot n_i$  entries:

$$\begin{split} &\{(type^0_0, disp^0_0 + \mathsf{D}[0]), ..., (type^0_{n_0}, disp^0_{n_0} + \mathsf{D}[0]), ..., \\ &(type^0_0, disp^0_0 + \mathsf{D}[0] + (\mathsf{B}[0]-1) \cdot ex_0), ..., (type^0_{n_0}, disp^0_{n_0} + \mathsf{D}[0] + (\mathsf{B}[0]-1) \cdot ex_0), ..., \\ &(type^{\mathsf{c}-1}_0, disp^{\mathsf{c}-1}_0 + \mathsf{D}[\mathsf{c}-1]), ..., (type^{\mathsf{c}-1}_{n_{\mathsf{c}-1}-1}, disp^{\mathsf{c}-1}_{n_{\mathsf{c}-1}-1} + \mathsf{D}[\mathsf{c}-1]), ..., \\ &(type^{\mathsf{c}-1}_0, disp^{\mathsf{c}-1}_0 + \mathsf{D}[\mathsf{c}-1] + (\mathsf{B}[\mathsf{c}-1]-1) \cdot ex_{\mathsf{c}-1}), ..., \\ &(type^{\mathsf{c}-1}_{n_{\mathsf{c}-1}-1}, disp^{\mathsf{c}-1}_{n_{\mathsf{c}-1}-1} + \mathsf{D}[\mathsf{c}-1] + (\mathsf{B}[\mathsf{c}-1]-1) \cdot ex_{\mathsf{c}-1})\}. \end{split}$$

A call to MPI\_TYPE\_CREATE\_HINDEXED(count, B, D, oldtype, newtype) is equivalent to a call to MPI\_TYPE\_CREATE\_STRUCT(count, B, D, T, newtype), where each entry of T is equal to oldtype.

91

22

23 24

### 4.1.3 Subarray Datatype Constructor

22

23

45

46

47

MPI\_TYPE\_CREATE\_SUBARRAY(ndims, array\_of\_sizes, array\_of\_subsizes, array\_of\_starts, order, oldtype, newtype)

IN	ndims	number of array dimensions (positive integer)
IN	array_of_sizes	number of elements of type ${\sf oldtype}$ in each dimension of the full array (array of positive integers)
IN	array_of_subsizes	number of elements of type ${\sf oldtype}$ in each dimension of the subarray (array of positive integers)
IN	array_of_starts	starting coordinates of the subarray in each dimension (array of nonnegative integers) $$
IN	order	array storage order flag (state)
IN	oldtype	array element datatype (handle)
OUT	newtype	new datatype (handle)

MPI\_TYPE\_CREATE\_SUBARRAY(NDIMS, ARRAY\_OF\_SIZES, ARRAY\_OF\_SUBSIZES,
ARRAY\_OF\_STARTS, ORDER, OLDTYPE, NEWTYPE, IERROR)
INTEGER NDIMS, ARRAY\_OF\_SIZES(\*), ARRAY\_OF\_SUBSIZES(\*),
ARRAY\_OF\_STARTS(\*), ORDER, OLDTYPE, NEWTYPE, IERROR

The subarray type constructor creates an MPI data type describing an n-dimensional subarray of an n-dimensional array. The subarray may be situated any where within the full array, and may be of any nonzero size up to the size of the larger array as long as it is confined within this array. This type constructor facilitates creating filetypes to access arrays distributed in blocks among processes to a single file that contains the global array, see MPI I/O, especially Section 13.1.1 on page 373.

This type constructor can handle arrays with an arbitrary number of dimensions and works for both C and Fortran ordered matrices (i.e., row-major or column-major). Note that a C program may use Fortran order and a Fortran program may use C order.

The ndims parameter specifies the number of dimensions in the full data array and gives the number of elements in array\_of\_sizes, array\_of\_subsizes, and array\_of\_starts.

The number of elements of type oldtype in each dimension of the n-dimensional array and the requested subarray are specified by <code>array\_of\_sizes</code> and <code>array\_of\_subsizes</code>, respectively. For any dimension i, it is erroneous to specify <code>array\_of\_subsizes[i] < 1</code> or <code>array\_of\_subsizes[i] > array\_of\_sizes[i]</code>.

The array\_of\_starts contains the starting coordinates of each dimension of the subarray. Arrays are assumed to be indexed starting from zero. For any dimension i, it is erroneous to specify array\_of\_starts[i] < 0 or array\_of\_starts[i] > (array\_of\_sizes[i] - array\_of\_subsizes[i]).

Advice to users. In a Fortran program with arrays indexed starting from 1, if the starting coordinate of a particular dimension of the subarray is n, then the entry in array\_of\_starts for that dimension is n-1. (End of advice to users.)

The order argument specifies the storage order for the subarray as well as the full array. It must be set to one of the following:

MPI ORDER C The ordering used by C arrays, (i.e., row-major order)

MPI\_ORDER\_FORTRAN The ordering used by Fortran arrays, (i.e., column-major order)

A ndims-dimensional subarray (newtype) with no extra padding can be defined by the function Subarray() as follows:

```
\label{eq:newtype} \begin{array}{ll} \text{newtype} & = & \text{Subarray}(ndims, \{size_0, size_1, \dots, size_{ndims-1}\}, \\ & & \{subsize_0, subsize_1, \dots, subsize_{ndims-1}\}, \\ & & \{start_0, start_1, \dots, start_{ndims-1}\}, \text{oldtype}) \end{array}
```

Let the typemap of oldtype have the form:

22

24

25

26 27

29 30

32 33

34

35

36

37

39 40

41

42

```
\{(type_0, disp_0), (type_1, disp_1), \dots, (type_{n-1}, disp_{n-1})\}
```

where  $type_i$  is a predefined MPI datatype, and let ex be the extent of oldtype. Then we define the Subarray() function recursively using the following three equations. Equation 4.2 defines the base step. Equation 4.3 defines the recursion step when order = MPI\_ORDER\_FORTRAN, and Equation 4.4 defines the recursion step when order = MPI\_ORDER\_C.

88 CHAPTER 4. DATATYPES

```
MPI::Datatype MPI::Datatype::Create_subarray(int ndims,
const int array_of_sizes[], const int array_of_subsizes[],
const int array_of_starts[], int order) const
```

The subarray type constructor creates an MPI datatype describing an *n*-dimensional subarray of an *n*-dimensional array. The subarray may be situated anywhere within the full array, and may be of any nonzero size up to the size of the larger array as long as it is confined within this array. This type constructor facilitates creating filetypes to access arrays distributed in blocks among processes to a single file that contains the global array, see MPI I/O, especially Section 13.1.1 on page 373.

This type constructor can handle arrays with an arbitrary number of dimensions and works for both C and Fortran ordered matrices (i.e., row-major or column-major). Note that a C program may use Fortran order and a Fortran program may use C order.

The ndims parameter specifies the number of dimensions in the full data array and gives the number of elements in array\_of\_sizes, array\_of\_subsizes, and array\_of\_starts.

The number of elements of type oldtype in each dimension of the n-dimensional array and the requested subarray are specified by  $array\_of\_sizes$  and  $array\_of\_subsizes$ , respectively. For any dimension i, it is erroneous to specify  $array\_of\_subsizes[i] < 1$  or  $array\_of\_subsizes[i] > array\_of\_sizes[i]$ .

The array\_of\_starts contains the starting coordinates of each dimension of the subarray. Arrays are assumed to be indexed starting from zero. For any dimension i, it is erroneous to specify array\_of\_starts[i] < 0 or array\_of\_starts[i] > (array\_of\_sizes[i] - array\_of\_subsizes[i]).

Advice to users. In a Fortran program with arrays indexed starting from 1, if the starting coordinate of a particular dimension of the subarray is n, then the entry in array\_of\_starts for that dimension is n-1. (End of advice to users.)

The order argument specifies the storage order for the subarray as well as the full array. It must be set to one of the following:

```
MPI ORDER C The ordering used by C arrays, (i.e., row-major order)
```

MPI\_ORDER\_FORTRAN The ordering used by Fortran arrays, (i.e., column-major order)

A ndims-dimensional subarray (newtype) with no extra padding can be defined by the function Subarray() as follows:

```
newtype = Subarray(ndims, {size_0, size_1, ..., size_{ndims-1}}, {subsize_0, subsize_1, ..., subsize_{ndims-1}}, {start_0, start_1, ..., start_{ndims-1}}, oldtype)
```

Let the typemap of oldtype have the form:

23

24

```
\{(type_0, disp_0), (type_1, disp_1), \dots, (type_{n-1}, disp_{n-1})\}
```

where  $type_i$  is a predefined MPI datatype, and let ex be the extent of oldtype. Then we define the Subarray() function recursively using the following three equations. Equation 4.2 defines the base step. Equation 4.3 defines the recursion step when order = MPI\_ORDER\_FORTRAN, and Equation 4.4 defines the recursion step when order = MPI\_ORDER\_C.

```
Subarray(1, \{size_0\}, \{subsize_0\}, \{start_0\},
                                                                                                     (4.2)
          \{(type_0, disp_0), (type_1, disp_1), \dots, (type_{n-1}, disp_{n-1})\}
  = \{(MPILB, 0),
       (type_0, disp_0 + start_0 \times ex), \dots, (type_{n-1}, disp_{n-1} + start_0 \times ex),
       (type_0, disp_0 + (start_0 + 1) \times ex), \dots, (type_{n-1},
                 disp_{n-1} + (start_0 + 1) \times ex), \dots
       (type_0, disp_0 + (start_0 + subsize_0 - 1) \times ex), \ldots,
                 (type_{n-1}, disp_{n-1} + (start_0 + subsize_0 - 1) \times ex),
       (MPI UB, size_0 \times ex)}
Subarray(ndims, {size_0, size_1, ..., size_{ndims-1}},
                                                                                                     (4.3)
          \{subsize_0, subsize_1, \dots, subsize_{ndims-1}\},\
          \{start_0, start_1, \dots, start_{ndims-1}\}, \mathsf{oldtype}\}
   = Subarray(ndims - 1, \{size_1, size_2, \dots, size_{ndims-1}\},
          \{subsize_1, subsize_2, \dots, subsize_{ndims-1}\},\
          \{start_1, start_2, \dots, start_{ndims-1}\},\
                 Subarray(1, \{size_0\}, \{subsize_0\}, \{start_0\}, oldtype))
Subarray(ndims, {size_0, size_1, ..., size_{ndims-1}},
                                                                                                     (4.4)
          \{subsize_0, subsize_1, \dots, subsize_{ndims-1}\},\
          \{start_0, start_1, \dots, start_{ndims-1}\}, oldtype
  = Subarray(ndims - 1, {size_0, size_1, \dots, size_{ndims-2}},
          \{subsize_0, subsize_1, \dots, subsize_{ndims-2}\},\
          \{start_0, start_1, \dots, start_{ndims-2}\},\
                 Subarray(1, \{size_{ndims-1}\}, \{subsize_{ndims-1}\}, \{start_{ndims-1}\}, oldtype))
```

For an example use of MPI\_TYPE\_CREATE\_SUBARRAY in the context of I/O see Section 13.9.2.

### 4.1.4 Distributed Array Datatype Constructor

The distributed array type constructor supports HPF-like [30] data distributions. However, unlike in HPF, the storage order may be specified for C arrays as well as for Fortran arrays.

Advice to users. One can create an HPF-like file view using this type constructor as follows. Complementary filetypes are created by having every process of a group call this constructor with identical arguments (with the exception of rank which should be set appropriately). These filetypes (along with identical disp and etype) are then used to define the view (via MPI\_FILE\_SET\_VIEW), see MPI I/O, especially Section 13.1.1 on page 373 and Section 13.3 on page 385. Using this view, a collective data access operation (with identical offsets) will yield an HPF-like distribution pattern. (End of advice to users.)

4.1. DERIVED DATATYPES 89

```
Subarrav(1, \{size_0\}, \{subsize_0\}, \{start_0\},
                                                                                                      (4.2)
          \{(type_0, disp_0), (type_1, disp_1), \dots, (type_{n-1}, disp_{n-1})\}\)
  = \{(MPILB, 0),
       (type_0, disp_0 + start_0 \times ex), \dots, (type_{n-1}, disp_{n-1} + start_0 \times ex),
       (type_0, disp_0 + (start_0 + 1) \times ex), \dots, (type_{n-1},
                 disp_{n-1} + (start_0 + 1) \times ex), \dots
       (type_0, disp_0 + (start_0 + subsize_0 - 1) \times ex), \ldots,
                 (type_{n-1}, disp_{n-1} + (start_0 + subsize_0 - 1) \times ex),
       (MPI UB, size_0 \times ex)}
Subarray(ndims, {size_0, size_1, ..., size_{ndims-1}}.
                                                                                                      (4.3)
          \{subsize_0, subsize_1, \dots, subsize_{ndims-1}\},\
          \{start_0, start_1, \dots, start_{ndims-1}\}, \mathsf{oldtype}\}
  = Subarray(ndims - 1, \{size_1, size_2, \dots, size_{ndims-1}\},
          \{subsize_1, subsize_2, \dots, subsize_{ndims-1}\},\
          \{start_1, start_2, \dots, start_{ndims-1}\},\
                 Subarray(1, \{size_0\}, \{subsize_0\}, \{start_0\}, oldtype))
Subarray(ndims, {size_0, size_1, ..., size_{ndims-1}},
                                                                                                      (4.4)
          \{subsize_0, subsize_1, \dots, subsize_{ndims-1}\},\
           \{start_0, start_1, \dots, start_{ndims-1}\}, \mathsf{oldtype}\}
  = Subarray(ndims - 1, {size_0, size_1, \dots, size_{ndims-2}}.
          \{subsize_0, subsize_1, \dots, subsize_{ndims-2}\},\
          \{start_0, start_1, \dots, start_{ndims-2}\},\
                 Subarray(1, \{size_{ndims-1}\}, \{subsize_{ndims-1}\}, \{start_{ndims-1}\}, oldtype))
```

22

For an example use of MPI\_TYPE\_CREATE\_SUBARRAY in the context of I/O see Section 13.9.2.

#### 4.1.4 Distributed Array Datatype Constructor

The distributed array type constructor supports HPF-like [30] data distributions. However, unlike in HPF, the storage order may be specified for C arrays as well as for Fortran arrays.

Advice to users. One can create an HPF-like file view using this type constructor as follows. Complementary filetypes are created by having every process of a group call this constructor with identical arguments (with the exception of rank which should be set appropriately). These filetypes (along with identical disp and etype) are then used to define the view (via MPI\_FILE\_SET\_VIEW), see MPI I/O, especially Section 13.1.1 on page 373 and Section 13.3 on page 385. Using this view, a collective data access operation (with identical offsets) will yield an HPF-like distribution pattern. (End of advice to users.)

IN	size	size of process group (positive integer)
IN	rank	rank in process group (nonnegative integer)
IN	ndims	number of array dimensions as well as process g dimensions (positive integer)
IN	array_of_gsizes	number of elements of type oldtype in each dimension of global array (array of positive integers)
IN	array_of_distribs	distribution of array in each dimension (array of sta
IN	array_of_dargs	distribution argument in each dimension (array of p itive integers)
IN	array_of_psizes	size of process grid in each dimension (array of posit integers) $$
IN	order	array storage order flag (state)
IN	oldtype	old datatype (handle)
OUT	newtype	new datatype (handle)
int MPI_	int array_of_gs: array_of_dargs[	nt size, int rank, int ndims, izes[], int array_of_distribs[], int ], int array_of_psizes[], int order,
	MPI_Datatype old	dtype, MPI_Datatype *newtype)

MPI\_TYPE\_CREATE\_DARRAY(SIZE, RANK, NDIMS, ARRAY\_OF\_GSIZES,

ARRAY\_OF\_DISTRIBS, ARRAY\_OF\_DARGS, ARRAY\_OF\_PSIZES, ORDER,

OLDTYPE, NEWTYPE, IERROR)

27

28

29

30 31

32

33

34

35

41

42

43

44

45

46

47

INTEGER SIZE, RANK, NDIMS, ARRAY\_OF\_GSIZES(\*), ARRAY\_OF\_DISTRIBS(\*),
ARRAY OF DARGS(\*). ARRAY OF PSIZES(\*). ORDER. OLDTYPE. NEWTYPE. IERROR

MPI\_TYPE\_CREATE\_DARRAY can be used to generate the datatypes corresponding to the distribution of an ndims-dimensional array of oldtype elements onto an ndims-dimensional grid of logical processes. Unused dimensions of array\_of\_psizes should be set to 1. (See Example 4.7, page 93.) For a call to MPI\_TYPE\_CREATE\_DARRAY to be correct, the equation  $\prod_{i=0}^{ndims-1} array\_of\_psizes[i] = size$  must be satisfied. The ordering of processes in the process grid is assumed to be row-major, as in the case of virtual Cartesian process topologies .

Advice to users. For both Fortran and C arrays, the ordering of processes in the process grid is assumed to be row-major. This is consistent with the ordering used in virtual Cartesian process topologies in MPI. To create such virtual process topologies, or to find the coordinates of a process in the process grid, etc., users may use the corresponding process topology functions, see Chapter 7 on page 241. (End of advice to users.)

90 CHAPTER 4. DATATYPES

```
MPI_TYPE_CREATE_DARRAY(size, rank, ndims, array_of_gsizes, array_of_distribs,
     array_of_dargs, array_of_psizes, order, oldtype, newtype)
                 size
                                             size of process group (positive integer)
       IN
                 rank
                                             rank in process group (nonnegative integer)
       IN
                 ndims
                                             number of array dimensions as well as process grid
                                             dimensions (positive integer)
       IN
                 array_of_gsizes
                                             number of elements of type oldtype in each dimension
                                             of global array (array of positive integers)
       IN
                 array_of_distribs
                                             distribution of array in each dimension (array of state)
11
       IN
                 array_of_dargs
                                             distribution argument in each dimension (array of pos-
12
                                             itive integers)
13
14
       IN
                 array_of_psizes
                                             size of process grid in each dimension (array of positive
15
16
       IN
                 order
                                             array storage order flag (state)
17
       IN
                 oldtype
                                             old datatype (handle)
       OUT
                 newtype
                                             new datatype (handle)
     int MPI_Type_create_darray(int size, int rank, int ndims,
22
                    int array_of_gsizes[], int array_of_distribs[], int
23
                    array_of_dargs[], int array_of_psizes[], int order,
24
                    MPI_Datatype oldtype, MPI_Datatype *newtype)
     MPI TYPE CREATE DARRAY(SIZE, RANK, NDIMS, ARRAY OF GSIZES,
                    ARRAY_OF_DISTRIBS, ARRAY_OF_DARGS, ARRAY_OF_PSIZES, ORDER,
                    OLDTYPE, NEWTYPE, IERROR)
         INTEGER SIZE, RANK, NDIMS, ARRAY_OF_GSIZES(*), ARRAY_OF_DISTRIBS(*),
         ARRAY OF DARGS(*), ARRAY OF PSIZES(*), ORDER, OLDTYPE, NEWTYPE, IERROR
31
     MPI::Datatype MPI::Datatype::Create_darray(int size, int rank, int ndims,
                    const int array_of_gsizes[], const int array_of_distribs[],
33
                    const int array of dargs □. const int array of psizes □.
```

MPI\_TYPE\_CREATE\_DARRAY can be used to generate the datatypes corresponding to the distribution of an ndims-dimensional array of oldtype elements onto an ndims-dimensional grid of logical processes. Unused dimensions of array\_of\_psizes should be set to 1. (See Example 4.7, page 93.) For a call to MPI\_TYPE\_CREATE\_DARRAY to be correct, the equation  $\prod_{i=0}^{ndims-1} array_of_psizes[i] = size$  must be satisfied. The ordering of processes in the process grid is assumed to be row-major, as in the case of virtual Cartesian process topologies .

int order) const

34

35

42

43

44

45

46

47

Advice to users. For both Fortran and C arrays, the ordering of processes in the process grid is assumed to be row-major. This is consistent with the ordering used in virtual Cartesian process topologies in MPI. To create such virtual process topologies, or to find the coordinates of a process in the process grid, etc., users may use the corresponding process topology functions, see Chapter 7 on page 241. (End of advice to users.)

Each dimension of the array can be distributed in one of three ways:

- MPI\_DISTRIBUTE\_BLOCK Block distribution
- MPI\_DISTRIBUTE\_CYCLIC Cyclic distribution
- MPI DISTRIBUTE NONE Dimension not distributed.

The constant MPI\_DISTRIBUTE\_DFLT\_DARG specifies a default distribution argument. The distribution argument for a dimension that is not distributed is ignored. For any dimension i in which the distribution is MPI\_DISTRIBUTE\_BLOCK, it is erroneous to specify array\_of\_dargs[i] \* array\_of\_psizes[i] < array\_of\_gsizes[i].

For example, the HPF layout ARRAY(CYCLIC(15)) corresponds to MPI\_DISTRIBUTE\_CYCLIC with a distribution argument of 15, and the HPF layout ARRAY(BLOCK) corresponds to MPI\_DISTRIBUTE\_BLOCK with a distribution argument of MPI\_DISTRIBUTE\_DELT\_DARG.

11

12

The order argument is used as in MPI\_TYPE\_CREATE\_SUBARRAY to specify the storage order. Therefore, arrays described by this type constructor may be stored in Fortran (column-major) or C (row-major) order. Valid values for order are MPI\_ORDER\_FORTRAN and MPI\_ORDER\_C.

This routine creates a new MPI datatype with a typemap defined in terms of a function called "cyclic()" (see below).

Without loss of generality, it suffices to define the typemap for the MPI\_DISTRIBUTE\_CYCLIC case where MPI\_DISTRIBUTE\_DFLT\_DARG is not used.

MPI\_DISTRIBUTE\_BLOCK and MPI\_DISTRIBUTE\_NONE can be reduced to the MPI\_DISTRIBUTE\_CYCLIC case for dimension i as follows.

 $MPI\_DISTRIBUTE\_BLOCK \ with \ array\_of\_dargs[i] \ equal \ to \ MPI\_DISTRIBUTE\_DFLT\_DARG \ is \ equivalent \ to \ MPI\_DISTRIBUTE\_CYCLIC \ with \ array\_of\_dargs[i] \ set \ to$ 

```
(array\_of\_gsizes[i] + array\_of\_psizes[i] - 1)/array\_of\_psizes[i].
```

If  $array\_of\_dargs[i]$  is not MPI\_DISTRIBUTE\_DFLT\_DARG, then MPI\_DISTRIBUTE\_BLOCK and MPI\_DISTRIBUTE\_CYCLIC are equivalent.

MPI\_DISTRIBUTE\_NONE is equivalent to MPI\_DISTRIBUTE\_CYCLIC with array\_of\_dargs[i] set to array\_of\_gsizes[i].

Finally, MPI\_DISTRIBUTE\_CYCLIC with array\_of\_dargs[i] equal to MPI\_DISTRIBUTE\_DFLT\_DARG is equivalent to MPI\_DISTRIBUTE\_CYCLIC with array\_of\_dargs[i] set to 1.

For MPI\_ORDER\_FORTRAN, an ndims-dimensional distributed array (newtype) is defined by the following code fragment:

4.1. DERIVED DATATYPES 91

Each dimension of the array can be distributed in one of three ways:

- MPI\_DISTRIBUTE\_BLOCK Block distribution
- MPI\_DISTRIBUTE\_CYCLIC Cyclic distribution
- MPI\_DISTRIBUTE\_NONE Dimension not distributed.

The constant MPI\_DISTRIBUTE\_DFLT\_DARG specifies a default distribution argument. The distribution argument for a dimension that is not distributed is ignored. For any dimension i in which the distribution is MPI\_DISTRIBUTE\_BLOCK, it is erroneous to specify array\_of\_dargs[i] \* array\_of\_psizes[i] < array\_of\_gsizes[i].

For example, the HPF layout ARRAY(CYCLIC(15)) corresponds to MPI\_DISTRIBUTE\_CYCLIC with a distribution argument of 15, and the HPF layout ARRAY(BLOCK) corresponds to MPI\_DISTRIBUTE\_BLOCK with a distribution argument of MPI\_DISTRIBUTE\_DFLT\_DARG.

The order argument is used as in MPI\_TYPE\_CREATE\_SUBARRAY to specify the storage order. Therefore, arrays described by this type constructor may be stored in Fortran (column-major) or C (row-major) order. Valid values for order are MPI\_ORDER\_FORTRAN and MPI\_ORDER\_C.

This routine creates a new MPI datatype with a typemap defined in terms of a function called "cyclic()" (see below).

Without loss of generality, it suffices to define the typemap for the MPI\_DISTRIBUTE\_CYCLIC case where MPI\_DISTRIBUTE\_DFLT\_DARG is not used.

MPI\_DISTRIBUTE\_BLOCK and MPI\_DISTRIBUTE\_NONE can be reduced to the MPI\_DISTRIBUTE\_CYCLIC case for dimension i as follows.

 $\label{lock} MPI\_DISTRIBUTE\_BLOCK \ with \ array\_of\_dargs[i] \ equal \ to \ MPI\_DISTRIBUTE\_DFLT\_DARG \ is \ equivalent \ to \ MPI\_DISTRIBUTE\_CYCLIC \ with \ array\_of\_dargs[i] \ set \ to$ 

```
(\mathsf{array\_of\_gsizes}[\mathsf{i}] + \mathsf{array\_of\_psizes}[\mathsf{i}] - 1) / \mathsf{array\_of\_psizes}[\mathsf{i}].
```

If array\_of\_dargs[i] is not MPI\_DISTRIBUTE\_DFLT\_DARG, then MPI\_DISTRIBUTE\_BLOCK and MPI\_DISTRIBUTE\_CYCLIC are equivalent.

MPI\_DISTRIBUTE\_NONE is equivalent to MPI\_DISTRIBUTE\_CYCLIC with array\_of\_dargs[i] set to array\_of\_gsizes[i].

Finally, MPI\_DISTRIBUTE\_CYCLIC with array\_of\_dargs[i] equal to MPI\_DISTRIBUTE\_DFLT\_DARG is equivalent to MPI\_DISTRIBUTE\_CYCLIC with array\_of\_dargs[i] set to 1.

For MPI\_ORDER\_FORTRAN, an ndims-dimensional distributed array (newtype) is defined by the following code fragment:

```
92
```

```
For MPI ORDER C, the code is:
           oldtype[0] = oldtype;
           for ( i = 0: i < ndims: i++ ) {
               oldtype[i + 1] = cyclic(array_of_dargs[ndims - i - 1],
                                               array_of_gsizes[ndims - i - 1],
                                               r[ndims - i - 1].
                                               array of psizes[ndims - i - 1].
                                               oldtype[i]);
10
           }
           newtype = oldtype[ndims];
11
12
13
      where r[i] is the position of the process (with rank rank) in the process grid at dimension i.
      The values of r[i] are given by the following code fragment:
15
16
                 t_rank = rank;
17
                 t_size = 1;
18
                 for (i = 0; i < ndims; i++)
19
                           t_size *= array_of_psizes[i];
20
                 for (i = 0; i < ndims; i++) {
21
                      t_size = t_size / array_of_psizes[i];
22
                      r[i] = t_rank / t_size;
23
                      t_rank = t_rank % t_size;
24
                }
25
26
           Let the typemap of oldtype have the form:
27
28
            \{(type_0, disp_0), (type_1, disp_1), \dots, (type_{n-1}, disp_{n-1})\}
29
      where type_i is a predefined MPI datatype, and let ex be the extent of oldtype.
30
           Given the above, the function cyclic() is defined as follows:
32
            \operatorname{cyclic}(darq, qsize, r, psize, \mathsf{oldtype})
33
               = \{(MPI_LB, 0),
34
                   (type_0, disp_0 + r \times darq \times ex), \ldots,
35
                           (type_{n-1}, disp_{n-1} + r \times darq \times ex),
36
37
                   (tupe_0, disp_0 + (r \times darq + 1) \times ex)....
                           (type_{n-1}, disp_{n-1} + (r \times darq + 1) \times ex),
39
40
                   (type_0, disp_0 + ((r+1) \times darg - 1) \times ex), \ldots,
41
42
                           (type_{n-1}, disp_{n-1} + ((r+1) \times darq - 1) \times ex),
44
                   (type_0, disp_0 + r \times darq \times ex + psize \times darq \times ex), \dots,
                           (type_{n-1}, disp_{n-1} + r \times darg \times ex + psize \times darg \times ex),
46
                   (type_0, disp_0 + (r \times darq + 1) \times ex + psize \times darq \times ex), \dots,
47
                           (type_{n-1}, disp_{n-1} + (r \times darq + 1) \times ex + psize \times darq \times ex),
```

```
For MPI ORDER C, the code is:
           oldtype[0] = oldtype;
           for ( i = 0: i < ndims: i++ ) {
               oldtype[i + 1] = cyclic(array_of_dargs[ndims - i - 1],
                                               array_of_gsizes[ndims - i - 1],
                                               r[ndims - i - 1].
                                               array of psizes[ndims - i - 1].
                                               oldtype[i]);
           }
           newtype = oldtype[ndims];
11
      where r[i] is the position of the process (with rank rank) in the process grid at dimension i.
      The values of r[i] are given by the following code fragment:
                 t_rank = rank;
                t_size = 1;
                 for (i = 0; i < ndims; i++)
                           t_size *= array_of_psizes[i];
                 for (i = 0; i < ndims; i++) {
                      t_size = t_size / array_of_psizes[i];
                      r[i] = t_rank / t_size;
23
                      t_rank = t_rank % t_size;
24
25
           Let the typemap of oldtype have the form:
            \{(type_0, disp_0), (type_1, disp_1), \dots, (type_{n-1}, disp_{n-1})\}
      where type_i is a predefined MPI datatype, and let ex be the extent of oldtype.
           Given the above, the function cyclic() is defined as follows:
            \operatorname{cyclic}(darq, qsize, r, psize, \mathsf{oldtype})
               = \{(MPI_LB, 0),
                   (type_0, disp_0 + r \times darq \times ex), \ldots,
                           (type_{n-1}, disp_{n-1} + r \times darq \times ex),
                   (type_0, disp_0 + (r \times darq + 1) \times ex), \ldots,
                           (type_{n-1}, disp_{n-1} + (r \times darq + 1) \times ex),
                   (type_0, disp_0 + ((r+1) \times darq - 1) \times ex), \ldots,
41
                           (type_{n-1}, disp_{n-1} + ((r+1) \times darg - 1) \times ex),
                   (type_0, disp_0 + r \times darq \times ex + psize \times darq \times ex), \dots,
                           (type_{n-1}, disp_{n-1} + r \times darg \times ex + psize \times darg \times ex),
46
                   (type_0, disp_0 + (r \times darq + 1) \times ex + psize \times darq \times ex), \dots,
47
                           (type_{n-1}, disp_{n-1} + (r \times darq + 1) \times ex + psize \times darq \times ex),
```

93

40

47

```
(type_0, disp_0 + ((r+1) \times darq - 1) \times ex + psize \times darq \times ex), \dots,
                     (type_{n-1}, disp_{n-1} + ((r+1) \times darg - 1) \times ex + psize \times darg \times ex),
            (type_0, disp_0 + r \times darg \times ex + psize \times darg \times ex \times (count - 1)), \dots,
                    (type_{n-1}, disp_{n-1} + r \times darq \times ex + psize \times darq \times ex \times (count - 1)).
            (type_0, disp_0 + (r \times darq + 1) \times ex + psize \times darq \times ex \times (count - 1)), \dots,
                    (type_{n-1}, disp_{n-1} + (r \times darq + 1) \times ex
                                                                                                       11
                             +psize \times darg \times ex \times (count - 1),
            (type_0, disp_0 + (r \times darq + darq_{last} - 1) \times ex
                             +psize \times darq \times ex \times (count - 1)), \dots,
                    (type_{n-1}, disp_{n-1} + (r \times darq + darq_{last} - 1) \times ex
                             +psize \times dara \times ex \times (count - 1).
            (MPI_UB, qsize * ex)
where count is defined by this code fragment:
          nblocks = (gsize + (darg - 1)) / darg;
          count = nblocks / psize:
          left_over = nblocks - count * psize;
          if (r < left_over)</pre>
               count = count + 1;
Here, nblocks is the number of blocks that must be distributed among the processors.
Finally, darg_{last} is defined by this code fragment:
          if ((num_in_last_cyclic = gsize % (psize * darg)) == 0)
                darg_last = darg;
          else
                darg last = num in last cvclic - darg * r:
                if (darg_last > darg)
                         darg_last = darg;
                if (darg_last <= 0)
                         darg_last = darg;
Example 4.7 Consider generating the filetypes corresponding to the HPF distribution:
       <oldtype> FILEARRAY(100, 200, 300)
                                                                                                       41
!HPF$ PROCESSORS PROCESSES(2, 3)
!HPF$ DISTRIBUTE FILEARRAY(CYCLIC(10), *, BLOCK) ONTO PROCESSES
This can be achieved by the following Fortran code, assuming there will be six processes
```

attached to the run:

ndims = 3

 $array_of_gsizes(1) = 100$ 

```
4.1. DERIVED DATATYPES
                                                                 93
```

```
(type_0, disp_0 + ((r+1) \times darq - 1) \times ex + psize \times darq \times ex), \ldots,
          (type_{n-1}, disp_{n-1} + ((r+1) \times darg - 1) \times ex + psize \times darg \times ex),
(type_0, disp_0 + r \times darq \times ex + psize \times darq \times ex \times (count - 1)), \dots,
          (type_{n-1}, disp_{n-1} + r \times darq \times ex + psize \times darq \times ex \times (count - 1)).
(type_0, disp_0 + (r \times darq + 1) \times ex + psize \times darq \times ex \times (count - 1)), \dots,
          (type_{n-1}, disp_{n-1} + (r \times darq + 1) \times ex
                    +psize \times darg \times ex \times (count - 1),
(type_0, disp_0 + (r \times darq + darq_{last} - 1) \times ex
                    +psize \times darg \times ex \times (count - 1)), \dots,
         (type_{n-1}, disp_{n-1} + (r \times darq + darq_{last} - 1) \times ex
                    +psize \times darg \times ex \times (count - 1),
(MPI_UB, qsize * ex)
```

where *count* is defined by this code fragment:

```
nblocks = (gsize + (darg - 1)) / darg;
count = nblocks / psize:
left_over = nblocks - count * psize;
if (r < left_over)</pre>
    count = count + 1;
```

Here, nblocks is the number of blocks that must be distributed among the processors. Finally,  $darg_{last}$  is defined by this code fragment:

```
if ((num_in_last_cyclic = gsize % (psize * darg)) == 0)
     darg_last = darg;
else
     darg_last = num_in_last_cyclic - darg * r;
     if (darg_last > darg)
            darg_last = darg;
     if (darg_last <= 0)</pre>
            darg_last = darg;
```

Example 4.7 Consider generating the filetypes corresponding to the HPF distribution:

```
<oldtype> FILEARRAY(100, 200, 300)
!HPF$ PROCESSORS PROCESSES(2, 3)
!HPF$ DISTRIBUTE FILEARRAY(CYCLIC(10), *, BLOCK) ONTO PROCESSES
```

This can be achieved by the following Fortran code, assuming there will be six processes attached to the run:

```
ndims = 3
array_of_gsizes(1) = 100
```

```
94
```

17 18

22

23

24

29 30

43

44

45

46

47

```
array_of_dargs(1) = 10
        array_of_gsizes(2) = 200
        array_of_distribs(2) = MPI_DISTRIBUTE_NONE
        array_of_dargs(2) = 0
        array_of_gsizes(3) = 300
        array_of_distribs(3) = MPI_DISTRIBUTE_BLOCK
        array_of_dargs(3) = MPI_DISTRIBUTE_DFLT_ARG
        arrav of psizes(1) = 2
10
        array_of_psizes(2) = 1
11
        array_of_psizes(3) = 3
12
        call MPI_COMM_SIZE(MPI_COMM_WORLD, size, ierr)
13
        call MPI COMM RANK(MPI COMM WORLD, rank, ierr)
14
        call MPI_TYPE_CREATE_DARRAY(size, rank, ndims, array_of_gsizes, &
15
             array_of_distribs, array_of_dargs, array_of_psizes,
16
             MPI_ORDER_FORTRAN, oldtype, newtype, ierr)
```

array\_of\_distribs(1) = MPI\_DISTRIBUTE\_CYCLIC

#### 4.1.5 Address and Size Functions

The displacements in a general datatype are relative to some initial buffer address. Absolute addresses can be substituted for these displacements: we treat them as displacements relative to "address zero," the start of the address space. This initial address zero is indicated by the constant MPI\_BOTTOM. Thus, a datatype can specify the absolute address of the entries in the communication buffer, in which case the buf argument is passed the value MPI\_BOTTOM.

The address of a location in memory can be found by invoking the function  $\mathsf{MPI}$  GET ADDRESS.

#### MPI\_GET\_ADDRESS(location, address)

```
IN
                location
                                           location in caller memory (choice)
32
       OUT
                address
33
                                           address of location (integer)
34
35
     int MPI_Get_address(void *location, MPI_Aint *address)
    MPI_GET_ADDRESS(LOCATION, ADDRESS, IERROR)
         <type> LOCATION(*)
         INTEGER IERROR
39
         INTEGER(KIND=MPI ADDRESS KIND) ADDRESS
40
41
     MPI::Aint MPI::Get_address(void* location)
42
```

This function replaces MPI\_ADDRESS, whose use is deprecated. See also Chapter 15. Returns the (byte) address of location.

Advice to users. Current Fortran MPI codes will run unmodified, and will port to any system. However, they may fail if addresses larger than  $2^{32} - 1$  are used in the program. New codes should be written so that they use the new functions.

94 CHAPTER 4. DATATYPES

```
array_of_distribs(1) = MPI_DISTRIBUTE_CYCLIC
        array_of_dargs(1) = 10
        array_of_gsizes(2) = 200
        array_of_distribs(2) = MPI_DISTRIBUTE_NONE
         array_of_dargs(2) = 0
        array_of_gsizes(3) = 300
        array_of_distribs(3) = MPI_DISTRIBUTE_BLOCK
         array_of_dargs(3) = MPI_DISTRIBUTE_DFLT_ARG
         arrav of psizes(1) = 2
         array_of_psizes(2) = 1
        array_of_psizes(3) = 3
12
         call MPI_COMM_SIZE(MPI_COMM_WORLD, size, ierr)
13
        call MPI COMM RANK(MPI COMM WORLD, rank, ierr)
14
        call MPI_TYPE_CREATE_DARRAY(size, rank, ndims, array_of_gsizes, &
15
              array_of_distribs, array_of_dargs, array_of_psizes,
16
             MPI_ORDER_FORTRAN, oldtype, newtype, ierr)
```

#### 4.1.5 Address and Size Functions

The displacements in a general datatype are relative to some initial buffer address. **Absolute addresses** can be substituted for these displacements: we treat them as displacements relative to "address zero," the start of the address space. This initial address zero is indicated by the constant MPI\_BOTTOM. Thus, a datatype can specify the absolute address of the entries in the communication buffer, in which case the buf argument is passed the value MPI\_BOTTOM.

The address of a location in memory can be found by invoking the function  $\mathsf{MPI}$  GET ADDRESS.

```
MPI_GET_ADDRESS(location, address)
```

44

46

47

```
IN location location in caller memory (choice)

33 OUT address address of location (integer)

34

35 int MPI_Get_address(void *location, MPI_Aint *address)

36

37 MPI_GET_ADDRESS(LOCATION, ADDRESS, IERROR)

38 <type> LOCATION(*)

39 INTEGER IERROR

40 INTEGER (KIND=MPI_ADDRESS_KIND) ADDRESS

41 MPI::Aint MPI::Get_address(void* location)
```

This function replaces MPI\_ADDRESS, whose use is deprecated. See also Chapter 15. Returns the (byte) address of location.

Advice to users. Current Fortran MPI codes will run unmodified, and will port to any system. However, they may fail if addresses larger than  $2^{32} - 1$  are used in the program. New codes should be written so that they use the new functions.

This provides compatibility with C/C++ and avoids errors on 64 bit architectures. However, such newly written codes may need to be (slightly) rewritten to port to old Fortran 77 environments that do not support KIND declarations. (*End of advice to users.*)

95

32 33

### Example 4.8 Using MPI\_GET\_ADDRESS for an array.

```
REAL A(100,100)

INTEGER(KIND=MPI_ADDRESS_KIND) I1, I2, DIFF

CALL MPI_GET_ADDRESS(A(1,1), I1, IERROR)

CALL MPI_GET_ADDRESS(A(10,10), I2, IERROR)

DIFF = I2 - I1

! The value of DIFF is 909*sizeofreal; the values of I1 and I2 are
! implementation dependent.
```

Advice to users. C users may be tempted to avoid the usage of MPI\_GET\_ADDRESS and rely on the availability of the address operator &. Note, however, that & cast-expression is a pointer, not an address. ISO C does not require that the value of a pointer (or the pointer cast to int) be the absolute address of the object pointed at — although this is commonly the case. Furthermore, referencing may not have a unique definition on machines with a segmented address space. The use of MPI\_GET\_ADDRESS to "reference" C variables guarantees portability to such machines as well. (End of advice to users.)

Advice to users. To prevent problems with the argument copying and register optimization done by Fortran compilers, please note the hints in subsections "Problems Due to Data Copying and Sequence Association," and "A Problem with Register Optimization" in Section 16.2.2 on pages 463 and 466. (End of advice to users.)

The following auxiliary function provides useful information on derived datatypes.

```
MPI_TYPE_SIZE(datatype, size)

IN datatype datatype (handle)

OUT size datatype size (integer)

int MPI_Type_size(MPI_Datatype datatype, int *size)

MPI_TYPE_SIZE(DATATYPE, SIZE, IERROR)
    INTEGER DATATYPE, SIZE, IERROR

int MPI::Datatype::Get_size() const
```

MPI\_TYPE\_SIZE returns the total size, in bytes, of the entries in the type signature associated with datatype; i.e., the total size of the data in a message that would be created with this datatype. Entries that occur multiple times in the datatype are counted with their multiplicity.

4.1. DERIVED DATATYPES 95

This provides compatibility with C/C++ and avoids errors on 64 bit architectures. However, such newly written codes may need to be (slightly) rewritten to port to old Fortran 77 environments that do not support KIND declarations. (*End of advice to users.*)

### Example 4.8 Using MPI\_GET\_ADDRESS for an array.

REAL A(100,100)

```
INTEGER(KIND=MPI_ADDRESS_KIND) I1, I2, DIFF
CALL MPI_GET_ADDRESS(A(1,1), I1, IERROR)
CALL MPI_GET_ADDRESS(A(10,10), I2, IERROR)
DIFF = I2 - I1
! The value of DIFF is 909*sizeofreal; the values of I1 and I2 are
! implementation dependent.
```

Advice to users. C users may be tempted to avoid the usage of MPI\_GET\_ADDRESS and rely on the availability of the address operator &. Note, however, that & cast-expression is a pointer, not an address. ISO C does not require that the value of a pointer (or the pointer cast to int) be the absolute address of the object pointed at — although this is commonly the case. Furthermore, referencing may not have a unique definition on machines with a segmented address space. The use of MPI\_GET\_ADDRESS to "reference" C variables guarantees portability to such machines as well. (End of advice to users.)

Advice to users. To prevent problems with the argument copying and register optimization done by Fortran compilers, please note the hints in subsections "Problems Due to Data Copying and Sequence Association," and "A Problem with Register Optimization" in Section 16.2.2 on pages 463 and 466. (End of advice to users.)

The following auxiliary function provides useful information on derived datatypes.

```
MPI_TYPE_SIZE(datatype, size)

IN datatype datatype (handle)

OUT size datatype size (integer)

int MPI_Type_size(MPI_Datatype datatype, int *size)

MPI_TYPE_SIZE(DATATYPE, SIZE, IERROR)

INTEGER DATATYPE, SIZE, IERROR

int MPI::Datatype::Get_size() const
```

MPI\_TYPE\_SIZE returns the total size, in bytes, of the entries in the type signature associated with datatype; i.e., the total size of the data in a message that would be created with this datatype. Entries that occur multiple times in the datatype are counted with their multiplicity.

### 4.1.6 Lower-Bound and Upper-Bound Markers

It is often convenient to define explicitly the lower bound and upper bound of a type map, and override the definition given on page 96. This allows one to define a datatype that has "holes" at its beginning or its end, or a datatype with entries that extend above the upper bound or below the lower bound. Examples of such usage are provided in Section 4.1.14. Also, the user may want to overide the alignment rules that are used to compute upper bounds and extents. E.g., a C compiler may allow the user to overide default alignment rules for some of the structures within a program. The user has to specify explicitly the bounds of the datatypes that match these structures.

To achieve this, we add two additional "pseudo-datatypes," MPI\_LB and MPI\_UB, that can be used, respectively, to mark the lower bound or the upper bound of a datatype. These pseudo-datatypes occupy no space  $(extent(MPI_LB) = extent(MPI_UB) = 0)$ . They do not affect the size or count of a datatype, and do not affect the content of a message created with this datatype. However, they do affect the definition of the extent of a datatype and, therefore, affect the outcome of a replication of this datatype by a datatype constructor.

Example 4.9 Let D = (-3, 0, 6);  $T = (MPI_LB, MPI_INT, MPI_UB)$ , and B = (1, 1, 1). Then a call to  $MPI_TYPE_STRUCT(3, B, D, T, type1)$  creates a new datatype that has an extent of 9 (from -3 to 5, 5 included), and contains an integer at displacement 0. This is the datatype defined by the sequence  $\{(lb, -3), (int, 0), (ub, 6)\}$ . If this type is replicated twice by a call to  $MPI_TYPE_CONTIGUOUS(2, type1, type2)$  then the newly created type can be described by the sequence  $\{(lb, -3), (int, 0), (int, 9), (ub, 15)\}$ . (An entry of type ub can be deleted if there is another entry of type ub with a higher displacement; an entry of type lb can be deleted if there is another entry of type lb with a lower displacement.)

In general, if

22

23

24

25 26

27 28

29

31

32 33 34

35

36 37

39 40

41

42

43

44

46 47

$$Typemap = \{(type_0, disp_0), ..., (type_{n-1}, disp_{n-1})\},\$$

then the **lower bound** of *Typemap* is defined to be

$$lb(Typemap) = \begin{cases} \min_{j} disp_{j} & \text{if no entry has basic type } \mathsf{lb} \\ \min_{j} \{ disp_{j} \text{ such that } type_{j} = \mathsf{lb} \} & \text{otherwise} \end{cases}$$

Similarly, the **upper bound** of *Typemap* is defined to be

$$ub(Typemap) = \left\{ \begin{array}{ll} \max_{j} disp_{j} + sizeof(type_{j}) + \epsilon & \text{if no entry has basic type ub} \\ \max_{j} \{disp_{j} \text{ such that } type_{j} = \mathsf{ub} \} & \text{otherwise} \end{array} \right.$$

Then

$$extent(Typemap) = ub(Typemap) - lb(Typemap)$$

If  $type_i$  requires alignment to a byte address that is a multiple of  $k_i$ , then  $\epsilon$  is the least nonnegative increment needed to round extent(Typemap) to the next multiple of  $\max_i k_i$ .

The formal definitions given for the various data type constructors apply now, with the amended definition of  ${\bf extent}.$  96 CHAPTER 4. DATATYPES

### 4.1.6 Lower-Bound and Upper-Bound Markers

It is often convenient to define explicitly the lower bound and upper bound of a type map, and override the definition given on page 96. This allows one to define a datatype that has "holes" at its beginning or its end, or a datatype with entries that extend above the upper bound or below the lower bound. Examples of such usage are provided in Section 4.1.14. Also, the user may want to overide the alignment rules that are used to compute upper bounds and extents. E.g., a C compiler may allow the user to overide default alignment rules for some of the structures within a program. The user has to specify explicitly the bounds of the datatypes that match these structures.

To achieve this, we add two additional "pseudo-datatypes," MPI\_LB and MPI\_UB, that can be used, respectively, to mark the lower bound or the upper bound of a datatype. These pseudo-datatypes occupy no space (extent(MPI\_LB) = extent(MPI\_UB) = 0). They do not affect the size or count of a datatype, and do not affect the content of a message created with this datatype. However, they do affect the definition of the extent of a datatype and, therefore, affect the outcome of a replication of this datatype by a datatype constructor.

**Example 4.9** Let D = (-3, 0, 6);  $T = (MPI_LB, MPI_INT, MPI_UB)$ , and B = (1, 1, 1). Then a call to  $MPI_TYPE_STRUCT(3, B, D, T, type1)$  creates a new datatype that has an extent of 9 (from -3 to 5, 5 included), and contains an integer at displacement 0. This is the datatype defined by the sequence  $\{(lb, -3), (int, 0), (ub, 6)\}$ . If this type is replicated twice by a call to  $MPI_TYPE_CONTIGUOUS(2, type1, type2)$  then the newly created type can be described by the sequence  $\{(lb, -3), (int, 0), (int, 9), (ub, 15)\}$ . (An entry of type ub can be deleted if there is another entry of type ub with a higher displacement; an entry of type lb can be deleted if there is another entry of type lb with a lower displacement.)

In general, if

$$Typemap = \{(type_0, disp_0), ..., (type_{n-1}, disp_{n-1})\},\$$

then the **lower bound** of *Typemap* is defined to be

$$lb(Typemap) = \begin{cases} \min_{j} disp_{j} & \text{if no entry has basic type lb} \\ \min_{j} \{disp_{j} \text{ such that } type_{j} = \mathsf{lb} \} & \text{otherwise} \end{cases}$$

Similarly, the **upper bound** of *Typemap* is defined to be

$$ub(Typemap) = \begin{cases} \max_{j} disp_{j} + sizeof(type_{j}) + \epsilon & \text{if no entry has basic type ub} \\ \max_{j} \{disp_{j} \text{ such that } type_{j} = \mathsf{ub} \} & \text{otherwise} \end{cases}$$

Then

44

47

$$extent(Typemap) = ub(Typemap) - lb(Typemap)$$

extent(Typemap) = uo(Typemap) - to(Typemap)

If  $type_i$  requires alignment to a byte address that is a multiple of  $k_i$ , then  $\epsilon$  is the least nonnegative increment needed to round extent(Typemap) to the next multiple of  $\max_i k_i$ .

The formal definitions given for the various datatype constructors apply now, with the amended definition of **extent**.

### 4.1.7 Extent and Bounds of Datatypes

The following function replaces the three functions MPI\_TYPE\_UB, MPI\_TYPE\_LB and MPI\_TYPE\_EXTENT. It also returns address sized integers, in the Fortran binding. The use of MPI\_TYPE\_UB, MPI\_TYPE\_LB and MPI\_TYPE\_EXTENT is deprecated.

### MPI\_TYPE\_GET\_EXTENT(datatype, lb, extent)

IN	datatype	data type to get information on (handle)	
OUT	lb	lower bound of datatype (integer)	
OUT	extent	extent of datatype (integer)	

```
MPI_TYPE_GET_EXTENT(DATATYPE, LB, EXTENT, IERROR)
INTEGER DATATYPE, IERROR
INTEGER(KIND = MPI_ADDRESS_KIND) LB, EXTENT
```

```
void MPI::Datatype::Get_extent(MPI::Aint& lb, MPI::Aint& extent) const
```

Returns the lower bound and the extent of datatype (as defined in Section 4.1.6 on page 96).

MPI allows one to change the extent of a datatype, using lower bound and upper bound markers (MPI\_LB and MPI\_UB). This is useful, as it allows to control the stride of successive datatypes that are replicated by datatype constructors, or are replicated by the count argument in a send or receive call. However, the current mechanism for achieving it is painful; also it is restrictive. MPI\_LB and MPI\_UB are "sticky": once present in a datatype, they cannot be overridden (e.g., the upper bound can be moved up, by adding a new MPI\_UB marker, but cannot be moved down below an existing MPI\_UB marker). A new type constructor is provided to facilitate these changes. The use of MPI\_LB and MPI\_UB is deprecated.

#### MPI\_TYPE\_CREATE\_RESIZED(oldtype, lb, extent, newtype)

IN	oldtype	input datatype (handle)
IN	lb	new lower bound of datatype (integer)
IN	extent	new extent of datatype (integer)
OUT	newtype	output datatype (handle)

```
MPI_TYPE_CREATE_RESIZED(OLDTYPE, LB, EXTENT, NEWTYPE, IERROR)
INTEGER OLDTYPE, NEWTYPE, IERROR
INTEGER(KIND=MPI_ADDRESS_KIND) LB, EXTENT
```

4.1. DERIVED DATATYPES 97

### 4.1.7 Extent and Bounds of Datatypes

The following function replaces the three functions MPI\_TYPE\_UB, MPI\_TYPE\_LB and MPI\_TYPE\_EXTENT. It also returns address sized integers, in the Fortran binding. The use of MPI\_TYPE\_UB, MPI\_TYPE\_LB and MPI\_TYPE\_EXTENT is deprecated.

### MPI\_TYPE\_GET\_EXTENT(datatype, lb, extent)

IN	datatype	datatype to get information on (handle)
OUT	lb	lower bound of datatype (integer)
OUT	extent	extent of datatype (integer)

```
MPI_TYPE_GET_EXTENT(DATATYPE, LB, EXTENT, IERROR)
INTEGER DATATYPE, IERROR
INTEGER(KIND = MPI ADDRESS KIND) LB. EXTENT
```

```
void MPI::Datatype::Get_extent(MPI::Aint& lb, MPI::Aint& extent) const
```

Returns the lower bound and the extent of datatype (as defined in Section 4.1.6 on page 96).

MPI allows one to change the extent of a datatype, using lower bound and upper bound markers (MPI\_LB and MPI\_UB). This is useful, as it allows to control the stride of successive datatypes that are replicated by datatype constructors, or are replicated by the count argument in a send or receive call. However, the current mechanism for achieving it is painful; also it is restrictive. MPI\_LB and MPI\_UB are "sticky": once present in a datatype, they cannot be overridden (e.g., the upper bound can be moved up, by adding a new MPI\_UB marker, but cannot be moved down below an existing MPI\_UB marker). A new type constructor is provided to facilitate these changes. The use of MPI\_LB and MPI\_UB is deprecated.

#### MPI\_TYPE\_CREATE\_RESIZED(oldtype, lb, extent, newtype)

IN	oldtype	input datatype (handle)
IN	lb	new lower bound of datatype (integer)
IN	extent	new extent of datatype (integer)
OUT	newtype	output datatype (handle)

```
MPI_TYPE_CREATE_RESIZED(OLDTYPE, LB, EXTENT, NEWTYPE, IERROR)
INTEGER OLDTYPE, NEWTYPE, IERROR
INTEGER(KIND=MPI_ADDRESS_KIND) LB, EXTENT
```

Returns in newtype a handle to a new datatype that is identical to oldtype, except that the lower bound of this new datatype is set to be lb, and its upper bound is set to be lb + extent. Any previous lb and ub markers are erased, and a new pair of lower bound and upper bound markers are put in the positions indicated by the lb and extent arguments. This affects the behavior of the datatype when used in communication operations, with count > 1, and when used in the construction of new derived datatypes.

Advice to users. It is strongly recommended that users use these two new functions, rather than the old MPI-1 functions to set and access lower bound, upper bound and extent of datatypes. (End of advice to users.)

### 4.1.8 True Extent of Datatypes

10 11 12

13

15

21

22

23

24

25

27 28

29

30 31

32

33 34

35

36

39

40

41

42

43

44

45

46

47

Suppose we implement gather (see also Section 5.5 on page 137) as a spanning tree implemented on top of point-to-point routines. Since the receive buffer is only valid on the root process, one will need to allocate some temporary space for receiving data on intermediate nodes. However, the datatype extent cannot be used as an estimate of the amount of space that needs to be allocated, if the user has modified the extent using the MPI\_UB and MPI\_LB values. A function is provided which returns the true extent of the datatype.

```
MPI_TYPE_GET_TRUE_EXTENT(datatype, true_lb, true_extent)
```

```
IN
                                     datatype to get information on (handle)
           datatype
  OUT
           true Ib
                                     true lower bound of datatype (integer)
  OUT
          true_extent
                                     true size of datatype (integer)
int MPI_Type_get_true_extent(MPI_Datatype datatype, MPI_Aint *true_lb,
              MPI_Aint *true_extent)
MPI_TYPE_GET_TRUE_EXTENT(DATATYPE, TRUE_LB, TRUE_EXTENT, IERROR)
    INTEGER DATATYPE, IERROR
    INTEGER(KIND = MPI_ADDRESS_KIND) TRUE_LB, TRUE_EXTENT
void MPI::Datatype::Get_true_extent(MPI::Aint& true_lb,
              MPI::Aint& true_extent) const
```

true\_lb returns the offset of the lowest unit of store which is addressed by the datatype, i.e., the lower bound of the corresponding typemap, ignoring MPI\_LB markers. true\_extent returns the true size of the datatype, i.e., the extent of the corresponding typemap, ignoring MPI\_LB and MPI\_UB markers, and performing no rounding for alignment. If the typemap associated with datatype is

```
associated with datatype is Typemap = \{(type_0, disp_0), \dots, (type_{n-1}, disp_{n-1})\} Then true\_lb(Typemap) = min_j \{disp_j \ : \ type_j \neq \mathbf{lb}, \mathbf{ub}\}, true\_ub(Typemap) = max_i \{disp_j + sizeof(type_j) \ : \ type_j \neq \mathbf{lb}, \mathbf{ub}\},
```

98 CHAPTER 4. DATATYPES

Returns in newtype a handle to a new datatype that is identical to oldtype, except that the lower bound of this new datatype is set to be lb, and its upper bound is set to be lb + extent. Any previous lb and ub markers are erased, and a new pair of lower bound and upper bound markers are put in the positions indicated by the lb and extent arguments. This affects the behavior of the datatype when used in communication operations, with count > 1, and when used in the construction of new derived datatypes.

Advice to users. It is strongly recommended that users use these two new functions, rather than the old MPI-1 functions to set and access lower bound, upper bound and extent of datatypes. (End of advice to users.)

### 4.1.8 True Extent of Datatypes

12

13

21

22

23

41

Suppose we implement gather (see also Section 5.5 on page 137) as a spanning tree implemented on top of point-to-point routines. Since the receive buffer is only valid on the root process, one will need to allocate some temporary space for receiving data on intermediate nodes. However, the datatype extent cannot be used as an estimate of the amount of space that needs to be allocated, if the user has modified the extent using the MPI\_UB and MPI\_LB values. A function is provided which returns the true extent of the datatype.

```
MPI_TYPE_GET_TRUE_EXTENT(datatype, true_lb, true_extent)
```

```
datatype to get information on (handle)
                datatype
24
       OUT
                true lb
                                           true lower bound of datatype (integer)
25
               true_extent
                                           true size of datatype (integer)
     int MPI_Type_get_true_extent(MPI_Datatype datatype, MPI_Aint *true_lb,
                   MPI_Aint *true_extent)
     MPI_TYPE_GET_TRUE_EXTENT(DATATYPE, TRUE_LB, TRUE_EXTENT, IERROR)
         INTEGER DATATYPE, IERROR
         INTEGER(KIND = MPI_ADDRESS_KIND) TRUE_LB, TRUE_EXTENT
     void MPI::Datatype::Get_true_extent(MPI::Aint& true_lb,
                   MPI::Aint& true_extent) const
```

true\_lb returns the offset of the lowest unit of store which is addressed by the datatype, i.e., the lower bound of the corresponding typemap, ignoring MPI\_LB markers. true\_extent returns the true size of the datatype, i.e., the extent of the corresponding typemap, ignoring MPI\_LB and MPI\_UB markers, and performing no rounding for alignment. If the typemap associated with datatype is

```
Typemap = \{(type_0, disp_0), \dots, (type_{n-1}, disp_{n-1})\}
Then

true_lb(Typemap) = min_j\{disp_j : type_j \neq lb, ub\},

true_ub(Typemap) = max_i\{disp_i + sizeof(type_i) : type_i \neq lb, ub\},
```

 $true\_extent(Typemap) = true\_ub(Typemap) - true\_lb(typemap).$ 

and

99

15

22

33

40

47

(Readers should compare this with the definitions in Section 4.1.6 on page 96 and Section 4.1.7 on page 97, which describe the function MPI TYPE GET EXTENT.)

The true\_extent is the minimum number of bytes of memory necessary to hold a datatype, uncompressed.

#### 4.1.9 Commit and Free

A datatype object has to be **committed** before it can be used in a communication. As an argument in datatype constructors, uncommitted and also committed datatypes can be used. There is no need to commit basic datatypes. They are "pre-committed."

The commit operation commits the datatype, that is, the formal description of a communication buffer, not the content of that buffer. Thus, after a datatype has been committed, it can be repeatedly reused to communicate the changing content of a buffer or, indeed, the content of different buffers, with different starting addresses.

Advice to implementors. The system may "compile" at commit time an internal representation for the datatype that facilitates communication, e.g. change from a compacted representation to a flat representation of the datatype, and select the most convenient transfer mechanism. (End of advice to implementors.)

 ${\sf MPI\_TYPE\_COMMIT} \ {\rm will} \ {\rm accept} \ {\rm a} \ {\rm committed} \ {\rm datatype}; \ {\rm in} \ {\rm this} \ {\rm case}, \ {\rm it} \ {\rm is} \ {\rm equivalent}$  to a no-op.

Example 4.10 The following code fragment gives examples of using MPI\_TYPE\_COMMIT.

4.1. DERIVED DATATYPES 99

and

 $true\_extent(Typemap) = true\_ub(Typemap) - true\_lb(typemap).$ 

(Readers should compare this with the definitions in Section 4.1.6 on page 96 and Section 4.1.7 on page 97, which describe the function MPI\_TYPE\_GET\_EXTENT.)

The true\_extent is the minimum number of bytes of memory necessary to hold a datatype, uncompressed.

#### 4.1.9 Commit and Free

MPI\_TYPE\_COMMIT(datatype)

A datatype object has to be **committed** before it can be used in a communication. As an argument in datatype constructors, uncommitted and also committed datatypes can be used. There is no need to commit basic datatypes. They are "pre-committed."

The commit operation commits the datatype, that is, the formal description of a communication buffer, not the content of that buffer. Thus, after a datatype has been committed, it can be repeatedly reused to communicate the changing content of a buffer or, indeed, the content of different buffers, with different starting addresses.

Advice to implementors. The system may "compile" at commit time an internal representation for the datatype that facilitates communication, e.g. change from a compacted representation to a flat representation of the datatype, and select the most convenient transfer mechanism. (End of advice to implementors.)

MPI\_TYPE\_COMMIT will accept a committed data type; in this case, it is equivalent to a no-op.

Example 4.10 The following code fragment gives examples of using MPI\_TYPE\_COMMIT.

```
CALL MPI_TYPE_COMMIT(type1, ierr)
! now type1 can be used anew for communication

MPI_TYPE_FREE(datatype)
INOUT datatype datatype that is freed (handle)

int MPI_Type_free(MPI_Datatype *datatype)

MPI_TYPE_FREE(DATATYPE, IERROR)
INTEGER DATATYPE, IERROR

void MPI::Datatype::Free()
```

Marks the datatype object associated with datatype for deallocation and sets datatype to MPI\_DATATYPE\_NULL. Any communication that is currently using this datatype will complete normally. Freeing a datatype does not affect any other datatype that was built from the freed datatype. The system behaves as if input datatype arguments to derived datatype constructors are passed by value.

Advice to implementors. The implementation may keep a reference count of active communications that use the datatype, in order to decide when to free it. Also, one may implement constructors of derived datatypes so that they keep pointers to their datatype arguments, rather then copying them. In this case, one needs to keep track of active datatype definition references in order to know when a datatype object can be freed. (End of advice to implementors.)

# 4.1.10 Duplicating a Datatype

12 13

14

15

20

21

22

23

24

25

27

30

33

34

35

39

41 42

44

46

47

```
MPI_TYPE_DUP(type, newtype)
```

 $\begin{array}{lll} \mbox{IN} & \mbox{type} & \mbox{datatype (handle)} \\ \mbox{OUT} & \mbox{newtype} & \mbox{copy of type (handle)} \end{array}$ 

int MPI\_Type\_dup(MPI\_Datatype type, MPI\_Datatype \*newtype)

MPI\_TYPE\_DUP(TYPE, NEWTYPE, IERROR)
INTEGER TYPE, NEWTYPE, IERROR

MPI::Datatype MPI::Datatype::Dup() const

MPI\_TYPE\_DUP is a type constructor which duplicates the existing

type with associated key values. For each key value, the respective copy callback function determines the attribute value associated with this key in the new communicator; one particular action that a copy callback may take is to delete the attribute from the new datatype. Returns in newtype a new datatype with exactly the same properties as type and any copied cached information, see Section 6.7.4 on page 230. The new datatype has identical upper bound and lower bound and yields the same net result when fully decoded

100 CHAPTER 4. DATATYPES

```
CALL MPI_TYPE_COMMIT(type1, ierr)

! now type1 can be used anew for communication

MPI_TYPE_FREE(datatype)

INOUT datatype datatype that is freed (handle)

int MPI_Type_free(MPI_Datatype *datatype)

MPI_TYPE_FREE(DATATYPE, IERROR)

INTEGER DATATYPE, IERROR

void MPI::Datatype::Free()
```

Marks the datatype object associated with datatype for deallocation and sets datatype to MPI\_DATATYPE\_NULL. Any communication that is currently using this datatype will complete normally. Freeing a datatype does not affect any other datatype that was built from the freed datatype. The system behaves as if input datatype arguments to derived datatype constructors are passed by value.

Advice to implementors. The implementation may keep a reference count of active communications that use the datatype, in order to decide when to free it. Also, one may implement constructors of derived datatypes so that they keep pointers to their datatype arguments, rather then copying them. In this case, one needs to keep track of active datatype definition references in order to know when a datatype object can be freed. (End of advice to implementors.)

### 4.1.10 Duplicating a Datatype

15

22

23

24

33

34

```
MPI_TYPE_DUP(type, newtype)
```

```
IN type datatype (handle)

OUT newtype copy of type (handle)
```

int MPI\_Type\_dup(MPI\_Datatype type, MPI\_Datatype \*newtype)

MPI\_TYPE\_DUP(TYPE, NEWTYPE, IERROR)
INTEGER TYPE, NEWTYPE, IERROR

MPI::Datatype MPI::Datatype::Dup() const

MPI\_TYPE\_DUP is a type constructor which duplicates the existing type with associated key values. For each key value, the respective copy callback function determines the attribute value associated with this key in the new communicator; one particular action that a copy callback may take is to delete the attribute from the new datatype. Returns in newtype a new datatype with exactly the same properties as type and any copied cached information, see Section 6.7.4 on page 230. The new datatype has identical upper bound and lower bound and yields the same net result when fully decoded

with the functions in Section 4.1.13. The newtype has the same committed state as the old type.

### 4.1.11 Use of General Datatypes in Communication

Handles to derived datatypes can be passed to a communication call wherever a datatype argument is required. A call of the form  $MPI\_SEND(buf, count, datatype, ...)$ , where count > 1, is interpreted as if the call was passed a new datatype which is the concatenation of count copies of datatype. Thus,  $MPI\_SEND(buf, count, datatype, dest, tag, comm)$  is equivalent to,

11

45

```
MPI_TYPE_CONTIGUOUS(count, datatype, newtype)
MPI_TYPE_COMMIT(newtype)
MPI_SEND(buf, 1, newtype, dest, tag, comm).
```

Similar statements apply to all other communication functions that have a count and datatype argument.

Suppose that a send operation MPI\_SEND(buf, count, datatype, dest, tag, comm) is executed, where datatype has type map,

```
\{(type_0, disp_0), ..., (type_{n-1}, disp_{n-1})\},\
```

and extent extent. (Empty entries of "pseudo-type" MPI\_UB and MPI\_LB are not listed in the type map, but they affect the value of extent.) The send operation sends  $n \cdot \text{count}$  entries, where entry  $i \cdot n + j$  is at location  $addr_{i,j} = \text{buf} + extent \cdot i + disp_j$  and has type  $type_j$ , for i = 0, ..., count - 1 and j = 0, ..., n - 1. These entries need not be contiguous, nor distinct; their order can be arbitrary.

The variable stored at address  $addr_{i,j}$  in the calling program should be of a type that matches  $type_j$ , where type matching is defined as in Section 3.3.1. The message sent contains  $n \cdot \text{count}$  entries, where entry  $i \cdot n + j$  has type  $type_j$ .

Similarly, suppose that a receive operation MPI\_RECV(buf, count, datatype, source, tag, comm, status) is executed, where datatype has type map,

```
\{(type_0, disp_0), ..., (type_{n-1}, disp_{n-1})\},\
```

with extent extent. (Again, empty entries of "pseudo-type" MPI\_UB and MPI\_LB are not listed in the type map, but they affect the value of extent.) This receive operation receives  $n \cdot \text{count}$  entries, where entry  $i \cdot n + j$  is at location buf  $+ extent \cdot i + disp_j$  and has type  $type_j$ . If the incoming message consists of k elements, then we must have  $k \leq n \cdot \text{count}$ ; the  $i \cdot n + j$ -th element of the message should have a type that matches  $type_j$ .

Type matching is defined according to the type signature of the corresponding datatypes, that is, the sequence of basic type components. Type matching does not depend on some aspects of the datatype definition, such as the displacements (layout in memory) or the intermediate types used.

**Example 4.11** This example shows that type matching is defined in terms of the basic types that a derived type consists of.

```
CALL MPI_TYPE_CONTIGUOUS( 2, MPI_REAL, type2, ...)

CALL MPI_TYPE_CONTIGUOUS( 4, MPI_REAL, type4, ...)
```

4.1. DERIVED DATATYPES 101

with the functions in Section 4.1.13. The newtype has the same committed state as the old type.

## 4.1.11 Use of General Datatypes in Communication

Handles to derived datatypes can be passed to a communication call wherever a datatype argument is required. A call of the form MPI\_SEND(buf, count, datatype, ...), where count > 1, is interpreted as if the call was passed a new datatype which is the concatenation of count copies of datatype. Thus, MPI\_SEND(buf, count, datatype, dest, tag, comm) is equivalent to.

```
MPI_TYPE_CONTIGUOUS(count, datatype, newtype)
MPI_TYPE_COMMIT(newtype)
MPI_SEND(buf, 1, newtype, dest, tag, comm).
```

Similar statements apply to all other communication functions that have a count and datatype argument.

Suppose that a send operation MPI\_SEND(buf, count, datatype, dest, tag, comm) is executed, where datatype has type map,

```
\{(type_0, disp_0), ..., (type_{n-1}, disp_{n-1})\},\
```

and extent extent. (Empty entries of "pseudo-type" MPI\_UB and MPI\_LB are not listed in the type map, but they affect the value of extent.) The send operation sends  $n \cdot \text{count}$  entries, where entry  $i \cdot n + j$  is at location  $addr_{i,j} = \text{buf} + extent \cdot i + disp_j$  and has type  $type_j$ , for i = 0, ..., count - 1 and j = 0, ..., n - 1. These entries need not be contiguous, nor distinct; their order can be arbitrary.

The variable stored at address  $addr_{i,j}$  in the calling program should be of a type that matches  $type_j$ , where type matching is defined as in Section 3.3.1. The message sent contains  $n \cdot \text{count}$  entries, where entry  $i \cdot n + j$  has type  $type_j$ .

Similarly, suppose that a receive operation MPI\_RECV(buf, count, datatype, source, tag, comm, status) is executed, where datatype has type map,

```
\{(type_0, disp_0), ..., (type_{n-1}, disp_{n-1})\},\
```

with extent extent. (Again, empty entries of "pseudo-type" MPI\_UB and MPI\_LB are not listed in the type map, but they affect the value of extent.) This receive operation receives  $n \cdot \text{count}$  entries, where entry  $i \cdot n + j$  is at location buf  $+ extent \cdot i + disp_j$  and has type  $type_j$ . If the incoming message consists of k elements, then we must have  $k \leq n \cdot \text{count}$ ; the  $i \cdot n + j$ -th element of the message should have a type that matches  $type_j$ .

Type matching is defined according to the type signature of the corresponding datatypes, that is, the sequence of basic type components. Type matching does not depend on some aspects of the datatype definition, such as the displacements (layout in memory) or the intermediate types used.

**Example 4.11** This example shows that type matching is defined in terms of the basic types that a derived type consists of.

```
...
CALL MPI_TYPE_CONTIGUOUS( 2, MPI_REAL, type2, ...)
CALL MPI_TYPE_CONTIGUOUS( 4, MPI_REAL, type4, ...)
```

```
CALL MPI_TYPE_CONTIGUOUS( 2, type2, type22, ...)

CALL MPI_SEND( a, 4, MPI_REAL, ...)

CALL MPI_SEND( a, 2, type2, ...)

CALL MPI_SEND( a, 1, type22, ...)

CALL MPI_SEND( a, 1, type4, ...)

CALL MPI_RECV( a, 4, MPI_REAL, ...)

CALL MPI_RECV( a, 2, type2, ...)

CALL MPI_RECV( a, 1, type22, ...)

CALL MPI_RECV( a, 1, type4, ...)

CALL MPI_RECV( a, 1, type4, ...)
```

Each of the sends matches any of the receives.

14

15

20

21

22

23

24

25

29

30

32 33

34 35

39

A datatype may specify overlapping entries. The use of such a datatype in a receive operation is erroneous. (This is erroneous even if the actual message received is short enough not to write any entry more than once.)

Suppose that MPI\_RECV(buf, count, datatype, dest, tag, comm, status) is executed, where datatype has type map,

```
\{(type_0, disp_0), ..., (type_{n-1}, disp_{n-1})\}.
```

The received message need not fill all the receive buffer, nor does it need to fill a number of locations which is a multiple of n. Any number, k, of basic elements can be received, where  $0 \le k \le \mathsf{count} \cdot n$ . The number of basic elements received can be retrieved from status using the query function MPI\_GET\_ELEMENTS.

#### MPI GET ELEMENTS (status, datatype, count)

```
IN status return status of receive operation (Status)

IN datatype datatype used by receive operation (handle)

OUT count number of received basic elements (integer)
```

int MPI\_Get\_elements(MPI\_Status \*status, MPI\_Datatype datatype, int \*count)

MPI\_GET\_ELEMENTS(STATUS, DATATYPE, COUNT, IERROR)

INTEGER STATUS(MPI\_STATUS\_SIZE), DATATYPE, COUNT, IERROR

int MPI::Status::Get\_elements(const MPI::Datatype& datatype) const

The previously defined function, MPI\_GET\_COUNT (Section 3.2.5), has a different behavior. It returns the number of "top-level entries" received, i.e. the number of "copies" of type datatype. In the previous example, MPI\_GET\_COUNT may return any integer value k, where  $0 \le k \le \text{count}$ . If MPI\_GET\_COUNT returns k, then the number of basic elements received (and the value returned by MPI\_GET\_ELEMENTS) is  $n \cdot k$ . If the number of basic elements received is not a multiple of n, that is, if the receive operation has not received an integral number of datatype "copies," then MPI\_GET\_COUNT returns the value MPI\_UNDEFINED. The datatype argument should match the argument provided by the receive call that set the status variable.

102 CHAPTER 4. DATATYPES

```
CALL MPI_TYPE_CONTIGUOUS( 2, type2, type22, ...)

CALL MPI_SEND( a, 4, MPI_REAL, ...)

CALL MPI_SEND( a, 2, type2, ...)

CALL MPI_SEND( a, 1, type22, ...)

CALL MPI_SEND( a, 1, type4, ...)

...

CALL MPI_RECV( a, 4, MPI_REAL, ...)

CALL MPI_RECV( a, 2, type2, ...)

CALL MPI_RECV( a, 1, type22, ...)

CALL MPI_RECV( a, 1, type22, ...)

CALL MPI_RECV( a, 1, type22, ...)

CALL MPI_RECV( a, 1, type4, ...)
```

Each of the sends matches any of the receives.

A datatype may specify overlapping entries. The use of such a datatype in a receive operation is erroneous. (This is erroneous even if the actual message received is short enough not to write any entry more than once.)

Suppose that MPI\_RECV(buf, count, datatype, dest, tag, comm, status) is executed, where datatype has type map,

```
\{(type_0, disp_0), ..., (type_{n-1}, disp_{n-1})\}.
```

15

33

The received message need not fill all the receive buffer, nor does it need to fill a number of locations which is a multiple of n. Any number, k, of basic elements can be received, where  $0 \le k \le \mathsf{count} \cdot n$ . The number of basic elements received can be retrieved from status using the query function MPI\_GET\_ELEMENTS.

# MPI\_GET\_ELEMENTS( status, datatype, count)

```
IN status return status of receive operation (Status)

IN datatype datatype used by receive operation (handle)

OUT count number of received basic elements (integer)

int MPI_Get_elements(MPI_Status *status, MPI_Datatype datatype, int *count)
```

MDT GET ELEMENTO (GTATUS DATATUDE GOUNT TEDDOD)

MPI\_GET\_ELEMENTS(STATUS, DATATYPE, COUNT, IERROR)

INTEGER STATUS(MPI\_STATUS\_SIZE), DATATYPE, COUNT, IERROR

int MPI::Status::Get\_elements(const MPI::Datatype& datatype) const

The previously defined function, MPI\_GET\_COUNT (Section 3.2.5), has a different behavior. It returns the number of "top-level entries" received, i.e. the number of "copies" of type datatype. In the previous example, MPI\_GET\_COUNT may return any integer value k, where  $0 \le k \le \text{count}$ . If MPI\_GET\_COUNT returns k, then the number of basic elements received (and the value returned by MPI\_GET\_ELEMENTS) is  $n \cdot k$ . If the number of basic elements received is not a multiple of n, that is, if the receive operation has not received an integral number of datatype "copies," then MPI\_GET\_COUNT returns the value MPI\_UNDEFINED. The datatype argument should match the argument provided by the receive call that set the status variable.

Example 4.12 Usage of MPI\_GET\_COUNT and MPI\_GET\_ELEMENTS.

CALL MPI\_RECV(a, 2, Type2, 0, 0, comm, stat, ierr)

CALL MPI\_GET\_COUNT(stat, Type2, i, ierr)

CALL MPI\_TYPE\_CONTIGUOUS(2, MPI\_REAL, Type2, ierr)

CALL MPI\_TYPE\_COMMIT(Type2, ierr)

...

CALL MPI\_COMM\_RANK(comm, rank, ierr)

IF (rank.EQ.0) THEN

CALL MPI\_SEND(a, 2, MPI\_REAL, 1, 0, comm, ierr)

CALL MPI\_SEND(a, 3, MPI\_REAL, 1, 0, comm, ierr)

ELSE IF (rank.EQ.1) THEN

CALL MPI\_RECV(a, 2, Type2, 0, 0, comm, stat, ierr)

CALL MPI\_GET\_COUNT(stat, Type2, i, ierr) ! returns i=1

CALL MPI\_GET\_ELEMENTS(stat, Type2, i, ierr) ! returns i=2

The function MPI\_GET\_ELEMENTS can also be used after a probe to find the number of elements in the probed message. Note that the two functions MPI\_GET\_COUNT and MPI\_GET\_ELEMENTS return the same values when they are used with basic datatypes.

CALL MPI GET ELEMENTS(stat, Type2, i, ierr) ! returns i=3

! returns i=MPI UNDEFINED

22

Rationale. The extension given to the definition of MPI\_GET\_COUNT seems natural: one would expect this function to return the value of the count argument, when the receive buffer is filled. Sometimes datatype represents a basic unit of data one wants to transfer, for example, a record in an array of records (structures). One should be able to find out how many components were received without bothering to divide by the number of elements in each component. However, on other occasions, datatype is used to define a complex layout of data in the receiver memory, and does not represent a basic unit of data for transfers. In such cases, one needs to use the function MPI\_GET\_ELEMENTS. (End of rationale.)

Advice to implementors. The definition implies that a receive cannot change the value of storage outside the entries defined to compose the communication buffer. In particular, the definition implies that padding space in a structure should not be modified when such a structure is copied from one process to another. This would prevent the obvious optimization of copying the structure, together with the padding, as one contiguous block. The implementation is free to do this optimization when it does not impact the outcome of the computation. The user can "force" this optimization by explicitly including padding as part of the message. (End of advice to implementors.)

#### 4.1.12 Correct Use of Addresses

END IF

Successively declared variables in C or Fortran are not necessarily stored at contiguous locations. Thus, care must be exercised that displacements do not cross from one variable to another. Also, in machines with a segmented address space, addresses are not unique and address arithmetic has some peculiar properties. Thus, the use of addresses, that is, displacements relative to the start address MPI\_BOTTOM, has to be restricted.

4.1. DERIVED DATATYPES 103

```
Example 4.12 Usage of MPI_GET_COUNT and MPI_GET_ELEMENTS.
```

```
CALL MPI TYPE CONTIGUOUS(2, MPI REAL, Type2, ierr)
CALL MPI_TYPE_COMMIT(Type2, ierr)
CALL MPI_COMM_RANK(comm, rank, ierr)
IF (rank.EQ.0) THEN
     CALL MPI_SEND(a, 2, MPI_REAL, 1, 0, comm, ierr)
     CALL MPI SEND(a. 3. MPI REAL, 1. 0. comm. ierr)
ELSE IF (rank.EQ.1) THEN
     CALL MPI_RECV(a, 2, Type2, 0, 0, comm, stat, ierr)
     CALL MPI GET COUNT(stat, Type2, i, ierr)
                                                  ! returns i=1
     CALL MPI_GET_ELEMENTS(stat, Type2, i, ierr) ! returns i=2
     CALL MPI_RECV(a, 2, Type2, 0, 0, comm, stat, ierr)
     CALL MPI_GET_COUNT(stat, Type2, i, ierr)
                                                   ! returns i=MPI UNDEFINED
     CALL MPI GET ELEMENTS(stat. Type2, i, ierr) ! returns i=3
END IF
```

The function MPI\_GET\_ELEMENTS can also be used after a probe to find the number of elements in the probed message. Note that the two functions MPI\_GET\_COUNT and MPI\_GET\_ELEMENTS return the same values when they are used with basic datatypes.

Rationale. The extension given to the definition of MPI\_GET\_COUNT seems natural: one would expect this function to return the value of the count argument, when the receive buffer is filled. Sometimes datatype represents a basic unit of data one wants to transfer, for example, a record in an array of records (structures). One should be able to find out how many components were received without bothering to divide by the number of elements in each component. However, on other occasions, datatype is used to define a complex layout of data in the receiver memory, and does not represent a basic unit of data for transfers. In such cases, one needs to use the function MPI\_GET\_ELEMENTS. (End of rationale.)

Advice to implementors. The definition implies that a receive cannot change the value of storage outside the entries defined to compose the communication buffer. In particular, the definition implies that padding space in a structure should not be modified when such a structure is copied from one process to another. This would prevent the obvious optimization of copying the structure, together with the padding, as one contiguous block. The implementation is free to do this optimization when it does not impact the outcome of the computation. The user can "force" this optimization by explicitly including padding as part of the message. (End of advice to implementors.)

#### 4.1.12 Correct Use of Addresses

Successively declared variables in C or Fortran are not necessarily stored at contiguous locations. Thus, care must be exercised that displacements do not cross from one variable to another. Also, in machines with a segmented address space, addresses are not unique and address arithmetic has some peculiar properties. Thus, the use of **addresses**, that is, displacements relative to the start address MPI\_BOTTOM, has to be restricted.

Variables belong to the same **sequential storage** if they belong to the same array, to the same COMMON block in Fortran, or to the same structure in C. Valid addresses are defined recursively as follows:

- 1. The function MPI\_GET\_ADDRESS returns a valid address, when passed as argument a variable of the calling program.
- 2. The buf argument of a communication function evaluates to a valid address, when passed as argument a variable of the calling program.
- 3. If v is a valid address, and i is an integer, then v+i is a valid address, provided v and v+i are in the same sequential storage.
- If v is a valid address then MPI BOTTOM + v is a valid address.

A correct program uses only valid addresses to identify the locations of entries in communication buffers. Furthermore, if u and v are two valid addresses, then the (integer) difference u - v can be computed only if both u and v are in the same sequential storage. No other arithmetic operations can be meaningfully executed on addresses.

The rules above impose no constraints on the use of derived data types, as long as they are used to define a communication buffer that is wholly contained within the same sequential storage. However, the construction of a communication buffer that contains variables that are not within the same sequential storage must obey certain restrictions. Basically, a communication buffer with variables that are not within the same sequential storage can be used only by specifying in the communication call buf = MPl\_BOTTOM, count = 1, and using a datatype argument where all displacements are valid (absolute) addresses.

Advice to users. It is not expected that MPI implementations will be able to detect erroneous, "out of bound" displacements — unless those overflow the user address space — since the MPI call may not know the extent of the arrays and records in the host program. (End of advice to users.)

Advice to implementors. There is no need to distinguish (absolute) addresses and (relative) displacements on a machine with contiguous address space: MPI\_BOTTOM is zero, and both addresses and displacements are integers. On machines where the distinction is required, addresses are recognized as expressions that involve MPI\_BOTTOM. (End of advice to implementors.)

### 4.1.13 Decoding a Datatype

10

11

12

13

14

15

17

18

22

23

24

25

27

28

29

30

31 32

33

34

35

41

42

44

MPI datatype objects allow users to specify an arbitrary layout of data in memory. There are several cases where accessing the layout information in opaque datatype objects would be useful. The opaque datatype object has found a number of uses outside MPI. Furthermore, a number of tools wish to display internal information about a datatype. To achieve this, datatype decoding functions are provided. The two functions in this section are used together to decode datatypes to recreate the calling sequence used in their initial definition. These can be used to allow a user to determine the type map and type signature of a datatype.

104 CHAPTER 4. DATATYPES

Variables belong to the same **sequential storage** if they belong to the same array, to the same COMMON block in Fortran, or to the same structure in C. Valid addresses are defined recursively as follows:

- The function MPI\_GET\_ADDRESS returns a valid address, when passed as argument a variable of the calling program.
- The buf argument of a communication function evaluates to a valid address, when passed as argument a variable of the calling program.
- 3. If v is a valid address, and i is an integer, then v+i is a valid address, provided v and v+i are in the same sequential storage.
- 4. If v is a valid address then  $MPI_BOTTOM + v$  is a valid address.

A correct program uses only valid addresses to identify the locations of entries in communication buffers. Furthermore, if u and v are two valid addresses, then the (integer) difference u - v can be computed only if both u and v are in the same sequential storage. No other arithmetic operations can be meaningfully executed on addresses.

The rules above impose no constraints on the use of derived datatypes, as long as they are used to define a communication buffer that is wholly contained within the same sequential storage. However, the construction of a communication buffer that contains variables that are not within the same sequential storage must obey certain restrictions. Basically, a communication buffer with variables that are not within the same sequential storage can be used only by specifying in the communication call buf =  $MPI_BOTTOM$ , count = 1, and using a datatype argument where all displacements are valid (absolute) addresses.

Advice to users. It is not expected that MPI implementations will be able to detect erroneous, "out of bound" displacements — unless those overflow the user address space — since the MPI call may not know the extent of the arrays and records in the host program. (End of advice to users.)

Advice to implementors. There is no need to distinguish (absolute) addresses and (relative) displacements on a machine with contiguous address space: MPI\_BOTTOM is zero, and both addresses and displacements are integers. On machines where the distinction is required, addresses are recognized as expressions that involve MPI\_BOTTOM. (End of advice to implementors.)

### 4.1.13 Decoding a Datatype

10

12

13

15

MPI datatype objects allow users to specify an arbitrary layout of data in memory. There are several cases where accessing the layout information in opaque datatype objects would be useful. The opaque datatype object has found a number of uses outside MPI. Furthermore, a number of tools wish to display internal information about a datatype. To achieve this, datatype decoding functions are provided. The two functions in this section are used together to decode datatypes to recreate the calling sequence used in their initial definition. These can be used to allow a user to determine the type map and type signature of a datatype.

MPI\_TYPE\_GET\_ENVELOPE(datatype, num\_integers, num\_addresses, num\_datatypes, combiner)

IN	datatype	datatype to access (handle)
OUT	num_integers	$\begin{array}{c} \text{number of input integers used in the call constructing} \\ \text{combiner (nonnegative integer)} \end{array}$
OUT	num_addresses	number of input addresses used in the call constructing ${\sf combiner}$ (nonnegative integer)
OUT	num_datatypes	number of input data types used in the call constructing ${\sf combiner}$ (nonnegative integer)
OUT	combiner	combiner (state)

MPI\_TYPE\_GET\_ENVELOPE(DATATYPE, NUM\_INTEGERS, NUM\_ADDRESSES, NUM\_DATATYPES, COMBINER. IERROR)

INTEGER DATATYPE, NUM\_INTEGERS, NUM\_ADDRESSES, NUM\_DATATYPES, COMBINER, IERROR

22

For the given datatype, MPI\_TYPE\_GET\_ENVELOPE returns information on the number and type of input arguments used in the call that created the datatype. The number-of-arguments values returned can be used to provide sufficiently large arrays in the decoding routine MPI\_TYPE\_GET\_CONTENTS. This call and the meaning of the returned values is described below. The combiner reflects the MPI datatype constructor call that was used in creating datatype.

Rationale. By requiring that the combiner reflect the constructor used in the creation of the datatype, the decoded information can be used to effectively recreate the calling sequence used in the original creation. One call is effectively the same as another when the information obtained from MPI\_TYPE\_GET\_CONTENTS may be used with either to produce the same outcome. C calls MPI\_Type\_hindexed and MPI\_Type\_create\_hindexed are always effectively the same while the Fortran call MPI\_TYPE\_HINDEXED will be different than either of these in some MPI implementations. This is the most useful information and was felt to be reasonable even though it constrains implementations to remember the original constructor sequence even if the internal representation is different.

The decoded information keeps track of datatype duplications. This is important as one needs to distinguish between a predefined datatype and a dup of a predefined datatype. The former is a constant object that cannot be freed, while the latter is a derived datatype that can be freed. (*End of rationale*.)

The list below has the values that can be returned in combiner on the left and the call associated with them on the right.

If combiner is MPI\_COMBINER\_NAMED then datatype is a named predefined datatype.

4.1. DERIVED DATATYPES 105

MPI_TYPE_GET_ENVELOPE(datatype,	num_integers,	num_addresses,	num_datatypes,	com-
biner)				

IN	datatype	datatype to access (handle)
OUT	num_integers	number of input integers used in the call constructing ${\sf combiner}$ (nonnegative integer)
OUT	num_addresses	number of input addresses used in the call constructing ${\sf combiner}$ (nonnegative integer)
OUT	num_datatypes	number of input data types used in the call constructing ${\sf combiner}$ (nonnegative integer)
OUT	combiner	combiner (state)

MPI\_TYPE\_GET\_ENVELOPE(DATATYPE, NUM\_INTEGERS, NUM\_ADDRESSES, NUM\_DATATYPES, COMBINER. IERROR)

INTEGER DATATYPE, NUM\_INTEGERS, NUM\_ADDRESSES, NUM\_DATATYPES, COMBINER, IERROR

For the given datatype, MPI\_TYPE\_GET\_ENVELOPE returns information on the number and type of input arguments used in the call that created the datatype. The number-of-arguments values returned can be used to provide sufficiently large arrays in the decoding routine MPI\_TYPE\_GET\_CONTENTS. This call and the meaning of the returned values is described below. The combiner reflects the MPI datatype constructor call that was used in creating datatype.

Rationale. By requiring that the combiner reflect the constructor used in the creation of the datatype, the decoded information can be used to effectively recreate the calling sequence used in the original creation. One call is effectively the same as another when the information obtained from MPI\_TYPE\_GET\_CONTENTS may be used with either to produce the same outcome. C calls MPI\_Type\_hindexed and MPI\_Type\_create\_hindexed are always effectively the same while the Fortran call MPI\_TYPE\_HINDEXED will be different than either of these in some MPI implementations. This is the most useful information and was felt to be reasonable even though it constrains implementations to remember the original constructor sequence even if the internal representation is different.

The decoded information keeps track of datatype duplications. This is important as one needs to distinguish between a predefined datatype and a dup of a predefined datatype. The former is a constant object that cannot be freed, while the latter is a derived datatype that can be freed. (*End of rationale*.)

The list below has the values that can be returned in combiner on the left and the call associated with them on the right.

If combiner is MPI\_COMBINER\_NAMED then datatype is a named predefined datatype.

	MPI_COMBINER_NAMED	a named predefined datatype
	MPI_COMBINER_DUP	MPI_TYPE_DUP
	MPI_COMBINER_CONTIGUOUS	MPI_TYPE_CONTIGUOUS
	MPI_COMBINER_VECTOR	MPI_TYPE_VECTOR
	MPI_COMBINER_HVECTOR_INTEGER	MPI_TYPE_HVECTOR from Fortran
	MPI_COMBINER_HVECTOR	MPI_TYPE_HVECTOR from C or C++
		and in some case Fortran
		or MPI_TYPE_CREATE_HVECTOR
	MPI_COMBINER_INDEXED	MPI_TYPE_INDEXED
	MPI_COMBINER_HINDEXED_INTEGER	MPI_TYPE_HINDEXED from Fortran
	MPI_COMBINER_HINDEXED	MPI_TYPE_HINDEXED from C or C++
		and in some case Fortran
		or MPI_TYPE_CREATE_HINDEXED
	MPI_COMBINER_INDEXED_BLOCK	MPI_TYPE_CREATE_INDEXED_BLOCK
	MPI_COMBINER_STRUCT_INTEGER	MPI_TYPE_STRUCT from Fortran
	MPI_COMBINER_STRUCT	MPI_TYPE_STRUCT from C or C++
		and in some case Fortran
		or MPI_TYPE_CREATE_STRUCT
1	MPI_COMBINER_SUBARRAY	MPI_TYPE_CREATE_SUBARRAY
1	MPI_COMBINER_DARRAY	MPI_TYPE_CREATE_DARRAY
	MPI_COMBINER_F90_REAL	MPI_TYPE_CREATE_F90_REAL
	MPI_COMBINER_F90_COMPLEX	MPI_TYPE_CREATE_F90_COMPLEX
	MPI_COMBINER_F90_INTEGER	MPI_TYPE_CREATE_F90_INTEGER
	MPI_COMBINER_RESIZED	MPI_TYPE_CREATE_RESIZED

Table 4.1: combiner values returned from MPI\_TYPE\_GET\_ENVELOPE

For deprecated calls with address arguments, we sometimes need to differentiate whether the call used an integer or an address size argument. For example, there are two combiners for hvector: MPI\_COMBINER\_HVECTOR\_INTEGER and MPI\_COMBINER\_HVECTOR. The former is used if it was the MPI-1 call from Fortran, and the latter is used if it was the MPI-1 call from C or C++. However, on systems where MPI\_ADDRESS\_KIND = MPI\_INTEGER\_KIND (i.e., where integer arguments and address size arguments are the same), the combiner MPI\_COMBINER\_HVECTOR may be returned for a datatype constructed by a call to MPI\_TYPE\_HVECTOR from Fortran. Similarly, MPI\_COMBINER\_HINDEXED may be returned for a datatype constructed by a call to MPI\_TYPE\_STRUCT may be returned for a datatype constructed by a call to MPI\_TYPE\_STRUCT from Fortran. On such systems, one need not differentiate constructors that take address size arguments from constructors that take integer arguments, since these are the same. The preferred calls all use address sized arguments so two combiners are not required for them.

Rationale. For recreating the original call, it is important to know if address information may have been truncated. The deprecated calls from Fortran for a few routines could be subject to truncation in the case where the default INTEGER size is smaller than the size of an address. (End of rationale.)

106 CHAPTER 4. DATATYPES

2	MPI_COMBINER_NAMED	a named predefined datatype
3	MPI_COMBINER_DUP	MPI_TYPE_DUP
4	MPI_COMBINER_CONTIGUOUS	MPI_TYPE_CONTIGUOUS
5	MPI_COMBINER_VECTOR	MPI_TYPE_VECTOR
6	MPI_COMBINER_HVECTOR_INTEGER	MPI_TYPE_HVECTOR from Fortran
7	MPI_COMBINER_HVECTOR	MPI_TYPE_HVECTOR from C or C++
8		and in some case Fortran
9		or MPI_TYPE_CREATE_HVECTOR
10	MPI_COMBINER_INDEXED	MPI_TYPE_INDEXED
11	MPI_COMBINER_HINDEXED_INTEGER	MPI_TYPE_HINDEXED from Fortran
12	MPI_COMBINER_HINDEXED	MPI_TYPE_HINDEXED from C or C++
13		and in some case Fortran
14		or MPI_TYPE_CREATE_HINDEXED
15	MPI_COMBINER_INDEXED_BLOCK	MPI_TYPE_CREATE_INDEXED_BLOCK
16	MPI_COMBINER_STRUCT_INTEGER	MPI_TYPE_STRUCT from Fortran
17	MPI_COMBINER_STRUCT	MPI_TYPE_STRUCT from C or C++
18		and in some case Fortran
19		or MPI_TYPE_CREATE_STRUCT
20	MPI_COMBINER_SUBARRAY	MPI_TYPE_CREATE_SUBARRAY
21	MPI_COMBINER_DARRAY	MPI_TYPE_CREATE_DARRAY
22	MPI_COMBINER_F90_REAL	MPI_TYPE_CREATE_F90_REAL
23	MPI_COMBINER_F90_COMPLEX	MPI_TYPE_CREATE_F90_COMPLEX
	MPI_COMBINER_F90_INTEGER	MPI_TYPE_CREATE_F90_INTEGER
24	MPI_COMBINER_RESIZED	MPI_TYPE_CREATE_RESIZED

Table 4.1: combiner values returned from MPI\_TYPE\_GET\_ENVELOPE

For deprecated calls with address arguments, we sometimes need to differentiate whether the call used an integer or an address size argument. For example, there are two combiners for hvector: MPI\_COMBINER\_HVECTOR\_INTEGER and MPI\_COMBINER\_HVECTOR. The former is used if it was the MPI-1 call from Fortran, and the latter is used if it was the MPI-1 call from C or C++. However, on systems where MPI\_ADDRESS\_KIND = MPI\_INTEGER\_KIND (i.e., where integer arguments and address size arguments are the same), the combiner MPI\_COMBINER\_HVECTOR may be returned for a datatype constructed by a call to MPI\_TYPE\_HVECTOR from Fortran. Similarly, MPI\_COMBINER\_HINDEXED may be returned for a datatype constructed by a call to MPI\_TYPE\_STRUCT may be returned for a datatype constructed by a call to MPI\_TYPE\_STRUCT from Fortran. On such systems, one need not differentiate constructors that take address size arguments from constructors that take integer arguments, since these are the same. The preferred calls all use address sized arguments so two combiners are not required for them.

Rationale. For recreating the original call, it is important to know if address information may have been truncated. The deprecated calls from Fortran for a few routines could be subject to truncation in the case where the default INTEGER size is smaller than the size of an address. (End of rationale.)

The actual arguments used in the creation call for a datatype can be obtained from the call:

MPI\_TYPE\_GET\_CONTENTS(datatype, max\_integers, max\_addresses, max\_datatypes, array\_of\_integers, array\_of\_addresses, array\_of\_datatypes)

IN	datatype	datatype to access (handle)
IN	max_integers	number of elements in ${\sf array\_of\_integers}$ (nonnegative integer)
IN	max_addresses	$number\ of\ elements\ in\ {\sf array\_of\_addresses}\ (nonnegative \\ integer)$
IN	max_datatypes	$\label{lem:number} \mbox{number of elements in $\array$\_of$\_datatypes (nonnegative integer)$}$
OUT	array_of_integers	contains integer arguments used in constructing datatype (array of integers)
OUT	array_of_addresses	contains address arguments used in constructing datatype (array of integers)
OUT	array_of_datatypes	contains datatype arguments used in constructing datatype (array of handles)

23

34

47

MPI\_TYPE\_GET\_CONTENTS(DATATYPE, MAX\_INTEGERS, MAX\_ADDRESSES, MAX\_DATATYPES, ARRAY\_OF\_INTEGERS, ARRAY\_OF\_ADDRESSES, ARRAY\_OF\_DATATYPES, IERROR)

INTEGER DATATYPE, MAX\_INTEGERS, MAX\_ADDRESSES, MAX\_DATATYPES,
ARRAY\_OF\_INTEGERS(\*), ARRAY\_OF\_DATATYPES(\*), IERROR
INTEGER(KIND=MPI\_ADDRESS\_KIND) ARRAY\_OF\_ADDRESSES(\*)

datatype must be a predefined unnamed or a derived datatype; the call is erroneous if datatype is a predefined named datatype.

The values given for max\_integers, max\_addresses, and max\_datatypes must be at least as large as the value returned in num\_integers, num\_addresses, and num\_datatypes, respectively, in the call MPI\_TYPE\_GET\_ENVELOPE for the same datatype argument.

Rationale. The arguments max\_integers, max\_addresses, and max\_datatypes allow for error checking in the call. (End of rationale.)

The datatypes returned in array\_of\_datatypes are handles to datatype objects that are equivalent to the datatypes used in the original construction call. If these were derived

4.1. DERIVED DATATYPES 107

The actual arguments used in the creation call for a datatype can be obtained from the call:

MPI\_TYPE\_GET\_CONTENTS(datatype, max\_integers, max\_addresses, max\_datatypes, array\_of\_integers, array\_of\_addresses, array\_of\_datatypes)

IN	datatype	data type to access (handle)
IN	max_integers	$number\ of\ elements\ in\ {\sf array\_of\_integers}\ (nonnegative integer)$
IN	max_addresses	$number\ of\ elements\ in\ {\tt array\_of\_addresses}\ (nonnegative integer)$
IN	max_datatypes	number of elements in $array\_of\_datatypes$ (nonnegative integer)
OUT	array_of_integers	contains integer arguments used in constructing datatype (array of integers)
OUT	array_of_addresses	contains address arguments used in constructing datatype (array of integers)
OUT	array_of_datatypes	contains datatype arguments used in constructing datatype (array of handles)

MPI\_TYPE\_GET\_CONTENTS(DATATYPE, MAX\_INTEGERS, MAX\_ADDRESSES, MAX\_DATATYPES, ARRAY\_OF\_INTEGERS, ARRAY\_OF\_ADDRESSES, ARRAY\_OF\_DATATYPES, IERROR)

INTEGER DATATYPE, MAX\_INTEGERS, MAX\_ADDRESSES, MAX\_DATATYPES,
ARRAY\_OF\_INTEGERS(\*), ARRAY\_OF\_DATATYPES(\*), IERROR
INTEGER(KIND=MPI\_ADDRESS\_KIND) ARRAY\_OF\_ADDRESSES(\*)

datatype must be a predefined unnamed or a derived datatype; the call is erroneous if datatype is a predefined named datatype.

The values given for max\_integers, max\_addresses, and max\_datatypes must be at least as large as the value returned in num\_integers, num\_addresses, and num\_datatypes, respectively, in the call MPI\_TYPE\_GET\_ENVELOPE for the same datatype argument.

Rationale. The arguments max\_integers, max\_addresses, and max\_datatypes allow for error checking in the call. (End of rationale.)

The datatypes returned in array\_of\_datatypes are handles to datatype objects that are equivalent to the datatypes used in the original construction call. If these were derived

datatypes, then the returned datatypes are new datatype objects, and the user is responsible for freeing these datatypes with MPI\_TYPE\_FREE. If these were predefined datatypes, then the returned datatype is equal to that (constant) predefined datatype and cannot be freed.

The committed state of returned derived datatypes is undefined, i.e., the datatypes may or may not be committed. Furthermore, the content of attributes of returned datatypes is undefined.

Note that MPI\_TYPE\_GET\_CONTENTS can be invoked with a datatype argument that was constructed using MPI\_TYPE\_CREATE\_F90\_REAL, MPI\_TYPE\_CREATE\_F90\_INTEGER, or MPI\_TYPE\_CREATE\_F90\_COMPLEX (an unnamed predefined datatype). In such a case, an empty array\_of\_datatypes is returned.

Rationale. The definition of datatype equivalence implies that equivalent predefined datatypes are equal. By requiring the same handle for named predefined datatypes, it is possible to use the == or .EQ. comparison operator to determine the datatype involved. (End of rationale.)

Advice to implementors. The datatypes returned in array\_of\_datatypes must appear to the user as if each is an equivalent copy of the datatype used in the type constructor call. Whether this is done by creating a new datatype or via another mechanism such as a reference count mechanism is up to the implementation as long as the semantics are preserved. (End of advice to implementors.)

Rationale. The committed state and attributes of the returned datatype is deliberately left vague. The datatype used in the original construction may have been modified since its use in the constructor call. Attributes can be added, removed, or modified as well as having the datatype committed. The semantics given allow for a reference count implementation without having to track these changes. (End of rationale.)

In the deprecated datatype constructor calls, the address arguments in Fortran are of type INTEGER. In the preferred calls, the address arguments are of type INTEGER(KIND=MPI\_ADDRESS\_KIND). The call MPI\_TYPE\_GET\_CONTENTS returns all addresses in an argument of type INTEGER(KIND=MPI\_ADDRESS\_KIND). This is true even if the deprecated calls were used. Thus, the location of values returned can be thought of as being returned by the C bindings. It can also be determined by examining the preferred calls for datatype constructors for the deprecated calls that involve addresses.

Rationale. By having all address arguments returned in the array\_of\_addresses argument, the result from a C and Fortran decoding of a datatype gives the result in the same argument. It is assumed that an integer of type INTEGER(KIND=MPI\_ADDRESS\_KIND) will be at least as large as the INTEGER argument used in datatype construction with the old MPI-1 calls so no loss of information will occur. (End of rationale.)

The following defines what values are placed in each entry of the returned arrays depending on the datatype constructor used for datatype. It also specifies the size of the arrays needed which is the values returned by MPI\_TYPE\_GET\_ENVELOPE. In Fortran, the following calls were made:

108 CHAPTER 4. DATATYPES

datatypes, then the returned datatypes are new datatype objects, and the user is responsible for freeing these datatypes with MPI\_TYPE\_FREE. If these were predefined datatypes, then the returned datatype is equal to that (constant) predefined datatype and cannot be freed.

The committed state of returned derived datatypes is undefined, i.e., the datatypes may or may not be committed. Furthermore, the content of attributes of returned datatypes is undefined.

Note that MPI\_TYPE\_GET\_CONTENTS can be invoked with a datatype argument that was constructed using MPI\_TYPE\_CREATE\_F90\_REAL, MPI\_TYPE\_CREATE\_F90\_INTEGER, or MPI\_TYPE\_CREATE\_F90\_COMPLEX (an unnamed predefined datatype). In such a case, an empty array\_of\_datatypes is returned.

Rationale. The definition of datatype equivalence implies that equivalent predefined datatypes are equal. By requiring the same handle for named predefined datatypes, it is possible to use the == or .EQ. comparison operator to determine the datatype involved. (End of rationale.)

Advice to implementors. The datatypes returned in array\_of\_datatypes must appear to the user as if each is an equivalent copy of the datatype used in the type constructor call. Whether this is done by creating a new datatype or via another mechanism such as a reference count mechanism is up to the implementation as long as the semantics are preserved. (End of advice to implementors.)

Rationale. The committed state and attributes of the returned datatype is deliberately left vague. The datatype used in the original construction may have been modified since its use in the constructor call. Attributes can be added, removed, or modified as well as having the datatype committed. The semantics given allow for a reference count implementation without having to track these changes. (End of rationale.)

In the deprecated datatype constructor calls, the address arguments in Fortran are of type INTEGER. In the preferred calls, the address arguments are of type INTEGER(KIND=MPI\_ADDRESS\_KIND). The call MPI\_TYPE\_GET\_CONTENTS returns all addresses in an argument of type INTEGER(KIND=MPI\_ADDRESS\_KIND). This is true even if the deprecated calls were used. Thus, the location of values returned can be thought of as being returned by the C bindings. It can also be determined by examining the preferred calls for datatype constructors for the deprecated calls that involve addresses.

Rationale. By having all address arguments returned in the array\_of\_addresses argument, the result from a C and Fortran decoding of a datatype gives the result in the same argument. It is assumed that an integer of type INTEGER(KIND=MPI\_ADDRESS\_KIND) will be at least as large as the INTEGER argument used in datatype construction with the old MPI-1 calls so no loss of information will occur. (End of rationale.)

The following defines what values are placed in each entry of the returned arrays depending on the datatype constructor used for datatype. It also specifies the size of the arrays needed which is the values returned by MPI\_TYPE\_GET\_ENVELOPE. In Fortran, the following calls were made:

```
PARAMETER (LARGE = 1000)
      INTEGER TYPE, NI, NA, ND, COMBINER, I(LARGE), D(LARGE), IERROR
      INTEGER(KIND=MPI ADDRESS KIND) A(LARGE)
      CONSTRUCT DATATYPE TYPE (NOT SHOWN)
      CALL MPI TYPE GET ENVELOPE (TYPE, NI, NA, ND, COMBINER, IERROR)
      IF ((NI .GT. LARGE) .OR. (NA .GT. LARGE) .OR. (ND .GT. LARGE)) THEN
        WRITE (*, *) "NI, NA, OR ND = ", NI, NA, ND, &
        " RETURNED BY MPI TYPE GET ENVELOPE IS LARGER THAN LARGE = ". LARGE
        CALL MPI_ABORT(MPI_COMM_WORLD, 99)
      CALL MPI TYPE GET CONTENTS(TYPE, NI, NA, ND, I, A, D, IERROR)
or in C the analogous calls of:
#define LARGE 1000
int ni, na, nd, combiner, i[LARGE];
MPI Aint a[LARGE]:
MPI_Datatype type, d[LARGE];
/* construct datatype type (not shown) */
MPI_Type_get_envelope(type, &ni, &na, &nd, &combiner);
if ((ni > LARGE) || (na > LARGE) || (nd > LARGE)) {
  fprintf(stderr, "ni, na, or nd = %d %d %d returned by ", ni, na, nd);
  fprintf(stderr, "MPI_Type_get_envelope is larger than LARGE = %d\n",
          LARGE);
  MPI_Abort(MPI_COMM_WORLD, 99);
}:
MPI_Type_get_contents(type, ni, na, nd, i, a, d);
    The C++ code is in analogy to the C code above with the same values returned.
   In the descriptions that follow, the lower case name of arguments is used.
    If combiner is MPI COMBINER NAMED then it is erroneous to call
MPI TYPE GET CONTENTS.
    If combiner is MPI COMBINER DUP then
Constructor argument C & C++ location Fortran location
                             d[0]
                                              D(1)
oldtype
and ni = 0, na = 0, nd = 1.
   If combiner is MPI_COMBINER_CONTIGUOUS then
Constructor argument C & C++ location Fortran location
 count
                                               I(1)
                             i[0]
 oldtype
                             d[0]
                                              D(1)
and ni = 1, na = 0, nd = 1.
   If combiner is MPI_COMBINER_VECTOR then
Constructor argument C & C++ location Fortran location
                                               I(1)
 count
                             i[0]
 blocklength
                             i[1]
                                               I(2)
 stride
                             i[2]
                                               I(3)
 oldtype
                             d[0]
                                              D(1)
```

4.1. DERIVED DATATYPES 109

```
PARAMETER (LARGE = 1000)
      INTEGER TYPE, NI, NA, ND, COMBINER, I(LARGE), D(LARGE), IERROR
      INTEGER(KIND=MPI ADDRESS KIND) A(LARGE)
      CONSTRUCT DATATYPE TYPE (NOT SHOWN)
      CALL MPI TYPE GET ENVELOPE (TYPE, NI, NA, ND, COMBINER, IERROR)
      IF ((NI .GT. LARGE) .OR. (NA .GT. LARGE) .OR. (ND .GT. LARGE)) THEN
        WRITE (*, *) "NI, NA, OR ND = ", NI, NA, ND, &
        " RETURNED BY MPI TYPE GET ENVELOPE IS LARGER THAN LARGE = ". LARGE
        CALL MPI_ABORT(MPI_COMM_WORLD, 99)
      CALL MPI_TYPE_GET_CONTENTS(TYPE, NI, NA, ND, I, A, D, IERROR)
or in C the analogous calls of:
#define LARGE 1000
int ni, na, nd, combiner, i[LARGE];
MPI Aint a[LARGE]:
MPI_Datatype type, d[LARGE];
/* construct datatype type (not shown) */
MPI_Type_get_envelope(type, &ni, &na, &nd, &combiner);
if ((ni > LARGE) || (na > LARGE) || (nd > LARGE)) {
  fprintf(stderr, "ni, na, or nd = %d %d %d returned by ", ni, na, nd);
  fprintf(stderr, "MPI_Type_get_envelope is larger than LARGE = %d\n",
          LARGE);
  MPI_Abort(MPI_COMM_WORLD, 99);
MPI_Type_get_contents(type, ni, na, nd, i, a, d);
   The C++ code is in analogy to the C code above with the same values returned.
   In the descriptions that follow, the lower case name of arguments is used.
   If combiner is MPI COMBINER NAMED then it is erroneous to call
MPI TYPE GET CONTENTS.
    If combiner is MPI COMBINER DUP then
Constructor argument C & C++ location Fortran location
                            d[0]
                                              D(1)
oldtype
and ni = 0, na = 0, nd = 1.
   If combiner is MPI_COMBINER_CONTIGUOUS then
```

Constructor argument	C & C++ location	Fortran location
count	i[0]	I(1)
oldtype	d[0]	D(1)

and ni = 1, na = 0, nd = 1.

If combiner is MPI\_COMBINER\_VECTOR then

Constructor argument	C & C++ location	Fortran location
count	i[0]	I(1)
blocklength	i[1]	I(2)
stride	i[2]	I(3)
oldtype	d[0]	D(1)

and ni = 3, na = 0, nd = 1.

If combiner is MPI\_COMBINER\_HVECTOR\_INTEGER or MPI\_COMBINER\_HVECTOR then

Constructor argument	C & C++ location	Fortran location
count	i[0]	I(1)
blocklength	i[1]	I(2)
stride	a[0]	A(1)
oldtype	d[0]	D(1)

and ni = 2, na = 1, nd = 1.

If combiner is MPI\_COMBINER\_INDEXED then

Constructor argument	C & C++ location	Fortran location
count	i[0]	I(1)
array_of_blocklengths	i[1] to i[i[0]]	I(2)  to  I(I(1)+1)
array_of_displacements	i[i[0]+1] to $i[2*i[0]]$	I(I(1)+2) to $I(2*I(1)+1)$
oldtype	d[0]	D(1)

and ni = 2\*count+1, na = 0, nd = 1.

If combiner is MPI\_COMBINER\_HINDEXED\_INTEGER or MPI\_COMBINER\_HINDEXED then

Constructor argument	C & C++ location	Fortran location
count	i[0]	I(1)
array_of_blocklengths	i[1] to i[i[0]]	I(2) to $I(I(1)+1)$
array_of_displacements	a[0]  to  a[i[0]-1]	A(1) to $A(I(1))$
oldtype	d[0]	D(1)

and ni = count+1, na = count, nd = 1.

22 23 24

25

34

If combiner is MPI\_COMBINER\_INDEXED\_BLOCK then

Constructor argument	C & C++ location	Fortran location
count	i[0]	I(1)
blocklength	i[1]	I(2)
array_of_displacements	i[2]  to  i[i[0]+1]	I(3)  to  I(I(1)+2)
oldtype	d[0]	D(1)

and ni = count + 2, na = 0, nd = 1.

If combiner is MPI\_COMBINER\_STRUCT\_INTEGER or MPI\_COMBINER\_STRUCT then

Constructor argument	C & C++ location	Fortran location
count	i[0]	I(1)
array_of_blocklengths	i[1] to i[i[0]]	I(2)  to  I(I(1)+1)
array_of_displacements	a[0]  to  a[i[0]-1]	A(1) to $A(I(1))$
array_of_types	d[0]  to  d[i[0]-1]	D(1) to $D(I(1))$

and ni = count+1, na = count, nd = count.

If combiner is MPI\_COMBINER\_SUBARRAY then

Constructor argument	C & C++ location	Fortran location
ndims	i[0]	I(1)
array_of_sizes	i[1] to i[i[0]]	I(2)  to  I(I(1)+1)
array_of_subsizes	i[i[0]+1] to $i[2*i[0]]$	I(I(1)+2) to $I(2*I(1)+1)$
array_of_starts	i[2*i[0]+1] to $i[3*i[0]]$	I(2*I(1)+2) to $I(3*I(1)+1)$
order	i[3*i[0]+1]	I(3*I(1)+2]
oldtype	d[0]	D(1)

110 CHAPTER 4. DATATYPES

and ni = 3, na = 0, nd = 1.

If combiner is MPI\_COMBINER\_HVECTOR\_INTEGER or MPI\_COMBINER\_HVECTOR then

Constructor argument	C & C++ location	Fortran location
count	i[0]	I(1)
blocklength	i[1]	I(2)
stride	a[0]	A(1)
oldtype	d[0]	D(1)

and ni = 2, na = 1, nd = 1.

If combiner is MPI\_COMBINER\_INDEXED then

Constructor argument	C & C++ location	Fortran location
count	i[0]	I(1)
array_of_blocklengths	i[1] to i[i[0]]	I(2)  to  I(I(1)+1)
array_of_displacements	i[i[0]+1] to $i[2*i[0]]$	I(I(1)+2) to $I(2*I(1)+1)$
oldtype	d[0]	D(1)

and ni = 2\*count+1, na = 0, nd = 1.

If combiner is MPI\_COMBINER\_HINDEXED\_INTEGER or MPI\_COMBINER\_HINDEXED then

Constructor argument	C & C++ location	Fortran location
count	i[0]	I(1)
array_of_blocklengths	i[1] to i[i[0]]	I(2)  to  I(I(1)+1)
array_of_displacements	a[0]  to  a[i[0]-1]	A(1) to $A(I(1))$
oldtype	d[0]	D(1)

and ni = count+1, na = count, nd = 1.

If combiner is MPI\_COMBINER\_INDEXED\_BLOCK then

7	Constructor argument	C & C++ location	Fortran location
	count	i[0]	I(1)
·	blocklength	i[1]	I(2)
, )	array_of_displacements	i[2]  to  i[i[0]+1]	I(3)  to  I(I(1)+2)
1	oldtype	d[0]	D(1)

and ni = count + 2, na = 0, nd = 1.

If combiner is MPI\_COMBINER\_STRUCT\_INTEGER or MPI\_COMBINER\_STRUCT then

Constructor argument	C & C++ location	Fortran location
count	i[0]	I(1)
array_of_blocklengths	i[1] to i[i[0]]	I(2)  to  I(I(1)+1)
array_of_displacements	a[0]  to  a[i[0]-1]	A(1) to $A(I(1))$
array_of_types	d[0] to $d[i[0]-1]$	D(1) to $D(I(1))$

and ni = count+1, na = count, nd = count.

If combiner is MPI\_COMBINER\_SUBARRAY then

_		
Constructor argument	C & C++ location	Fortran location
ndims	i[0]	I(1)
array_of_sizes	i[1] to i[i[0]]	I(2)  to  I(I(1)+1)
array_of_subsizes	i[i[0]+1] to $i[2*i[0]]$	I(I(1)+2) to $I(2*I(1)+1)$
array_of_starts	i[2*i[0]+1] to $i[3*i[0]]$	I(2*I(1)+2) to $I(3*I(1)+1)$
order	i[3*i[0]+1]	I(3*I(1)+2]
oldtype	d[0]	D(1)

111

and ni = 3\*ndims+2, na = 0, nd = 1. If combiner is MPI\_COMBINER\_DARRAY then

Constructor argument	C & C++ location	Fortran location
size	i[0]	I(1)
rank	i[1]	I(2)
ndims	i[2]	I(3)
array_of_gsizes	i[3]  to  i[i[2]+2]	I(4)  to  I(I(3)+3)
array_of_distribs	i[i[2]+3] to $i[2*i[2]+2]$	I(I(3)+4) to $I(2*I(3)+3)$
array_of_dargs	i[2*i[2]+3] to $i[3*i[2]+2]$	I(2*I(3)+4) to $I(3*I(3)+3)$
array_of_psizes	i[3*i[2]+3] to $i[4*i[2]+2]$	I(3*I(3)+4) to $I(4*I(3)+3)$
order	i[4*i[2]+3]	I(4*I(3)+4)
oldtype	d[0]	D(1)

and ni = 4\*ndims+4, na = 0, nd = 1.

If combiner is MPI\_COMBINER\_F90\_REAL then

Constructor argument	C & C++ location	Fortran location
p	i[0]	I(1)
r	i[1]	I(2)

and ni = 2, na = 0, nd = 0.

If combiner is MPI\_COMBINER\_F90\_COMPLEX then

Constructor argument	C & C++ location	Fortran location
p	i[0]	I(1)
r	i[1]	I(2)

and ni = 2, na = 0, nd = 0.

If combiner is MPI\_COMBINER\_F90\_INTEGER then

Constructor argument	C & C++ location	Fortran location
r	i[0]	I(1)

and ni = 1, na = 0, nd = 0.

If combiner is MPI\_COMBINER\_RESIZED then

Constructor argument	C & C++ location	Fortran location
lb	a[0]	A(1)
extent	a[1]	A(2)
oldtype	d[0]	D(1)

and ni = 0, na = 2, nd = 1.

### 4.1.14 Examples

The following examples illustrate the use of derived datatypes.

**Example 4.13** Send and receive a section of a 3D array.

REAL a(100,100,100), e(9,9,9)

INTEGER oneslice, twoslice, threeslice, sizeofreal, myrank, ierr
INTEGER status(MPI\_STATUS\_SIZE)

extract the section a(1:17:2, 3:11, 2:10)

and ni = 3\*ndims+2, na = 0, nd = 1.

If combiner is MPI\_COMBINER\_DARRAY then

Constructor argument	C & C++ location	Fortran location
size	i[0]	I(1)
rank	i[1]	I(2)
ndims	i[2]	I(3)
array_of_gsizes	i[3]  to  i[i[2]+2]	I(4)  to  I(I(3)+3)
array_of_distribs	i[i[2]+3] to $i[2*i[2]+2]$	I(I(3)+4) to $I(2*I(3)+3)$
array_of_dargs	i[2*i[2]+3] to $i[3*i[2]+2]$	I(2*I(3)+4) to $I(3*I(3)+3)$
array_of_psizes	i[3*i[2]+3] to $i[4*i[2]+2]$	I(3*I(3)+4) to $I(4*I(3)+3)$
order	i[4*i[2]+3]	I(4*I(3)+4)
oldtype	d[0]	D(1)

and ni = 4\*ndims+4, na = 0, nd = 1.

If combiner is MPI\_COMBINER\_F90\_REAL then

Constructor argument	C & C++ location	Fortran location
p	i[0]	I(1)
r	i[1]	I(2)

and ni = 2, na = 0, nd = 0.

If combiner is  $\mathsf{MPI\_COMBINER\_F90\_COMPLEX}$  then

Constructor argument	C & C++ location	Fortran location
p	i[0]	I(1)
r	i[1]	I(2)

and ni = 2, na = 0, nd = 0.

If combiner is MPI\_COMBINER\_F90\_INTEGER then

Constructor argument	C & C++ location	Fortran location
r	i[0]	I(1)

and ni = 1, na = 0, nd = 0.

If combiner is MPI\_COMBINER\_RESIZED then

Constructor argument	C & C++ location	Fortran location
lb	a[0]	A(1)
extent	a[1]	A(2)
oldtype	d[0]	D(1)

and ni = 0, na = 2, nd = 1.

#### 4.1.14 Examples

The following examples illustrate the use of derived datatypes.

**Example 4.13** Send and receive a section of a 3D array.

REAL a(100,100,100), e(9,9,9)

INTEGER oneslice, twoslice, threeslice, sizeofreal, myrank, ierr
INTEGER status(MPI\_STATUS\_SIZE)

C extract the section a(1:17:2, 3:11, 2:10)

```
C
            and store it in e(:.::).
3
           CALL MPI_COMM_RANK(MPI_COMM_WORLD, myrank, ierr)
           CALL MPI_TYPE_EXTENT( MPI_REAL, sizeofreal, ierr)
           create datatype for a 1D section
           CALL MPI TYPE VECTOR( 9, 1, 2, MPI REAL, oneslice, ierr)
10
           create datatype for a 2D section
11
           CALL MPI_TYPE_HVECTOR(9, 1, 100*sizeofreal, oneslice, twoslice, ierr)
12
13
    C
           create datatype for the entire section
           CALL MPI_TYPE_HVECTOR( 9, 1, 100*100*sizeofreal, twoslice,
15
                                  threeslice, ierr)
16
17
           CALL MPI TYPE COMMIT( threeslice, ierr)
18
           CALL MPI_SENDRECV(a(1,3,2), 1, threeslice, myrank, 0, e, 9*9*9,
                             MPI REAL, myrank, O, MPI COMM WORLD, status, ierr)
20
21
     Example 4.14 Copy the (strictly) lower triangular part of a matrix.
22
23
           REAL a(100,100), b(100,100)
24
           INTEGER disp(100), blocklen(100), ltype, myrank, ierr
25
           INTEGER status(MPI_STATUS_SIZE)
27
           copy lower triangular part of array a
28
    С
           onto lower triangular part of array b
29
30
           CALL MPI_COMM_RANK(MPI_COMM_WORLD, myrank, ierr)
32
           compute start and size of each column
33
           DO i=1, 100
34
             disp(i) = 100*(i-1) + i
35
             block(i) = 100-i
           END DO
37
           create datatype for lower triangular part
39
           CALL MPI_TYPE_INDEXED( 100, block, disp, MPI_REAL, ltype, ierr)
40
41
           CALL MPI_TYPE_COMMIT(ltype, ierr)
42
           CALL MPI_SENDRECV(a, 1, ltype, myrank, 0, b, 1,
                         ltype, myrank, 0, MPI_COMM_WORLD, status, ierr)
44
45
     Example 4.15 Transpose a matrix.
47
           REAL a(100,100), b(100,100)
```

```
C
            and store it in e(:.::).
          CALL MPI_COMM_RANK(MPI_COMM_WORLD, myrank, ierr)
          CALL MPI_TYPE_EXTENT( MPI_REAL, sizeofreal, ierr)
          create datatype for a 1D section
          CALL MPI TYPE VECTOR( 9, 1, 2, MPI REAL, oneslice, ierr)
10
          create datatype for a 2D section
11
          CALL MPI_TYPE_HVECTOR(9, 1, 100*sizeofreal, oneslice, twoslice, ierr)
12
13
    C
          create datatype for the entire section
          CALL MPI_TYPE_HVECTOR( 9, 1, 100*100*sizeofreal, twoslice,
15
                                  threeslice, ierr)
16
17
          CALL MPI TYPE COMMIT( threeslice, ierr)
18
          CALL MPI_SENDRECV(a(1,3,2), 1, threeslice, myrank, 0, e, 9*9*9,
                             MPI REAL, myrank, 0, MPI COMM WORLD, status, ierr)
20
    Example 4.14 Copy the (strictly) lower triangular part of a matrix.
          REAL a(100,100), b(100,100)
24
          INTEGER disp(100), blocklen(100), ltype, myrank, ierr
          INTEGER status(MPI STATUS SIZE)
          copy lower triangular part of array a
    C
          onto lower triangular part of array b
          CALL MPI_COMM_RANK(MPI_COMM_WORLD, myrank, ierr)
32
          compute start and size of each column
22
          DO i=1, 100
            disp(i) = 100*(i-1) + i
            block(i) = 100-i
           END DO
          create datatype for lower triangular part
          CALL MPI_TYPE_INDEXED( 100, block, disp, MPI_REAL, ltype, ierr)
40
          CALL MPI_TYPE_COMMIT(ltype, ierr)
          CALL MPI_SENDRECV( a, 1, ltype, myrank, 0, b, 1,
                        ltype, myrank, 0, MPI_COMM_WORLD, status, ierr)
44
    Example 4.15 Transpose a matrix.
47
          REAL a(100,100), b(100,100)
```

113

	INTEGER row, xpose, sizeofreal, myrank, ierr INTEGER status(MPI_STATUS_SIZE)	1 2
		3
C	transpose matrix a onto b	4
	CALL MPI_COMM_RANK(MPI_COMM_WORLD, myrank, ierr)	6
	CALL MPI_TYPE_EXTENT( MPI_REAL, sizeofreal, ierr)	8
~		9
C	create datatype for one row CALL MPI_TYPE_VECTOR( 100, 1, 100, MPI_REAL, row, ierr)	1
~		1:
C	create datatype for matrix in row-major order CALL MPI_TYPE_HVECTOR( 100, 1, sizeofreal, row, xpose, ierr)	1
		1.
	CALL MPI_TYPE_COMMIT( xpose, ierr)	10
C	send matrix in row-major order and receive in column major order	1
	CALL MPI_SENDRECV( a, 1, xpose, myrank, 0, b, 100*100,	15
	<pre>MPI_REAL, myrank, 0, MPI_COMM_WORLD, status, ierr)</pre>	20
		2:
Exan	nple 4.16 Another approach to the transpose problem:	2:
	REAL a(100,100), b(100,100)	2
	INTEGER disp(2), blocklen(2), type(2), row, row1, sizeofreal	2
	INTEGER myrank, ierr	20
	INTEGER status(MPI_STATUS_SIZE)	2
		2
	CALL MPI_COMM_RANK(MPI_COMM_WORLD, myrank, ierr)	25
C	transpose matrix a onto b	3
0	transpose matrix a onto b	3:
	CALL MPI_TYPE_EXTENT( MPI_REAL, sizeofreal, ierr)	3
	······································	3-
C	create datatype for one row	3
	CALL MPI_TYPE_VECTOR( 100, 1, 100, MPI_REAL, row, ierr)	36
		3
C	create datatype for one row, with the extent of one real number	3
	disp(1) = 0	35
	<pre>disp(2) = sizeofreal</pre>	40
	type(1) = row	4
	type(2) = MPI_UB	4:
	blocklen(1) = 1	4:
	blocklen(2) = 1	4
	CALL MPI_TYPE_STRUCT( 2, blocklen, disp, type, row1, ierr)	40
	CALL MPI_TYPE_COMMIT( row1, ierr)	4'
	OURT IN T_III F_COLLLII ( TOMI, TEII)	

	INTEGER row, xpose, sizeofreal, myrank, ierr INTEGER status(MPI_STATUS_SIZE)
С	transpose matrix a onto b
	CALL MPI_COMM_RANK(MPI_COMM_WORLD, myrank, ierr)
	CALL MPI_TYPE_EXTENT( MPI_REAL, sizeofreal, ierr)
С	<pre>create datatype for one row CALL MPI_TYPE_VECTOR( 100, 1, 100, MPI_REAL, row, ierr)</pre>
С	create datatype for matrix in row-major order CALL MPI_TYPE_HVECTOR( 100, 1, sizeofreal, row, xpose, ierr)
	CALL MPI_TYPE_COMMIT( xpose, ierr)
C	send matrix in row-major order and receive in column major order CALL MPI_SENDRECV( a, 1, xpose, myrank, 0, b, 100*100, MPI_REAL, myrank, 0, MPI_COMM_WORLD, status, ierr)
Exan	aple 4.16 Another approach to the transpose problem:
	REAL a(100,100), b(100,100)  INTEGER disp(2), blocklen(2), type(2), row, row1, sizeofreal  INTEGER myrank, ierr  INTEGER status(MPI_STATUS_SIZE)
	CALL MPI_COMM_RANK(MPI_COMM_WORLD, myrank, ierr)
С	transpose matrix a onto b
	CALL MPI_TYPE_EXTENT( MPI_REAL, sizeofreal, ierr)
C	create datatype for one row CALL MPI_TYPE_VECTOR( 100, 1, 100, MPI_REAL, row, ierr)
C	<pre>create datatype for one row, with the extent of one real number disp(1) = 0 disp(2) = sizeofreal type(1) = row type(2) = MPI_UB blocklen(1) = 1 blocklen(2) = 1 CALL MPI_TYPE_STRUCT( 2, blocklen, disp, type, row1, ierr)</pre> CALL MPI_TYPE_COMMIT( row1, ierr)

```
send 100 rows and receive in column major order
           CALL MPI_SENDRECV(a, 100, row1, myrank, 0, b, 100*100,
                     MPI_REAL, myrank, 0, MPI_COMM_WORLD, status, ierr)
    Example 4.17 We manipulate an array of structures.
     struct Partstruct
        ۲.
              class; /* particle class */
10
        double d[6]: /* particle coordinates */
        char b[7]: /* some additional information */
11
12
13
                          particle[1000]:
     struct Partstruct
15
                          i, dest, rank;
    int
16
17
     MPI Comm
                  comm:
18
     /* build datatype describing structure */
21
    MPI_Datatype Particletype;
22
    MPI Datatype type[3] = {MPI INT, MPI DOUBLE, MPI CHAR}:
23
                  blocklen[3] = \{1, 6, 7\};
     int
24
    MPI_Aint
                  disp[3];
    MPI Aint
                  base:
27
28
     /* compute displacements of structure components */
29
30
    MPI_Address( particle, disp);
    MPI_Address( particle[0].d, disp+1);
    MPI_Address( particle[0].b, disp+2);
    base = disp[0];
34
    for (i=0: i <3: i++) disp[i] -= base:
35
    MPI_Type_struct( 3, blocklen, disp, type, &Particletype);
37
38
        /* If compiler does padding in mysterious ways,
39
        the following may be safer */
40
41
     MPI_Datatype type1[4] = {MPI_INT, MPI_DOUBLE, MPI_CHAR, MPI_UB};
42
                  blocklen1[4] = \{1, 6, 7, 1\};
                  disp1[4];
    MPI Aint
44
45
     /* compute displacements of structure components */
46
47
    MPI Address( particle, disp1):
```

```
C
          send 100 rows and receive in column major order
          CALL MPI_SENDRECV(a, 100, row1, myrank, 0, b, 100*100,
                    MPI_REAL, myrank, 0, MPI_COMM_WORLD, status, ierr)
    Example 4.17 We manipulate an array of structures.
    struct Partstruct
       ł
              class; /* particle class */
       double d[6]: /* particle coordinates */
       char b[7]: /* some additional information */
12
                         particle[1000]:
    struct Partstruct
15
    int
                          i, dest, rank;
16
    MPI Comm
                  comm:
    /* build datatype describing structure */
    MPI_Datatype Particletype;
    MPI Datatype type[3] = {MPI INT, MPI DOUBLE, MPI CHAR}:
                 blocklen[3] = \{1, 6, 7\};
    int
    MPI\_Aint
                  disp[3];
    MPI Aint
                 base:
    /* compute displacements of structure components */
    MPI_Address( particle, disp);
    MPI_Address( particle[0].d, disp+1);
    MPI_Address( particle[0].b, disp+2);
    base = disp[0];
    for (i=0: i <3: i++) disp[i] -= base:
    MPI_Type_struct( 3, blocklen, disp, type, &Particletype);
       /* If compiler does padding in mysterious ways,
       the following may be safer */
    MPI_Datatype type1[4] = {MPI_INT, MPI_DOUBLE, MPI_CHAR, MPI_UB};
                  blocklen1[4] = \{1, 6, 7, 1\};
    MPI Aint
                 disp1[4];
44
    /* compute displacements of structure components */
    MPI Address( particle, disp1):
```

115

```
MPI_Address( particle[0].d, disp1+1);
MPI_Address( particle[0].b, disp1+2);
MPI_Address( particle+1, disp1+3);
base = disp1[0]:
for (i=0; i <4; i++) disp1[i] -= base;
/* build datatype describing structure */
MPI_Type_struct( 4, blocklen1, disp1, type1, &Particletype);
              /* 4.1:
        send the entire array */
MPI_Type_commit( &Particletype);
                                                                                15
                                                                                16
MPI_Send( particle, 1000, Particletype, dest, tag, comm);
              /* 4.2:
        send only the entries of class zero particles,
                                                                                20
        preceded by the number of such entries */
MPI_Datatype Zparticles: /* datatype describing all particles
                              with class zero (needs to be recomputed
                              if classes change) */
MPI_Datatype Ztype;
MPI_Aint
             zdisp[1000];
int zblock[1000], j, k;
int zzblock[2] = \{1,1\}:
MPI_Aint
             zzdisp[2];
MPI_Datatype zztype[2];
                                                                               34
/* compute displacements of class zero particles */
i = 0:
for(i=0; i < 1000; i++)
  if (particle[i].class==0)
     zdisp[j] = i;
                                                                                40
     zblock[j] = 1;
                                                                                41
     }
                                                                                43
                                                                                44
/* create datatype for class zero particles */
                                                                                45
MPI_Type_indexed( j, zblock, zdisp, Particletype, &Zparticles);
/* prepend particle count */
MPI_Address(&j, zzdisp);
```

```
MPI_Address( particle[0].d, disp1+1);
MPI_Address( particle[0].b, disp1+2);
MPI_Address( particle+1, disp1+3);
base = disp1[0]:
for (i=0; i <4; i++) disp1[i] -= base;
/* build datatype describing structure */
MPI_Type_struct( 4, blocklen1, disp1, type1, &Particletype);
              /* 4.1:
       send the entire array */
MPI_Type_commit( &Particletype);
MPI_Send( particle, 1000, Particletype, dest, tag, comm);
              /* 4.2:
        send only the entries of class zero particles,
       preceded by the number of such entries */
MPI_Datatype Zparticles: /* datatype describing all particles
                              with class zero (needs to be recomputed
                              if classes change) */
MPI_Datatype Ztype;
MPI\_Aint
             zdisp[1000];
int zblock[1000], j, k;
int zzblock[2] = \{1.1\}:
MPI\_Aint
            zzdisp[2];
                                                                               32
MPI_Datatype zztype[2];
/* compute displacements of class zero particles */
i = 0:
for(i=0; i < 1000; i++)
  if (particle[i].class==0)
     zdisp[j] = i;
     zblock[j] = 1;
     j++;
     }
/* create datatype for class zero particles */
MPI_Type_indexed( j, zblock, zdisp, Particletype, &Zparticles);
/* prepend particle count */
MPI_Address(&j, zzdisp);
```

4.1. DERIVED DATATYPES

```
MPI_Address(particle, zzdisp+1);
    zztype[0] = MPI_INT;
    zztype[1] = Zparticles;
    MPI_Type_struct(2, zzblock, zzdisp, zztype, &Ztype);
    MPI Type commit( &Ztype):
    MPI_Send( MPI_BOTTOM, 1, Ztype, dest, tag, comm);
10
           /* A probably more efficient way of defining Zparticles */
11
12
    /* consecutive particles with index zero are handled as one block */
13
    for (i=0; i < 1000; i++)
15
      if (particle[i].index==0)
16
17
        for (k=i+1; (k < 1000) &&(particle[k].index == 0); k++);
18
        zdisp[i] = i:
        zblock[i] = k-i;
20
        j++;
21
        i = k;
22
23
    MPI_Type_indexed( j, zblock, zdisp, Particletype, &Zparticles);
24
25
26
                     /* 4.3:
27
               send the first two coordinates of all entries */
28
    MPI_Datatype Allpairs;
                                 /* datatype for all pairs of coordinates */
30
31
    MPI_Aint sizeofentry;
32
33
    MPI_Type_extent( Particletype, &sizeofentry);
34
35
          /* sizeofentry can also be computed by subtracting the address
36
             of particle[0] from the address of particle[1] */
37
    MPI_Type_hvector( 1000, 2, sizeofentry, MPI_DOUBLE, &Allpairs);
39
    MPI_Type_commit( &Allpairs);
40
    MPI_Send( particle[0].d, 1, Allpairs, dest, tag, comm);
41
42
           /* an alternative solution to 4.3 */
43
44
    MPI_Datatype Onepair; /* datatype for one pair of coordinates, with
45
                               the extent of one particle entry */
46
    MPI_Aint disp2[3];
47
    MPI_Datatype type2[3] = {MPI_LB, MPI_DOUBLE, MPI_UB};
    int blocklen2[3] = \{1, 2, 1\};
```

```
MPI_Address(particle, zzdisp+1);
    zztype[0] = MPI_INT;
    zztype[1] = Zparticles;
    MPI_Type_struct(2, zzblock, zzdisp, zztype, &Ztype);
    MPI Type commit( &Ztype):
    MPI_Send( MPI_BOTTOM, 1, Ztype, dest, tag, comm);
           /* A probably more efficient way of defining Zparticles */
    /* consecutive particles with index zero are handled as one block */
    for (i=0; i < 1000; i++)
15
       if (particle[i].index==0)
16
        for (k=i+1; (k < 1000) \&\& (particle[k].index == 0); k++);
        zdisp[i] = i:
        zblock[i] = k-i:
        j++;
        i = k;
    MPI_Type_indexed( j, zblock, zdisp, Particletype, &Zparticles);
25
                     /* 4.3:
              send the first two coordinates of all entries */
    MPI_Datatype Allpairs;
                                /* datatype for all pairs of coordinates */
    MPI_Aint sizeofentry;
    MPI_Type_extent( Particletype, &sizeofentry);
35
         /* sizeofentry can also be computed by subtracting the address
            of particle[0] from the address of particle[1] */
    MPI_Type_hvector( 1000, 2, sizeofentry, MPI_DOUBLE, &Allpairs);
    MPI_Type_commit( &Allpairs);
    MPI_Send( particle[0].d, 1, Allpairs, dest, tag, comm);
          /* an alternative solution to 4.3 */
    MPI_Datatype Onepair; /* datatype for one pair of coordinates, with
                              the extent of one particle entry */
    MPI_Aint disp2[3];
    MPI_Datatype type2[3] = {MPI_LB, MPI_DOUBLE, MPI_UB};
    int blocklen2[3] = \{1, 2, 1\};
```

```
MPI_Address( particle, disp2);
MPI_Address( particle[0].d, disp2+1);
MPI_Address( particle+1, disp2+2);
base = disp2[0];
for (i=0: i<2: i++) disp2[i] -= base:
MPI_Type_struct( 3, blocklen2, disp2, type2, &Onepair);
MPI_Type_commit( &Onepair);
MPI_Send( particle[0].d, 1000, Onepair, dest, tag, comm);
Example 4.18 The same manipulations as in the previous example, but use absolute ad-
dresses in datatypes.
                                                                                 15
struct Partstruct
                                                                                16
   int class;
   double d[6]:
   char b[7]:
                                                                                 20
   }:
                                                                                22
struct Partstruct particle[1000];
           /* build datatype describing first array entry */
MPI_Datatype Particletype;
MPI_Datatype type[3] = {MPI_INT, MPI_DOUBLE, MPI_CHAR};
             block[3] = \{1, 6, 7\};
int
MPI_Aint
             disp[3];
MPI_Address( particle, disp);
                                                                                 32
MPI_Address( particle[0].d, disp+1);
                                                                                33
MPI_Address( particle[0].b, disp+2);
                                                                                34
MPI_Type_struct( 3, block, disp, type, &Particletype);
/* Particletype describes first array entry -- using absolute
   addresses */
                  /* 5.1:
                                                                                 40
            send the entire array */
MPI_Type_commit( &Particletype);
                                                                                 43
MPI_Send( MPI_BOTTOM, 1000, Particletype, dest, tag, comm);
                                                                                 44
                                                                                 45
                 /* 5.2:
         send the entries of class zero.
```

```
MPI_Address( particle, disp2);
MPI_Address( particle[0].d, disp2+1);
MPI_Address( particle+1, disp2+2);
base = disp2[0];
for (i=0: i<2: i++) disp2[i] -= base:
MPI_Type_struct( 3, blocklen2, disp2, type2, &Onepair);
MPI_Type_commit( &Onepair);
MPI_Send( particle[0].d, 1000, Onepair, dest, tag, comm);
Example 4.18 The same manipulations as in the previous example, but use absolute ad-
dresses in datatypes.
struct Partstruct
  int class;
  double d[6];
  char b[7]:
  }:
struct Partstruct particle[1000];
           /* build datatype describing first array entry */
MPI_Datatype Particletype;
MPI_Datatype type[3] = {MPI_INT, MPI_DOUBLE, MPI_CHAR};
             block[3] = \{1, 6, 7\};
int
MPI_Aint
             disp[3];
MPI_Address( particle, disp);
MPI_Address( particle[0].d, disp+1);
MPI_Address( particle[0].b, disp+2);
MPI_Type_struct( 3, block, disp, type, &Particletype);
/* Particletype describes first array entry -- using absolute
  addresses */
                  /* 5.1:
            send the entire array */
MPI_Type_commit( &Particletype);
MPI_Send( MPI_BOTTOM, 1000, Particletype, dest, tag, comm);
                 /* 5.2:
         send the entries of class zero.
```

```
preceded by the number of such entries */
    MPI_Datatype Zparticles, Ztype;
    MPI_Aint zdisp[1000]
    int zblock[1000], i, j, k;
    int zzblock[2] = \{1,1\};
    MPI_Datatype zztype[2];
                zzdisp[2];
    MPI_Aint
10
11
     i=0;
12
     for (i=0; i < 1000; i++)
13
      if (particle[i].index==0)
14
15
         for (k=i+1; (k < 1000) \&\& (particle[k].index = 0); k++);
16
         zdisp[j] = i;
17
         zblock[j] = k-i;
18
         i++:
        i = k;
20
     MPI_Type_indexed( j, zblock, zdisp, Particletype, &Zparticles);
^{22}
     /* Zparticles describe particles with class zero, using
23
        their absolute addresses*/
24
25
     /* prepend particle count */
    MPI_Address(&j, zzdisp);
^{27}
    zzdisp[1] = MPI_BOTTOM;
28
     zztype[0] = MPI_INT;
29
     zztype[1] = Zparticles;
30
    MPI_Type_struct(2, zzblock, zzdisp, zztype, &Ztype);
32
    MPI_Type_commit( &Ztype);
33
    MPI_Send( MPI_BOTTOM, 1, Ztype, dest, tag, comm);
34
35
     Example 4.19 Handling of unions.
36
37
     union {
        int
                ival;
39
        float fval;
40
           } u[1000]
41
42
             utype;
44
     /* All entries of u have identical type; variable
        utype keeps track of their current type */
46
47
     MPI_Datatype type[2];
```

```
preceded by the number of such entries */
    MPI_Datatype Zparticles, Ztype;
    MPI_Aint zdisp[1000]
    int zblock[1000], i, j, k;
    int zzblock[2] = {1,1};
    MPI_Datatype zztype[2];
    MPI_Aint zzdisp[2];
11
    i=0;
    for (i=0; i < 1000; i++)
      if (particle[i].index==0)
15
        for (k=i+1; (k < 1000) & (particle[k].index = 0); k++);
        zdisp[j] = i;
        zblock[j] = k-i;
        j++:
        i = k:
    MPI_Type_indexed( j, zblock, zdisp, Particletype, &Zparticles);
    /* Zparticles describe particles with class zero, using
       their absolute addresses*/
    /* prepend particle count */
    MPI_Address(&j, zzdisp);
    zzdisp[1] = MPI_BOTTOM;
    zztype[0] = MPI_INT;
    zztype[1] = Zparticles;
    MPI_Type_struct(2, zzblock, zzdisp, zztype, &Ztype);
    MPI_Type_commit( &Ztype);
    MPI_Send( MPI_BOTTOM, 1, Ztype, dest, tag, comm);
    Example 4.19 Handling of unions.
    union {
       int
               ival;
       float fval;
          } u[1000]
41
42
            utype;
    /* All entries of u have identical type; variable
       utype keeps track of their current type */
    MPI_Datatype type[2];
```

```
int
               blocklen[2] = \{1,1\};
MPI_Aint
               disp[2];
MPI_Datatype
               mpi_utype[2];
MPI Aint
               i,j;
/* compute an MPI datatype for each possible union type;
   assume values are left-aligned in union storage. */
MPI Address( u. &i):
MPI Address( u+1, &i):
disp[0] = 0; disp[1] = j-i;
                                                                                  11
                                                                                   12
type[1] = MPI_UB;
                                                                                   14
type[0] = MPI_INT;
                                                                                   15
MPI_Type_struct(2, blocklen, disp, type, &mpi_utype[0]);
                                                                                   16
type[0] = MPI FLOAT:
MPI_Type_struct(2, blocklen, disp, type, &mpi_utype[1]);
for(i=0; i<2; i++) MPI_Type_commit(&mpi_utype[i]);</pre>
/* actual communication */
                                                                                   22
                                                                                   23
                                                                                  24
MPI_Send(u, 1000, mpi_utype[utype], dest, tag, comm);
                                                                                   25
Example 4.20 This example shows how a datatype can be decoded. The routine
printdatatype prints out the elements of the datatype. Note the use of MPI_Type_free for
datatypes that are not predefined.
                                                                                   30
                                                                                   31
  Example of decoding a datatype.
  Returns 0 if the datatype is predefined, 1 otherwise
                                                                                   33
                                                                                   3.4
#include <stdio.h>
#include <stdlib.h>
#include "mpi.h"
int printdatatype( MPI_Datatype datatype )
                                                                                   40
    int *array_of_ints;
    MPI_Aint *array_of_adds;
    MPI_Datatype *array_of_dtypes;
                                                                                   43
    int num_ints, num_adds, num_dtypes, combiner;
                                                                                   44
    int i:
                                                                                   45
    MPI_Type_get_envelope( datatype,
                                                                                   47
                            &num_ints, &num_adds, &num_dtypes, &combiner);
    switch (combiner) {
```

```
int
               blocklen[2] = \{1,1\};
MPI_Aint
               disp[2];
MPI_Datatype
               mpi_utype[2];
MPI Aint
               i,j;
/* compute an MPI datatype for each possible union type;
   assume values are left-aligned in union storage. */
MPI Address( u. &i):
MPI Address( u+1, &i):
disp[0] = 0; disp[1] = j-i;
type[1] = MPI_UB;
                                                                                  13
type[0] = MPI_INT;
MPI_Type_struct(2, blocklen, disp, type, &mpi_utype[0]);
type[0] = MPI FLOAT:
MPI_Type_struct(2, blocklen, disp, type, &mpi_utype[1]);
for(i=0; i<2; i++) MPI_Type_commit(&mpi_utype[i]);</pre>
/* actual communication */
                                                                                  22
                                                                                  23
MPI_Send(u, 1000, mpi_utype[utype], dest, tag, comm);
Example 4.20 This example shows how a datatype can be decoded. The routine
printdatatype prints out the elements of the datatype. Note the use of MPI_Type_free for
datatypes that are not predefined.
  Example of decoding a datatype.
                                                                                  32
  Returns 0 if the datatype is predefined, 1 otherwise
 */
#include <stdio.h>
#include <stdlib.h>
#include "mpi.h"
int printdatatype( MPI_Datatype datatype )
{
    int *array_of_ints;
    MPI_Aint *array_of_adds;
    MPI_Datatype *array_of_dtypes;
    int num_ints, num_adds, num_dtypes, combiner;
                                                                                  44
    int i:
    MPI_Type_get_envelope( datatype,
                            &num_ints, &num_adds, &num_dtypes, &combiner);
```

switch (combiner) {

```
case MPI COMBINER NAMED:
             printf( "Datatype is named:" );
             /* To print the specific type, we can match against the
                predefined forms. We can NOT use a switch statement here
                We could also use MPI_TYPE_GET_NAME if we prefered to use
                names that the user may have changed.
              */
             if
                     (datatype == MPI INT) printf( "MPI INT\n" ):
             else if (datatype == MPI DOUBLE) printf( "MPI DOUBLE\n" ):
10
             ... else test for other types ...
11
             return 0:
12
             break:
13
         case MPI COMBINER STRUCT:
14
        case MPI COMBINER STRUCT INTEGER:
15
             printf( "Datatype is struct containing" );
16
             array_of_ints = (int *)malloc( num_ints * sizeof(int) );
17
             array of adds =
18
                        (MPI_Aint *) malloc( num_adds * sizeof(MPI_Aint) );
             array of dtypes = (MPI Datatype *)
20
                 malloc( num_dtypes * sizeof(MPI_Datatype) );
21
             MPI_Type_get_contents( datatype, num_ints, num_adds, num_dtypes,
22
                              array_of_ints, array_of_adds, array_of_dtypes );
23
             printf( " %d datatypes:\n", array_of_ints[0] );
24
             for (i=0; i<array_of_ints[0]; i++) {
25
                 printf( "blocklength %d, displacement %ld, type:\n",
                         array_of_ints[i+1], array_of_adds[i]);
27
                 if (printdatatype( array_of_dtypes[i] )) {
28
                     /* Note that we free the type ONLY if it
29
                        is not predefined */
                     MPI_Type_free( &array_of_dtypes[i] );
                }
32
             }
33
             free( array_of_ints );
34
             free( array_of_adds );
35
             free( array_of_dtypes );
36
37
             ... other combiner values ...
38
        default:
39
             printf( "Unrecognized combiner type\n" );
40
        }
41
        return 1:
42
43
44
```

# 4.2 Pack and Unpack

47

Some existing communication libraries provide pack/unpack functions for sending noncontiguous data. In these, the user explicitly packs data into a contiguous buffer before sending

```
case MPI COMBINER NAMED:
            printf( "Datatype is named:" );
            /* To print the specific type, we can match against the
                predefined forms. We can NOT use a switch statement here
                We could also use MPI_TYPE_GET_NAME if we prefered to use
               names that the user may have changed.
              */
            if
                     (datatype == MPI_INT) printf( "MPI_INT\n" );
            else if (datatype == MPI DOUBLE) printf( "MPI DOUBLE\n" ):
             ... else test for other types ...
11
            return 0;
12
            break:
13
         case MPI COMBINER STRUCT:
        case MPI COMBINER STRUCT INTEGER:
15
            printf( "Datatype is struct containing" );
16
            array_of_ints = (int *)malloc( num_ints * sizeof(int) );
17
            array_of_adds =
                        (MPI_Aint *) malloc( num_adds * sizeof(MPI_Aint) );
            array of dtypes = (MPI Datatype *)
                malloc( num_dtypes * sizeof(MPI_Datatype) );
            MPI_Type_get_contents( datatype, num_ints, num_adds, num_dtypes,
22
                              array_of_ints, array_of_adds, array_of_dtypes );
23
            printf( " %d datatypes:\n", array of ints[0] );
24
            for (i=0; i<array_of_ints[0]; i++) {</pre>
                printf( "blocklength %d, displacement %ld, type:\n",
                         array_of_ints[i+1], array_of_adds[i] );
                if (printdatatype( array_of_dtypes[i] )) {
                     /* Note that we free the type ONLY if it
                       is not predefined */
                     MPI_Type_free( &array_of_dtypes[i] );
                }
            free( array_of_ints );
            free( array_of_adds );
35
            free( array_of_dtypes );
             ... other combiner values ...
        default:
            printf( "Unrecognized combiner type\n" );
40
41
        return 1;
42
    }
```

# 4.2 Pack and Unpack

120

Some existing communication libraries provide pack/unpack functions for sending noncontiguous data. In these, the user explicitly packs data into a contiguous buffer before sending

4.2. PACK AND UNPACK 121

it, and unpacks it from a contiguous buffer after receiving it. Derived datatypes, which are described in Section 4.1, allow one, in most cases, to avoid explicit packing and unpacking. The user specifies the layout of the data to be sent or received, and the communication library directly accesses a noncontiguous buffer. The pack/unpack routines are provided for compatibility with previous libraries. Also, they provide some functionality that is not otherwise available in MPI. For instance, a message can be received in several parts, where the receive operation done on a later part may depend on the content of a former part. Another use is that outgoing messages may be explicitly buffered in user supplied space, thus overriding the system buffering policy. Finally, the availability of pack and unpack operations facilitates the development of additional communication libraries layered on top of MPI.

12

41

44 45

#### MPI PACK(inbuf, incount, datatype, outbuf, outsize, position, comm)

IN	inbuf	input buffer start (choice)
IN	incount	number of input data items (non-negative integer)
IN	datatype	datatype of each input data item (handle)
OUT	outbuf	output buffer start (choice)
IN	outsize	output buffer size, in bytes (non-negative integer)
INOUT	position	current position in buffer, in bytes (integer)
IN	comm	communicator for packed message (handle)

TIMPT Date of the state of the

void MPI::Datatype::Pack(const void\* inbuf, int incount, void \*outbuf,
 int outsize, int& position, const MPI::Comm &comm) const

Packs the message in the send buffer specified by inbuf, incount, datatype into the buffer space specified by outbuf and outsize. The input buffer can be any communication buffer allowed in MPI\_SEND. The output buffer is a contiguous storage area containing outsize bytes, starting at the address outbuf (length is counted in bytes, not elements, as if it were a communication buffer for a message of type MPI\_PACKED).

The input value of position is the first location in the output buffer to be used for packing. position is incremented by the size of the packed message, and the output value of position is the first location in the output buffer following the locations occupied by the packed message. The comm argument is the communicator that will be subsequently used for sending the packed message.

4.2. PACK AND UNPACK 121

it, and unpacks it from a contiguous buffer after receiving it. Derived datatypes, which are described in Section 4.1, allow one, in most cases, to avoid explicit packing and unpacking. The user specifies the layout of the data to be sent or received, and the communication library directly accesses a noncontiguous buffer. The pack/unpack routines are provided for compatibility with previous libraries. Also, they provide some functionality that is not otherwise available in MPI. For instance, a message can be received in several parts, where the receive operation done on a later part may depend on the content of a former part. Another use is that outgoing messages may be explicitly buffered in user supplied space, thus overriding the system buffering policy. Finally, the availability of pack and unpack operations facilitates the development of additional communication libraries layered on top of MPI.

MPI\_PACK(inbuf, incount, datatype, outbuf, outsize, position, comm)

IN	inbuf	input buffer start (choice)
IN	incount	number of input data items (non-negative integer)
IN	datatype	data type of each input data item (handle)
OUT	outbuf	output buffer start (choice)
IN	outsize	output buffer size, in bytes (non-negative integer)
INOUT	position	current position in buffer, in bytes (integer)
IN	comm	communicator for packed message (handle)

Packs the message in the send buffer specified by inbuf, incount, datatype into the buffer space specified by outbuf and outsize. The input buffer can be any communication buffer allowed in MPI\_SEND. The output buffer is a contiguous storage area containing outsize bytes, starting at the address outbuf (length is counted in bytes, not elements, as if it were a communication buffer for a message of type MPI\_PACKED).

The input value of position is the first location in the output buffer to be used for packing. position is incremented by the size of the packed message, and the output value of position is the first location in the output buffer following the locations occupied by the packed message. The comm argument is the communicator that will be subsequently used for sending the packed message.

```
MPI UNPACK(inbuf, insize, position, outbuf, outcount, datatype, comm)
       IN
                inbuf
                                            input buffer start (choice)
       IN
                insize
                                            size of input buffer, in bytes (non-negative integer)
       INOUT
                position
                                            current position in bytes (integer)
       OUT
                outbuf
                                            output buffer start (choice)
       IN
                outcount
                                            number of items to be unpacked (integer)
       IN
                datatype
                                            datatype of each output data item (handle)
       IN
                                            communicator for packed message (handle)
                comm
11
12
     int MPI_Unpack(void* inbuf, int insize, int *position, void *outbuf,
                    int outcount, MPI_Datatype datatype, MPI_Comm comm)
14
     MPI UNPACK(INBUF, INSIZE, POSITION, OUTBUF, OUTCOUNT, DATATYPE, COMM,
                    IERROR)
17
         <type> INBUF(*), OUTBUF(*)
18
         INTEGER INSIZE, POSITION, OUTCOUNT, DATATYPE, COMM, IERROR
     void MPI::Datatype::Unpack(const void* inbuf, int insize, void *outbuf,
                    int outcount, int& position, const MPI::Comm& comm) const
22
```

10

15

16

20

21

23

24

25

27

28

29

30 31

32

33

34

35

36

37

38

39

40

41

42

44

46

47

Unpacks a message into the receive buffer specified by outbuf, outcount, datatype from the buffer space specified by inbuf and insize. The output buffer can be any communication buffer allowed in MPI\_RECV. The input buffer is a contiguous storage area containing insize bytes, starting at address inbuf. The input value of position is the first location in the input buffer occupied by the packed message, position is incremented by the size of the packed message, so that the output value of position is the first location in the input buffer after the locations occupied by the message that was unpacked. comm is the communicator used to receive the packed message.

Advice to users. Note the difference between MPI\_RECV and MPI\_UNPACK: in MPI\_RECV, the count argument specifies the maximum number of items that can be received. The actual number of items received is determined by the length of the incoming message. In MPI\_UNPACK, the count argument specifies the actual number of items that are unpacked; the "size" of the corresponding message is the increment in position. The reason for this change is that the "incoming message size" is not predetermined since the user decides how much to unpack; nor is it easy to determine the "message size" from the number of items to be unpacked. In fact, in a heterogeneous system, this number may not be determined a priori. (End of advice to users.)

To understand the behavior of pack and unpack, it is convenient to think of the data part of a message as being the sequence obtained by concatenating the successive values sent in that message. The pack operation stores this sequence in the buffer space, as if sending the message to that buffer. The unpack operation retrieves this sequence from buffer space. as if receiving a message from that buffer. (It is helpful to think of internal Fortran files or sscanf in C, for a similar function.)

122 CHAPTER 4. DATATYPES

```
MPI_UNPACK(inbuf, insize, position, outbuf, outcount, datatype, comm)
 IN
           inbuf
                                      input buffer start (choice)
 IN
           insize
                                      size of input buffer, in bytes (non-negative integer)
 INOUT
           position
                                      current position in bytes (integer)
 OUT
           outbuf
                                      output buffer start (choice)
 IN
           outcount
                                      number of items to be unpacked (integer)
 IN
           datatype
                                      datatype of each output data item (handle)
 IN
                                      communicator for packed message (handle)
           comm
int MPI_Unpack(void* inbuf, int insize, int *position, void *outbuf,
              int outcount, MPI_Datatype datatype, MPI_Comm comm)
MPI UNPACK(INBUF, INSIZE, POSITION, OUTBUF, OUTCOUNT, DATATYPE, COMM,
              IERROR)
    <type> INBUF(*), OUTBUF(*)
    INTEGER INSIZE, POSITION, OUTCOUNT, DATATYPE, COMM, IERROR
void MPI::Datatype::Unpack(const void* inbuf, int insize, void *outbuf,
              int outcount, int& position, const MPI::Comm& comm) const
```

11

12

14

15

17

21

22

24

31

32

33

34

35

36

40

41

44

Unpacks a message into the receive buffer specified by outbuf, outcount, datatype from the buffer space specified by inbuf and insize. The output buffer can be any communication buffer allowed in MPI\_RECV. The input buffer is a contiguous storage area containing insize bytes, starting at address inbuf. The input value of position is the first location in the input buffer occupied by the packed message. position is incremented by the size of the packed message, so that the output value of position is the first location in the input buffer after the locations occupied by the message that was unpacked. comm is the communicator used to receive the packed message.

Advice to users. Note the difference between MPI\_RECV and MPI\_UNPACK: in MPI\_RECV, the count argument specifies the maximum number of items that can be received. The actual number of items received is determined by the length of the incoming message. In MPI\_UNPACK, the count argument specifies the actual number of items that are unpacked; the "size" of the corresponding message is the increment in position. The reason for this change is that the "incoming message size" is not predetermined since the user decides how much to unpack; nor is it easy to determine the "message size" from the number of items to be unpacked. In fact, in a heterogeneous system, this number may not be determined a priori. (End of advice to users.)

To understand the behavior of pack and unpack, it is convenient to think of the data part of a message as being the sequence obtained by concatenating the successive values sent in that message. The pack operation stores this sequence in the buffer space, as if sending the message to that buffer. The unpack operation retrieves this sequence from buffer space. as if receiving a message from that buffer. (It is helpful to think of internal Fortran files or sscanf in C, for a similar function.)

4.2. PACK AND UNPACK 123

Several messages can be successively packed into one **packing unit**. This is effected by several successive **related** calls to MPI\_PACK, where the first call provides **position** = 0, and each successive call inputs the value of **position** that was output by the previous call, and the same values for **outbuf**, **outcount** and **comm**. This packing unit now contains the equivalent information that would have been stored in a message by one send call with a send buffer that is the "concatenation" of the individual send buffers.

A packing unit can be sent using type MPI\_PACKED. Any point to point or collective communication function can be used to move the sequence of bytes that forms the packing unit from one process to another. This packing unit can now be received using any receive operation, with any datatype: the type matching rules are relaxed for messages sent with type MPI\_PACKED.

A message sent with any type (including MPI\_PACKED) can be received using the type MPI\_PACKED. Such a message can then be unpacked by calls to MPI\_UNPACK.

11

23

24

33

A packing unit (or a message created by a regular, "typed" send) can be unpacked into several successive messages. This is effected by several successive related calls to MPI\_UNPACK, where the first call provides position = 0, and each successive call inputs the value of position that was output by the previous call, and the same values for inbuf, insize and comm.

The concatenation of two packing units is not necessarily a packing unit; nor is a substring of a packing unit necessarily a packing unit. Thus, one cannot concatenate two packing units and then unpack the result as one packing unit; nor can one unpack a substring of a packing unit as a separate packing unit. Each packing unit, that was created by a related sequence of pack calls, or by a regular send, must be unpacked as a unit, by a sequence of related unpack calls.

Rationale. The restriction on "atomic" packing and unpacking of packing units allows the implementation to add at the head of packing units additional information, such as a description of the sender architecture (to be used for type conversion, in a heterogeneous environment) (End of rationale.)

The following call allows the user to find out how much space is needed to pack a message and, thus, manage space allocation for buffers.

#### MPI PACK SIZE(incount, datatype, comm. size)

IN	incount	count argument to packing call (non-negative integer)	3		
IN	datatype	datatype argument to packing call (handle)	3		
IN	comm	communicator argument to packing call (handle)	3		
OUT	size	upper bound on size of packed message, in bytes (non-	4		
		negative integer)	4		
			4		
int MPI_P	ack_size(int incount, MPI	_Datatype datatype, MPI_Comm comm,	4		
	int *size)		4		
MPI_PACK_SIZE(INCOUNT, DATATYPE, CO			4		
INTEG	ER INCOUNT, DATATYPE, COM	M, SIZE, IERROR	4		

int MPI::Datatype::Pack\_size(int incount, const MPI::Comm& comm) const

4.2. PACK AND UNPACK 123

Several messages can be successively packed into one **packing unit**. This is effected by several successive **related** calls to MPI\_PACK, where the first call provides **position** = 0, and each successive call inputs the value of **position** that was output by the previous call, and the same values for **outbuf**, **outcount** and **comm**. This packing unit now contains the equivalent information that would have been stored in a message by one send call with a send buffer that is the "concatenation" of the individual send buffers.

A packing unit can be sent using type MPI\_PACKED. Any point to point or collective communication function can be used to move the sequence of bytes that forms the packing unit from one process to another. This packing unit can now be received using any receive operation, with any datatype: the type matching rules are relaxed for messages sent with type MPI\_PACKED.

A message sent with any type (including MPI\_PACKED) can be received using the type MPI\_PACKED. Such a message can then be unpacked by calls to MPI\_UNPACK.

A packing unit (or a message created by a regular, "typed" send) can be unpacked into several successive messages. This is effected by several successive related calls to  $MPI\_UNPACK$ , where the first call provides position = 0, and each successive call inputs the value of position that was output by the previous call, and the same values for inbuf, insize and comm.

The concatenation of two packing units is not necessarily a packing unit; nor is a substring of a packing unit necessarily a packing unit. Thus, one cannot concatenate two packing units and then unpack the result as one packing unit; nor can one unpack a substring of a packing unit as a separate packing unit. Each packing unit, that was created by a related sequence of pack calls, or by a regular send, must be unpacked as a unit, by a sequence of related unpack calls.

Rationale. The restriction on "atomic" packing and unpacking of packing units allows the implementation to add at the head of packing units additional information, such as a description of the sender architecture (to be used for type conversion, in a heterogeneous environment) (End of rationale.)

The following call allows the user to find out how much space is needed to pack a message and, thus, manage space allocation for buffers.

#### MPI\_PACK\_SIZE(incount, datatype, comm, size)

IN	incount	count argument to packing call (non-negative integer)
IN	datatype	data type argument to packing call (handle)
IN	comm	communicator argument to packing call (handle)
OUT	size	upper bound on size of packed message, in bytes (non-negative integer)
		negative integer)

```
MPI_PACK_SIZE(INCOUNT, DATATYPE, COMM, SIZE, IERROR)
INTEGER INCOUNT, DATATYPE, COMM, SIZE, IERROR
```

int MPI::Datatype::Pack\_size(int incount, const MPI::Comm& comm) const

124 CHAPTER 4. DATATYPES

A call to MPI\_PACK\_SIZE(incount, datatype, comm, size) returns in size an upper bound on the increment in position that is effected by a call to MPI\_PACK(inbuf, incount, datatype, outbuf, outcount, position, comm).

Rationale. The call returns an upper bound, rather than an exact bound, since the exact amount of space needed to pack the message may depend on the context (e.g., first message packed in a packing unit may take more space). (End of rationale.)

Example 4.21 An example using MPI\_PACK.

```
int position, i, j, a[2];
     char buff[1000];
     . . . .
    MPI_Comm_rank(MPI_COMM_WORLD, &myrank);
15
    if (myrank == 0)
16
17
        / * SENDER CODE */
18
       position = 0:
20
       MPI_Pack(&i, 1, MPI_INT, buff, 1000, &position, MPI_COMM_WORLD);
       MPI_Pack(&j, 1, MPI_INT, buff, 1000, &position, MPI_COMM_WORLD);
22
       MPI_Send( buff, position, MPI_PACKED, 1, 0, MPI_COMM_WORLD);
23
24
     else /* RECEIVER CODE */
25
       MPI_Recv( a, 2, MPI_INT, 0, 0, MPI_COMM_WORLD)
27
28
29
     Example 4.22 An elaborate example.
31
     int position, i;
32
     float a[1000];
33
     char buff[1000]
34
     . . . .
35
36
    MPI_Comm_rank(MPI_Comm_world, &myrank);
37
     if (myrank == 0)
39
       / * SENDER CODE */
40
41
       int len[2];
42
       MPI_Aint disp[2];
43
       MPI_Datatype type[2], newtype;
44
45
       /* build datatype for i followed by a[0]...a[i-1] */
46
47
       len[0] = 1:
       len[1] = i;
```

124 CHAPTER 4. DATATYPES

A call to MPI PACK SIZE(incount, datatype, comm, size) returns in size an upper bound on the increment in position that is effected by a call to MPI\_PACK(inbuf, incount, datatype, outbuf, outcount, position, comm).

Rationale. The call returns an upper bound, rather than an exact bound, since the exact amount of space needed to pack the message may depend on the context (e.g., first message packed in a packing unit may take more space). (End of rationale.)

Example 4.21 An example using MPI\_PACK.

```
int position, i, j, a[2];
    char buff[1000];
    MPI_Comm_rank(MPI_COMM_WORLD, &myrank);
    if (myrank == 0)
16
        / * SENDER CODE */
       position = 0:
      MPI_Pack(&i, 1, MPI_INT, buff, 1000, &position, MPI_COMM_WORLD);
      MPI_Pack(&j, 1, MPI_INT, buff, 1000, &position, MPI_COMM_WORLD);
      MPI_Send( buff, position, MPI_PACKED, 1, 0, MPI_COMM_WORLD);
23
24
    else /* RECEIVER CODE */
      MPI_Recv( a, 2, MPI_INT, 0, 0, MPI_COMM_WORLD)
    }
28
    Example 4.22 An elaborate example.
    int position, i;
    float a[1000];
    char buff[1000]
34
    . . . .
    MPI_Comm_rank(MPI_Comm_world, &myrank);
    if (myrank == 0)
37
    {
39
       / * SENDER CODE */
41
       int len[2];
      MPI_Aint disp[2];
      MPI_Datatype type[2], newtype;
       /* build datatype for i followed by a[0]...a[i-1] */
45
      len[0] = 1:
      len[1] = i;
```

```
MPI_Address( &i, disp);
  MPI_Address( a, disp+1);
  type[0] = MPI_INT;
  type[1] = MPI FLOAT:
  MPI_Type_struct( 2, len, disp, type, &newtype);
  MPI_Type_commit( &newtype);
  /* Pack i followed by a[0]...a[i-1]*/
  position = 0:
  MPI_Pack( MPI_BOTTOM, 1, newtype, buff, 1000, &position, MPI_COMM_WORLD);
  /* Send */
  MPI_Send( buff, position, MPI_PACKED, 1, 0,
                                                                                 15
            MPI COMM WORLD)
                                                                                 16
/* ****
   One can replace the last three lines with
   MPI_Send( MPI_BOTTOM, 1, newtype, 1, 0, MPI_COMM_WORLD);
   ***** */
else if (myrank == 1)
   /* RECEIVER CODE */
  MPI_Status status;
  /* Receive */
  MPI_Recv( buff, 1000, MPI_PACKED, 0, 0, &status);
  /* Unpack i */
  position = 0:
  MPI_Unpack(buff, 1000, &position, &i, 1, MPI_INT, MPI_COMM_WORLD);
  /* Unpack a[0]...a[i-1] */
  MPI_Unpack(buff, 1000, &position, a, i, MPI_FLOAT, MPI_COMM_WORLD);
                                                                                 39
                                                                                 40
                                                                                 41
Example 4.23 Each process sends a count, followed by count characters to the root; the
root concatenates all characters into one string.
                                                                                 45
int count, gsize, counts[64], totalcount, k1, k2, k,
    displs[64], position, concat_pos;
char chr[100], *lbuf, *rbuf, *cbuf;
. . .
```

```
MPI_Address( &i, disp);
  MPI_Address( a, disp+1);
  type[0] = MPI_INT;
  type[1] = MPI FLOAT:
  MPI_Type_struct( 2, len, disp, type, &newtype);
  MPI_Type_commit( &newtype);
  /* Pack i followed by a[0]...a[i-1]*/
  position = 0:
  MPI_Pack( MPI_BOTTOM, 1, newtype, buff, 1000, &position, MPI_COMM_WORLD);
  /* Send */
  MPI_Send( buff, position, MPI_PACKED, 1, 0,
            MPI COMM WORLD)
/* ****
   One can replace the last three lines with
   MPI_Send( MPI_BOTTOM, 1, newtype, 1, 0, MPI_COMM_WORLD);
   ***** */
else if (myrank == 1)
   /* RECEIVER CODE */
  MPI_Status status;
  /* Receive */
 MPI_Recv( buff, 1000, MPI_PACKED, 0, 0, &status);
  /* Unpack i */
  position = 0;
  MPI_Unpack(buff, 1000, &position, &i, 1, MPI_INT, MPI_COMM_WORLD);
  /* Unpack a[0]...a[i-1] */
  MPI_Unpack(buff, 1000, &position, a, i, MPI_FLOAT, MPI_COMM_WORLD);
Example 4.23 Each process sends a count, followed by count characters to the root; the
root concatenates all characters into one string.
int count, gsize, counts[64], totalcount, k1, k2, k,
    displs[64], position, concat_pos;
char chr[100], *lbuf, *rbuf, *cbuf;
```

```
MPI Comm size(comm, &gsize):
    MPI_Comm_rank(comm, &myrank);
           /* allocate local pack buffer */
    MPI Pack size(1, MPI INT, comm, &k1):
    MPI Pack size(count, MPI CHAR, comm, &k2):
    k = k1+k2:
    lbuf = (char *)malloc(k):
10
           /* pack count, followed by count characters */
11
    position = 0:
12
    MPI_Pack(&count, 1, MPI_INT, lbuf, k, &position, comm);
    MPI Pack(chr. count. MPI CHAR. lbuf. k. &position. comm):
14
15
     if (myrank != root) {
16
           /* gather at root sizes of all packed messages */
17
        MPI_Gather( &position, 1, MPI_INT, NULL, NULL,
18
                  NULL, root, comm);
19
20
           /* gather at root packed messages */
21
        MPI_Gatherv( &buf, position, MPI_PACKED, NULL,
22
                  NULL, NULL, NULL, root, comm);
23
24
    } else { /* root code */
25
           /* gather sizes of all packed messages */
26
        MPI_Gather( &position, 1, MPI_INT, counts, 1,
27
                  MPI INT. root. comm):
28
29
           /* gather all packed messages */
30
        displs[0] = 0:
31
        for (i=1; i < gsize; i++)
32
         displs[i] = displs[i-1] + counts[i-1];
33
        totalcount = dipls[gsize-1] + counts[gsize-1];
34
        rbuf = (char *)malloc(totalcount);
35
        cbuf = (char *)malloc(totalcount):
36
        MPI Gathery( lbuf, position, MPI PACKED, rbuf,
37
                 counts, displs, MPI PACKED, root, comm):
38
39
           /* unpack all messages and concatenate strings */
40
        concat_pos = 0;
41
        for (i=0: i < gsize: i++) {
42
           position = 0;
43
           MPI_Unpack( rbuf+displs[i], totalcount-displs[i],
44
                 &position, &count, 1, MPI_INT, comm);
45
           MPI_Unpack( rbuf+displs[i], totalcount-displs[i],
46
                 &position, cbuf+concat_pos, count, MPI_CHAR, comm);
47
           concat_pos += count;
```

```
MPI Comm size(comm. &gsize):
    MPI_Comm_rank(comm, &myrank);
          /* allocate local pack buffer */
    MPI Pack size(1, MPI INT, comm, &k1):
    MPI Pack size(count, MPI CHAR, comm, &k2):
    k = k1+k2:
    lbuf = (char *)malloc(k):
          /* pack count, followed by count characters */
    position = 0:
    MPI_Pack(&count, 1, MPI_INT, lbuf, k, &position, comm);
    MPI Pack(chr. count. MPI CHAR. lbuf. k. &position. comm):
    if (myrank != root) {
          /* gather at root sizes of all packed messages */
       MPI_Gather( &position, 1, MPI_INT, NULL, NULL,
                 NULL, root, comm);
20
          /* gather at root packed messages */
       MPI_Gatherv( &buf, position, MPI_PACKED, NULL,
                 NULL, NULL, NULL, root, comm);
23
    } else { /* root code */
          /* gather sizes of all packed messages */
       MPI_Gather( &position, 1, MPI_INT, counts, 1,
                 MPI INT, root, comm):
          /* gather all packed messages */
       displs[0] = 0:
       for (i=1; i < gsize; i++)
         displs[i] = displs[i-1] + counts[i-1];
       totalcount = dipls[gsize-1] + counts[gsize-1];
34
       rbuf = (char *)malloc(totalcount);
       cbuf = (char *)malloc(totalcount);
       MPI Gathery( lbuf, position, MPI PACKED, rbuf,
                counts, displs, MPI PACKED, root, comm):
           /* unpack all messages and concatenate strings */
       concat pos = 0:
       for (i=0: i < gsize: i++) {
          position = 0;
          MPI_Unpack( rbuf+displs[i], totalcount-displs[i],
44
                &position, &count, 1, MPI_INT, comm);
45
          MPI_Unpack( rbuf+displs[i], totalcount-displs[i],
                &position, cbuf+concat_pos, count, MPI_CHAR, comm);
47
          concat_pos += count;
```

```
cbuf[concat_pos] = '\0';
```

## 4.3 Canonical MPI\_PACK and MPI\_UNPACK

These functions read/write data to/from the buffer in the "external32" data format specified in Section 13.5.2, and calculate the size needed for packing. Their first arguments specify the data format, for future extensibility, but currently the only valid value of the datarep argument is "external32."

Advice to users. These functions could be used, for example, to send typed data in a portable format from one MPI implementation to another. (End of advice to users.)

127

10

11 12

15

16

18

21 22

23

45 46

47

The buffer will contain exactly the packed data, without headers. MPI\_BYTE should be used to send and receive data that is packed using MPI\_PACK\_EXTERNAL.

Rationale. MPI\_PACK\_EXTERNAL specifies that there is no header on the message and further specifies the exact format of the data. Since MPI\_PACK may (and is allowed to) use a header, the datatype MPI\_PACKED cannot be used for data packed with MPI\_PACK\_EXTERNAL. (End of rationale.)

#### MPI\_PACK\_EXTERNAL(datarep, inbuf, incount, datatype, outbuf, outsize, position)

```
IN
           datarep
                                      data representation (string)
  IN
           inbuf
                                      input buffer start (choice)
  IN
                                      number of input data items (integer)
           incount
  IN
                                      datatype of each input data item (handle)
           datatype
  OUT
           outbuf
                                      output buffer start (choice)
  IN
           outsize
                                      output buffer size, in bytes (integer)
  INOUT
           position
                                      current position in buffer, in bytes (integer)
int MPI_Pack_external(char *datarep, void *inbuf, int incount,
               MPI_Datatype datatype, void *outbuf, MPI_Aint outsize,
              MPI_Aint *position)
MPI_PACK_EXTERNAL(DATAREP, INBUF, INCOUNT, DATATYPE, OUTBUF, OUTSIZE,
               POSITION, IERROR)
    INTEGER INCOUNT, DATATYPE, IERROR
    INTEGER(KIND=MPI_ADDRESS_KIND) OUTSIZE, POSITION
    CHARACTER*(*) DATAREP
    <type> INBUF(*), OUTBUF(*)
void MPI::Datatype::Pack_external(const char* datarep, const void* inbuf,
              int incount, void* outbuf, MPI::Aint outsize,
```

MPI::Aint& position) const

```
cbuf[concat_pos] = '\0';
}
```

## 4.3 Canonical MPI\_PACK and MPI\_UNPACK

These functions read/write data to/from the buffer in the "external32" data format specified in Section 13.5.2, and calculate the size needed for packing. Their first arguments specify the data format, for future extensibility, but currently the only valid value of the datarep argument is "external32."

Advice to users. These functions could be used, for example, to send typed data in a portable format from one MPI implementation to another. (End of advice to users.)

The buffer will contain exactly the packed data, without headers. MPI\_BYTE should be used to send and receive data that is packed using MPI\_PACK\_EXTERNAL.

Rationale. MPI\_PACK\_EXTERNAL specifies that there is no header on the message and further specifies the exact format of the data. Since MPI\_PACK may (and is allowed to) use a header, the datatype MPI\_PACKED cannot be used for data packed with MPI\_PACK\_EXTERNAL. (End of rationale.)

MPI\_PACK\_EXTERNAL(datarep, inbuf, incount, datatype, outbuf, outsize, position)

	IN	datarep	data representation (string)
	IN	inbuf	input buffer start (choice)
	IN	incount	number of input data items (integer)
	IN	datatype	datatype of each input data item (handle)
	OUT	outbuf	output buffer start (choice)
	IN	outsize	output buffer size, in bytes (integer)
	INOUT	position	current position in buffer, in bytes (integer)
<pre>int MPI_Pack_external(char *datarep, void *inbuf, int incount,</pre>			
MPI_PACK_EXTERNAL(DATAREP, INBUF, INCOUNT, DATATYPE, OUTBUF, OUTSIZE, POSITION, IERROR) INTEGER INCOUNT, DATATYPE, IERROR INTEGER(KIND=MPI_ADDRESS_KIND) OUTSIZE, POSITION CHARACTER*(*) DATAREP <type> INBUF(*), OUTBUF(*)</type>			
<pre>void MPI::Datatype::Pack_external(const char* datarep, const void* inbuf,</pre>			

128 CHAPTER 4. DATATYPES

```
MPI_UNPACK_EXTERNAL(datarep, inbuf, insize, position, outbuf, outsize, position)
       IN
                                            data representation (string)
                datarep
       IN
                inbuf
                                            input buffer start (choice)
       IN
                insize
                                            input buffer size, in bytes (integer)
       INOUT
                position
                                            current position in buffer, in bytes (integer)
       OUT
                outbuf
                                            output buffer start (choice)
       IN
                outcount
                                            number of output data items (integer)
10
       IN
                datatype
                                            datatype of output data item (handle)
11
12
     int MPI_Unpack_external(char *datarep, void *inbuf, MPI_Aint insize,
                    MPI_Aint *position, void *outbuf, int outcount,
14
                    MPI_Datatype datatype)
15
16
     MPI_UNPACK_EXTERNAL(DATAREP, INBUF, INSIZE, POSITION, OUTBUF, OUTCOUNT,
17
                    DATATYPE, IERROR)
18
         INTEGER OUTCOUNT, DATATYPE, IERROR
19
         INTEGER(KIND=MPI_ADDRESS_KIND) INSIZE, POSITION
20
         CHARACTER*(*) DATAREP
21
         <type> INBUF(*), OUTBUF(*)
22
     void MPI::Datatype::Unpack_external(const char* datarep, const void* inbuf,
23
                    MPI::Aint insize, MPI::Aint& position, void* outbuf,
24
                    int outcount) const
25
26
27
     MPI_PACK_EXTERNAL_SIZE( datarep, incount, datatype, size )
28
29
       IN
                datarep
                                            data representation (string)
30
       IN
                incount
                                            number of input data items (integer)
31
32
       IN
                datatype
                                            datatype of each input data item (handle)
33
       OUT
                size
                                            output buffer size, in bytes (integer)
34
35
     int MPI Pack external size(char *datarep, int incount.
36
                    MPI_Datatype datatype, MPI_Aint *size)
37
     MPI_PACK_EXTERNAL_SIZE(DATAREP, INCOUNT, DATATYPE, SIZE, IERROR)
39
         INTEGER INCOUNT, DATATYPE, IERROR
40
         INTEGER(KIND=MPI_ADDRESS_KIND) SIZE
         CHARACTER*(*) DATAREP
41
42
     MPI::Aint MPI::Datatype::Pack_external_size(const char* datarep,
43
                    int incount) const
44
45
46
```

47

128 CHAPTER 4. DATATYPES

```
MPI_UNPACK_EXTERNAL(datarep, inbuf, insize, position, outbuf, outsize, position)
       IN
                datarep
                                            data representation (string)
       IN
                inbuf
                                            input buffer start (choice)
       INI
                insize
                                            input buffer size, in bytes (integer)
       INOUT
                position
                                            current position in buffer, in bytes (integer)
       OUT
                outbuf
                                            output buffer start (choice)
       IN
                outcount
                                            number of output data items (integer)
                datatype
                                            datatype of output data item (handle)
11
12
     int MPI_Unpack_external(char *datarep, void *inbuf, MPI_Aint insize,
                    MPI_Aint *position, void *outbuf, int outcount,
14
                    MPI_Datatype datatype)
15
     MPI_UNPACK_EXTERNAL(DATAREP, INBUF, INSIZE, POSITION, OUTBUF, OUTCOUNT,
17
                    DATATYPE, IERROR)
18
         INTEGER OUTCOUNT, DATATYPE, IERROR
         INTEGER(KIND=MPI_ADDRESS_KIND) INSIZE, POSITION
         CHARACTER*(*) DATAREP
21
         <type> INBUF(*), OUTBUF(*)
22
     void MPI::Datatype::Unpack_external(const char* datarep, const void* inbuf,
                    MPI::Aint insize, MPI::Aint& position, void* outbuf,
24
                    int outcount) const
     MPI_PACK_EXTERNAL_SIZE( datarep, incount, datatype, size )
28
29
                datarep
                                            data representation (string)
       IN
                incount
                                            number of input data items (integer)
32
       IN
                datatype
                                            datatype of each input data item (handle)
33
       OUT
                size
                                            output buffer size, in bytes (integer)
     int MPI Pack external size(char *datarep, int incount.
                    MPI_Datatype datatype, MPI_Aint *size)
     MPI_PACK_EXTERNAL_SIZE(DATAREP, INCOUNT, DATATYPE, SIZE, IERROR)
         INTEGER INCOUNT, DATATYPE, IERROR
40
         INTEGER(KIND=MPI_ADDRESS_KIND) SIZE
         CHARACTER*(*) DATAREP
41
     MPI::Aint MPI::Datatype::Pack_external_size(const char* datarep,
                    int incount) const
```

# Chapter 5

# Collective Communication

#### 5.1 Introduction and Overview

Collective communication is defined as communication that involves a group or groups of processes. The functions of this type provided by MPI are the following:

- MPI\_BARRIER: Barrier synchronization across all members of a group (Section 5.3).
- MPI\_BCAST: Broadcast from one member to all members of a group (Section 5.4). This is shown as "broadcast" in Figure 5.1.
- MPI\_GATHER, MPI\_GATHERV: Gather data from all members of a group to one member (Section 5.5). This is shown as "gather" in Figure 5.1.
- MPI\_SCATTER, MPI\_SCATTERV: Scatter data from one member to all members of a group (Section 5.6). This is shown as "scatter" in Figure 5.1.
- MPI\_ALLGATHER, MPI\_ALLGATHERV: A variation on Gather where all members of a group receive the result (Section 5.7). This is shown as "allgather" in Figure 5.1.
- MPI\_ALLTOALL, MPI\_ALLTOALLV, MPI\_ALLTOALLW: Scatter/Gather data from all members to all members of a group (also called complete exchange or all-to-all) (Section 5.8). This is shown as "alltoall" in Figure 5.1.
- MPI\_ALLREDUCE, MPI\_REDUCE: Global reduction operations such as sum, max, min, or user-defined functions, where the result is returned to all members of a group and a variation where the result is returned to only one member (Section 5.9).
- MPI\_REDUCE\_SCATTER: A combined reduction and scatter operation (Section 5.10).
- MPI\_SCAN, MPI\_EXSCAN: Scan across all members of a group (also called prefix) (Section 5.11).

One of the key arguments in a call to a collective routine is a communicator that defines the group or groups of participating processes and provides a context for the operation. This is discussed further in Section 5.2. The syntax and semantics of the collective operations are defined to be consistent with the syntax and semantics of the point-to-point operations. Thus, general datatypes are allowed and must match between sending and receiving processes as specified in Chapter 4. Several collective routines such as broadcast

# Chapter 5

# Collective Communication

#### 5.1 Introduction and Overview

Collective communication is defined as communication that involves a group or groups of processes. The functions of this type provided by MPI are the following:

- MPI\_BARRIER: Barrier synchronization across all members of a group (Section 5.3).
- MPI\_BCAST: Broadcast from one member to all members of a group (Section 5.4).
   This is shown as "broadcast" in Figure 5.1.
- MPI\_GATHER, MPI\_GATHERV: Gather data from all members of a group to one member (Section 5.5). This is shown as "gather" in Figure 5.1.
- MPI\_SCATTER, MPI\_SCATTERV: Scatter data from one member to all members of a group (Section 5.6). This is shown as "scatter" in Figure 5.1.
- MPI\_ALLGATHER, MPI\_ALLGATHERV: A variation on Gather where all members of a group receive the result (Section 5.7). This is shown as "allgather" in Figure 5.1.
- MPI\_ALLTOALL, MPI\_ALLTOALLV, MPI\_ALLTOALLW: Scatter/Gather data from all members to all members of a group (also called complete exchange or all-to-all) (Section 5.8). This is shown as "alltoall" in Figure 5.1.
- MPI\_ALLREDUCE, MPI\_REDUCE: Global reduction operations such as sum, max, min, or user-defined functions, where the result is returned to all members of a group and a variation where the result is returned to only one member (Section 5.9).
- MPI REDUCE SCATTER: A combined reduction and scatter operation (Section 5.10).
- MPI\_SCAN, MPI\_EXSCAN: Scan across all members of a group (also called prefix) (Section 5.11).

One of the key arguments in a call to a collective routine is a communicator that defines the group or groups of participating processes and provides a context for the operation. This is discussed further in Section 5.2. The syntax and semantics of the collective operations are defined to be consistent with the syntax and semantics of the point-to-point operations. Thus, general datatypes are allowed and must match between sending and receiving processes as specified in Chapter 4. Several collective routines such as broadcast

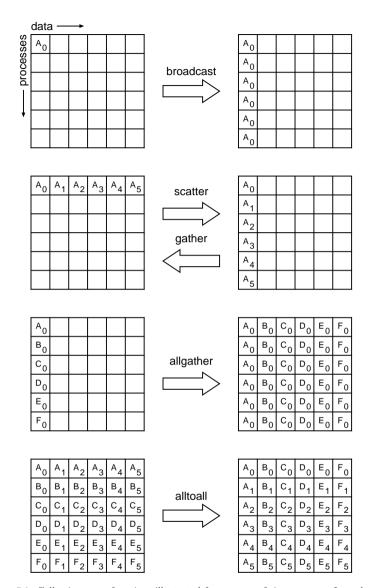


Figure 5.1: Collective move functions illustrated for a group of six processes. In each case, each row of boxes represents data locations in one process. Thus, in the broadcast, initially just the first process contains the data  $A_0$ , but after the broadcast all processes contain it.

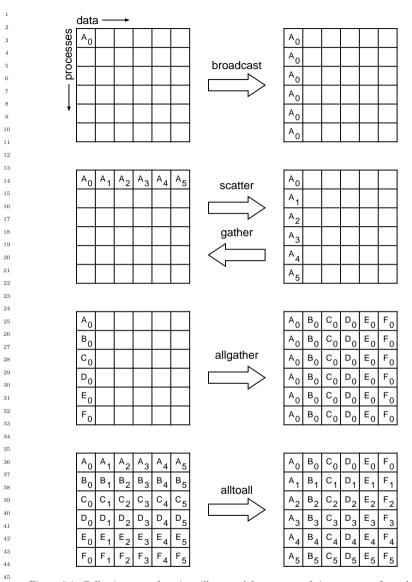


Figure 5.1: Collective move functions illustrated for a group of six processes. In each case, each row of boxes represents data locations in one process. Thus, in the broadcast, initially just the first process contains the data  $A_0$ , but after the broadcast all processes contain it.

and gather have a single originating or receiving process. Such a process is called the *root*. Some arguments in the collective functions are specified as "significant only at root," and are ignored for all participants except the root. The reader is referred to Chapter 4 for information concerning communication buffers, general datatypes and type matching rules, and to Chapter 6 for information on how to define groups and create communicators.

131

3.4

The type-matching conditions for the collective operations are more strict than the corresponding conditions between sender and receiver in point-to-point. Namely, for collective operations, the amount of data sent must exactly match the amount of data specified by the receiver. Different type maps (the layout in memory, see Section 4.1) between sender and receiver are still allowed.

Collective routine calls can (but are not required to) return as soon as their participation in the collective communication is complete. The completion of a call indicates that the caller is now free to access locations in the communication buffer. It does not indicate that other processes in the group have completed or even started the operation (unless otherwise implied by in the description of the operation). Thus, a collective communication call may, or may not, have the effect of synchronizing all calling processes. This statement excludes, of course, the barrier function.

Collective communication calls may use the same communicators as point-to-point communication; MPI guarantees that messages generated on behalf of collective communication calls will not be confused with messages generated by point-to-point communication. A more detailed discussion of correct use of collective routines is found in Section 5.12.

Rationale. The equal-data restriction (on type matching) was made so as to avoid the complexity of providing a facility analogous to the status argument of MPI\_RECV for discovering the amount of data sent. Some of the collective routines would require an array of status values.

The statements about synchronization are made so as to allow a variety of implementations of the collective functions.

The collective operations do not accept a message tag argument. If future revisions of MPI define non-blocking collective functions, then tags (or a similar mechanism) might need to be added so as to allow the dis-ambiguation of multiple, pending, collective operations. (*End of rationale*.)

Advice to users. It is dangerous to rely on synchronization side-effects of the collective operations for program correctness. For example, even though a particular implementation may provide a broadcast routine with a side-effect of synchronization, the standard does not require this, and a program that relies on this will not be portable.

On the other hand, a correct, portable program must allow for the fact that a collective call may be synchronizing. Though one cannot rely on any synchronization side-effect, one must program so as to allow it. These issues are discussed further in Section 5.12. (End of advice to users.)

Advice to implementors. While vendors may write optimized collective routines matched to their architectures, a complete library of the collective communication routines can be written entirely using the MPI point-to-point communication functions and a few auxiliary functions. If implementing on top of point-to-point, a hidden,

and gather have a single originating or receiving process. Such a process is called the *root*. Some arguments in the collective functions are specified as "significant only at root," and are ignored for all participants except the root. The reader is referred to Chapter 4 for information concerning communication buffers, general datatypes and type matching rules, and to Chapter 6 for information on how to define groups and create communicators.

The type-matching conditions for the collective operations are more strict than the corresponding conditions between sender and receiver in point-to-point. Namely, for collective operations, the amount of data sent must exactly match the amount of data specified by the receiver. Different type maps (the layout in memory, see Section 4.1) between sender and receiver are still allowed.

Collective routine calls can (but are not required to) return as soon as their participation in the collective communication is complete. The completion of a call indicates that the caller is now free to access locations in the communication buffer. It does not indicate that other processes in the group have completed or even started the operation (unless otherwise implied by in the description of the operation). Thus, a collective communication call may, or may not, have the effect of synchronizing all calling processes. This statement excludes, of course, the barrier function.

Collective communication calls may use the same communicators as point-to-point communication; MPI guarantees that messages generated on behalf of collective communication calls will not be confused with messages generated by point-to-point communication. A more detailed discussion of correct use of collective routines is found in Section 5.12.

Rationale. The equal-data restriction (on type matching) was made so as to avoid the complexity of providing a facility analogous to the status argument of MPI\_RECV for discovering the amount of data sent. Some of the collective routines would require an array of status values.

The statements about synchronization are made so as to allow a variety of implementations of the collective functions.

The collective operations do not accept a message tag argument. If future revisions of MPI define non-blocking collective functions, then tags (or a similar mechanism) might need to be added so as to allow the dis-ambiguation of multiple, pending, collective operations. (*End of rationale.*)

Advice to users. It is dangerous to rely on synchronization side-effects of the collective operations for program correctness. For example, even though a particular implementation may provide a broadcast routine with a side-effect of synchronization, the standard does not require this, and a program that relies on this will not be portable.

On the other hand, a correct, portable program must allow for the fact that a collective call may be synchronizing. Though one cannot rely on any synchronization side-effect, one must program so as to allow it. These issues are discussed further in Section 5.12. (End of advice to users.)

Advice to implementors. While vendors may write optimized collective routines matched to their architectures, a complete library of the collective communication routines can be written entirely using the MPI point-to-point communication functions and a few auxiliary functions. If implementing on top of point-to-point, a hidden,

22

23

24

25

27

28

29

30

31

32

33

34

35 36

37

39 40

41

42

43

special communicator might be created for the collective operation so as to avoid interference with any on-going point-to-point communication at the time of the collective call. This is discussed further in Section 5.12. (End of advice to implementors.)

Many of the descriptions of the collective routines provide illustrations in terms of blocking MPI point-to-point routines. These are intended solely to indicate what data is sent or received by what process. Many of these examples are *not* correct MPI programs; for purposes of simplicity, they often assume infinite buffering.

### 5.2 Communicator Argument

The key concept of the collective functions is to have a group or groups of participating processes. The routines do not have group identifiers as explicit arguments. Instead, there is a communicator argument. Groups and communicators are discussed in full detail in Chapter 6. For the purposes of this chapter, it is sufficient to know that there are two types of communicators: intra-communicators and inter-communicators. An intracommunicator can be thought of as an indentifier for a single group of processes linked with a context. An intercommunicator identifies two distinct groups of processes linked with a context.

## 5.2.1 Specifics for Intracommunicator Collective Operations

All processes in the group identified by the intracommunicator must call the collective routine with matching arguments.

In many cases, collective communication can occur "in place" for intracommunicators, with the output buffer being identical to the input buffer. This is specified by providing a special argument value, MPI\_IN\_PLACE, instead of the send buffer or the receive buffer argument, depending on the operation performed.

Rationale. The "in place" operations are provided to reduce unnecessary memory motion by both the MPI implementation and by the user. Note that while the simple check of testing whether the send and receive buffers have the same address will work for some cases (e.g., MPI\_ALLREDUCE), they are inadequate in others (e.g., MPI\_GATHER, with root not equal to zero). Further, Fortran explicitly prohibits aliasing of arguments; the approach of using a special value to denote "in place" operation eliminates that difficulty. (End of rationale.)

Advice to users. By allowing the "in place" option, the receive buffer in many of the collective calls becomes a send-and-receive buffer. For this reason, a Fortran binding that includes INTENT must mark these as INOUT, not OUT.

Note that  $\mathsf{MPl\_IN\_PLACE}$  is a special kind of value; it has the same restrictions on its use that  $\mathsf{MPl\_BOTTOM}$  has.

Some intracommunicator collective operations do not support the "in place" option (e.g.,  $\mathsf{MPI\_ALLTOALLV}$ ). (End of advice to users.)

special communicator might be created for the collective operation so as to avoid interference with any on-going point-to-point communication at the time of the collective call. This is discussed further in Section 5.12. (End of advice to implementors.)

Many of the descriptions of the collective routines provide illustrations in terms of blocking MPI point-to-point routines. These are intended solely to indicate what data is sent or received by what process. Many of these examples are *not* correct MPI programs; for purposes of simplicity, they often assume infinite buffering.

### 5.2 Communicator Argument

132

22

24

47

The key concept of the collective functions is to have a group or groups of participating processes. The routines do not have group identifiers as explicit arguments. Instead, there is a communicator argument. Groups and communicators are discussed in full detail in Chapter 6. For the purposes of this chapter, it is sufficient to know that there are two types of communicators: intra-communicators and inter-communicators. An intracommunicator can be thought of as an indentifier for a single group of processes linked with a context. An intercommunicator identifies two distinct groups of processes linked with a context.

#### 5.2.1 Specifics for Intracommunicator Collective Operations

All processes in the group identified by the intracommunicator must call the collective routine with matching arguments.

In many cases, collective communication can occur "in place" for intracommunicators, with the output buffer being identical to the input buffer. This is specified by providing a special argument value, MPI\_IN\_PLACE, instead of the send buffer or the receive buffer argument, depending on the operation performed.

Rationale. The "in place" operations are provided to reduce unnecessary memory motion by both the MPI implementation and by the user. Note that while the simple check of testing whether the send and receive buffers have the same address will work for some cases (e.g., MPI\_ALLREDUCE), they are inadequate in others (e.g., MPI\_GATHER, with root not equal to zero). Further, Fortran explicitly prohibits aliasing of arguments; the approach of using a special value to denote "in place" operation eliminates that difficulty. (End of rationale.)

Advice to users. By allowing the "in place" option, the receive buffer in many of the collective calls becomes a send-and-receive buffer. For this reason, a Fortran binding that includes INTENT must mark these as INOUT, not OUT.

Note that MPI\_IN\_PLACE is a special kind of value; it has the same restrictions on its use that MPI\_BOTTOM has.

Some intracommunicator collective operations do not support the "in place" option (e.g., MPI\_ALLTOALLV). (End of advice to users.)

#### 5.2.2 Applying Collective Operations to Intercommunicators

To understand how collective operations apply to intercommunicators, we can view most MPI intracommunicator collective operations as fitting one of the following categories (see, for instance, [43]):

All-To-All All processes contribute to the result. All processes receive the result.

- MPI ALLGATHER. MPI ALLGATHERV
- MPI\_ALLTOALL, MPI\_ALLTOALLV, MPI\_ALLTOALLW

133

• MPI ALLREDUCE. MPI REDUCE SCATTER

All-To-One All processes contribute to the result. One process receives the result.

- MPI\_GATHER, MPI\_GATHERV
- MPI\_REDUCE

One-To-All One process contributes to the result. All processes receive the result.

- MPI\_BCAST
- MPI SCATTER, MPI SCATTERV

Other Collective operations that do not fit into one of the above categories.

- MPI\_SCAN, MPI\_EXSCAN
- MPI\_BARRIER

The MPI\_BARRIER operation does not fit into this classification since no data is being moved (other than the implicit fact that a barrier has been called). The data movement patterns of MPI\_SCAN and MPI\_EXSCAN do not fit this taxonomy.

The application of collective communication to intercommunicators is best described in terms of two groups. For example, an all-to-all MPI\_ALLGATHER operation can be described as collecting data from all members of one group with the result appearing in all members of the other group (see Figure 5.2). As another example, a one-to-all

MPI\_BCAST operation sends data from one member of one group to all members of the other group. Collective computation operations such as MPI REDUCE SCATTER have a similar interpretation (see Figure 5.3). For intracommunicators, these two groups are the same. For intercommunicators, these two groups are distinct. For the all-to-all operations, each such operation is described in two phases, so that it has a symmetric, full-duplex behavior.

The following collective operations also apply to intercommunicators:

- MPI BARRIER.
- MPI BCAST.
- MPI\_GATHER, MPI\_GATHERV,
- MPI\_SCATTER, MPI\_SCATTERV,
- MPI ALLGATHER, MPI ALLGATHERV,

#### 5.2.2 Applying Collective Operations to Intercommunicators

To understand how collective operations apply to intercommunicators, we can view most MPI intracommunicator collective operations as fitting one of the following categories (see, for instance, [43]):

All-To-All All processes contribute to the result. All processes receive the result.

- MPI ALLGATHER. MPI ALLGATHERV
- MPI\_ALLTOALL, MPI\_ALLTOALLV, MPI\_ALLTOALLW
- MPI ALLREDUCE, MPI REDUCE SCATTER

All-To-One All processes contribute to the result. One process receives the result.

- MPI\_GATHER, MPI\_GATHERV
- MPI REDUCE

One-To-All One process contributes to the result. All processes receive the result.

- MPI\_BCAST
- MPI SCATTER, MPI SCATTERV

Other Collective operations that do not fit into one of the above categories.

- MPI\_SCAN, MPI\_EXSCAN
- MPI\_BARRIER

The MPI\_BARRIER operation does not fit into this classification since no data is being moved (other than the implicit fact that a barrier has been called). The data movement patterns of MPI\_SCAN and MPI\_EXSCAN do not fit this taxonomy.

The application of collective communication to intercommunicators is best described in terms of two groups. For example, an all-to-all MPI\_ALLGATHER operation can be described as collecting data from all members of one group with the result appearing in all members of the other group (see Figure 5.2). As another example, a one-to-all

MPI\_BCAST operation sends data from one member of one group to all members of the other group. Collective computation operations such as MPI REDUCE SCATTER have a similar interpretation (see Figure 5.3). For intracommunicators, these two groups are the same. For intercommunicators, these two groups are distinct. For the all-to-all operations, each such operation is described in two phases, so that it has a symmetric, full-duplex behavior.

The following collective operations also apply to intercommunicators:

- MPI\_BARRIER,
- MPI BCAST.
- MPI\_GATHER, MPI\_GATHERV,
- MPI\_SCATTER, MPI\_SCATTERV,
- MPI ALLGATHER, MPI ALLGATHERV.

12

22

23 24

25

29 30

34 35

44

- MPI\_ALLTOALL, MPI\_ALLTOALLV, MPI\_ALLTOALLW,
- MPI ALLREDUCE, MPI REDUCE,
- MPI\_REDUCE\_SCATTER.

In C++, the bindings for these functions are in the MPI::Comm class. However, since the collective operations do not make sense on a C++ MPI::Comm (as it is neither an intercommunicator nor an intracommunicator), the functions are all pure virtual.

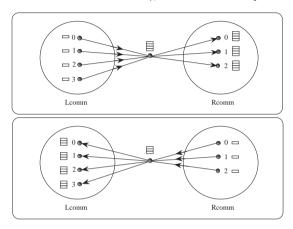


Figure 5.2: Intercommunicator allgather. The focus of data to one process is represented, not mandated by the semantics. The two phases do allgathers in both directions.

#### 5.2.3 Specifics for Intercommunicator Collective Operations

All processes in both groups identified by the intercommunicator must call the collective routine. In addition, processes in the same group must call the routine with matching arguments.

Note that the "in place" option for intracommunicators does not apply to intercommunicators since in the intercommunicator case there is no communication from a process to itself.

For intercommunicator collective communication, if the operation is rooted (e.g., broadcast, gather, scatter), then the transfer is unidirectional. The direction of the transfer is indicated by a special value of the root argument. In this case, for the group containing the root process, all processes in the group must call the routine using a special argument for the root. For this, the root process uses the special root value MPI\_ROOT; all other processes in the same group as the root use MPI\_PROC\_NULL. All processes in the other group (the group that is the remote group relative to the root process) must call the collective routine and provide the rank of the root. If the operation is unrooted (e.g., alltoall), then the transfer is bidirectional.

- MPI\_ALLTOALL, MPI\_ALLTOALLV, MPI\_ALLTOALLW,
- MPI ALLREDUCE, MPI REDUCE,
- MPI\_REDUCE\_SCATTER.

In C++, the bindings for these functions are in the MPI::Comm class. However, since the collective operations do not make sense on a C++ MPI::Comm (as it is neither an intercommunicator nor an intracommunicator), the functions are all pure virtual.

CHAPTER 5. COLLECTIVE COMMUNICATION

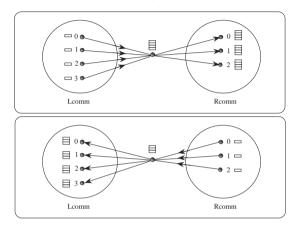


Figure 5.2: Intercommunicator allgather. The focus of data to one process is represented, not mandated by the semantics. The two phases do allgathers in both directions.

#### 5.2.3 Specifics for Intercommunicator Collective Operations

All processes in both groups identified by the intercommunicator must call the collective routine. In addition, processes in the same group must call the routine with matching arguments.

Note that the "in place" option for intracommunicators does not apply to intercommunicators since in the intercommunicator case there is no communication from a process to itself.

For intercommunicator collective communication, if the operation is rooted (e.g., broadcast, gather, scatter), then the transfer is unidirectional. The direction of the transfer is indicated by a special value of the root argument. In this case, for the group containing the root process, all processes in the group must call the routine using a special argument for the root. For this, the root process uses the special root value MPI\_ROOT; all other processes in the same group as the root use MPI\_PROC\_NULL. All processes in the other group (the group that is the remote group relative to the root process) must call the collective routine and provide the rank of the root. If the operation is unrooted (e.g., alltoall), then the transfer is bidirectional.

135

21

Figure 5.3: Intercommunicator reduce-scatter. The focus of data to one process is represented, not mandated by the semantics. The two phases do reduce-scatters in both directions.

Rationale. Rooted operations are unidirectional by nature, and there is a clear way of specifying direction. Non-rooted operations, such as all-to-all, will often occur as part of an exchange, where it makes sense to communicate in both directions at once. (End of rationale.)

## 5.3 Barrier Synchronization

If comm is an intracommunicator, MPI\_BARRIER blocks the caller until all group members have called it. The call returns at any process only after all group members have entered the call.

If comm is an intercommunicator, the barrier is performed across all processes in the intercommunicator. In this case, all processes in one group (group A) of the intercommunicator may exit the barrier when all of the processes in the other group (group B) have entered the barrier.

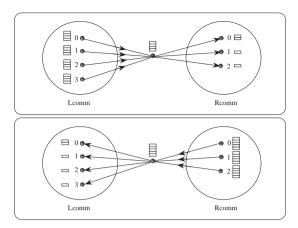


Figure 5.3: Intercommunicator reduce-scatter. The focus of data to one process is represented, not mandated by the semantics. The two phases do reduce-scatters in both directions.

Rationale. Rooted operations are unidirectional by nature, and there is a clear way of specifying direction. Non-rooted operations, such as all-to-all, will often occur as part of an exchange, where it makes sense to communicate in both directions at once. (End of rationale.)

## 5.3 Barrier Synchronization

If comm is an intracommunicator, MPI\_BARRIER blocks the caller until all group members have called it. The call returns at any process only after all group members have entered the call.

If comm is an intercommunicator, the barrier is performed across all processes in the intercommunicator. In this case, all processes in one group (group A) of the intercommunicator may exit the barrier when all of the processes in the other group (group B) have entered the barrier.

number of entries in buffer (non-negative integer)

starting address of buffer (choice)

data type of buffer (handle)

communicator (handle)

rank of broadcast root (integer)

buffer

count

root

<type> BUFFER(\*)

buffer is copied to all other processes.

comm

MPI\_Comm comm )

datatype

INOUT

IN

IN

IN

IN

MPI\_BCAST( buffer, count, datatype, root, comm ) 10 11 12 13 int MPI\_Bcast(void\* buffer, int count, MPI\_Datatype datatype, int root, 15 MPI BCAST(BUFFER, COUNT, DATATYPE, ROOT, COMM, IERROR) 16 17

18

20

21

22

23

24

25

26

27

29

30

31

32

33

 $^{34}$ 35

36 37

39

40 41

42

44

46

INTEGER COUNT, DATATYPE, ROOT, COMM, IERROR void MPI::Comm::Bcast(void\* buffer, int count, const MPI::Datatype& datatype, int root) const = 0 If comm is an intracommunicator, MPI\_BCAST broadcasts a message from the process with rank root to all processes of the group, itself included. It is called by all members of the group using the same arguments for comm and root. On return, the content of root's

General, derived datatypes are allowed for datatype. The type signature of count, datatype on any process must be equal to the type signature of count, datatype at the root. This implies that the amount of data sent must be equal to the amount received, pairwise between each process and the root. MPI\_BCAST and all other data-movement collective routines make this restriction. Distinct type maps between sender and receiver are still allowed.

The "in place" option is not meaningful here.

If comm is an intercommunicator, then the call involves all processes in the intercommunicator, but with one group (group A) defining the root process. All processes in the other group (group B) pass the same value in argument root, which is the rank of the root in group A. The root passes the value MPI\_ROOT in root. All other processes in group A pass the value MPI\_PROC\_NULL in root. Data is broadcast from the root to all processes in group B. The buffer arguments of the processes in group B must be consistent with the buffer argument of the root.

#### 5.4.1 Example using MPI\_BCAST

The examples in this section use intracommunicators.

**Example 5.1** Broadcast 100 ints from process 0 to every process in the group.

```
MPI Comm comm:
47
        int array[100];
```

5.4 Broadcast

136

22

24

25

30

31

```
MPI_BCAST( buffer, count, datatype, root, comm )
       INOUT
                 buffer
                                            starting address of buffer (choice)
       IN
                                            number of entries in buffer (non-negative integer)
                 count
                 datatype
                                            data type of buffer (handle)
       IN
                 root
                                            rank of broadcast root (integer)
11
       IN
                 comm
                                            communicator (handle)
12
     int MPI_Bcast(void* buffer, int count, MPI_Datatype datatype, int root,
                    MPI Comm comm )
15
     MPI BCAST(BUFFER, COUNT, DATATYPE, ROOT, COMM, IERROR)
17
          <type> BUFFER(*)
         INTEGER COUNT, DATATYPE, ROOT, COMM, IERROR
18
     void MPI::Comm::Bcast(void* buffer, int count,
                    const MPI::Datatype& datatype, int root) const = 0
21
```

If comm is an intracommunicator, MPI\_BCAST broadcasts a message from the process with rank root to all processes of the group, itself included. It is called by all members of the group using the same arguments for comm and root. On return, the content of root's buffer is copied to all other processes.

General, derived datatypes are allowed for datatype. The type signature of count, datatype on any process must be equal to the type signature of count, datatype at the root. This implies that the amount of data sent must be equal to the amount received, pairwise between each process and the root. MPI\_BCAST and all other data-movement collective routines make this restriction. Distinct type maps between sender and receiver are still allowed.

The "in place" option is not meaningful here.

If comm is an intercommunicator, then the call involves all processes in the intercommunicator, but with one group (group A) defining the root process. All processes in the other group (group B) pass the same value in argument root, which is the rank of the root in group A. The root passes the value MPI\_ROOT in root. All other processes in group A pass the value MPI\_PROC\_NULL in root. Data is broadcast from the root to all processes in group B. The buffer arguments of the processes in group B must be consistent with the buffer argument of the root.

#### 5.4.1 Example using MPI\_BCAST

The examples in this section use intracommunicators.

**Example 5.1** Broadcast 100 ints from process 0 to every process in the group.

```
MPI Comm comm:
47
        int array[100];
```

5.5. GATHER 137

```
int root=0;
...
MPI_Bcast( array, 100, MPI_INT, root, comm);
```

As in many of our example code fragments, we assume that some of the variables (such as comm in the above) have been assigned appropriate values.

## 5.5 Gather

MPI\_GATHER( sendbuf, sendcount, sendtype, recvbuf, recvcount, recvtype, root, comm)

IN	sendbuf	starting address of send buffer (choice)
IN	sendcount	number of elements in send buffer (non-negative integer) $$
IN	sendtype	data type of send buffer elements (handle)
OUT	recvbuf	address of receive buffer (choice, significant only at root) $$
IN	recvcount	number of elements for any single receive (non-negative integer, significant only at root) $$
IN	recvtype	data type of recv buffer elements (significant only at root) (handle)
IN	root	rank of receiving process (integer)
IN	comm	communicator (handle)

MPI\_GATHER(SENDBUF, SENDCOUNT, SENDTYPE, RECVBUF, RECVCOUNT, RECVTYPE, ROOT, COMM, IERROR)

<type> SENDBUF(\*), RECVBUF(\*)

INTEGER SENDCOUNT, SENDTYPE, RECVCOUNT, RECVTYPE, ROOT, COMM, IERROR

If  $\mathsf{comm}$  is an intracommunicator, each process (root process included) sends the contents of its send buffer to the root process. The root process receives the messages and stores them in rank order. The outcome is as if each of the n processes in the group (including the root process) had executed a call to

```
MPI_Send(sendbuf, sendcount, sendtype, root, ...), $^{45}$ and the root had executed n calls to $^{47}$
```

 $MPI_Recv(recvbuf + i \cdot recvcount \cdot extent(recvtype), recvcount, recvtype, i, ...),$ 

5.5. GATHER 137

```
int root=0;
...
MPI_Bcast( array, 100, MPI_INT, root, comm);
```

As in many of our example code fragments, we assume that some of the variables (such as comm in the above) have been assigned appropriate values.

## 5.5 Gather

3.4

MPI\_GATHER( sendbuf, sendcount, sendtype, recvbuf, recvcount, recvtype, root, comm)

IN	sendbuf	starting address of send buffer (choice)
IN	sendcount	number of elements in send buffer (non-negative integer) $$
IN	sendtype	data type of send buffer elements (handle)
OUT	recvbuf	address of receive buffer (choice, significant only at root) $$
IN	recvcount	number of elements for any single receive (non-negative integer, significant only at root) $$
IN	recvtype	data type of recv buffer elements (significant only at root) (handle)
IN	root	rank of receiving process (integer)
IN	comm	communicator (handle)

MPI\_GATHER(SENDBUF, SENDCOUNT, SENDTYPE, RECVBUF, RECVCOUNT, RECVTYPE, ROOT, COMM, IERROR)

<type> SENDBUF(\*), RECVBUF(\*)

INTEGER SENDCOUNT, SENDTYPE, RECVCOUNT, RECVTYPE, ROOT, COMM, IERROR

If comm is an intracommunicator, each process (root process included) sends the contents of its send buffer to the root process. The root process receives the messages and stores them in rank order. The outcome is  $as\ if$  each of the n processes in the group (including the root process) had executed a call to

```
{\tt MPI\_Send}({\tt sendbuf}, {\tt sendcount}, {\tt sendtype}, {\tt root}, ...),
```

and the root had executed n calls to

```
MPI_Recv(recvbuf + i \cdot recvcount \cdot extent(recvtype), recvcount, recvtype, i, ...),
```

11

12

13

14

15

16

17

18

22

23

24

25

27

29

42 43 44

47

where extent(recvtype) is the type extent obtained from a call to MPI\_Type\_extent().

An alternative description is that the **n** messages sent by the processes in the group are concatenated in rank order, and the resulting message is received by the root as if by a call to MPI\_RECV(recvbuf, recvcount·n, recvtype, ...).

The receive buffer is ignored for all non-root processes.

General, derived datatypes are allowed for both sendtype and recvtype. The type signature of sendcount, sendtype on each process must be equal to the type signature of recvcount, recvtype at the root. This implies that the amount of data sent must be equal to the amount of data received, pairwise between each process and the root. Distinct type maps between sender and receiver are still allowed.

All arguments to the function are significant on process root, while on other processes, only arguments sendbuf, sendcount, sendtype, root, and comm are significant. The arguments root and comm must have identical values on all processes.

The specification of counts and types should not cause any location on the root to be written more than once. Such a call is erroneous.

Note that the recvcount argument at the root indicates the number of items it receives from each process, not the total number of items it receives.

The "in place" option for intracommunicators is specified by passing MPI\_IN\_PLACE as the value of sendbuf at the root. In such a case, sendcount and sendtype are ignored, and the contribution of the root to the gathered vector is assumed to be already in the correct place in the receive buffer.

If comm is an intercommunicator, then the call involves all processes in the intercommunicator, but with one group (group A) defining the root process. All processes in the other group (group B) pass the same value in argument root, which is the rank of the root in group A. The root passes the value MPI\_ROOT in root. All other processes in group A pass the value MPI\_PROC\_NULL in root. Data is gathered from all processes in group B to the root. The send buffer arguments of the processes in group B must be consistent with the receive buffer argument of the root.

MPI\_GATHERV( sendbuf, sendcount, sendtype, recvbuf, recvcounts, displs, recvtype, root, comm)

IN	sendbuf	starting address of send buffer (choice)
IN	sendcount	number of elements in send buffer (non-negative integer) $$
IN	sendtype	data type of send buffer elements (handle)
OUT	recvbuf	address of receive buffer (choice, significant only at

where extent(recvtype) is the type extent obtained from a call to MPI\_Type\_extent().

An alternative description is that the **n** messages sent by the processes in the group are concatenated in rank order, and the resulting message is received by the root as if by a call to MPI\_RECV(recvbuf, recvcount·n, recvtype, ...).

The receive buffer is ignored for all non-root processes.

138

11

12

14

16

17

22

47

General, derived datatypes are allowed for both sendtype and recvtype. The type signature of sendcount, sendtype on each process must be equal to the type signature of recvcount, recvtype at the root. This implies that the amount of data sent must be equal to the amount of data received, pairwise between each process and the root. Distinct type maps between sender and receiver are still allowed.

All arguments to the function are significant on process root, while on other processes, only arguments sendbuf, sendcount, sendtype, root, and comm are significant. The arguments root and comm must have identical values on all processes.

The specification of counts and types should not cause any location on the root to be written more than once. Such a call is erroneous.

Note that the recvcount argument at the root indicates the number of items it receives from *each* process, not the total number of items it receives.

The "in place" option for intracommunicators is specified by passing MPI\_IN\_PLACE as the value of sendbuf at the root. In such a case, sendcount and sendtype are ignored, and the contribution of the root to the gathered vector is assumed to be already in the correct place in the receive buffer.

If comm is an intercommunicator, then the call involves all processes in the intercommunicator, but with one group (group A) defining the root process. All processes in the other group (group B) pass the same value in argument root, which is the rank of the root in group A. The root passes the value MPl\_ROOT in root. All other processes in group A pass the value MPl\_PROC\_NULL in root. Data is gathered from all processes in group B to the root. The send buffer arguments of the processes in group B must be consistent with the receive buffer argument of the root.

MPI\_GATHERV( sendbuf, sendcount, sendtype, recvbuf, recvcounts, displs, recvtype, root, comm)

IN	sendbuf	starting address of send buffer (choice)
IN	sendcount	number of elements in send buffer (non-negative integer) $$
IN	sendtype	data type of send buffer elements (handle)
OUT	recvbuf	address of receive buffer (choice, significant only at root)

5.5. GATHER 139

IN	recvcounts	non-negative integer array (of length group size) con- taining the number of elements that are received from each process (significant only at root)	
IN	displs	integer array (of length group size). Entry i specifies the displacement relative to recvbuf at which to place the incoming data from process i (significant only at root)	
IN	recvtype	data type of recv buffer elements (significant only at root) (handle)	
IN	root	rank of receiving process (integer)	
IN	comm	communicator (handle)	
<pre>int MPI_Gatherv(void* sendbuf, int sendcount, MPI_Datatype sendtype,</pre>			
MPI_GATHERV(SENDBUF, SENDCOUNT, SENDTYPE, RECVBUF, RECVCOUNTS, DISPLS,			
<pre>void MPI::Comm::Gatherv(const void* sendbuf, int sendcount, const</pre>			

MPI\_GATHERV extends the functionality of MPI\_GATHER by allowing a varying count of data from each process, since recvcounts is now an array. It also allows more flexibility as to where the data is placed on the root, by providing the new arrument, displs.

const MPI::Datatype& recvtype, int root) const = 0

const int recvcounts[]. const int displs[].

If comm is an intracommunicator, the outcome is as if each process, including the root process, sends a message to the root.

```
\label{eq:MPI_Send} \begin{split} & \texttt{MPI\_Send}(\texttt{sendbuf}, \texttt{sendcount}, \texttt{sendtype}, \texttt{root}, ...), \\ & \text{and the root executes } \textbf{n} \ \texttt{receives}, \\ & \texttt{MPI\_Recv}(\texttt{recvbuf} + \texttt{displs}[\texttt{j}] \cdot \texttt{extent}(\texttt{recvtype}), \texttt{recvcounts}[\texttt{j}], \texttt{recvtype}, \texttt{i}, ...). \end{split}
```

The data received from process j is placed into recvbuf of the root process beginning at offset displs[i] elements (in terms of the recvtype).

The receive buffer is ignored for all non-root processes.

The type signature implied by sendcount, sendtype on process i must be equal to the type signature implied by recvcounts[i], recvtype at the root. This implies that the amount of data sent must be equal to the amount of data received, pairwise between each process and the root. Distinct type maps between sender and receiver are still allowed, as illustrated in Example 5.6.

All arguments to the function are significant on process root, while on other processes, only arguments sendbuf, sendcount, sendtype, root, and comm are significant. The arguments root and comm must have identical values on all processes.

47

5.5. GATHER 139

IN	recvcounts	non-negative integer array (of length group size) con- taining the number of elements that are received from each process (significant only at root)		
IN	displs	integer array (of length group size). Entry i specifies the displacement relative to recvbuf at which to place the incoming data from process i (significant only at root)		
IN	recvtype	data type of recv buffer elements (significant only at root) (handle) $$		
IN	root	rank of receiving process (integer)		
IN	comm	communicator (handle)		
<pre>int MPI_Gatherv(void* sendbuf, int sendcount, MPI_Datatype sendtype,</pre>				
MPI_GATHERV(SENDBUF, SENDCOUNT, SENDTYPE, RECVBUF, RECVCOUNTS, DISPLS, RECVTYPE, ROOT, COMM, IERROR) <type> SENDBUF(*), RECVBUF(*) INTEGER SENDCOUNT, SENDTYPE, RECVCOUNTS(*), DISPLS(*), RECVTYPE, ROOT, COMM, IERROR</type>				
void	<pre>void MPI::Comm::Gatherv(const void* sendbuf, int sendcount, const</pre>			

MPI\_GATHERV extends the functionality of MPI\_GATHER by allowing a varying count of data from each process, since recvcounts is now an array. It also allows more flexibility as to where the data is placed on the root, by providing the new argument, displs.

const int recvcounts[], const int displs[],
const MPI::Datatype& recvtype, int root) const = 0

If comm is an intracommunicator, the outcome is as if each process, including the root process, sends a message to the root.

```
and the root executes n receives,

MPI_Recv(recvbuf + displs[j] · extent(recvtype), recvcounts[j], recvtype, i, ...).
```

The data received from process j is placed into recvbuf of the root process beginning at offset displs[i] elements (in terms of the recvtype).

The receive buffer is ignored for all non-root processes.

MPI\_Send(sendbuf, sendcount, sendtype, root, ...),

The type signature implied by sendcount, sendtype on process i must be equal to the type signature implied by recvcounts[i], recvtype at the root. This implies that the amount of data sent must be equal to the amount of data received, pairwise between each process and the root. Distinct type maps between sender and receiver are still allowed, as illustrated in Example 5.6.

All arguments to the function are significant on process root, while on other processes, only arguments sendbuf, sendcount, sendtype, root, and comm are significant. The arguments root and comm must have identical values on all processes.

12

13

14 15

20

21

22

23 24

25

27

29

30 31

32

33

34 35

36

37

39 40

41 42

44

46 47 The "in place" option for intracommunicators is specified by passing MPI\_IN\_PLACE as the value of sendbuf at the root. In such a case, sendcount and sendtype are ignored, and the contribution of the root to the gathered vector is assumed to be already in the correct place in the receive buffer

If comm is an intercommunicator, then the call involves all processes in the intercommunicator, but with one group (group A) defining the root process. All processes in the other group (group B) pass the same value in argument root, which is the rank of the root in group A. The root passes the value MPl\_ROOT in root. All other processes in group A pass the value MPl\_PROC\_NULL in root. Data is gathered from all processes in group B to the root. The send buffer arguments of the processes in group B must be consistent with the receive buffer argument of the root.

### 5.5.1 Examples using MPI\_GATHER, MPI\_GATHERV

The examples in this section use intracommunicators.

**Example 5.2** Gather 100 ints from every process in group to root. See figure 5.4.

```
MPI_Comm comm;
int gsize,sendarray[100];
int root, *rbuf;
...
MPI_Comm_size( comm, &gsize);
rbuf = (int *)malloc(gsize*100*sizeof(int));
MPI_Gather( sendarray, 100, MPI_INT, rbuf, 100, MPI_INT, root, comm);
```

**Example 5.3** Previous example modified – only the root allocates memory for the receive buffer.

```
MPI_Comm comm;
int gsize,sendarray[100];
int root, myrank, *rbuf;
...
MPI_Comm_rank( comm, &myrank);
if ( myrank == root) {
    MPI_Comm_size( comm, &gsize);
    rbuf = (int *)malloc(gsize*100*sizeof(int));
}
MPI_Gather( sendarray, 100, MPI_INT, rbuf, 100, MPI_INT, root, comm);
```

**Example 5.4** Do the same as the previous example, but use a derived datatype. Note that the type cannot be the entire set of gsize\*100 ints since type matching is defined pairwise between the root and each process in the gather.

```
MPI_Comm comm;
int gsize,sendarray[100];
```

The specification of counts, types, and displacements should not cause any location on the root to be written more than once. Such a call is erroneous.

The "in place" option for intracommunicators is specified by passing MPI\_IN\_PLACE as the value of sendbuf at the root. In such a case, sendcount and sendtype are ignored, and the contribution of the root to the gathered vector is assumed to be already in the correct place in the receive buffer

If comm is an intercommunicator, then the call involves all processes in the intercommunicator, but with one group (group A) defining the root process. All processes in the other group (group B) pass the same value in argument root, which is the rank of the root in group A. The root passes the value MPI\_ROOT in root. All other processes in group A pass the value MPI\_PROC\_NULL in root. Data is gathered from all processes in group B to the root. The send buffer arguments of the processes in group B must be consistent with the receive buffer argument of the root.

#### 5.5.1 Examples using MPI\_GATHER, MPI\_GATHERV

The examples in this section use intracommunicators.

140

**Example 5.2** Gather 100 ints from every process in group to root. See figure 5.4.

```
MPI_Comm comm;
int gsize,sendarray[100];
int root, *rbuf;

...

MPI_Comm_size( comm, &gsize);
rbuf = (int *)malloc(gsize*100*sizeof(int));
MPI_Gather( sendarray, 100, MPI_INT, rbuf, 100, MPI_INT, root, comm);
```

**Example 5.3** Previous example modified – only the root allocates memory for the receive buffer

```
MPI_Comm comm;

int gsize,sendarray[100];

int root, myrank, *rbuf;

...

MPI_Comm_rank( comm, &myrank);

if ( myrank == root) {

MPI_Comm_size( comm, &gsize);

rbuf = (int *)malloc(gsize*100*sizeof(int));

}

MPI_Gather( sendarray, 100, MPI_INT, rbuf, 100, MPI_INT, root, comm);
```

**Example 5.4** Do the same as the previous example, but use a derived datatype. Note that the type cannot be the entire set of gsize\*100 ints since type matching is defined pairwise between the root and each process in the gather.

```
MPI_Comm comm;
int gsize,sendarray[100];
```

5.5. GATHER 141

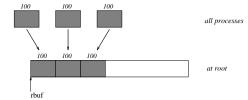


Figure 5.4: The root process gathers 100 ints from each process in the group.

```
int root, *rbuf;
MPI_Datatype rtype;
...
MPI_Comm_size( comm, &gsize);
MPI_Type_contiguous( 100, MPI_INT, &rtype );
MPI_Type_commit( &rtype );
rbuf = (int *)malloc(gsize*100*sizeof(int));
MPI_Gather( sendarray, 100, MPI_INT, rbuf, 1, rtype, root, comm);
```

Example 5.5 Now have each process send 100 ints to root, but place each set (of 100) stride ints apart at receiving end. Use MPI\_GATHERV and the displs argument to achieve this effect. Assume *stride* > 100. See Figure 5.5.

23

3.4

47

```
MPI_Comm comm;
int gsize,sendarray[100];
int root, *rbuf, stride;
int *displs,i,*rcounts;

...

MPI_Comm_size( comm, &gsize);
rbuf = (int *)malloc(gsize*stride*sizeof(int));
displs = (int *)malloc(gsize*sizeof(int));
rcounts = (int *)malloc(gsize*sizeof(int));
for (i=0; i<gsize; ++i) {
    displs[i] = i*stride;
    rcounts[i] = 100;
}
MPI_Gatherv( sendarray, 100, MPI_INT, rbuf, rcounts, displs, MPI_INT, root, comm);</pre>
```

Note that the program is erroneous if stride < 100.

**Example 5.6** Same as Example 5.5 on the receiving side, but send the 100 ints from the 0th column of a  $100 \times 150$  int array, in C. See Figure 5.6.

```
MPI_Comm comm;
```

5.5. GATHER 141

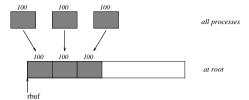


Figure 5.4: The root process gathers 100 ints from each process in the group.

```
int root, *rbuf;
MPI_Datatype rtype;
...
MPI_Comm_size( comm, &gsize);
MPI_Type_contiguous( 100, MPI_INT, &rtype );
MPI_Type_commit( &rtype );
rbuf = (int *)malloc(gsize*100*sizeof(int));
MPI_Gather( sendarray, 100, MPI_INT, rbuf, 1, rtype, root, comm);
```

Example 5.5 Now have each process send 100 ints to root, but place each set (of 100) stride ints apart at receiving end. Use MPI\_GATHERV and the displs argument to achieve this effect. Assume  $stride \ge 100$ . See Figure 5.5.

23

```
MPI_Comm comm;
int gsize,sendarray[100];
int root, *rbuf, stride;
int *displs,i,*rcounts;
...

MPI_Comm_size( comm, &gsize);
rbuf = (int *)malloc(gsize*stride*sizeof(int));
displs = (int *)malloc(gsize*sizeof(int));
rcounts = (int *)malloc(gsize*sizeof(int));
for (i=0; i<gsize; ++i) {
    displs[i] = i*stride;
    rcounts[i] = 100;
}
MPI_Gatherv( sendarray, 100, MPI_INT, rbuf, rcounts, displs, MPI_INT,
    root, comm);</pre>
```

Note that the program is erroneous if stride < 100.

**Example 5.6** Same as Example 5.5 on the receiving side, but send the 100 ints from the 0th column of a  $100 \times 150$  int array, in C. See Figure 5.6.

```
MPI_Comm comm;
```

13

15 16 17

22

23

24

25

26

27

28

33

34

35

36

37

38

39

40

41

42

43

44

45

46

47

Figure 5.5: The root process gathers 100 ints from each process in the group, each set is placed stride ints apart.

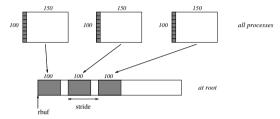
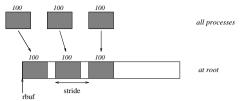


Figure 5.6: The root process gathers column 0 of a  $100 \times 150$  C array, and each set is placed stride ints apart.

```
int gsize,sendarray[100][150];
int root, *rbuf, stride;
MPI_Datatype stype;
int *displs,i,*rcounts;
MPI_Comm_size( comm, &gsize);
rbuf = (int *)malloc(gsize*stride*sizeof(int));
displs = (int *)malloc(gsize*sizeof(int));
rcounts = (int *)malloc(gsize*sizeof(int));
for (i=0; i<gsize; ++i) {</pre>
    displs[i] = i*stride:
    rcounts[i] = 100;
}
/* Create datatype for 1 column of array
MPI_Type_vector( 100, 1, 150, MPI_INT, &stype);
MPI_Type_commit( &stype );
MPI_Gatherv( sendarray, 1, stype, rbuf, rcounts, displs, MPI_INT,
                                                         root, comm);
```

Example 5.7 Process i sends (100-i) ints from the i-th column of a 100 × 150 int



142

12

13

23

Figure 5.5: The root process gathers 100 ints from each process in the group, each set is placed stride ints apart.

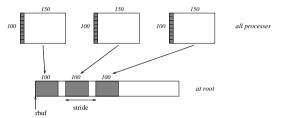


Figure 5.6: The root process gathers column 0 of a  $100 \times 150$  C array, and each set is placed stride ints apart.

```
25
        int gsize, sendarray[100][150];
        int root, *rbuf, stride;
        MPI_Datatype stype;
        int *displs,i,*rcounts;
32
        MPI_Comm_size( comm, &gsize);
33
        rbuf = (int *)malloc(gsize*stride*sizeof(int));
34
        displs = (int *)malloc(gsize*sizeof(int));
        rcounts = (int *)malloc(gsize*sizeof(int));
        for (i=0; i<gsize; ++i) {
            displs[i] = i*stride:
            rcounts[i] = 100;
        }
        /* Create datatype for 1 column of array
41
42
        MPI_Type_vector( 100, 1, 150, MPI_INT, &stype);
        MPI Type commit( &stype ):
44
        MPI_Gatherv( sendarray, 1, stype, rbuf, rcounts, displs, MPI_INT,
45
                                                                   root, comm);
46
```

Example 5.7 Process i sends (100-i) ints from the i-th column of a  $100 \times 150$  int

5.5. GATHER 143

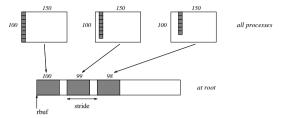


Figure 5.7: The root process gathers 100-i ints from column i of a  $100 \times 150$  C array, and each set is placed stride ints apart.

array, in C. It is received into a buffer with stride, as in the previous two examples. See Figure 5.7.

15 16

3.4

47

```
MPI Comm comm:
int gsize, sendarray[100][150], *sptr;
int root, *rbuf, stride, myrank;
MPI_Datatype stype;
int *displs,i,*rcounts;
MPI_Comm_size( comm, &gsize);
MPI_Comm_rank( comm, &myrank );
rbuf = (int *)malloc(gsize*stride*sizeof(int));
displs = (int *)malloc(gsize*sizeof(int));
rcounts = (int *)malloc(gsize*sizeof(int));
for (i=0: i<gsize: ++i) {</pre>
    displs[i] = i*stride:
    rcounts[i] = 100-i;
                            /* note change from previous example */
/* Create datatype for the column we are sending
MPI_Type_vector( 100-myrank, 1, 150, MPI_INT, &stype);
MPI_Type_commit( &stype );
/* sptr is the address of start of "myrank" column
sptr = &sendarray[0][myrank];
MPI_Gatherv( sptr, 1, stype, rbuf, rcounts, displs, MPI_INT,
                                                    root, comm);
```

Note that a different amount of data is received from each process.

**Example 5.8** Same as Example 5.7, but done in a different way at the sending end. We create a datatype that causes the correct striding at the sending end so that we read a column of a C array. A similar thing was done in Example 4.16, Section 4.1.14.

5.5. GATHER 143

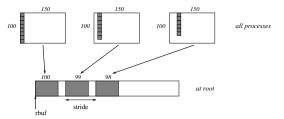


Figure 5.7: The root process gathers 100-i ints from column i of a  $100 \times 150$  C array, and each set is placed stride ints apart.

array, in C. It is received into a buffer with stride, as in the previous two examples. See Figure 5.7.

13

16

22

```
MPI Comm comm:
int gsize, sendarray[100][150], *sptr;
int root, *rbuf, stride, myrank;
MPI_Datatype stype;
int *displs,i,*rcounts;
MPI_Comm_size( comm, &gsize);
MPI_Comm_rank( comm, &myrank );
rbuf = (int *)malloc(gsize*stride*sizeof(int));
displs = (int *)malloc(gsize*sizeof(int));
rcounts = (int *)malloc(gsize*sizeof(int));
for (i=0: i<gsize: ++i) {
    displs[i] = i*stride:
    rcounts[i] = 100-i;
                            /* note change from previous example */
/* Create datatype for the column we are sending
MPI_Type_vector( 100-myrank, 1, 150, MPI_INT, &stype);
MPI_Type_commit( &stype );
/* sptr is the address of start of "myrank" column
sptr = &sendarray[0][myrank];
MPI_Gatherv( sptr, 1, stype, rbuf, rcounts, displs, MPI_INT,
                                                    root, comm);
```

Note that a different amount of data is received from each process.

**Example 5.8** Same as Example 5.7, but done in a different way at the sending end. We create a datatype that causes the correct striding at the sending end so that we read a column of a C array. A similar thing was done in Example 4.16, Section 4.1.14.

```
MPI Comm comm:
         int gsize,sendarray[100][150],*sptr;
3
         int root, *rbuf, stride, myrank, disp[2], blocklen[2];
         MPI_Datatype stype,type[2];
5
         int *displs,i,*rcounts;
         MPI Comm size( comm. &gsize):
10
         MPI_Comm_rank( comm, &myrank );
11
         rbuf = (int *)malloc(gsize*stride*sizeof(int));
12
         displs = (int *)malloc(gsize*sizeof(int));
13
         rcounts = (int *)malloc(gsize*sizeof(int)):
14
         for (i=0: i<gsize: ++i) {
15
             displs[i] = i*stride;
16
             rcounts[i] = 100-i;
17
18
         /* Create datatype for one int, with extent of entire row
19
         */
20
         disp[0] = 0;
                            disp[1] = 150*sizeof(int);
21
         type[0] = MPI_INT; type[1] = MPI_UB;
22
         blocklen[0] = 1; blocklen[1] = 1;
23
         MPI_Type_struct( 2, blocklen, disp, type, &stype );
24
         MPI_Type_commit( &stype );
25
         sptr = &sendarray[0][myrank];
26
         MPI_Gatherv( sptr, 100-myrank, stype, rbuf, rcounts, displs, MPI_INT,
27
                                                                      root, comm);
28
29
     Example 5.9 Same as Example 5.7 at sending side, but at receiving side we make the
     stride between received blocks vary from block to block. See Figure 5.8.
32
         MPI Comm comm:
33
         int gsize.sendarrav[100][150].*sptr:
34
         int root, *rbuf, *stride, myrank, bufsize;
35
         MPI_Datatype stype;
         int *displs,i,*rcounts,offset;
37
38
         . . .
39
40
         MPI_Comm_size( comm, &gsize);
41
         MPI Comm rank( comm, &mvrank ):
42
43
         stride = (int *)malloc(gsize*sizeof(int));
44
         /* stride[i] for i = 0 to gsize-1 is set somehow
46
          */
47
```

```
MPI Comm comm:
        int gsize,sendarray[100][150],*sptr;
        int root, *rbuf, stride, myrank, disp[2], blocklen[2];
        MPI_Datatype stype,type[2];
        int *displs,i,*rcounts;
        MPI Comm size( comm, &gsize):
        MPI_Comm_rank( comm, &myrank );
11
        rbuf = (int *)malloc(gsize*stride*sizeof(int));
        displs = (int *)malloc(gsize*sizeof(int)):
        rcounts = (int *)malloc(gsize*sizeof(int)):
        for (i=0: i<gsize: ++i) {
15
             displs[i] = i*stride;
16
            rcounts[i] = 100-i;
17
        /* Create datatype for one int, with extent of entire row
          */
20
        disp[0] = 0;
                           disp[1] = 150*sizeof(int);
         type[0] = MPI_INT; type[1] = MPI_UB;
22
        blocklen[0] = 1; blocklen[1] = 1;
23
        MPI_Type_struct( 2, blocklen, disp, type, &stype );
24
        MPI_Type_commit( &stype );
25
        sptr = &sendarray[0][myrank];
        MPI_Gatherv( sptr, 100-myrank, stype, rbuf, rcounts, displs, MPI_INT,
                                                                     root, comm);
    Example 5.9 Same as Example 5.7 at sending side, but at receiving side we make the
    stride between received blocks vary from block to block. See Figure 5.8.
32
        MPI Comm comm:
33
        int gsize.sendarrav[100][150].*sptr:
        int root, *rbuf, *stride, myrank, bufsize;
        MPI_Datatype stype;
        int *displs,i,*rcounts,offset;
30
        MPI_Comm_size( comm, &gsize);
        MPI Comm rank( comm, &mvrank ):
         stride = (int *)malloc(gsize*sizeof(int));
        /* stride[i] for i = 0 to gsize-1 is set somehow
          */
```

5.5. GATHER 145

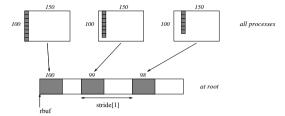


Figure 5.8: The root process gathers 100-i ints from column i of a 100×150 C array, and each set is placed stride[i] ints apart (a varying stride).

1.4

15

3.4

40 41

42

43

44

45

```
/* set up displs and roounts vectors first
*/
displs = (int *)malloc(gsize*sizeof(int)):
rcounts = (int *)malloc(gsize*sizeof(int));
offset = 0;
for (i=0; i<gsize; ++i) {
    displs[i] = offset:
    offset += stride[i]:
    rcounts[i] = 100-i;
/* the required buffer size for rbuf is now easily obtained
bufsize = displs[gsize-1]+rcounts[gsize-1];
rbuf = (int *)malloc(bufsize*sizeof(int));
/* Create datatype for the column we are sending
*/
MPI_Type_vector( 100-myrank, 1, 150, MPI_INT, &stype);
MPI_Type_commit( &stype );
sptr = &sendarray[0][myrank];
MPI_Gatherv( sptr, 1, stype, rbuf, rcounts, displs, MPI_INT,
                                                    root. comm):
```

**Example 5.10** Process i sends num ints from the i-th column of a  $100 \times 150$  int array, in C. The complicating factor is that the various values of num are not known to root, so a separate gather must first be run to find these out. The data is placed contiguously at the receiving end.

```
MPI_Comm comm;
int gsize,sendarray[100][150],*sptr;
int root, *rbuf, stride, myrank, disp[2], blocklen[2];
MPI_Datatype stype,types[2];
int *displs,i,*rcounts,num;
...
```

5.5. GATHER 145

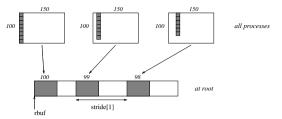


Figure 5.8: The root process gathers 100-i ints from column i of a 100×150 C array, and each set is placed stride[i] ints apart (a varying stride).

13

34

42

```
/* set up displs and roounts vectors first
 */
displs = (int *)malloc(gsize*sizeof(int)):
rcounts = (int *)malloc(gsize*sizeof(int));
offset = 0;
for (i=0; i<gsize; ++i) {
   displs[i] = offset:
   offset += stride[i]:
   rcounts[i] = 100-i;
/* the required buffer size for rbuf is now easily obtained
bufsize = displs[gsize-1]+rcounts[gsize-1];
rbuf = (int *)malloc(bufsize*sizeof(int));
/* Create datatype for the column we are sending
*/
MPI_Type_vector( 100-myrank, 1, 150, MPI_INT, &stype);
MPI_Type_commit( &stype );
sptr = &sendarray[0][myrank];
MPI_Gatherv( sptr, 1, stype, rbuf, rcounts, displs, MPI_INT,
                                                    root, comm);
```

**Example 5.10** Process i sends num ints from the i-th column of a  $100 \times 150$  int array, in C. The complicating factor is that the various values of num are not known to root, so a separate gather must first be run to find these out. The data is placed contiguously at the receiving end.

```
MPI_Comm comm;
int gsize,sendarray[100][150],*sptr;
int root, *rbuf, stride, myrank, disp[2], blocklen[2];
MPI_Datatype stype,types[2];
int *displs,i,*rcounts,num;
```

```
MPI_Comm_size( comm, &gsize);
3
         MPI_Comm_rank( comm, &myrank );
5
         /* First, gather nums to root
7
         rcounts = (int *)malloc(gsize*sizeof(int));
         MPI_Gather( &num, 1, MPI_INT, roounts, 1, MPI_INT, root, comm);
         /* root now has correct rounts, using these we set displs[] so
10
          * that data is placed contiguously (or concatenated) at receive end
11
12
         displs = (int *)malloc(gsize*sizeof(int));
13
         displs[0] = 0:
14
         for (i=1; i<gsize; ++i) {</pre>
15
             displs[i] = displs[i-1]+rcounts[i-1];
16
         }
17
         /* And, create receive buffer
18
19
         rbuf = (int *)malloc(gsize*(displs[gsize-1]+rcounts[gsize-1])
20
                                                                    *sizeof(int));
21
         /* Create datatype for one int, with extent of entire row
22
23
         disp[0] = 0:
                            disp[1] = 150*sizeof(int);
24
         type[0] = MPI_INT; type[1] = MPI_UB;
25
         blocklen[0] = 1; blocklen[1] = 1;
26
         MPI_Type_struct( 2, blocklen, disp, type, &stype );
27
         MPI_Type_commit( &stype );
28
         sptr = &sendarray[0][myrank];
29
         MPI_Gatherv( sptr, num, stype, rbuf, rcounts, displs, MPI_INT,
30
                                                                      root, comm);
31
32
33
34
35
36
37
39
40
41
42
44
46
47
```

```
MPI_Comm_size( comm, &gsize);
        MPI_Comm_rank( comm, &myrank );
        /* First, gather nums to root
        rcounts = (int *)malloc(gsize*sizeof(int));
        MPI_Gather( &num, 1, MPI_INT, roounts, 1, MPI_INT, root, comm);
        /* root now has correct rounts, using these we set displs[] so
         * that data is placed contiguously (or concatenated) at receive end
11
12
        displs = (int *)malloc(gsize*sizeof(int));
        displs[0] = 0:
        for (i=1; i<gsize; ++i) {
15
            displs[i] = displs[i-1]+rcounts[i-1];
16
17
        /* And. create receive buffer
        rbuf = (int *)malloc(gsize*(displs[gsize-1]+rcounts[gsize-1])
                                                                  *sizeof(int));
21
        /* Create datatype for one int, with extent of entire row
22
         */
23
        disp[0] = 0:
                           disp[1] = 150*sizeof(int);
24
        type[0] = MPI_INT; type[1] = MPI_UB;
25
        blocklen[0] = 1; blocklen[1] = 1;
        MPI_Type_struct( 2, blocklen, disp, type, &stype );
        MPI_Type_commit( &stype );
        sptr = &sendarray[0][myrank];
        MPI_Gatherv( sptr, num, stype, rbuf, rcounts, displs, MPI_INT,
                                                                    root, comm);
```

44

5.6. SCATTER 147

5.6 Scatter

IN	sendbuf	${\it address\ of\ send\ buffer\ (choice,\ significant\ only\ at\ root)}$
IN	sendcount	number of elements sent to each process (non-negative integer, significant only at root) $$
IN	sendtype	data type of send buffer elements (significant only at root) (handle) $$
OUT	recvbuf	address of receive buffer (choice)
IN	recvcount	number of elements in receive buffer (non-negative integer) $$
IN	recvtype	data type of receive buffer elements (handle)
IN	root	rank of sending process (integer)
IN	comm	communicator (handle)
int MPI_S		s sendcount, MPI_Datatype sendtype, ecvcount, MPI_Datatype recvtype, int root,

MPI\_SCATTER(SENDBUF, SENDCOUNT, SENDTYPE, RECVBUF, RECVCOUNT, RECVTYPE, ROOT, COMM, IERROR)

<type> SENDBUF(\*), RECVBUF(\*)

INTEGER SENDCOUNT, SENDTYPE, RECVCOUNT, RECVTYPE, ROOT, COMM, IERROR

MPI\_SCATTER is the inverse operation to MPI\_GATHER.

If  $\mathsf{comm}$  is an intracommunicator, the outcome is  $\mathit{as}$  if the root executed  $\mathtt{n}$  send operations,

$$\label{eq:mpi_send_send} \begin{split} \texttt{MPI\_Send}(\texttt{sendbuf} + \texttt{i} \cdot \texttt{sendcount} \cdot \texttt{extent}(\texttt{sendtype}), \texttt{sendcount}, \texttt{sendtype}, \texttt{i}, ...), \\ \text{and each process executed a receive.} \end{split}$$

```
MPI_Recv(recvbuf, recvcount, recvtype, i, ...).
```

An alternative description is that the root sends a message with MPI\_Send(sendbuf, sendcount·n, sendtype, ...). This message is split into n equal segments, the i-th segment is sent to the i-th process in the group, and each process receives this message as above.

41

The send buffer is ignored for all non-root processes.

The type signature associated with sendcount, sendtype at the root must be equal to the type signature associated with recvcount, recvtype at all processes (however, the type maps may be different). This implies that the amount of data sent must be equal to the amount of data received, pairwise between each process and the root. Distinct type maps between sender and receiver are still allowed.

5.6. SCATTER 147

MPL SCATTER( sendbuf sendcount sendtype recybuf recycount recytype root comm)

5.6 Scatter

IV	II I_SCATT	LIN Sendouit, Sendouitt, Sendo	type, recybur, recycount, recytype, root, commy
	IN	sendbuf	address of send buffer (choice, significant only at root) $$
	IN	sendcount	number of elements sent to each process (non-negative integer, significant only at root) $$
	IN	sendtype	data type of send buffer elements (significant only at root) (handle) $$
	OUT	recvbuf	address of receive buffer (choice)
	IN	recvcount	number of elements in receive buffer (non-negative integer) $$
	IN	recvtype	data type of receive buffer elements (handle)
	IN	root	rank of sending process (integer)
	IN	comm	communicator (handle)

MPI\_SCATTER(SENDBUF, SENDCOUNT, SENDTYPE, RECVBUF, RECVCOUNT, RECVTYPE, ROOT, COMM, IERROR)

<type> SENDBUF(\*), RECVBUF(\*)

INTEGER SENDCOUNT, SENDTYPE, RECVCOUNT, RECVTYPE, ROOT, COMM, IERROR

MPI\_SCATTER is the inverse operation to MPI\_GATHER.

If  $\mathsf{comm}$  is an intracommunicator, the outcome is  $\mathit{as}$  if the root executed  $\mathtt{n}$  send operations.

$$\label{eq:mpi_send_send} \begin{split} \texttt{MPI\_Send}(\texttt{sendbuf} + \texttt{i} \cdot \texttt{sendcount} \cdot \texttt{extent}(\texttt{sendtype}), \texttt{sendcount}, \texttt{sendtype}, \texttt{i}, ...), \\ \text{and each process executed a receive.} \end{split}$$

MPI\_Recv(recvbuf, recvcount, recvtype, i, ...).

An alternative description is that the root sends a message with MPI\_Send(sendbuf, sendcount·n, sendtype, ...). This message is split into n equal segments, the i-th segment is sent to the i-th process in the group, and each process receives this message as above.

The send buffer is ignored for all non-root processes.

The type signature associated with sendcount, sendtype at the root must be equal to the type signature associated with recvcount, recvtype at all processes (however, the type maps may be different). This implies that the amount of data sent must be equal to the amount of data received, pairwise between each process and the root. Distinct type maps between sender and receiver are still allowed.

12

15

17

18

22

24

25 26 27

34 35

41

42

45

All arguments to the function are significant on process root, while on other processes, only arguments recvbuf, recvcount, recvtype, root, and comm are significant. The arguments root and comm must have identical values on all processes.

The specification of counts and types should not cause any location on the root to be read more than once.

Rationale. Though not needed, the last restriction is imposed so as to achieve symmetry with MPI\_GATHER, where the corresponding restriction (a multiple-write restriction) is necessary. (End of rationale.)

The "in place" option for intracommunicators is specified by passing MPI\_IN\_PLACE as the value of recvbuf at the root. In such case, recvcount and recvtype are ignored, and root "sends" no data to itself. The scattered vector is still assumed to contain n segments, where n is the group size; the *root*-th segment, which root should "send to itself," is not moved.

If comm is an intercommunicator, then the call involves all processes in the intercommunicator, but with one group (group A) defining the root process. All processes in the other group (group B) pass the same value in argument root, which is the rank of the root in group A. The root passes the value MPI\_ROOT in root. All other processes in group A pass the value MPI\_PROC\_NULL in root. Data is scattered from the root to all processes in group B. The receive buffer arguments of the processes in group B must be consistent with the send buffer argument of the root.

MPI\_SCATTERV( sendbuf, sendcounts, displs, sendtype, recvbuf, recvcount, recvtype, root, comm)

,		
IN	sendbuf	${\it address\ of\ send\ buffer\ (choice,\ significant\ only\ at\ root)}$
IN	sendcounts	non-negative integer array (of length group size) specifying the number of elements to send to each processor $% \left( 1\right) =\left( 1\right) =\left( 1\right) +\left( 1\right) =\left( 1\right) +\left( 1\right) +\left( 1\right) =\left( 1\right) +\left( 1$
IN	displs	integer array (of length group size). Entry $\mathtt{i}$ specifies the displacement (relative to $sendbuf$ from which to take the outgoing data to process $\mathtt{i}$
IN	sendtype	data type of send buffer elements (handle)
OUT	recvbuf	address of receive buffer (choice)
IN	recvcount	number of elements in receive buffer (non-negative integer) $$
IN	recvtype	data type of receive buffer elements (handle)
IN	root	rank of sending process (integer)
IN	comm	communicator (handle)

MPI\_SCATTERV(SENDBUF, SENDCOUNTS, DISPLS, SENDTYPE, RECVBUF, RECVCOUNT, RECVTYPE, ROOT, COMM, IERROR)

All arguments to the function are significant on process root, while on other processes, only arguments recvbuf, recvcount, recvtype, root, and comm are significant. The arguments root and comm must have identical values on all processes.

148

42

The specification of counts and types should not cause any location on the root to be read more than once.

Rationale. Though not needed, the last restriction is imposed so as to achieve symmetry with MPI\_GATHER, where the corresponding restriction (a multiple-write restriction) is necessary. (End of rationale.)

The "in place" option for intracommunicators is specified by passing MPI\_IN\_PLACE as the value of recvbuf at the root. In such case, recvcount and recvtype are ignored, and root "sends" no data to itself. The scattered vector is still assumed to contain n segments, where n is the group size; the *root*-th segment, which root should "send to itself," is not moved.

If comm is an intercommunicator, then the call involves all processes in the intercommunicator, but with one group (group A) defining the root process. All processes in the other group (group B) pass the same value in argument root, which is the rank of the root in group A. The root passes the value MPI\_ROOT in root. All other processes in group A pass the value MPI\_PROC\_NULL in root. Data is scattered from the root to all processes in group B. The receive buffer arguments of the processes in group B must be consistent with the send buffer argument of the root.

MPI\_SCATTERV( sendbuf, sendcounts, displs, sendtype, recvbuf, recvcount, recvtype, root, comm)

_	Jonnin)		
	IN	sendbuf	address of send buffer (choice, significant only at root) $$
	IN	sendcounts	non-negative integer array (of length group size) specifying the number of elements to send to each processor $\ $
	IN	displs	integer array (of length group size). Entry $\mathtt{i}$ specifies the displacement (relative to $sendbuf$ from which to take the outgoing data to process $\mathtt{i}$
	IN	sendtype	data type of send buffer elements (handle)
	OUT	recvbuf	address of receive buffer (choice)
	IN	recvcount	number of elements in receive buffer (non-negative integer) $$
	IN	recvtype	data type of receive buffer elements (handle)
	IN	root	rank of sending process (integer)
	IN	comm	communicator (handle)

MPI\_SCATTERV(SENDBUF, SENDCOUNTS, DISPLS, SENDTYPE, RECVBUF, RECVCOUNT, RECVTYPE, ROOT, COMM, IERROR)

5.6. SCATTER 149

```
<type> SENDBUF(*), RECVBUF(*)
INTEGER SENDCOUNTS(*), DISPLS(*), SENDTYPE, RECVCOUNT, RECVTYPE, ROOT,
COMM, IERROR
```

MPI SCATTERV is the inverse operation to MPI GATHERV.

MPI\_SCATTERV extends the functionality of MPI\_SCATTER by allowing a varying count of data to be sent to each process, since sendcounts is now an array. It also allows more flexibility as to where the data is taken from on the root, by providing an additional argument, displs.

If comm is an intracommunicator, the outcome is as if the root executed **n** send operations.

12

```
\label{eq:mpi_send} \begin{split} \texttt{MPI\_Send}(\texttt{sendbuf} + \texttt{displs}[i] \cdot \texttt{extent}(\texttt{sendtype}), \texttt{sendcounts}[i], \texttt{sendtype}, i, ...), \\ \text{and each process executed a receive}, \end{split}
```

```
MPI_Recv(recvbuf, recvcount, recvtype, i, ...).
```

The send buffer is ignored for all non-root processes.

The type signature implied by sendcount[i], sendtype at the root must be equal to the type signature implied by recvcount, recvtype at process i (however, the type maps may be different). This implies that the amount of data sent must be equal to the amount of data received, pairwise between each process and the root. Distinct type maps between sender and receiver are still allowed.

All arguments to the function are significant on process root, while on other processes, only arguments recvbuf, recvcount, recvtype, root, and comm are significant. The arguments root and comm must have identical values on all processes.

The specification of counts, types, and displacements should not cause any location on the root to be read more than once.

The "in place" option for intracommunicators is specified by passing  $MPI_IN_PLACE$  as the value of recvbuf at the root. In such case, recvcount and recvtype are ignored, and root "sends" no data to itself. The scattered vector is still assumed to contain n segments, where n is the group size; the *root*-th segment, which root should "send to itself," is not moved.

If comm is an intercommunicator, then the call involves all processes in the intercommunicator, but with one group (group A) defining the root process. All processes in the other group (group B) pass the same value in argument root, which is the rank of the root in group A. The root passes the value MPI\_ROOT in root. All other processes in group A pass the value MPI\_PROC\_NULL in root. Data is scattered from the root to all processes in group B. The receive buffer arguments of the processes in group B must be consistent with the send buffer argument of the root.

#### 5.6.1 Examples using MPI\_SCATTER, MPI\_SCATTERV

The examples in this section use intracommunicators.

**Example 5.11** The reverse of Example 5.2. Scatter sets of 100 ints from the root to each process in the group. See Figure 5.9.

5.6. SCATTER 149

MPI SCATTERV is the inverse operation to MPI GATHERV.

MPI\_SCATTERV extends the functionality of MPI\_SCATTER by allowing a varying count of data to be sent to each process, since sendcounts is now an array. It also allows more flexibility as to where the data is taken from on the root, by providing an additional argument, displs.

If comm is an intracommunicator, the outcome is as if the root executed n send operations.

```
\label{eq:mpi_send} \begin{split} \texttt{MPI\_Send}(\texttt{sendbuf} + \texttt{displs}[i] \cdot \texttt{extent}(\texttt{sendtype}), \texttt{sendcounts}[i], \texttt{sendtype}, i, ...), \\ \text{and each process executed a receive}, \end{split}
```

```
MPI Recv(recvbuf.recvcount.recvtvpe.i...).
```

<type> SENDBUF(\*). RECVBUF(\*)

The send buffer is ignored for all non-root processes.

The type signature implied by sendcount[i], sendtype at the root must be equal to the type signature implied by recvcount, recvtype at process i (however, the type maps may be different). This implies that the amount of data sent must be equal to the amount of data received, pairwise between each process and the root. Distinct type maps between sender and receiver are still allowed.

All arguments to the function are significant on process root, while on other processes, only arguments recvbuf, recvcount, recvtype, root, and comm are significant. The arguments root and comm must have identical values on all processes.

The specification of counts, types, and displacements should not cause any location on the root to be read more than once.

The "in place" option for intracommunicators is specified by passing  $MPI_IN_PLACE$  as the value of recvbuf at the root. In such case, recvcount and recvtype are ignored, and root "sends" no data to itself. The scattered vector is still assumed to contain n segments, where n is the group size; the *root*-th segment, which root should "send to itself," is not moved.

If comm is an intercommunicator, then the call involves all processes in the intercommunicator, but with one group (group A) defining the root process. All processes in the other group (group B) pass the same value in argument root, which is the rank of the root in group A. The root passes the value MPl\_ROOT in root. All other processes in group A pass the value MPl\_PROC\_NULL in root. Data is scattered from the root to all processes in group B. The receive buffer arguments of the processes in group B must be consistent with the send buffer argument of the root.

#### 5.6.1 Examples using MPI\_SCATTER, MPI\_SCATTERV

The examples in this section use intracommunicators.

**Example 5.11** The reverse of Example 5.2. Scatter sets of 100 ints from the root to each process in the group. See Figure 5.9.

Figure 5.9: The root process scatters sets of 100 ints to each process in the group.

```
MPI_Comm comm;
int gsize,*sendbuf;
int root, rbuf[100];
...
MPI_Comm_size( comm, &gsize);
sendbuf = (int *)malloc(gsize*100*sizeof(int));
...
MPI_Scatter( sendbuf, 100, MPI_INT, rbuf, 100, MPI_INT, root, comm);
```

**Example 5.12** The reverse of Example 5.5. The root process scatters sets of 100 ints to the other processes, but the sets of 100 are *stride ints* apart in the sending buffer. Requires use of MPI\_SCATTERV. Assume  $stride \ge 100$ . See Figure 5.10.

```
MPI_Comm comm;
int gsize,*sendbuf;
int root, rbuf[100], i, *displs, *scounts;

...

MPI_Comm_size( comm, &gsize);
sendbuf = (int *)malloc(gsize*stride*sizeof(int));
...
displs = (int *)malloc(gsize*sizeof(int));
scounts = (int *)malloc(gsize*sizeof(int));
for (i=0; i<gsize; ++i) {
    displs[i] = i*stride;
    scounts[i] = 100;
}
MPI_Scatterv( sendbuf, scounts, displs, MPI_INT, rbuf, 100, MPI_INT, root, comm);</pre>
```

**Example 5.13** The reverse of Example 5.9. We have a varying stride between blocks at sending (root) side, at the receiving side we receive into the i-th column of a  $100 \times 150$  C array. See Figure 5.11.

```
MPI_Comm comm;
```

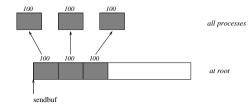


Figure 5.9: The root process scatters sets of 100 ints to each process in the group.

```
MPI_Comm comm;
int gsize,*sendbuf;
int root, rbuf[100];
...
MPI_Comm_size( comm, &gsize);
sendbuf = (int *)malloc(gsize*100*sizeof(int));
...
MPI_Scatter( sendbuf, 100, MPI_INT, rbuf, 100, MPI_INT, root, comm);
```

**Example 5.12** The reverse of Example 5.5. The root process scatters sets of 100 ints to the other processes, but the sets of 100 are *stride ints* apart in the sending buffer. Requires use of MPLSCATTERV. Assume *stride* > 100. See Figure 5.10.

```
25
        MPI Comm comm:
        int gsize.*sendbuf:
         int root, rbuf[100], i, *displs, *scounts;
29
         MPI_Comm_size( comm, &gsize);
32
         sendbuf = (int *)malloc(gsize*stride*sizeof(int));
34
        displs = (int *)malloc(gsize*sizeof(int));
        scounts = (int *)malloc(gsize*sizeof(int));
         for (i=0; i<gsize; ++i) {
            displs[i] = i*stride;
             scounts[i] = 100;
39
        }
40
        MPI_Scatterv( sendbuf, scounts, displs, MPI_INT, rbuf, 100, MPI_INT,
41
                                                                    root, comm);
42
```

**Example 5.13** The reverse of Example 5.9. We have a varying stride between blocks at sending (root) side, at the receiving side we receive into the i-th column of a  $100 \times 150$  C array. See Figure 5.11.

```
MPI_Comm comm;
```

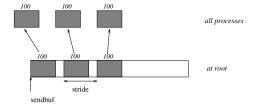


Figure 5.10: The root process scatters sets of 100 ints, moving by stride ints from send to send in the scatter.

```
int gsize, recvarray[100][150], *rptr;
int root, *sendbuf, myrank, bufsize, *stride;
MPI_Datatype rtype;
int i, *displs, *scounts, offset;
MPI_Comm_size( comm, &gsize);
MPI_Comm_rank( comm, &myrank );
stride = (int *)malloc(gsize*sizeof(int));
/* stride[i] for i = 0 to gsize-1 is set somehow
* sendbuf comes from elsewhere
*/
displs = (int *)malloc(gsize*sizeof(int));
scounts = (int *)malloc(gsize*sizeof(int));
offset = 0;
for (i=0; i<gsize; ++i) {
    displs[i] = offset;
    offset += stride[i];
    scounts[i] = 100 - i;
/* Create datatype for the column we are receiving
MPI_Type_vector( 100-myrank, 1, 150, MPI_INT, &rtype);
MPI_Type_commit( &rtype );
rptr = &recvarray[0][myrank];
MPI_Scatterv( sendbuf, scounts, displs, MPI_INT, rptr, 1, rtype,
                                                        root, comm);
```

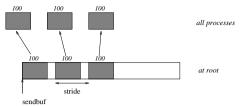


Figure 5.10: The root process scatters sets of 100 ints, moving by stride ints from send to send in the scatter.

```
int gsize,recvarray[100][150],*rptr;
int root, *sendbuf, myrank, bufsize, *stride;
MPI_Datatype rtype;
int i. *displs. *scounts. offset:
MPI_Comm_size( comm, &gsize);
MPI_Comm_rank( comm, &myrank );
stride = (int *)malloc(gsize*sizeof(int));
/* stride[i] for i = 0 to gsize-1 is set somehow
 * sendbuf comes from elsewhere
 */
displs = (int *)malloc(gsize*sizeof(int));
scounts = (int *)malloc(gsize*sizeof(int));
offset = 0;
for (i=0; i<gsize; ++i) {
    displs[i] = offset;
   offset += stride[i];
    scounts[i] = 100 - i;
/* Create datatype for the column we are receiving
MPI_Type_vector( 100-myrank, 1, 150, MPI_INT, &rtype);
MPI_Type_commit( &rtype );
rptr = &recvarray[0][myrank];
MPI_Scatterv( sendbuf, scounts, displs, MPI_INT, rptr, 1, rtype,
                                                        root, comm);
```

15 16

29 30

32

33

34

35

36

39

40

41

42

43

44

47

Figure 5.11: The root scatters blocks of 100-i ints into column i of a 100×150 C array. At the sending side, the blocks are stride[i] ints apart.

## 5.7 Gather-to-all

#### MPI\_ALLGATHER( sendbuf, sendcount, sendtype, recvbuf, recvcount, recvtype, comm)

IN	sendbuf	starting address of send buffer (choice)
IN	sendcount	number of elements in send buffer (non-negative integer) $$
IN	sendtype	data type of send buffer elements (handle)
OUT	recvbuf	address of receive buffer (choice)
IN	recvcount	number of elements received from any process (non-negative integer) $$
IN	recvtype	data type of receive buffer elements (handle)
IN	comm	communicator (handle)

MPI\_ALLGATHER(SENDBUF, SENDCOUNT, SENDTYPE, RECVBUF, RECVCOUNT, RECVTYPE, COMM, IERROR)

<type> SENDBUF(\*), RECVBUF(\*)

INTEGER SENDCOUNT, SENDTYPE, RECVCOUNT, RECVTYPE, COMM, IERROR

MPI\_ALLGATHER can be thought of as MPI\_GATHER, but where all processes receive the result, instead of just the root. The block of data sent from the j-th process is received by every process and placed in the j-th block of the buffer recvbuf.

The type signature associated with sendcount, sendtype, at a process must be equal to the type signature associated with recvcount, recvtype at any other process.

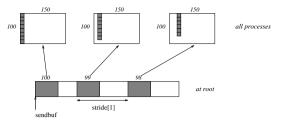


Figure 5.11: The root scatters blocks of 100-i ints into column i of a 100×150 C array. At the sending side, the blocks are stride[i] ints apart.

## 5.7 Gather-to-all

152

16

33

41

42

#### MPI\_ALLGATHER( sendbuf, sendcount, sendtype, recvbuf, recvcount, recvtype, comm)

IN	sendbuf	starting address of send buffer (choice)
IN	sendcount	number of elements in send buffer (non-negative integer) $$
IN	sendtype	data type of send buffer elements (handle)
OUT	recvbuf	address of receive buffer (choice)
IN	recvcount	number of elements received from any process (non-negative integer) $$
IN	recvtype	data type of receive buffer elements (handle)
IN	comm	communicator (handle)

MPI\_ALLGATHER(SENDBUF, SENDCOUNT, SENDTYPE, RECVBUF, RECVCOUNT, RECVTYPE, COMM, IERROR)

<type> SENDBUF(\*), RECVBUF(\*)

INTEGER SENDCOUNT, SENDTYPE, RECVCOUNT, RECVTYPE, COMM, IERROR

MPI\_ALLGATHER can be thought of as MPI\_GATHER, but where all processes receive the result, instead of just the root. The block of data sent from the j-th process is received by every process and placed in the j-th block of the buffer recvbuf.

The type signature associated with sendcount, sendtype, at a process must be equal to the type signature associated with recvcount, recvtype at any other process.

5.7. GATHER-TO-ALL 153

If comm is an intracommunicator, the outcome of a call to MPI\_ALLGATHER(...) is as if all processes executed n calls to

for  $\mathtt{root} = 0$ , ...,  $\mathtt{n-1}$ . The rules for correct usage of MPI\_ALLGATHER are easily found from the corresponding rules for MPI\_GATHER.

The "in place" option for intracommunicators is specified by passing the value MPI\_IN\_PLACE to the argument sendbuf at all processes. sendcount and sendtype are ignored. Then the input data of each process is assumed to be in the area where that process would receive its own contribution to the receive buffer.

11

If comm is an intercommunicator, then each process in group A contributes a data item; these items are concatenated and the result is stored at each process in group B. Conversely the concatenation of the contributions of the processes in group B is stored at each process in group A. The send buffer arguments in group A must be consistent with the receive buffer arguments in group B, and vice versa.

Advice to users. The communication pattern of MPI\_ALLGATHER executed on an intercommunication domain need not be symmetric. The number of items sent by processes in group A (as specified by the arguments sendcount, sendtype in group A and the arguments recvcount, recvtype in group B), need not equal the number of items sent by processes in group B (as specified by the arguments sendcount, sendtype in group B and the arguments recvcount, recvtype in group A). In particular, one can move data in only one direction by specifying sendcount = 0 for the communication in the reverse direction.

(End of advice to users.)

#### MPI\_ALLGATHERV( sendbuf, sendcount, sendtype, recvbuf, recvcounts, displs, recvtype, comm)

IN	sendbuf	starting address of send buffer (choice)
IN	sendcount	number of elements in send buffer (non-negative integer) $$
IN	sendtype	data type of send buffer elements (handle)
OUT	recvbuf	address of receive buffer (choice)
IN	recvcounts	non-negative integer array (of length group size) containing the number of elements that are received from each process
IN	displs	integer array (of length group size). Entry i specifies the displacement (relative to recvbuf) at which to place the incoming data from process i
IN	recvtype	data type of receive buffer elements (handle)
IN	comm	communicator (handle)

5.7. GATHER-TO-ALL 153

If comm is an intracommunicator, the outcome of a call to  $MPI\_ALLGATHER(...)$  is as if all processes executed n calls to

for  $\mathtt{root} = 0$ , ...,  $\mathtt{n-1}$ . The rules for correct usage of MPI\_ALLGATHER are easily found from the corresponding rules for MPI\_GATHER.

The "in place" option for intracommunicators is specified by passing the value MPl\_IN\_PLACE to the argument sendbuf at all processes. sendcount and sendtype are ignored. Then the input data of each process is assumed to be in the area where that process would receive its own contribution to the receive buffer.

If comm is an intercommunicator, then each process in group A contributes a data item; these items are concatenated and the result is stored at each process in group B. Conversely the concatenation of the contributions of the processes in group B is stored at each process in group A. The send buffer arguments in group A must be consistent with the receive buffer arguments in group B, and vice versa.

Advice to users. The communication pattern of MPI\_ALLGATHER executed on an intercommunication domain need not be symmetric. The number of items sent by processes in group A (as specified by the arguments sendcount, sendtype in group A and the arguments recvcount, recvtype in group B), need not equal the number of items sent by processes in group B (as specified by the arguments sendcount, sendtype in group B and the arguments recvcount, recvtype in group A). In particular, one can move data in only one direction by specifying sendcount = 0 for the communication in the reverse direction.

(End of advice to users.)

#### MPI\_ALLGATHERV( sendbuf, sendcount, sendtype, recvbuf, recvcounts, displs, recvtype, comm)

IN	sendbuf	starting address of send buffer (choice)
IN	sendcount	number of elements in send buffer (non-negative integer) $$
IN	sendtype	data type of send buffer elements (handle)
OUT	recvbuf	address of receive buffer (choice)
IN	recvcounts	non-negative integer array (of length group size) containing the number of elements that are received from each process $$
IN	displs	integer array (of length group size). Entry ${\tt i}$ specifies the displacement (relative to <code>recvbuf</code> ) at which to place the incoming data from process ${\tt i}$
IN	recvtype	data type of receive buffer elements (handle)
IN	comm	communicator (handle)

11

12

20

21

22

24

25

34

39 40

41

42

43

44

45

46

47

MPI\_ALLGATHERV can be thought of as MPI\_GATHERV, but where all processes receive the result, instead of just the root. The block of data sent from the j-th process is received by every process and placed in the j-th block of the buffer recvbuf. These blocks need not all be the same size.

The type signature associated with sendcount, sendtype, at process j must be equal to the type signature associated with recvcounts[j], recvtype at any other process.

If comm is an intracommunicator, the outcome is as if all processes executed calls to

for  $\mathtt{root} = 0$ , ...,  $\mathtt{n-1}$ . The rules for correct usage of MPI\_ALLGATHERV are easily found from the corresponding rules for MPI\_GATHERV.

The "in place" option for intracommunicators is specified by passing the value MPI\_IN\_PLACE to the argument sendbuf at all processes. sendcount and sendtype are ignored. Then the input data of each process is assumed to be in the area where that process would receive its own contribution to the receive buffer.

If comm is an intercommunicator, then each process in group A contributes a data item; these items are concatenated and the result is stored at each process in group B. Conversely the concatenation of the contributions of the processes in group B is stored at each process in group A. The send buffer arguments in group A must be consistent with the receive buffer arguments in group B, and vice versa.

#### 5.7.1 Examples using MPI ALLGATHER, MPI ALLGATHERV

The examples in this section use intracommunicators.

**Example 5.14** The all-gather version of Example 5.2. Using MPI\_ALLGATHER, we will gather 100 ints from every process in the group to every process.

After the call, every process has the group-wide concatenation of the sets of data.

```
MPI_Comm comm;
int gsize,sendarray[100];
int *rbuf;
...
MPI_Comm_size( comm, &gsize);
rbuf = (int *)malloc(gsize*100*sizeof(int));
MPI_Allgather( sendarray, 100, MPI_INT, rbuf, 100, MPI_INT, comm);
```

MPI\_Datatype recvtype, MPI\_Comm comm)

MPI\_ALLGATHERV(SENDBUF, SENDCOUNT, SENDTYPE, RECVBUF, RECVCOUNTS, DISPLS, RECVTYPE, COMM, IERROR)

<type> SENDBUF(\*), RECVBUF(\*)
 INTEGER SENDCOUNT, SENDTYPE, RECVCOUNTS(\*), DISPLS(\*), RECVTYPE, COMM, IERROR

void MPI::Comm::Allgatherv(const void\* sendbuf, int sendcount, const

154

11

12

41

42

46

47

the type signature associated with recycounts[i], recytype at any other process.

received by every process and placed in the j-th block of the buffer recvbuf. These blocks need not all be the same size.

The type signature associated with sendcount, sendtype, at process j must be equal to

ceive the result, instead of just the root. The block of data sent from the j-th process is

If comm is an intracommunicator, the outcome is as if all processes executed calls to

for  $\mathtt{root} = 0$ , ...,  $\mathtt{n-1}$ . The rules for correct usage of MPI\_ALLGATHERV are easily found from the corresponding rules for MPI\_GATHERV.

The "in place" option for intracommunicators is specified by passing the value MPI\_IN\_PLACE to the argument sendbuf at all processes. sendcount and sendtype are ignored. Then the input data of each process is assumed to be in the area where that process would receive its own contribution to the receive buffer.

If comm is an intercommunicator, then each process in group A contributes a data item; these items are concatenated and the result is stored at each process in group B. Conversely the concatenation of the contributions of the processes in group B is stored at each process in group A. The send buffer arguments in group A must be consistent with the receive buffer arguments in group B, and vice versa.

#### 5.7.1 Examples using MPI ALLGATHER, MPI ALLGATHERV

The examples in this section use intracommunicators.

**Example 5.14** The all-gather version of Example 5.2. Using MPI\_ALLGATHER, we will gather 100 ints from every process in the group to every process.

After the call, every process has the group-wide concatenation of the sets of data.

```
MPI_Comm comm;
int gsize,sendarray[100];
int *rbuf;
...
MPI_Comm_size( comm, &gsize);
rbuf = (int *)malloc(gsize*100*sizeof(int));
MPI_Allgather( sendarray, 100, MPI_INT, rbuf, 100, MPI_INT, comm);
```

## 5.8 All-to-All Scatter/Gather

MDLAI	ITOMIL ( II C I		4
MPI_AL	LTOALL(sendbuf, sendo	count, sendtype, recvbuf, recvcount, recvtype, comm)	5
IN	sendbuf	starting address of send buffer (choice)	6
IN	sendcount	number of elements sent to each process (non-negative	7
		integer)	8
			9
IN	sendtype	data type of send buffer elements (handle)	10
OUT	recvbuf	address of receive buffer (choice)	11

155

15

16

22

23

41

45

OUT recvbuf address of receive buffer (choice)

IN recvcount number of elements received from any process (nonnegative integer)

IN recvtype data type of receive buffer elements (handle)

IN comm communicator (handle)

MPI\_ALLTOALL(SENDBUF, SENDCOUNT, SENDTYPE, RECVBUF, RECVCOUNT, RECVTYPE, COMM, IERROR)

<type> SENDBUF(\*), RECVBUF(\*)

INTEGER SENDCOUNT, SENDTYPE, RECVCOUNT, RECVTYPE, COMM, IERROR

MPI\_ALLTOALL is an extension of MPI\_ALLGATHER to the case where each process sends distinct data to each of the receivers. The j-th block sent from process i is received by process j and is placed in the i-th block of recvbuf.

The type signature associated with sendcount, sendtype, at a process must be equal to the type signature associated with recvcount, recvtype at any other process. This implies that the amount of data sent must be equal to the amount of data received, pairwise between every pair of processes. As usual, however, the type maps may be different.

If comm is an intracommunicator, the outcome is as if each process executed a send to each process (itself included) with a call to,

 $\label{eq:mpi_send_send_type} \mbox{MPI\_Send(sendbuf} + \mbox{$i$} \cdot \mbox{sendcount} \cdot \mbox{extent(sendtype)}, \mbox{sendcount}, \mbox{sendtype}, \mbox{$i$}, ...),$  and a receive from every other process with a call to,

MPI\_Recv(recvbuf + i · recvcount · extent(recvtype), recvcount, recvtype, i, ...).

All arguments on all processes are significant. The argument comm must have identical values on all processes.

No "in place" option is supported.

If comm is an intercommunicator, then the outcome is as if each process in group A sends a message to each process in group B, and vice versa. The j-th send buffer of process

## 5.8 All-to-All Scatter/Gather

MPI\_ALLTOALL(sendbuf, sendcount, sendtype, recvbuf, recvcount, recvtype, comm)

IN	sendbuf	starting address of send buffer (choice)
IN	sendcount	number of elements sent to each process (non-negative integer) $$
IN	sendtype	data type of send buffer elements (handle)
OUT	recvbuf	address of receive buffer (choice)
IN	recvcount	number of elements received from any process (non-negative integer) $$
IN	recvtype	data type of receive buffer elements (handle)
IN	comm	communicator (handle)

MPI\_ALLTOALL(SENDBUF, SENDCOUNT, SENDTYPE, RECVBUF, RECVCOUNT, RECVTYPE, COMM, IERROR)

<type> SENDBUF(\*), RECVBUF(\*)

INTEGER SENDCOUNT, SENDTYPE, RECVCOUNT, RECVTYPE, COMM, IERROR

MPI\_ALLTOALL is an extension of MPI\_ALLGATHER to the case where each process sends distinct data to each of the receivers. The j-th block sent from process i is received by process j and is placed in the i-th block of recvbuf.

The type signature associated with sendcount, sendtype, at a process must be equal to the type signature associated with recvcount, recvtype at any other process. This implies that the amount of data sent must be equal to the amount of data received, pairwise between every pair of processes. As usual, however, the type maps may be different.

If comm is an intracommunicator, the outcome is as if each process executed a send to each process (itself included) with a call to.

$$\label{eq:mpi_send_count} \begin{split} \texttt{MPI\_Send}(\texttt{sendbuf} + \texttt{i} \cdot \texttt{sendcount} \cdot \texttt{extent}(\texttt{sendtype}), \texttt{sendcount}, \texttt{sendtype}, \texttt{i}, ...), \end{split}$$
 and a receive from every other process with a call to,

MPI\_Recv(recvbuf + i · recvcount · extent(recvtype), recvcount, recvtype, i, ...).

All arguments on all processes are significant. The argument  $\mathsf{comm}$  must have identical values on all processes.

No "in place" option is supported.

If comm is an intercommunicator, then the outcome is as if each process in group A sends a message to each process in group B, and vice versa. The j-th send buffer of process

28

> 39 40 41

43 44 45

**i** in group A should be consistent with the **i**-th receive buffer of process **j** in group B, and vice versa.

Advice to users. When all-to-all is executed on an intercommunication domain, then the number of data items sent from processes in group A to processes in group B need not equal the number of items sent in the reverse direction. In particular, one can have unidirectional communication by specifying sendcount = 0 in the reverse direction.

(End of advice to users.)

RECVTYPE, COMM, IERROR

10

12

42

43

45

46

47

MPI\_ALLTOALLV(sendbuf, sendcounts, sdispls, sendtype, recvbuf, recvcounts, rdispls, recvtype, comm)

ifying the number of elements to send to each processor  IN sdispls integer array (of length group size). Entry j specifies the displacement (relative to sendbuf from which to take the outgoing data destined for process j  IN sendtype data type of send buffer elements (handle)  OUT recvbuf address of receive buffer (choice)  IN recvcounts non-negative integer array equal to the group size specifying the number of elements that can be received from each processor  IN rdispls integer array (of length group size). Entry i specifies	13	type, comm	)	
IN sendcounts non-negative integer array equal to the group size spectifying the number of elements to send to each processor  IN sdispls integer array (of length group size). Entry j specifies the displacement (relative to sendbuf from which to take the outgoing data destined for process j  IN sendtype data type of send buffer elements (handle)  OUT recvbuf address of receive buffer (choice)  IN recvcounts non-negative integer array equal to the group size specifies the displacement (relative to received from each processor  IN rdispls integer array (of length group size). Entry i specifies the displacement (relative to recvbuf at which to place the incoming data from process i  IN recvtype data type of receive buffer elements (handle)  IN comm communicator (handle)  int MPI_Alltoallv(void* sendbuf, int *sendcounts, int *sdispls,  MPI_Datatype sendtype, void* recvbuf, int *recvcounts,  int *rdispls, MPI_Datatype recvtype, MPI_Comm comm)  MPI_ALLTOALLV(SENDBUF, SENDCOUNTS, SDISPLS, SENDTYPE, RECVBUF, RECVCOUNTS,  RDISPLS, RECVTYPE, COMM, IERROR)		IN	sendbuf	starting address of send buffer (choice)
the displacement (relative to sendbuf from which to take the outgoing data destined for process j  22 IN sendtype data type of send buffer elements (handle)  23 OUT recvbuf address of receive buffer (choice)  25 IN recvcounts non-negative integer array equal to the group size spectifying the number of elements that can be received from each processor  28 IN rdispls integer array (of length group size). Entry i specifies the displacement (relative to recvbuf at which to place the incoming data from process i  29 IN recvtype data type of receive buffer elements (handle)  30 IN comm communicator (handle)  31 IN recvtype data type of receive buffer elements (handle)  32 IN multiple sendbuf, int *sendcounts, int *sdispls,  33 IN comm communicator (handle)  34 IN MPI_Alltoallv(void* sendbuf, int *sendcounts, int *recvcounts, int *rdispls, MPI_Datatype recvtype, MPI_Comm comm)  38 MPI_ALLTOALLV(SENDBUF, SENDCOUNTS, SDISPLS, SENDTYPE, RECVEUF, RECVCOUNTS,  39 RDISPLS, RECVTYPE, COMM, IERROR)  40 Ctype> SENDRUF(*) RECVBUF(*)	16 17	IN	sendcounts	non-negative integer array equal to the group size specifying the number of elements to send to each processor
OUT recvbuf address of receive buffer (choice)  IN recvcounts non-negative integer array equal to the group size specifies ifying the number of elements that can be received from each processor  IN rdispls integer array (of length group size). Entry i specifies the displacement (relative to recvbuf at which to place the incoming data from process i  IN recvtype data type of receive buffer elements (handle)  IN comm communicator (handle)  int MPI_Alltoallv(void* sendbuf, int *sendcounts, int *sdispls,  MPI_Datatype sendtype, void* recvbuf, int *recvcounts,  int *rdispls, MPI_Datatype recvtype, MPI_Comm comm)  MPI_ALLTOALLV(SENDBUF, SENDCOUNTS, SDISPLS, SENDTYPE, RECVBUF, RECVCOUNTS,  RDISPLS, RECVTYPE, COMM, IERROR)  *type> SENDBUF(*) RECVBUF(*)	20	IN	sdispls	integer array (of length group size). Entry ${\tt j}$ specifies the displacement (relative to sendbuf from which to take the outgoing data destined for process ${\tt j}$
OUT recvbuf address of receive buffer (choice)  IN recvcounts non-negative integer array equal to the group size specifying the number of elements that can be received from each processor  IN rdispls integer array (of length group size). Entry i specifies the displacement (relative to recvbuf at which to place the incoming data from process i  IN recvtype data type of receive buffer elements (handle)  IN comm communicator (handle)  int MPI_Alltoallv(void* sendbuf, int *sendcounts, int *sdispls,  MPI_Datatype sendtype, void* recvbuf, int *recvcounts,  int *rdispls, MPI_Datatype recvtype, MPI_Comm comm)  MPI_ALLTOALLV(SENDBUF, SENDCOUNTS, SDISPLS, SENDTYPE, RECVBUF, RECVCOUNTS,  RDISPLS, RECVTYPE, COMM, IERROR)  *type> SENDBUF(*). RECVBUF(*)		IN	sendtype	data type of send buffer elements (handle)
IN recvcounts non-negative integer array equal to the group size spectifying the number of elements that can be received from each processor  IN rdispls integer array (of length group size). Entry i specifies the displacement (relative to recvbuf at which to place the incoming data from process i  IN recvtype data type of receive buffer elements (handle)  IN comm communicator (handle)  int MPI_Alltoallv(void* sendbuf, int *sendcounts, int *sdispls,  MPI_Datatype sendtype, void* recvbuf, int *recvcounts,  int *rdispls, MPI_Datatype recvtype, MPI_Comm comm)  MPI_ALLTOALLV(SENDBUF, SENDCOUNTS, SDISPLS, SENDTYPE, RECVBUF, RECVCOUNTS,  RDISPLS, RECVTYPE, COMM, IERROR)  *type> SENDBUF(*) RECVBUF(*)		OUT	recvbuf	address of receive buffer (choice)
the displacement (relative to recvbuf at which to place the displacement (relative to recvbuf at which to place the incoming data from process i  IN recvtype data type of receive buffer elements (handle)  IN comm communicator (handle)  int MPI_Alltoallv(void* sendbuf, int *sendcounts, int *sdispls,  MPI_Datatype sendtype, void* recvbuf, int *recvcounts, int *rdispls, MPI_Datatype recvtype, MPI_Comm comm)  MPI_ALLTOALLV(SENDBUF, SENDCOUNTS, SDISPLS, SENDTYPE, RECVBUF, RECVCOUNTS,  RDISPLS, RECVTYPE, COMM, IERROR) <pre></pre>	25 26	IN	recvcounts	non-negative integer array equal to the group size specifying the number of elements that can be received from each processor
IN recvtype data type of receive buffer elements (handle)  No comm communicator (handle)  int MPI_Alltoallv(void* sendbuf, int *sendcounts, int *sdispls,  MPI_Datatype sendtype, void* recvbuf, int *recvcounts,  int *rdispls, MPI_Datatype recvtype, MPI_Comm comm)  MPI_ALLTOALLV(SENDBUF, SENDCOUNTS, SDISPLS, SENDTYPE, RECVBUF, RECVCOUNTS,  RDISPLS, RECVTYPE, COMM, IERROR)  *type> SENDBUF(*) RECVBUF(*)	29 30	IN	rdispls	integer array (of length group size). Entry i specifies the displacement (relative to recvbuf at which to place the incoming data from process i
IN comm communicator (handle)  int MPI_Alltoallv(void* sendbuf, int *sendcounts, int *sdispls,  MPI_Datatype sendtype, void* recvbuf, int *recvcounts,  int *rdispls, MPI_Datatype recvtype, MPI_Comm comm)  MPI_ALLTOALLV(SENDBUF, SENDCOUNTS, SDISPLS, SENDTYPE, RECVBUF, RECVCOUNTS,  RDISPLS, RECVTYPE, COMM, IERROR) <pre></pre>		IN	recvtype	data type of receive buffer elements (handle)
int MPI_Alltoallv(void* sendbuf, int *sendcounts, int *sdispls,  MPI_Datatype sendtype, void* recvbuf, int *recvcounts,  int *rdispls, MPI_Datatype recvtype, MPI_Comm comm)  MPI_ALLTOALLV(SENDBUF, SENDCOUNTS, SDISPLS, SENDTYPE, RECVBUF, RECVCOUNTS,  RDISPLS, RECVTYPE, COMM, IERROR) <type> SENDBUF(*). RECVBUF(*)</type>		IN	comm	communicator (handle)
MPI_ALLTOALLV(SENDBUF, SENDCOUNTS, SDISPLS, SENDTYPE, RECVBUF, RECVCOUNTS, RDISPLS, RECVTYPE, COMM, IERROR) <type> SENDBUF(*) RECVBUF(*)</type>	35 36	int MPI_Al	MPI_Datatype sendtype	e, void* recvbuf, int *recvcounts,
	39 40	_	ALLV(SENDBUF, SENDCOUNTS, RDISPLS, RECVTYPE, C	, SDISPLS, SENDTYPE, RECVBUF, RECVCOUNTS,

INTEGER SENDCOUNTS(\*), SDISPLS(\*), SENDTYPE, RECVCOUNTS(\*), RDISPLS(\*),

i in group A should be consistent with the i-th receive buffer of process j in group B, and vice versa.

4

Advice to users. When all-to-all is executed on an intercommunication domain, then the number of data items sent from processes in group A to processes in group B need not equal the number of items sent in the reverse direction. In particular, one can have unidirectional communication by specifying sendcount = 0 in the reverse direction.

(End of advice to users.)

10

13

46

47

 $\label{eq:mpi_all_variable} MPI\_ALLTOALLV (sendbuf, sendcounts, sdispls, sendtype, recvbuf, recvcounts, rdispls, recvtype, comm)$ 

14	IN	sendbuf	starting address of send buffer (choice)
15 16 17	IN	sendcounts	non-negative integer array equal to the group size specifying the number of elements to send to each proces-
18 19 20 21	IN	sdispls	sor integer array (of length group size). Entry j specifies the displacement (relative to sendbuf from which to take the outgoing data destined for process j
22	IN	sendtype	data type of send buffer elements (handle)
23 24	OUT	recvbuf	address of receive buffer (choice)
25 26 27	IN	recvcounts	non-negative integer array equal to the group size specifying the number of elements that can be received from each processor
28 29 30	IN	rdispls	integer array (of length group size). Entry i specifies the displacement (relative to recybuf at which to place the incoming data from process i
31	IN	recvtype	data type of receive buffer elements (handle)
32	IN	comm	communicator (handle)
3.4			

MPI\_ALLTOALLV(SENDBUF, SENDCOUNTS, SDISPLS, SENDTYPE, RECVBUF, RECVCOUNTS, RDISPLS, RECVTYPE, COMM, IERROR)

<type> SENDBUF(\*), RECVBUF(\*)

INTEGER SENDCOUNTS(\*), SDISPLS(\*), SENDTYPE, RECVCOUNTS(\*), RDISPLS(\*),
RECVTYPE, COMM, IERROR

MPI\_ALLTOALLV adds flexibility to MPI\_ALLTOALL in that the location of data for the send is specified by sdispls and the location of the placement of the data on the receive side is specified by rdispls.

157

11

If comm is an intracommunicator, then the j-th block sent from process i is received by process j and is placed in the i-th block of recvbuf. These blocks need not all have the same size.

The type signature associated with sendcount[j], sendtype at process i must be equal to the type signature associated with recvcount[i], recvtype at process j. This implies that the amount of data sent must be equal to the amount of data received, pairwise between every pair of processes. Distinct type maps between sender and receiver are still allowed.

The outcome is as if each process sent a message to every other process with,

```
\label{eq:mpi_send} \begin{split} \texttt{MPI\_Send}(\texttt{sendbuf} + \texttt{displs}[\texttt{i}] \cdot \texttt{extent}(\texttt{sendtype}), \texttt{sendcounts}[\texttt{i}], \texttt{sendtype}, \texttt{i}, ...), \\ \text{and received a message from every other process with a call to} \end{split}
```

```
MPI_Recv(recvbuf + displs[i] · extent(recvtype), recvcounts[i], recvtype, i, ...).
```

All arguments on all processes are significant. The argument comm must have identical values on all processes.

No "in place" option is supported.

If comm is an intercommunicator, then the outcome is as if each process in group A sends a message to each process in group B, and vice versa. The j-th send buffer of process i in group A should be consistent with the i-th receive buffer of process j in group B, and vice versa.

Rationale. The definitions of MPI\_ALLTOALL and MPI\_ALLTOALLV give as much flexibility as one would achieve by specifying n independent, point-to-point communications, with two exceptions: all messages use the same datatype, and messages are scattered from (or gathered to) sequential storage. (End of rationale.)

Advice to implementors. Although the discussion of collective communication in terms of point-to-point operation implies that each message is transferred directly from sender to receiver, implementations may use a tree communication pattern. Messages can be forwarded by intermediate nodes where they are split (for scatter) or concatenated (for gather), if this is more efficient. (End of advice to implementors.)

MPI\_ALLTOALLV adds flexibility to MPI\_ALLTOALL in that the location of data for the send is specified by sdispls and the location of the placement of the data on the receive side is specified by rdispls.

If comm is an intracommunicator, then the j-th block sent from process i is received by process j and is placed in the i-th block of recvbuf. These blocks need not all have the same size.

The type signature associated with sendcount[j], sendtype at process i must be equal to the type signature associated with recvcount[i], recvtype at process j. This implies that the amount of data sent must be equal to the amount of data received, pairwise between every pair of processes. Distinct type maps between sender and receiver are still allowed.

The outcome is as if each process sent a message to every other process with,

```
\label{eq:MPI_Send} \begin{split} \texttt{MPI\_Send}(\texttt{sendbuf} + \texttt{displs}[i] \cdot \texttt{extent}(\texttt{sendtype}), \texttt{sendcounts}[i], \texttt{sendtype}, i, ...), \\ \text{and received a message from every other process with a call to} \end{split}
```

All arguments on all processes are significant. The argument comm must have identical values on all processes.

No "in place" option is supported.

If comm is an intercommunicator, then the outcome is as if each process in group A sends a message to each process in group B, and vice versa. The j-th send buffer of process i in group A should be consistent with the i-th receive buffer of process j in group B, and vice versa.

Rationale. The definitions of MPI\_ALLTOALL and MPI\_ALLTOALLV give as much flexibility as one would achieve by specifying n independent, point-to-point communications, with two exceptions: all messages use the same datatype, and messages are scattered from (or gathered to) sequential storage. (End of rationale.)

Advice to implementors. Although the discussion of collective communication in terms of point-to-point operation implies that each message is transferred directly from sender to receiver, implementations may use a tree communication pattern. Messages can be forwarded by intermediate nodes where they are split (for scatter) or concatenated (for gather), if this is more efficient. (End of advice to implementors.)

1 2	MPI_ALLTo		sdispls, sendtypes, recvbuf, recvcounts, rdispls, recv-
3	IN	sendbuf	starting address of send buffer (choice)
5 6 7	IN	sendcounts	integer array equal to the group size specifying the number of elements to send to each processor (array of non-negative integers)
8 9 10 11	IN	sdispls	integer array (of length group size). Entry j specifies the displacement in bytes (relative to sendbuf) from which to take the outgoing data destined for process j (array of integers)
12 13 14 15	IN	sendtypes	array of data types (of length group size). Entry ${\tt j}$ specifies the type of data to send to process ${\tt j}$ (array of handles)
16	OUT	recvbuf	address of receive buffer (choice)
17 18 19	IN	recvcounts	integer array equal to the group size specifying the number of elements that can be received from each processor (array of non-negative integers)
20 21 22 23 24	IN	rdispls	integer array (of length group size). Entry i specifies the displacement in bytes (relative to recvbuf) at which to place the incoming data from process i (array of integers)
25 26 27	IN	recvtypes	array of data types (of length group size). Entry i specifies the type of data received from process i (array of handles)
28 29	IN	comm	communicator (handle)
30 31 32 33 34 35	MPI_ALLTO	MPI_Datatype sendtype int rdispls[], MPI_Datatype	<pre>int sendcounts[], int sdispls[], es[], void *recvbuf, int recvcounts[], atatype recvtypes[], MPI_Comm comm)  SDISPLS, SENDTYPES, RECVBUF, RECVCOUNTS, COMM, IERROR)</pre>
37 38		ER SENDCOUNTS(*), SDISPLS LS(*), RECVTYPES(*), COMM	S(*), SENDTYPES(*), RECVCOUNTS(*), 1, IERROR
39 40 41 42 43	void MPI:	<pre>const int sdispls[],</pre>	<pre>oid* sendbuf, const int sendcounts[],   const MPI::Datatype sendtypes[], void* ecvcounts[], const int rdispls[], const pes[]) const = 0</pre>
44 45 46 47 48	MPI_TYPE lows separa	E_CREATE_STRUCT, the most ate specification of count, disp	eral form of All-to-all. Like st general type constructor, MPI_ALLTOALLW al- lacement and datatype. In addition, to allow max- cks within the send and receive buffers is specified

IN	sendcounts sdispls sendtypes	the displacement in bytes (relative to sendbuf) which to take the outgoing data destined for projuments of integers) array of datatypes (of length group size). En specifies the type of data to send to process j (
IN OUT	sendtypes	array of data types (of length group size). En specifies the type of data to send to process ${\tt j}$ (
OUT		array of datatypes (of length group size). En specifies the type of data to send to process j (
		of handles)
IN	recvbuf	address of receive buffer (choice)
	recvcounts	integer array equal to the group size specifying number of elements that can be received from processor (array of non-negative integers)
IN	rdispls	integer array (of length group size). Entry i spetthe displacement in bytes (relative to recvbuf) at to place the incoming data from process i (arrantegers)
IN	recvtypes	array of datatypes (of length group size). En specifies the type of data received from process ray of handles)
IN	comm	communicator (handle)
int MPI_Al	MPI_Datatype sendtype	<pre>.nt sendcounts[], int sdispls[], es[], void *recvbuf, int recvcounts[], atatype recvtypes[], MPI_Comm comm)</pre>
<type></type>	RDISPLS, RECVTYPES, ( SENDBUF(*), RECVBUF(*)	S(*), SENDTYPES(*), RECVCOUNTS(*),
void MPI::	<pre>const int sdispls[],</pre>	<pre>rid* sendbuf, const int sendcounts[], const MPI::Datatype sendtypes[], void ecvcounts[], const int rdispls[], cons pes[]) const = 0</pre>

MPI\_ALLI OALLW is the most general form of All-to-all. Like MPI\_TYPE\_CREATE\_STRUCT, the most general type constructor, MPI\_ALLTOALLW allows separate specification of count, displacement and datatype. In addition, to allow maximum flexibility, the displacement of blocks within the send and receive buffers is specified in bytes.

If comm is an intracommunicator, then the j-th block sent from process i is received by process j and is placed in the i-th block of recvbuf. These blocks need not all have the same size.

159

21

The type signature associated with sendcounts[i], sendtypes[j] at process i must be equal to the type signature associated with recvcounts[i], recvtypes[i] at process j. This implies that the amount of data sent must be equal to the amount of data received, pairwise between every pair of processes. Distinct type maps between sender and receiver are still allowed.

The outcome is as if each process sent a message to every other process with

```
MPI_Send(sendbuf + sdispls[i], sendcounts[i], sendtypes[i], i, ...),
```

and received a message from every other process with a call to

```
MPI_Recv(recvbuf + rdispls[i], recvcounts[i], recvtypes[i], i, ...).
```

All arguments on all processes are significant. The argument comm must describe the same communicator on all processes.

No "in place" option is supported.

If comm is an intercommunicator, then the outcome is as if each process in group A sends a message to each process in group B, and vice versa. The j-th send buffer of process i in group A should be consistent with the i-th receive buffer of process j in group B, and vice versa.

Rationale. The MPI\_ALLTOALLW function generalizes several MPI functions by carefully selecting the input arguments. For example, by making all but one process have sendcounts[i] = 0, this achieves an MPI\_SCATTERW function. (End of rationale.)

# 5.9 Global Reduction Operations

The functions in this section perform a global reduce operation (such as sum, max, logical AND, etc.) across all members of a group. The reduction operation can be either one of a predefined list of operations, or a user-defined operation. The global reduction functions come in several flavors: a reduce that returns the result of the reduction to one member of a group, an all-reduce that returns this result to all members of a group, and two scan (parallel prefix) operations. In addition, a reduce-scatter operation combines the functionality of a reduce and of a scatter operation.

If comm is an intracommunicator, then the j-th block sent from process i is received by process j and is placed in the i-th block of recvbuf. These blocks need not all have the same size

The type signature associated with sendcounts[i], sendtypes[i] at process i must be equal to the type signature associated with recvcounts[i], recvtypes[i] at process j. This implies that the amount of data sent must be equal to the amount of data received, pairwise between every pair of processes. Distinct type maps between sender and receiver are still allowed.

The outcome is as if each process sent a message to every other process with

```
MPI_Send(sendbuf + sdispls[i], sendcounts[i], sendtypes[i], i, ...),
```

and received a message from every other process with a call to

```
MPI_Recv(recvbuf + rdispls[i], recvcounts[i], recvtypes[i], i, ...).
```

All arguments on all processes are significant. The argument comm must describe the same communicator on all processes.

No "in place" option is supported.

If comm is an intercommunicator, then the outcome is as if each process in group A sends a message to each process in group B, and vice versa. The j-th send buffer of process i in group A should be consistent with the i-th receive buffer of process j in group B, and vice versa.

Rationale. The MPI\_ALLTOALLW function generalizes several MPI functions by carefully selecting the input arguments. For example, by making all but one process have sendcounts[i] = 0, this achieves an MPI\_SCATTERW function. (End of rationale.)

# 5.9 Global Reduction Operations

The functions in this section perform a global reduce operation (such as sum, max, logical AND, etc.) across all members of a group. The reduction operation can be either one of a predefined list of operations, or a user-defined operation. The global reduction functions come in several flavors: a reduce that returns the result of the reduction to one member of a group, an all-reduce that returns this result to all members of a group, and two scan (parallel prefix) operations. In addition, a reduce-scatter operation combines the functionality of a reduce and of a scatter operation.

1

13

14 15

15 16 17

> 20 21

> > 24 25

> > > 27

29 30

33 34

38

43 44

46 47

48

29

34

39

44

```
5.9.1 Reduce
```

MPI\_REDUCE( sendbuf, recvbuf, count, datatype, op, root, comm) IN sendbuf address of send buffer (choice) OUT recvbuf address of receive buffer (choice, significant only at IN number of elements in send buffer (non-negative intecount 10 11 IN data type of elements of send buffer (handle) datatype 12 13 IN ор reduce operation (handle) 14 IN root rank of root process (integer) 15 IN communicator (handle) comm 17 int MPI Reduce(void\* sendbuf, void\* recybuf, int count, 18 MPI\_Datatype datatype, MPI\_Op op, int root, MPI\_Comm comm) 19 MPI REDUCE (SENDBUF, RECVBUF, COUNT, DATATYPE, OP, ROOT, COMM, IERROR) <type> SENDBUF(\*), RECVBUF(\*) 22 INTEGER COUNT, DATATYPE, OP, ROOT, COMM, IERROR 23 24 void MPI::Comm::Reduce(const void\* sendbuf, void\* recvbuf, int count, const MPI::Datatype& datatype, const MPI::Op& op, int root) 25 const = 026

If comm is an intracommunicator, MPI\_REDUCE combines the elements provided in the input buffer of each process in the group, using the operation op, and returns the combined value in the output buffer of the process with rank root. The input buffer is defined by the arguments sendbuf, count and datatype; the output buffer is defined by the arguments recybuf, count and datatype; both have the same number of elements, with the same type. The routine is called by all group members using the same arguments for count, datatype, op, root and comm. Thus, all processes provide input buffers and output buffers of the same length, with elements of the same type. Each process can provide one element, or a sequence of elements, in which case the combine operation is executed element-wise on each entry of the sequence. For example, if the operation is MPI\_MAX and the send buffer contains two elements that are floating point numbers (count = 2 and datatype = MPI\_FLOAT), then  $recvbuf(1) = global \max(sendbuf(1))$  and  $recvbuf(2) = global \max(sendbuf(2))$ .

Section 5.9.2, lists the set of predefined operations provided by MPI. That section also enumerates the datatypes each operation can be applied to. In addition, users may define their own operations that can be overloaded to operate on several datatypes, either basic or derived. This is further explained in Section 5.9.5.

The operation op is always assumed to be associative. All predefined operations are also assumed to be commutative. Users may define operations that are assumed to be associative, but not commutative. The "canonical" evaluation order of a reduction is determined by the ranks of the processes in the group. However, the implementation can take advantage of associativity, or associativity and commutativity in order to change the order of evaluation.

5.9.1 Reduce

160

22

23

24

25

```
MPI_REDUCE( sendbuf, recvbuf, count, datatype, op, root, comm)
            sendbuf
                                          address of send buffer (choice)
```

6	IIV	Selidbul	address of send buner (choice)
7	OUT	recvbuf	address of receive buffer (choice, significant only at root) $$
0	IN	count	number of elements in send buffer (non-negative integer) $$
2	IN	datatype	data type of elements of send buffer (handle)
3	IN	ор	reduce operation (handle)
4	IN	root	rank of root process (integer)
6	IN	comm	communicator (handle)

```
int MPI Reduce(void* sendbuf, void* recybuf, int count,
             MPI_Datatype datatype, MPI_Op op, int root, MPI_Comm comm)
```

```
MPI REDUCE(SENDBUF, RECVBUF, COUNT, DATATYPE, OP, ROOT, COMM, IERROR)
    <type> SENDBUF(*), RECVBUF(*)
   INTEGER COUNT, DATATYPE, OP, ROOT, COMM, IERROR
```

```
void MPI::Comm::Reduce(const void* sendbuf, void* recvbuf, int count,
             const MPI::Datatype& datatype.const MPI::Op& op. int root)
             const = 0
```

If comm is an intracommunicator, MPI\_REDUCE combines the elements provided in the input buffer of each process in the group, using the operation op, and returns the combined value in the output buffer of the process with rank root. The input buffer is defined by the arguments sendbuf, count and datatype; the output buffer is defined by the arguments recybuf, count and datatype; both have the same number of elements, with the same type. The routine is called by all group members using the same arguments for count, datatype, op, root and comm. Thus, all processes provide input buffers and output buffers of the same length, with elements of the same type. Each process can provide one element, or a sequence of elements, in which case the combine operation is executed element-wise on each entry of the sequence. For example, if the operation is MPI\_MAX and the send buffer contains two elements that are floating point numbers (count = 2 and datatype = MPI\_FLOAT), then  $recvbuf(1) = global \max(sendbuf(1))$  and  $recvbuf(2) = global \max(sendbuf(2))$ .

Section 5.9.2. lists the set of predefined operations provided by MPI. That section also enumerates the datatypes each operation can be applied to. In addition, users may define their own operations that can be overloaded to operate on several datatypes, either basic or derived. This is further explained in Section 5.9.5.

The operation op is always assumed to be associative. All predefined operations are also assumed to be commutative. Users may define operations that are assumed to be associative, but not commutative. The "canonical" evaluation order of a reduction is determined by the ranks of the processes in the group. However, the implementation can take advantage of associativity, or associativity and commutativity in order to change the order of evaluation.

This may change the result of the reduction for operations that are not strictly associative and commutative, such as floating point addition.

Advice to implementors. It is strongly recommended that MPI\_REDUCE be implemented so that the same result be obtained whenever the function is applied on the same arguments, appearing in the same order. Note that this may prevent optimizations that take advantage of the physical location of processors. (End of advice to implementors.)

161

3.4

40

The datatype argument of MPI\_REDUCE must be compatible with op. Predefined operators work only with the MPI types listed in Section 5.9.2 and Section 5.9.4. Furthermore, the datatype and op given for predefined operators must be the same on all processes.

Note that it is possible for users to supply different user-defined operations to MPI\_REDUCE in each process. MPI does not define which operations are used on which operands in this case. User-defined operators may operate on general, derived datatypes. In this case, each argument that the reduce operation is applied to is one element described by such a datatype, which may contain several basic values. This is further explained in Section 5.9.5.

Advice to users. Users should make no assumptions about how MPI\_REDUCE is implemented. Safest is to ensure that the same function is passed to MPI\_REDUCE by each process. (End of advice to users.)

Overlapping datatypes are permitted in "send" buffers. Overlapping datatypes in "receive" buffers are erroneous and may give unpredictable results.

The "in place" option for intracommunicators is specified by passing the value MPI\_IN\_PLACE to the argument sendbuf at the root. In such case, the input data is taken at the root from the receive buffer, where it will be replaced by the output data.

If comm is an intercommunicator, then the call involves all processes in the intercommunicator, but with one group (group A) defining the root process. All processes in the other group (group B) pass the same value in argument root, which is the rank of the root in group A. The root passes the value MPI\_ROOT in root. All other processes in group A pass the value MPI\_PROC\_NULL in root. Only send buffer arguments are significant in group B and only receive buffer arguments are significant at the root.

# 5.9.2 Predefined Reduction Operations

The following predefined operations are supplied for MPI\_REDUCE and related functions MPI\_ALLREDUCE, MPI\_REDUCE\_SCATTER, MPI\_SCAN, and MPI\_EXSCAN. These operations are invoked by placing the following in op.

Name	Meaning	4
Name	Weating	4
MPI_MAX	maximum	4
MPI_MIN	minimum	4
MPI_SUM	sum	4
MPI_PROD	product	4
MPI_LAND	logical and	4
MPI_BAND	bit-wise and	4

This may change the result of the reduction for operations that are not strictly associative and commutative, such as floating point addition.

Advice to implementors. It is strongly recommended that MPI\_REDUCE be implemented so that the same result be obtained whenever the function is applied on the same arguments, appearing in the same order. Note that this may prevent optimizations that take advantage of the physical location of processors. (End of advice to implementors.)

The datatype argument of MPI\_REDUCE must be compatible with op. Predefined operators work only with the MPI types listed in Section 5.9.2 and Section 5.9.4. Furthermore, the datatype and op given for predefined operators must be the same on all processes.

Note that it is possible for users to supply different user-defined operations to MPI\_REDUCE in each process. MPI does not define which operations are used on which operands in this case. User-defined operators may operate on general, derived datatypes. In this case, each argument that the reduce operation is applied to is one element described by such a datatype, which may contain several basic values. This is further explained in Section 5.9.5.

Advice to users. Users should make no assumptions about how MPI\_REDUCE is implemented. Safest is to ensure that the same function is passed to MPI\_REDUCE by each process. (End of advice to users.)

Overlapping datatypes are permitted in "send" buffers. Overlapping datatypes in "receive" buffers are erroneous and may give unpredictable results.

The "in place" option for intracommunicators is specified by passing the value MPI\_IN\_PLACE to the argument sendbuf at the root. In such case, the input data is taken at the root from the receive buffer, where it will be replaced by the output data.

If comm is an intercommunicator, then the call involves all processes in the intercommunicator, but with one group (group A) defining the root process. All processes in the other group (group B) pass the same value in argument root, which is the rank of the root in group A. The root passes the value MPI\_ROOT in root. All other processes in group A pass the value MPI\_PROC\_NULL in root. Only send buffer arguments are significant in group B and only receive buffer arguments are significant at the root.

# 5.9.2 Predefined Reduction Operations

The following predefined operations are supplied for MPI\_REDUCE and related functions MPI\_ALLREDUCE, MPI\_REDUCE\_SCATTER, MPI\_SCAN, and MPI\_EXSCAN. These operations are invoked by placing the following in op.

Name	Meaning
MPI_MAX	maximum
MPI_MIN	minimum
MPI_SUM	sum
MPI_PROD	product
MPI_LAND	logical and
MPI_BAND	bit-wise and

logical or

MPI LOR

```
MPI LOR
                                             logical or
       MPI BOR
                                             bit-wise or
                                             logical exclusive or (xor)
       MPI LXOR
                                             bit-wise exclusive or (xor)
       MPI BXOR
       MPI MAXLOC
                                             max value and location
       MPI MINLOC
                                             min value and location
         The two operations MPI MINLOC and MPI MAXLOC are discussed separately in Sec-
     tion 5.9.4. For the other predefined operations, we enumerate below the allowed combi-
     nations of op and datatype arguments. First, define groups of MPI basic datatypes in the
10
     following way.
11
12
13
                                             MPI_INT, MPI_LONG, MPI_SHORT,
       C integer:
14
                                             MPI UNSIGNED SHORT, MPI UNSIGNED.
15
                                             MPI_UNSIGNED_LONG,
16
                                             MPI_LONG_LONG_INT.
17
                                             MPI LONG LONG (as synonym).
18
                                             MPI UNSIGNED LONG LONG.
19
                                             MPI_SIGNED_CHAR, MPI_UNSIGNED_CHAR
                                             MPI INTEGER
20
       Fortran integer:
                                             MPI FLOAT, MPI DOUBLE, MPI REAL,
       Floating point:
21
                                             MPI DOUBLE PRECISION
22
                                             MPI_LONG_DOUBLE
23
                                             MPI LOGICAL
       Logical:
24
       Complex:
                                             MPI COMPLEX
25
                                             MPI_BYTE
       Byte:
26
27
         Now, the valid datatypes for each option is specified below.
28
29
30
       Op
                                             Allowed Types
31
32
       MPI MAX. MPI MIN
                                             C integer, Fortran integer, Floating point
33
       MPI_SUM, MPI_PROD
                                             C integer, Fortran integer, Floating point, Complex
       MPI LAND, MPI LOR, MPI LXOR
                                             C integer, Logical
34
35
       MPI_BAND, MPI_BOR, MPI_BXOR
                                             C integer, Fortran integer, Byte
36
         The following examples use intracommunicators.
37
     Example 5.15 A routine that computes the dot product of two vectors that are distributed
39
     across a group of processes and returns the answer at node zero.
40
41
     SUBROUTINE PAR BLAS1(m. a. b. c. comm)
42
     REAL a(m), b(m)
                             ! local slice of array
43
     REAL c
                             ! result (at node zero)
44
     REAL sum
45
     INTEGER m, comm, i, ierr
46
47
     ! local sum
     sum = 0.0
```

```
MPI_BOR
                                             bit-wise or
                                             logical exclusive or (xor)
      MPI LXOR
      MPI BXOR
                                             bit-wise exclusive or (xor)
      MPI MAXLOC
                                             max value and location
      MPI MINLOC
                                             min value and location
         The two operations MPI MINLOC and MPI MAXLOC are discussed separately in Sec-
     tion 5.9.4. For the other predefined operations, we enumerate below the allowed combi-
     nations of op and datatype arguments. First, define groups of MPI basic datatypes in the
     following way.
12
13
                                             MPI INT. MPI LONG. MPI SHORT.
       C integer:
14
                                             MPI UNSIGNED SHORT, MPI UNSIGNED.
15
                                             MPI_UNSIGNED_LONG,
16
                                             MPI_LONG_LONG_INT.
17
                                             MPI LONG LONG (as synonym).
18
                                             MPI UNSIGNED LONG LONG.
                                             MPI_SIGNED_CHAR, MPI_UNSIGNED_CHAR
                                             MPI INTEGER
20
       Fortran integer:
                                             MPI FLOAT, MPI DOUBLE, MPI REAL,
       Floating point:
21
                                             MPI DOUBLE PRECISION
22
                                             MPI_LONG_DOUBLE
23
                                             MPI LOGICAL
      Logical:
24
       Complex:
                                             MPI COMPLEX
25
                                             MPI_BYTE
       Byte:
26
         Now, the valid datatypes for each option is specified below.
29
30
       Op
                                             Allowed Types
31
32
      MPI MAX. MPI MIN
                                             C integer, Fortran integer, Floating point
33
      MPI_SUM, MPI_PROD
                                             C integer, Fortran integer, Floating point, Complex
      MPI LAND, MPI LOR, MPI LXOR
                                             C integer, Logical
34
35
       MPI_BAND, MPI_BOR, MPI_BXOR
                                             C integer, Fortran integer, Byte
36
         The following examples use intracommunicators.
     Example 5.15 A routine that computes the dot product of two vectors that are distributed
     across a group of processes and returns the answer at node zero.
41
     SUBROUTINE PAR BLAS1(m. a. b. c. comm)
     REAL a(m), b(m)
                             ! local slice of array
     REAL c
                             ! result (at node zero)
44
     REAL Sum
     INTEGER m, comm, i, ierr
     ! local sum
     sum = 0.0
```

32

```
DO i = 1, m
    sum = sum + a(i)*b(i)
END DO
! global sum
CALL MPI_REDUCE(sum, c, 1, MPI_REAL, MPI_SUM, 0, comm, ierr)
RETURN
```

163

11

12

15

45 46 47

**Example 5.16** A routine that computes the product of a vector and an array that are distributed across a group of processes and returns the answer at node zero.

```
SUBROUTINE PAR_BLAS2(m, n, a, b, c, comm)
REAL a(m), b(m,n) ! local slice of array
REAL c(n)
                     ! result
REAL sum(n)
INTEGER n, comm, i, j, ierr
! local sum
D0 j = 1, n
  sum(i) = 0.0
  D0 i = 1. m
    sum(j) = sum(j) + a(i)*b(i,j)
  END DO
END DO
! global sum
CALL MPI_REDUCE(sum, c, n, MPI_REAL, MPI_SUM, 0, comm, ierr)
! return result at node zero (and garbage at the other nodes)
RETURN
```

# 5.9.3 Signed Characters and Reductions

The types MPI\_SIGNED\_CHAR and MPI\_UNSIGNED\_CHAR can be used in reduction operations. MPI\_CHAR (which represents printable characters) cannot be used in reduction operations. In a heterogeneous environment, MPI\_CHAR and MPI\_WCHAR will be translated so as to preserve the printable character, whereas MPI\_SIGNED\_CHAR and MPI\_UNSIGNED\_CHAR will be translated so as to preserve the integer value.

Advice to users. The types MPI\_CHAR and MPI\_CHARACTER are intended for characters, and so will be translated to preserve the printable representation, rather than the integer value, if sent between machines with different character codes. The types MPI\_SIGNED\_CHAR and MPI\_UNSIGNED\_CHAR should be used in C if the integer value should be preserved. (End of advice to users.)

```
DO i = 1, m
    sum = sum + a(i)*b(i)
END DO

! global sum
CALL MPI_REDUCE(sum, c, 1, MPI_REAL, MPI_SUM, 0, comm, ierr)
RETURN
```

**Example 5.16** A routine that computes the product of a vector and an array that are distributed across a group of processes and returns the answer at node zero.

```
SUBROUTINE PAR_BLAS2(m, n, a, b, c, comm)
REAL a(m), b(m,n)
                     ! local slice of array
REAL c(n)
                     ! result
REAL sum(n)
INTEGER n, comm, i, j, ierr
! local sum
D0 j = 1, n
  sum(i) = 0.0
 D0 i = 1. m
   sum(j) = sum(j) + a(i)*b(i,j)
  END DO
END DO
! global sum
CALL MPI_REDUCE(sum, c, n, MPI_REAL, MPI_SUM, 0, comm, ierr)
! return result at node zero (and garbage at the other nodes)
RETURN
```

# 5.9.3 Signed Characters and Reductions

The types MPI\_SIGNED\_CHAR and MPI\_UNSIGNED\_CHAR can be used in reduction operations. MPI\_CHAR (which represents printable characters) cannot be used in reduction operations. In a heterogeneous environment, MPI\_CHAR and MPI\_WCHAR will be translated so as to preserve the printable character, whereas MPI\_SIGNED\_CHAR and MPI\_UNSIGNED\_CHAR will be translated so as to preserve the integer value.

Advice to users. The types MPI\_CHAR and MPI\_CHARACTER are intended for characters, and so will be translated to preserve the printable representation, rather than the integer value, if sent between machines with different character codes. The types MPI\_SIGNED\_CHAR and MPI\_UNSIGNED\_CHAR should be used in C if the integer value should be preserved. (End of advice to users.)

The operator MPI\_MINLOC is used to compute a global minimum and also an index attached to the minimum value. MPI\_MAXLOC similarly computes a global maximum and index. One application of these is to compute a global minimum (maximum) and the rank of the process containing this value.

The operation that defines MPI\_MAXLOC is:

$$\left(\begin{array}{c} u\\i\end{array}\right)\circ\left(\begin{array}{c} v\\j\end{array}\right)=\left(\begin{array}{c} w\\k\end{array}\right)$$

where

$$w = \max(u, v)$$

and

$$k = \begin{cases} i & \text{if } u > v \\ \min(i, j) & \text{if } u = v \\ j & \text{if } u < v \end{cases}$$

MPI MINLOC is defined similarly:

$$\left(\begin{array}{c} u\\i\end{array}\right)\circ\left(\begin{array}{c} v\\j\end{array}\right)=\left(\begin{array}{c} w\\k\end{array}\right)$$

where

$$w = \min(u, v)$$

and

$$k = \begin{cases} i & \text{if } u < v \\ \min(i, j) & \text{if } u = v \\ j & \text{if } u > v \end{cases}$$

Both operations are associative and commutative. Note that if MPl\_MAXLOC is applied to reduce a sequence of pairs  $(u_0,0),(u_1,1),\ldots,(u_{n-1},n-1)$ , then the value returned is (u,r), where  $u=\max_i u_i$  and r is the index of the first global maximum in the sequence. Thus, if each process supplies a value and its rank within the group, then a reduce operation with  $\mathsf{op}=\mathsf{MPl\_MAXLOC}$  will return the maximum value and the rank of the first process with that value. Similarly, MPl\_MINLOC can be used to return a minimum and its index. More generally, MPl\_MINLOC computes a lexicographic minimum, where elements are ordered according to the first component of each pair, and ties are resolved according to the second component.

The reduce operation is defined to operate on arguments that consist of a pair: value and index. For both Fortran and C, types are provided to describe the pair. The potentially mixed-type nature of such arguments is a problem in Fortran. The problem is circumvented, for Fortran, by having the MPI-provided type consist of a pair of the same type as value, and coercing the index to this type also. In C, the MPI-provided pair type has distinct types and the index is an int.

In order to use MPI\_MINLOC and MPI\_MAXLOC in a reduce operation, one must provide a datatype argument that represents a pair (value and index). MPI provides nine such

# 5.9.4 MINLOC and MAXLOC

The operator MPI\_MINLOC is used to compute a global minimum and also an index attached to the minimum value. MPI\_MAXLOC similarly computes a global maximum and index. One application of these is to compute a global minimum (maximum) and the rank of the process containing this value.

The operation that defines MPI\_MAXLOC is:

$$\left(\begin{array}{c} u\\i\end{array}\right)\circ\left(\begin{array}{c} v\\j\end{array}\right)=\left(\begin{array}{c} w\\k\end{array}\right)$$

where

$$w = \max(u, v)$$

and

$$k = \begin{cases} i & \text{if } u > v \\ \min(i, j) & \text{if } u = v \\ j & \text{if } u < v \end{cases}$$

MPI\_MINLOC is defined similarly:

$$\left(\begin{array}{c} u\\i\end{array}\right)\circ\left(\begin{array}{c} v\\j\end{array}\right)=\left(\begin{array}{c} w\\k\end{array}\right)$$

where

$$w = \min(u, v)$$

and

$$k = \begin{cases} i & \text{if } u < v \\ \min(i, j) & \text{if } u = v \\ j & \text{if } u > v \end{cases}$$

Both operations are associative and commutative. Note that if MPI\_MAXLOC is applied to reduce a sequence of pairs  $(u_0,0),(u_1,1),\ldots,(u_{n-1},n-1)$ , then the value returned is (u,r), where  $u=\max_i u_i$  and r is the index of the first global maximum in the sequence. Thus, if each process supplies a value and its rank within the group, then a reduce operation with  $\mathsf{op}=\mathsf{MPI\_MAXLOC}$  will return the maximum value and the rank of the first process with that value. Similarly, MPI\_MINLOC can be used to return a minimum and its index. More generally, MPI\_MINLOC computes a lexicographic minimum, where elements are ordered according to the first component of each pair, and ties are resolved according to the second component.

The reduce operation is defined to operate on arguments that consist of a pair: value and index. For both Fortran and C, types are provided to describe the pair. The potentially mixed-type nature of such arguments is a problem in Fortran. The problem is circumvented, for Fortran, by having the MPI-provided type consist of a pair of the same type as value, and coercing the index to this type also. In C, the MPI-provided pair type has distinct types and the index is an int.

In order to use MPI\_MINLOC and MPI\_MAXLOC in a reduce operation, one must provide a datatype argument that represents a pair (value and index). MPI provides nine such

27

predefined datatypes. The operations MPI\_MAXLOC and MPI\_MINLOC can be used with each of the following datatypes.

Fortran:
Name Description
MPI\_2REAL pair of REALs
MPI\_2DOUBLE\_PRECISION pair of DOUBLE PRECISION variables
MPI\_2INTEGER pair of INTEGERS

165

11

12

13

14

15

16

21

27

33

3.4

C:

Name

Description

MPI\_FLOAT\_INT

float and int

MPI\_DOUBLE\_INT

double and int

MPI\_LONG\_INT

long and int

MPI\_2INT

MPI\_SHORT\_INT

MPI\_SHORT\_INT

MPI\_LONG\_DOUBLE\_INT

long double and int

MPI\_LONG\_DOUBLE\_INT

The datatype MPI\_2REAL is as if defined by the following (see Section 4.1).

```
MPI_TYPE_CONTIGUOUS(2, MPI_REAL, MPI_2REAL)
```

Similar statements apply for MPI\_2INTEGER, MPI\_2DOUBLE\_PRECISION, and MPI\_2INT. The datatype MPI\_FLOAT\_INT is as if defined by the following sequence of instructions.

```
type[0] = MPI_FLOAT
type[1] = MPI_INT
disp[0] = 0
disp[1] = sizeof(float)
block[0] = 1
block[1] = 1
MPI_TYPE_STRUCT(2, block, disp, type, MPI_FLOAT_INT)
```

Similar statements apply for MPI\_LONG\_INT and MPI\_DOUBLE\_INT.

The following examples use intracommunicators.

**Example 5.17** Each process has an array of 30 doubles, in C. For each of the 30 locations, compute the value and rank of the process containing the largest value.

```
...
/* each process has an array of 30 double: ain[30]
*/
double ain[30], aout[30];
int ind[30];
struct {
    double val;
    int rank;
} in[30], out[30];
int i, myrank, root;
39
40
41
42
42
43
43
44
45
46
47
48
48
```

predefined datatypes. The operations MPI\_MAXLOC and MPI\_MINLOC can be used with each of the following datatypes.

MPI\_2DOUBLE\_PRECISION pair of DOUBLE PRECISION variables
MPI\_2INTEGER pair of INTEGERS

C:
Name Description
MPI\_FLOAT\_INT float and int
MPI\_DOUBLE\_INT double and int

long and int

short and int

long double and int

pair of int

Description

pair of REALs

The datatype MPI\_2REAL is as if defined by the following (see Section 4.1).

```
MPI_TYPE_CONTIGUOUS(2, MPI_REAL, MPI_2REAL)
```

Fortran:

MPI\_2REAL

MPI\_LONG\_INT

MPI SHORT INT

MPI\_LONG\_DOUBLE\_INT

MPI\_2INT

Name

Similar statements apply for MPI\_2INTEGER, MPI\_2DOUBLE\_PRECISION, and MPI\_2INT. The datatype MPI\_FLOAT\_INT is as if defined by the following sequence of instructions.

```
type[0] = MPI_FLOAT
type[1] = MPI_INT
disp[0] = 0
disp[1] = sizeof(float)
block[0] = 1
block[1] = 1
MPI_TYPE_STRUCT(2, block, disp, type, MPI_FLOAT_INT)
```

Similar statements apply for MPI\_LONG\_INT and MPI\_DOUBLE\_INT.

The following examples use intracommunicators.

**Example 5.17** Each process has an array of 30 doubles, in C. For each of the 30 locations, compute the value and rank of the process containing the largest value.

```
/* each process has an array of 30 double: ain[30]
*/
double ain[30], aout[30];
int ind[30];
struct {
    double val;
    int rank;
} in[30], out[30];
int i, myrank, root;
```

```
MPI_Comm_rank(comm, &myrank);
3
         for (i=0; i<30; ++i) {
             in[i].val = ain[i]:
             in[i].rank = myrank;
6
         }
         MPI_Reduce( in, out, 30, MPI_DOUBLE_INT, MPI_MAXLOC, root, comm );
         /* At this point, the answer resides on process root
          */
10
         if (mvrank == root) {
11
             /* read ranks out
12
13
             for (i=0: i<30: ++i) {
14
                 aout[i] = out[i].val:
15
                 ind[i] = out[i].rank;
16
            }
17
         }
18
     Example 5.18 Same example, in Fortran.
20
21
22
         ! each process has an array of 30 double: ain(30)
23
24
         DOUBLE PRECISION ain(30), aout(30)
25
         INTEGER ind(30)
26
         DOUBLE PRECISION in(2,30), out(2,30)
27
         INTEGER i, myrank, root, ierr
28
29
         CALL MPI_COMM_RANK(comm, myrank, ierr)
30
         DO I=1, 30
             in(1,i) = ain(i)
32
             in(2,i) = myrank
                                ! myrank is coerced to a double
33
         END DO
34
35
         CALL MPI_REDUCE( in, out, 30, MPI_2DOUBLE_PRECISION, MPI_MAXLOC, root,
36
                                                                      comm, ierr )
37
         ! At this point, the answer resides on process root
38
39
         IF (myrank .EQ. root) THEN
40
             ! read ranks out
41
             DO I= 1. 30
42
                 aout(i) = out(1,i)
                 ind(i) = out(2,i) ! rank is coerced back to an integer
44
             END DO
45
         END IF
46
```

**Example 5.19** Each process has a non-empty array of values. Find the minimum global value, the rank of the process that holds it and its index on this process.

```
MPI_Comm_rank(comm, &myrank);
        for (i=0; i<30; ++i) {
            in[i].val = ain[i]:
            in[i].rank = mvrank:
        MPI_Reduce( in, out, 30, MPI_DOUBLE_INT, MPI_MAXLOC, root, comm );
        /* At this point, the answer resides on process root
         */
        if (mvrank == root) {
            /* read ranks out
            for (i=0: i<30: ++i) {
                aout[i] = out[i].val:
15
                ind[i] = out[i].rank;
16
17
        }
    Example 5.18 Same example, in Fortran.
21
22
        ! each process has an array of 30 double: ain(30)
23
24
        DOUBLE PRECISION ain(30), aout(30)
        INTEGER ind(30)
        DOUBLE PRECISION in(2,30), out(2,30)
        INTEGER i, myrank, root, ierr
        CALL MPI_COMM_RANK(comm, myrank, ierr)
        DO I=1, 30
            in(1,i) = ain(i)
32
            in(2,i) = myrank ! myrank is coerced to a double
33
        END DO
34
35
        CALL MPI_REDUCE( in, out, 30, MPI_2DOUBLE_PRECISION, MPI_MAXLOC, root,
                                                                    comm, ierr )
        ! At this point, the answer resides on process root
        IF (myrank .EQ. root) THEN
            ! read ranks out
            DO I= 1. 30
                aout(i) = out(1,i)
                ind(i) = out(2,i) ! rank is coerced back to an integer
44
            END DO
        END IF
```

166

**Example 5.19** Each process has a non-empty array of values. Find the minimum global value, the rank of the process that holds it and its index on this process.

#define LEN

13

22

33

34

42

```
#define LEN 1000
float val[LEN]:
                       /* local array of values */
int count:
                       /* local number of values */
int myrank, minrank, minindex;
float minval:
struct {
    float value;
    int index:
} in. out:
    /* local minloc */
in.value = val[0];
in.index = 0;
for (i=1; i < count; i++)
    if (in.value > val[i]) {
        in.value = val[i];
        in.index = i;
    /* global minloc */
MPI_Comm_rank(comm, &myrank);
in.index = myrank*LEN + in.index;
MPI_Reduce( in, out, 1, MPI_FLOAT_INT, MPI_MINLOC, root, comm );
    /* At this point, the answer resides on process root
if (myrank == root) {
    /* read answer out
    minval = out.value;
    minrank = out.index / LEN;
    minindex = out.index % LEN;
```

167

11

12

14

15

16

33

34

40

41

42

43 44

47

Rationale. The definition of MPI\_MINLOC and MPI\_MAXLOC given here has the advantage that it does not require any special-case handling of these two operations: they are handled like any other reduce operation. A programmer can provide his or her own definition of MPI\_MAXLOC and MPI\_MINLOC, if so desired. The disadvantage is that values and indices have to be first interleaved, and that indices and values have to be coerced to the same type, in Fortran. (End of rationale.)

```
float val[LEN];
                       /* local array of values */
int count:
                       /* local number of values */
int myrank, minrank, minindex;
float minval:
struct {
    float value;
    int index;
} in. out:
    /* local minloc */
in.value = val[0];
in.index = 0;
for (i=1: i < count: i++)
    if (in.value > val[i]) {
       in.value = val[i];
        in.index = i;
   }
    /* global minloc */
MPI_Comm_rank(comm, &myrank);
in.index = myrank*LEN + in.index;
MPI_Reduce( in, out, 1, MPI_FLOAT_INT, MPI_MINLOC, root, comm );
    /* At this point, the answer resides on process root
if (myrank == root) {
    /* read answer out
    minval = out.value;
    minrank = out.index / LEN;
    minindex = out.index % LEN;
```

Rationale. The definition of MPI\_MINLOC and MPI\_MAXLOC given here has the advantage that it does not require any special-case handling of these two operations: they are handled like any other reduce operation. A programmer can provide his or her own definition of MPI\_MAXLOC and MPI\_MINLOC, if so desired. The disadvantage is that values and indices have to be first interleaved, and that indices and values have to be coerced to the same type, in Fortran. (End of rationale.)

20

22

23

24

25

26

27

28

29

30

31

32

33

34

35

36

39

42

44

12

13

15

17

24

31

34

35

36

```
5.9.5 User-Defined Reduction Operations
```

```
MPI_OP_CREATE(function, commute, op)
      IN
               function
                                          user defined function (function)
      IN
               commute
                                          true if commutative: false otherwise.
      OUT
                                          operation (handle)
    int MPI Op create(MPI User function *function. int commute. MPI Op *op)
12
    MPI OP CREATE (FUNCTION, COMMUTE, OP, IERROR)
13
         EXTERNAL FUNCTION
14
         LOGICAL COMMUTE
15
         INTEGER OP, IERROR
16
     void MPI::Op::Init(MPI::User_function* function, bool commute)
17
```

MPI\_OP\_CREATE binds a user-defined global operation to an op handle that can subsequently be used in MPI\_REDUCE, MPI\_ALLREDUCE, MPI\_REDUCE\_SCATTER, MPI\_SCAN, and MPI\_EXSCAN. The user-defined operation is assumed to be associative. If commute = true, then the operation should be both commutative and associative. If commute = false, then the order of operands is fixed and is defined to be in ascending, process rank order, beginning with process zero. The order of evaluation can be changed, talking advantage of the associativity of the operation. If commute = true then the order of evaluation can be changed, taking advantage of commutativity and associativity.

function is the user-defined function, which must have the following four arguments: invec, inoutvec, len and datatype.

The ISO C prototype for the function is the following.

typedef void MPI\_User\_function(void \*invec, void \*inoutvec, int \*len,

MPI\_Datatype \*datatype);

The Fortran declaration of the user-defined function appears below. SUBROUTINE USER\_FUNCTION(INVEC, INOUTVEC, LEN, TYPE)

<type> INVEC(LEN), INOUTVEC(LEN)

INTEGER LEN, TYPE

The C++ declaration of the user-defined function appears below.

The datatype argument is a handle to the data type that was passed into the call to MPI\_REDUCE. The user reduce function should be written such that the following holds: Let u[0], ... , u[len-1] be the len elements in the communication buffer described by the arguments invec, len and datatype when the function is invoked; let v[0], ... , v[len-1] be len elements in the communication buffer described by the arguments inoutvec, len and datatype when the function is invoked; let w[0], ... , w[len-1] be len elements in the communication buffer described by the arguments inoutvec, len and datatype when the function returns; then w[i] = u[i] \circ v[i], for i=0 , ... , len-1, where  $\circ$  is the reduce operation that the function computes.

```
5.9.5 User-Defined Reduction Operations
```

```
MPI_OP_CREATE(function, commute, op)
```

IN function user defined function (function)

IN commute true if commutative; false otherwise.

OUT op operation (handle)

int MPI\_Op\_create(MPI\_User\_function \*function, int commute, MPI\_Op \*op)

CHAPTER 5. COLLECTIVE COMMUNICATION

MPI\_OP\_CREATE( FUNCTION, COMMUTE, OP, IERROR)

EXTERNAL FUNCTION LOGICAL COMMUTE

INTEGER OP, IERROR

void MPI::Op::Init(MPI::User\_function\* function, bool commute)

MPI\_OP\_CREATE binds a user-defined global operation to an op handle that can subsequently be used in MPI\_REDUCE, MPI\_ALLREDUCE, MPI\_REDUCE\_SCATTER, MPI\_SCAN, and MPI\_EXSCAN. The user-defined operation is assumed to be associative. If commute = true, then the operation should be both commutative and associative. If commute = false, then the order of operands is fixed and is defined to be in ascending, process rank order, beginning with process zero. The order of evaluation can be changed, talking advantage of the associativity of the operation. If commute = true then the order

function is the user-defined function, which must have the following four arguments: invec, inoutvec, len and datatype.

The ISO C prototype for the function is the following.

of evaluation can be changed, taking advantage of commutativity and associativity.

The Fortran declaration of the user-defined function appears below.

SUBROUTINE USER\_FUNCTION(INVEC, INOUTVEC, LEN, TYPE)

<type> INVEC(LEN), INOUTVEC(LEN)

INTEGER LEN, TYPE

The C++ declaration of the user-defined function appears below.

The datatype argument is a handle to the data type that was passed into the call to MPI\_REDUCE. The user reduce function should be written such that the following holds: Let u[0], ... , u[len-1] be the len elements in the communication buffer described by the arguments invec, len and datatype when the function is invoked; let v[0], ... , v[len-1] be len elements in the communication buffer described by the arguments inoutvec, len and datatype when the function is invoked; let w[0], ... , w[len-1] be len elements in the communication buffer described by the arguments inoutvec, len and datatype when the function returns; then w[i] = u[i] \circ v[i], for i=0 , ... , len-1, where  $\circ$  is the reduce operation that the function computes.

Informally, we can think of invec and inoutvec as arrays of len elements that function is combining. The result of the reduction over-writes values in inoutvec, hence the name. Each invocation of the function results in the pointwise evaluation of the reduce operator on len elements: I.e, the function returns in inoutvec[i] the value invec[i]  $\circ$  inoutvec[i], for  $i = 0, \ldots, count - 1$ , where  $\circ$  is the combining operation computed by the function.

169

11

12

14

17

34

Rationale. The len argument allows MPI\_REDUCE to avoid calling the function for each element in the input buffer. Rather, the system can choose to apply the function to chunks of input. In C, it is passed in as a reference for reasons of compatibility with Fortran.

By internally comparing the value of the datatype argument to known, global handles, it is possible to overload the use of a single user-defined function for several, different data types. (End of rationale.)

General datatypes may be passed to the user function. However, use of datatypes that are not contiguous is likely to lead to inefficiencies.

No MPI communication function may be called inside the user function. MPI\_ABORT may be called inside the function in case of an error.

Advice to users. Suppose one defines a library of user-defined reduce functions that are overloaded: the datatype argument is used to select the right execution path at each invocation, according to the types of the operands. The user-defined reduce function cannot "decode" the datatype argument that it is passed, and cannot identify, by itself, the correspondence between the datatype handles and the datatype they represent. This correspondence was established when the datatypes were created. Before the library is used, a library initialization preamble must be executed. This preamble code will define the datatypes that are used by the library, and store handles to these datatypes in global, static variables that are shared by the user code and the library code.

The Fortran version of MPI\_REDUCE will invoke a user-defined reduce function using the Fortran calling conventions and will pass a Fortran-type datatype argument; the C version will use C calling convention and the C representation of a datatype handle. Users who plan to mix languages should define their reduction functions accordingly. (End of advice to users.)

Advice to implementors. We outline below a naive and inefficient implementation of MPI\_REDUCE not supporting the "in place" option.

```
MPI_Comm_size(comm, &groupsize);
MPI_Comm_rank(comm, &rank);
if (rank > 0) {
    MPI_Recv(tempbuf, count, datatype, rank-1,...);
    User_reduce(tempbuf, sendbuf, count, datatype);
}
if (rank < groupsize-1) {
    MPI_Send(sendbuf, count, datatype, rank+1, ...);
}
/* answer now resides in process groupsize-1 ... now send to root 48</pre>
```

Informally, we can think of invec and inoutvec as arrays of len elements that function is combining. The result of the reduction over-writes values in inoutvec, hence the name. Each invocation of the function results in the pointwise evaluation of the reduce operator on len elements: I.e, the function returns in inoutvec[i] the value invec[i]  $\circ$  inoutvec[i], for  $i = 0, \ldots, count - 1$ , where  $\circ$  is the combining operation computed by the function.

Rationale. The len argument allows MPI\_REDUCE to avoid calling the function for each element in the input buffer. Rather, the system can choose to apply the function to chunks of input. In C, it is passed in as a reference for reasons of compatibility with Fortran.

By internally comparing the value of the datatype argument to known, global handles, it is possible to overload the use of a single user-defined function for several, different data types. (End of rationale.)

General datatypes may be passed to the user function. However, use of datatypes that are not contiguous is likely to lead to inefficiencies.

No MPI communication function may be called inside the user function. MPI\_ABORT may be called inside the function in case of an error.

Advice to users. Suppose one defines a library of user-defined reduce functions that are overloaded: the datatype argument is used to select the right execution path at each invocation, according to the types of the operands. The user-defined reduce function cannot "decode" the datatype argument that it is passed, and cannot identify, by itself, the correspondence between the datatype handles and the datatype they represent. This correspondence was established when the datatypes were created. Before the library is used, a library initialization preamble must be executed. This preamble code will define the datatypes that are used by the library, and store handles to these datatypes in global, static variables that are shared by the user code and the library code.

The Fortran version of MPI\_REDUCE will invoke a user-defined reduce function using the Fortran calling conventions and will pass a Fortran-type datatype argument; the C version will use C calling convention and the C representation of a datatype handle. Users who plan to mix languages should define their reduction functions accordingly. (End of advice to users.)

Advice to implementors. We outline below a naive and inefficient implementation of MPI REDUCE not supporting the "in place" option.

```
MPI_Comm_size(comm, &groupsize);
MPI_Comm_rank(comm, &rank);
if (rank > 0) {
    MPI_Recv(tempbuf, count, datatype, rank-1,...);
    User_reduce(tempbuf, sendbuf, count, datatype);
}
if (rank < groupsize-1) {
    MPI_Send(sendbuf, count, datatype, rank+1, ...);
}
/* answer now resides in process groupsize-1 ... now send to root 48</pre>
```

12

13

14

15

16

17

18

19

20

21

22

23

24

25

36

39

41

42

```
*/
if (rank == root) {
    MPI_Irecv(recvbuf, count, datatype, groupsize-1,..., &req);
}
if (rank == groupsize-1) {
    MPI Send(sendbuf, count, datatype, root, ...):
if (rank == root) {
    MPI Wait(&reg. &status):
```

The reduction computation proceeds, sequentially, from process 0 to process groupsize-1. This order is chosen so as to respect the order of a possibly noncommutative operator defined by the function User\_reduce(). A more efficient implementation is achieved by taking advantage of associativity and using a logarithmic tree reduction. Commutativity can be used to advantage, for those cases in which the commute argument to MPI OP CREATE is true. Also, the amount of temporary buffer required can be reduced, and communication can be pipelined with computation, by transferring and reducing the elements in chunks of size len <count.

The predefined reduce operations can be implemented as a library of user-defined operations. However, better performance might be achieved if MPI REDUCE handles these functions as a special case. (End of advice to implementors.)

```
MPI_OP_FREE( op)
27
      INOUT op
                                          operation (handle)
29
     int MPI_op_free( MPI_Op *op)
     MPI_OP_FREE( OP, IERROR)
32
         INTEGER OP, IERROR
33
     void MPI::Op::Free()
34
35
```

Marks a user-defined reduction operation for deallocation and sets op to MPI\_OP\_NULL.

# Example of User-defined Reduce

It is time for an example of user-defined reduction. The example in this section uses an intracommunicator.

**Example 5.20** Compute the product of an array of complex numbers, in C.

```
typedef struct {
44
        double real.imag:
    } Complex;
```

```
/* the user-defined function
```

```
*/
if (rank == root) {
   MPI_Irecv(recvbuf, count, datatype, groupsize-1,..., &req);
if (rank == groupsize-1) {
    MPI Send(sendbuf, count, datatype, root, ...):
if (rank == root) {
    MPI Wait(&reg. &status):
```

The reduction computation proceeds, sequentially, from process 0 to process groupsize-1. This order is chosen so as to respect the order of a possibly noncommutative operator defined by the function User\_reduce(). A more efficient implementation is achieved by taking advantage of associativity and using a logarithmic tree reduction. Commutativity can be used to advantage, for those cases in which the commute argument to MPI OP CREATE is true. Also, the amount of temporary buffer required can be reduced, and communication can be pipelined with computation, by transferring and reducing the elements in chunks of size len <count.

The predefined reduce operations can be implemented as a library of user-defined operations. However, better performance might be achieved if MPI REDUCE handles these functions as a special case. (End of advice to implementors.)

```
MPI_OP_FREE( op)
 INOUT op
                                   operation (handle)
int MPI_op_free( MPI_Op *op)
MPI_OP_FREE( OP, IERROR)
   INTEGER OP, IERROR
void MPI::Op::Free()
```

Marks a user-defined reduction operation for deallocation and sets op to MPI\_OP\_NULL.

# Example of User-defined Reduce

It is time for an example of user-defined reduction. The example in this section uses an intracommunicator.

**Example 5.20** Compute the product of an array of complex numbers, in C.

```
typedef struct {
   double real.imag:
} Complex;
/* the user-defined function
```

170

11

12

13

14

15

16

17

22

23

24

13

14

15

22

23

32

33

41

42

```
*/
void myProd( Complex *in, Complex *inout, int *len, MPI_Datatype *dptr )
   int i:
   Complex c;
   for (i=0; i< *len; ++i) {
        c.real = inout->real*in->real -
                   inout->imag*in->imag;
        c.imag = inout->real*in->imag +
                   inout->imag*in->real;
        *inout = c:
        in++: inout++:
/* and. to call it...
*/
. . .
   /* each process has an array of 100 Complexes
   Complex a[100], answer[100];
   MPI_Op myOp;
   MPI_Datatype ctype;
   /* explain to MPI how type Complex is defined
   MPI_Type_contiguous( 2, MPI_DOUBLE, &ctype );
   MPI_Type_commit( &ctype );
   /* create the complex-product user-op
   MPI_Op_create( myProd, True, &myOp );
   MPI_Reduce( a, answer, 100, ctype, myOp, root, comm );
   /* At this point, the answer, which consists of 100 Complexes,
    * resides on process root
     */
```

171

11

12

13

14

15

16 17

20 21

22

23

33

3.4

40 41

42

47

# 5.9.6 All-Reduce

MPI includes a variant of the reduce operations where the result is returned to all processes in a group. MPI requires that all processes from the same group participating in these operations receive identical results.

```
void myProd( Complex *in, Complex *inout, int *len, MPI_Datatype *dptr )
    int i;
    Complex c;
    for (i=0; i< *len; ++i) {
        c.real = inout->real*in->real -
                   inout->imag*in->imag;
        c.imag = inout->real*in->imag +
                   inout->imag*in->real;
        *inout = c:
        in++: inout++:
   }
}
/* and, to call it...
*/
. . .
    /* each process has an array of 100 Complexes
    Complex a[100], answer[100];
    MPI_Op myOp;
    MPI_Datatype ctype;
    /* explain to MPI how type Complex is defined
    MPI_Type_contiguous( 2, MPI_DOUBLE, &ctype );
    MPI_Type_commit( &ctype );
    /* create the complex-product user-op
    MPI_Op_create( myProd, True, &myOp );
    MPI_Reduce( a, answer, 100, ctype, myOp, root, comm );
    /* At this point, the answer, which consists of 100 Complexes,
     * resides on process root
     */
```

# 5.9.6 All-Reduce

MPI includes a variant of the reduce operations where the result is returned to all processes in a group. MPI requires that all processes from the same group participating in these operations receive identical results.

21

24

25

26 27

28

29

34

39

40

41

42

44 45

46

47

```
MPI_ALLREDUCE( sendbuf, recvbuf, count, datatype, op, comm)
       IN
                sendbuf
                                            starting address of send buffer (choice)
       OUT
                recvbuf
                                            starting address of receive buffer (choice)
       IN
                                            number of elements in send buffer (non-negative inte-
                count
       IN
                                            data type of elements of send buffer (handle)
                datatype
       IN
                                            operation (handle)
10
       IN
                comm
                                            communicator (handle)
11
12
     int MPI_Allreduce(void* sendbuf, void* recvbuf, int count,
13
                    MPI_Datatype datatype, MPI_Op op, MPI_Comm comm)
14
     MPI ALLREDUCE(SENDBUF, RECVBUF, COUNT, DATATYPE, OP, COMM, IERROR)
15
         <type> SENDBUF(*), RECVBUF(*)
16
         INTEGER COUNT, DATATYPE, OP, COMM, IERROR
17
     void MPI::Comm::Allreduce(const void* sendbuf, void* recybuf, int count,
19
                    const MPI::Datatype& datatype. const MPI::Op& op) const = 0
20
         If comm is an intracommunicator, MPI_ALLREDUCE behaves the same as
     MPI REDUCE except that the result appears in the receive buffer of all the group members.
22
23
```

Advice to implementors. The all-reduce operations can be implemented as a reduce, followed by a broadcast. However, a direct implementation can lead to better performance. (End of advice to implementors.)

The "in place" option for intracommunicators is specified by passing the value MPI IN PLACE to the argument sendbuf at all processes. In this case, the input data is taken at each process from the receive buffer, where it will be replaced by the output data.

If comm is an intercommunicator, then the result of the reduction of the data provided by processes in group A is stored at each process in group B, and vice versa. Both groups should provide count and datatype arguments that specify the same type signature.

The following example uses an intracommunicator.

**Example 5.21** A routine that computes the product of a vector and an array that are distributed across a group of processes and returns the answer at all nodes (see also Example 5.16).

```
SUBROUTINE PAR_BLAS2(m, n, a, b, c, comm)
REAL a(m), b(m,n)
                   ! local slice of array
REAL c(n)
                    ! result
REAL sum(n)
INTEGER n, comm, i, j, ierr
! local sum
DO i= 1. n
  sum(j) = 0.0
  D0 i = 1, m
```

```
MPI_ALLREDUCE( sendbuf, recvbuf, count, datatype, op, comm)
       IN
                sendbuf
                                            starting address of send buffer (choice)
       OUT
                recvbuf
                                            starting address of receive buffer (choice)
                                            number of elements in send buffer (non-negative inte-
                count
       INI
                datatype
                                            data type of elements of send buffer (handle)
       IN
                                            operation (handle)
10
                comm
                                            communicator (handle)
11
12
     int MPI_Allreduce(void* sendbuf, void* recvbuf, int count,
13
                    MPI_Datatype datatype, MPI_Op op, MPI_Comm comm)
     MPI ALLREDUCE(SENDBUF, RECVBUF, COUNT, DATATYPE, OP, COMM, IERROR)
15
         <type> SENDBUF(*), RECVBUF(*)
16
         INTEGER COUNT, DATATYPE, OP, COMM, IERROR
17
     void MPI::Comm::Allreduce(const void* sendbuf, void* recybuf, int count.
                    const MPI::Datatype& datatype. const MPI::Op& op) const = 0
```

172

22

23

24

If comm is an intracommunicator, MPI\_ALLREDUCE behaves the same as MPI REDUCE except that the result appears in the receive buffer of all the group members.

Advice to implementors. The all-reduce operations can be implemented as a reduce, followed by a broadcast. However, a direct implementation can lead to better performance. (End of advice to implementors.)

The "in place" option for intracommunicators is specified by passing the value MPI IN PLACE to the argument sendbuf at all processes. In this case, the input data is taken at each process from the receive buffer, where it will be replaced by the output data.

If comm is an intercommunicator, then the result of the reduction of the data provided by processes in group A is stored at each process in group B, and vice versa. Both groups should provide count and datatype arguments that specify the same type signature.

The following example uses an intracommunicator.

Example 5.21 A routine that computes the product of a vector and an array that are distributed across a group of processes and returns the answer at all nodes (see also Example 5.16).

```
SUBROUTINE PAR_BLAS2(m, n, a, b, c, comm)
REAL a(m), b(m,n) ! local slice of array
REAL c(n)
                    ! result
REAL sum(n)
INTEGER n, comm, i, j, ierr
! local sum
DO i=1, n
 sum(j) = 0.0
 D0 i = 1, m
```

5.10. REDUCE-SCATTER 173

```
sum(j) = sum(j) + a(i)*b(i,j)
END DO
END DO
! global sum
CALL MPI_ALLREDUCE(sum, c, n, MPI_REAL, MPI_SUM, comm, ierr)
! return result at all nodes
RETURN
```

# 5.10 Reduce-Scatter

MPI includes a variant of the reduce operations where the result is scattered to all processes in a group on return.

# MPI\_REDUCE\_SCATTER( sendbuf, recvbuf, recvcounts, datatype, op, comm)

IN	sendbuf	starting address of send buffer (choice)
OUT	recvbuf	starting address of receive buffer (choice)
IN	recvcounts	non-negative integer array specifying the number of elements in result distributed to each process. Array must be identical on all calling processes.
IN	datatype	data type of elements of input buffer (handle)
IN	ор	operation (handle)
IN	comm	communicator (handle)

MPI\_REDUCE\_SCATTER(SENDBUF, RECVBUF, RECVCOUNTS, DATATYPE, OP, COMM, IERROR)

<type> SENDBUF(\*), RECVBUF(\*)
INTEGER RECVCOUNTS(\*), DATATYPE, OP, COMM, IERROR

If comm is an intracommunicator, MPI\_REDUCE\_SCATTER first does an element-wise reduction on vector of count =  $\sum_i recvcounts[i]$  elements in the send buffer defined by sendbuf, count and datatype. Next, the resulting vector of results is split into n disjoint segments, where n is the number of members in the group. Segment i contains recvcounts[i] elements. The i-th segment is sent to process i and stored in the receive buffer defined by recvbuf, recvcounts[i] and datatype.

Advice to implementors. The MPI\_REDUCE\_SCATTER routine is functionally equivalent to: an MPI\_REDUCE collective operation with count equal to the sum of

5.10. REDUCE-SCATTER 173

```
END DO

END DO

! global sum

CALL MPI_ALLREDUCE(sum, c, n, MPI_REAL, MPI_SUM, comm, ierr)

! return result at all nodes

RETURN
```

# 5.10 Reduce-Scatter

11

16 17

45

sum(j) = sum(j) + a(i)\*b(i,j)

MPI includes a variant of the reduce operations where the result is scattered to all processes in a group on return.

# MPI\_REDUCE\_SCATTER( sendbuf, recvbuf, recvcounts, datatype, op, comm)

IN	sendbuf	starting address of send buffer (choice)
OUT	recvbuf	starting address of receive buffer (choice)
IN	recvcounts	non-negative integer array specifying the number of elements in result distributed to each process. Array must be identical on all calling processes.
IN	datatype	data type of elements of input buffer (handle)
IN	ор	operation (handle)
IN	comm	communicator (handle)

MPI\_REDUCE\_SCATTER(SENDBUF, RECVBUF, RECVCOUNTS, DATATYPE, OP, COMM, IERROR)

<type> SENDBUF(\*), RECVBUF(\*)
INTEGER RECVCOUNTS(\*), DATATYPE, OP, COMM, IERROR

If comm is an intracommunicator, MPI\_REDUCE\_SCATTER first does an element-wise reduction on vector of  $count = \sum_i recvcounts[i]$  elements in the send buffer defined by sendbuf, count and datatype. Next, the resulting vector of results is split into n disjoint segments, where n is the number of members in the group. Segment i contains recvcounts[i] elements. The i-th segment is sent to process i and stored in the receive buffer defined by recvbuf, recvcounts[i] and datatype.

 $Advice\ to\ implementors.\ \ The\ \mathsf{MPI\_REDUCE\_SCATTER}\ routine\ is\ functionally\ equivalent\ to:\ an\ \mathsf{MPI\_REDUCE}\ collective\ operation\ with\ \mathsf{count}\ equal\ to\ the\ sum\ of$ 

12

13

15

20

30

33

 $^{34}$ 

35

36

37

39

40

41

42

44

47

<code>recvcounts[i]</code> followed by MPI\_SCATTERV with sendcounts equal to <code>recvcounts</code>. However, a direct implementation may run faster. ( $End\ of\ advice\ to\ implementors$ .)

The "in place" option for intracommunicators is specified by passing MPI\_IN\_PLACE in the sendbuf argument. In this case, the input data is taken from the top of the receive buffer.

If comm is an intercommunicator, then the result of the reduction of the data provided by processes in group A is scattered among processes in group B, and vice versa. Within each group, all processes provide the same recvcounts argument, and the sum of the recvcounts entries should be the same for the two groups.

Rationale. The last restriction is needed so that the length of the send buffer can be determined by the sum of the local recvcounts entries. Otherwise, a communication is needed to figure out how many elements are reduced. (End of rationale.)

# 5.11 Scan

# 5.11.1 Inclusive Scan

```
MPI_SCAN( sendbuf, recvbuf, count, datatype, op, comm )
```

IN	sendbuf	starting address of send buffer (choice)
OUT	recvbuf	starting address of receive buffer (choice)
IN	count	number of elements in input buffer (non-negative integer) $$
IN	datatype	data type of elements of input buffer (handle)
IN	ор	operation (handle)
IN	comm	communicator (handle)

If comm is an intracommunicator, MPI\_SCAN is used to perform a prefix reduction on data distributed across the group. The operation returns, in the receive buffer of the process with rank i, the reduction of the values in the send buffers of processes with ranks 0,...,i (inclusive). The type of operations supported, their semantics, and the constraints on send and receive buffers are as for MPI\_REDUCE.

The "in place" option for intracommunicators is specified by passing MPI\_IN\_PLACE in the sendbuf argument. In this case, the input data is taken from the receive buffer, and replaced by the output data.

recvcounts[i] followed by MPI\_SCATTERV with sendcounts equal to recvcounts. However, a direct implementation may run faster. (End of advice to implementors.)

The "in place" option for intracommunicators is specified by passing MPI\_IN\_PLACE in the sendbuf argument. In this case, the input data is taken from the top of the receive buffer.

If comm is an intercommunicator, then the result of the reduction of the data provided by processes in group A is scattered among processes in group B, and vice versa. Within each group, all processes provide the same recvcounts argument, and the sum of the recvcounts entries should be the same for the two groups.

Rationale. The last restriction is needed so that the length of the send buffer can be determined by the sum of the local recvcounts entries. Otherwise, a communication is needed to figure out how many elements are reduced. (End of rationale.)

# 5.11 Scan

174

11

12

13

34

40

41

# 5.11.1 Inclusive Scan

```
MPI_SCAN( sendbuf, recvbuf, count, datatype, op, comm )
```

23	IN	sendbuf	starting address of send buffer (choice)
24	OUT	recvbuf	starting address of receive buffer (choice)
25 26 27	IN	count	number of elements in input buffer (non-negative integer) $$
28	IN	datatype	data type of elements of input buffer (handle)
29	IN	ор	operation (handle)
30 31	IN	comm	communicator (handle)

```
MPI_SCAN(SENDBUF, RECVBUF, COUNT, DATATYPE, OP, COMM, IERROR)
<type> SENDBUF(*), RECVBUF(*)
INTEGER COUNT, DATATYPE, OP, COMM, IERROR
```

If comm is an intracommunicator, MPI\_SCAN is used to perform a prefix reduction on data distributed across the group. The operation returns, in the receive buffer of the process with rank i, the reduction of the values in the send buffers of processes with ranks 0,...,i (inclusive). The type of operations supported, their semantics, and the constraints on send and receive buffers are as for MPI\_REDUCE.

The "in place" option for intracommunicators is specified by passing MPI\_IN\_PLACE in the sendbuf argument. In this case, the input data is taken from the receive buffer, and replaced by the output data.

5.11. SCAN 175

This operation is invalid for intercommunicators.

# 5.11.2 Exclusive Scan

# MPI EXSCAN(sendbuf, recybuf, count, datatype, op. comm)

IN	sendbuf	starting address of send buffer (choice)
OUT	recvbuf	starting address of receive buffer (choice)
IN	count	number of elements in input buffer (non-negative integer) $$
IN	datatype	data type of elements of input buffer (handle)
IN	ор	operation (handle)
IN	comm	intracommunicator (handle)

If comm is an intracommunicator, MPI\_EXSCAN is used to perform a prefix reduction on data distributed across the group. The value in recvbuf on the process with rank 0 is undefined, and recvbuf is not significant on process 0. The value in recvbuf on the process with rank 1 is defined as the value in sendbuf on the process with rank 0. For processes with rank i > 1, the operation returns, in the receive buffer of the process with rank i, the reduction of the values in the send buffers of processes with ranks  $0, \ldots, i-1$  (inclusive). The type of operations supported, their semantics, and the constraints on send and receive buffers, are as for MPI\_REDUCE.

No "in place" option is supported.

This operation is invalid for intercommunicators.

Advice to users. As for MPI\_SCAN, MPI does not specify which processes may call the operation, only that the result be correctly computed. In particular, note that the process with rank 1 need not call the MPI\_Op, since all it needs to do is to receive the value from the process with rank 0. However, all processes, even the processes with ranks zero and one, must provide the same op. (End of advice to users.)

Rationale. The exclusive scan is more general than the inclusive scan. Any inclusive scan operation can be achieved by using the exclusive scan and then locally combining the local contribution. Note that for non-invertable operations such as MPI\_MAX, the exclusive scan cannot be computed with the inclusive scan.

No in-place version is specified for MPI\_EXSCAN because it is not clear what this means for the process with rank zero. (*End of rationale*.)

5.11. SCAN 175

This operation is invalid for intercommunicators.

# 5.11.2 Exclusive Scan

23

32

33

34

# MPI EXSCAN(sendbuf, recybuf, count, datatype, op. comm)

IN	sendbuf	starting address of send buffer (choice)
OUT	recvbuf	starting address of receive buffer (choice)
IN	count	number of elements in input buffer (non-negative in teger) $$
IN	datatype	data type of elements of input buffer (handle)
IN	ор	operation (handle)
IN	comm	intracommunicator (handle)

If comm is an intracommunicator, MPI\_EXSCAN is used to perform a prefix reduction on data distributed across the group. The value in recvbuf on the process with rank 0 is undefined, and recvbuf is not significant on process 0. The value in recvbuf on the process with rank 1 is defined as the value in sendbuf on the process with rank 0. For processes with rank i > 1, the operation returns, in the receive buffer of the process with rank i, the reduction of the values in the send buffers of processes with ranks  $0, \ldots, i-1$  (inclusive). The type of operations supported, their semantics, and the constraints on send and receive buffers, are as for MPI\_REDUCE.

No "in place" option is supported.

This operation is invalid for intercommunicators.

Advice to users. As for MPI\_SCAN, MPI does not specify which processes may call the operation, only that the result be correctly computed. In particular, note that the process with rank 1 need not call the MPI\_Op, since all it needs to do is to receive the value from the process with rank 0. However, all processes, even the processes with ranks zero and one, must provide the same op. (End of advice to users.)

34

Rationale. The exclusive scan is more general than the inclusive scan. Any inclusive scan operation can be achieved by using the exclusive scan and then locally combining the local contribution. Note that for non-invertable operations such as MPI\_MAX, the exclusive scan cannot be computed with the inclusive scan.

No in-place version is specified for MPI\_EXSCAN because it is not clear what this means for the process with rank zero. (*End of rationale*.)

12

13

14

15

16 17

18

20

21

45

46

47

The example in this section uses an intracommunicator.

**Example 5.22** This example uses a user-defined operation to produce a *segmented scan*. A segmented scan takes, as input, a set of values and a set of logicals, and the logicals delineate the various segments of the scan. For example:

The operator that produces this effect is,

$$\left(\begin{array}{c} u\\i\end{array}\right)\circ\left(\begin{array}{c} v\\j\end{array}\right)=\left(\begin{array}{c} w\\j\end{array}\right),$$

where,

$$w = \begin{cases} u + v & \text{if } i = j \\ v & \text{if } i \neq j \end{cases}.$$

Note that this is a non-commutative operator. C code that implements it is given below.

```
22
     typedef struct {
23
         double val;
24
         int log;
25
    } SegScanPair;
27
     /* the user-defined function
28
29
     void segScan( SegScanPair *in, SegScanPair *inout, int *len,
30
                                                        MPI_Datatype *dptr )
31
32
         int i;
33
         SegScanPair c;
34
35
         for (i=0: i< *len: ++i) {
36
             if ( in->log == inout->log )
37
                  c.val = in->val + inout->val;
             else
39
                  c.val = inout->val:
40
             c.log = inout->log;
41
             *inout = c;
42
             in++; inout++;
43
44
```

Note that the inout argument to the user-defined function corresponds to the right-hand operand of the operator. When using this operator, we must be careful to specify that it is non-commutative, as in the following.

# 5.11.3 Example using MPI\_SCAN

The example in this section uses an intracommunicator.

**Example 5.22** This example uses a user-defined operation to produce a *segmented scan*. A segmented scan takes, as input, a set of values and a set of logicals, and the logicals delineate the various segments of the scan. For example:

The operator that produces this effect is,

$$\left(\begin{array}{c} u\\i\end{array}\right)\circ\left(\begin{array}{c} v\\j\end{array}\right)=\left(\begin{array}{c} w\\j\end{array}\right),$$

where.

12

13

14

15

17

18

21

45

46

47

176

$$w = \left\{ \begin{array}{ll} u + v & \text{if } i = j \\ v & \text{if } i \neq j \end{array} \right..$$

Note that this is a non-commutative operator. C code that implements it is given below.

```
22
     typedef struct {
23
         double val;
24
         int log;
     } SegScanPair;
     /* the user-defined function
     void segScan( SegScanPair *in, SegScanPair *inout, int *len,
                                                       MPI_Datatype *dptr )
31
32
         int i;
33
         SegScanPair c;
         for (i=0: i< *len: ++i) {
             if ( in->log == inout->log )
                 c.val = in->val + inout->val;
             else
                 c.val = inout->val:
             c.log = inout->log:
41
             *inout = c;
42
             in++; inout++;
43
        }
44
     }
```

Note that the inout argument to the user-defined function corresponds to the right-hand operand of the operator. When using this operator, we must be careful to specify that it is non-commutative, as in the following.

5.12. CORRECTNESS 177

```
int i.base:
SeqScanPair a, answer;
MPI_Op
            myOp;
MPI_Datatype type[2] = {MPI_DOUBLE, MPI_INT};
MPI Aint
            disp[2];
int
            blocklen[2] = { 1, 1};
MPI_Datatype sspair;
/* explain to MPI how type SegScanPair is defined
MPI_Address( a, disp);
MPI Address(a.log, disp+1):
base = disp[0]:
for (i=0; i<2; ++i) disp[i] -= base;
MPI_Type_struct( 2, blocklen, disp, type, &sspair );
MPI_Type_commit( &sspair );
/* create the segmented-scan user-op
*/
MPI_Op_create( segScan, 0, &myOp );
MPI_Scan( a, answer, 1, sspair, myOp, comm );
```

# 5.12 Correctness

A correct, portable program must invoke collective communications so that deadlock will not occur, whether collective communications are synchronizing or not. The following examples illustrate dangerous use of collective routines on intracommunicators.

# **Example 5.23** The following is erroneous.

```
switch(rank) {
   case 0:
      MPI_Bcast(buf1, count, type, 0, comm);
      MPI_Bcast(buf2, count, type, 1, comm);
      break;
   case 1:
      MPI_Bcast(buf2, count, type, 1, comm);
      MPI_Bcast(buf1, count, type, 0, comm);
      break;
}
```

We assume that the group of comm is  $\{0,1\}$ . Two processes execute two broadcast operations in reverse order. If the operation is synchronizing then a deadlock will occur.

Collective operations must be executed in the same order at all members of the communication group.

# Example 5.24 The following is erroneous.

5.12. CORRECTNESS 177

```
int i,base;
SeqScanPair a, answer;
MPI_Op
             myOp;
MPI_Datatype type[2] = {MPI_DOUBLE, MPI_INT};
MPI Aint
             disp[2];
int
             blocklen[2] = \{ 1, 1 \};
MPI_Datatype sspair;
/* explain to MPI how type SegScanPair is defined
MPI_Address( a, disp);
MPI Address(a.log, disp+1):
base = disp[0];
for (i=0; i<2; ++i) disp[i] -= base;
MPI_Type_struct( 2, blocklen, disp, type, &sspair );
MPI_Type_commit( &sspair );
/* create the segmented-scan user-op
 */
MPI_Op_create( segScan, 0, &myOp );
MPI_Scan( a, answer, 1, sspair, myOp, comm );
```

# 5.12 Correctness

A correct, portable program must invoke collective communications so that deadlock will not occur, whether collective communications are synchronizing or not. The following examples illustrate dangerous use of collective routines on intracommunicators.

23

# **Example 5.23** The following is erroneous.

```
switch(rank) {
   case 0:
      MPI_Bcast(buf1, count, type, 0, comm);
      MPI_Bcast(buf2, count, type, 1, comm);
      break;
   case 1:
      MPI_Bcast(buf2, count, type, 1, comm);
      MPI_Bcast(buf1, count, type, 0, comm);
      break;
}
```

We assume that the group of comm is  $\{0,1\}$ . Two processes execute two broadcast operations in reverse order. If the operation is synchronizing then a deadlock will occur.

Collective operations must be executed in the same order at all members of the communication group.

# Example 5.24 The following is erroneous.

47

18

20

21 22

23 24

25

26

27

28

29

30

32

33

34

35

44 45

47

```
switch(rank) {
        case 0:
             MPI_Bcast(buf1, count, type, 0, comm0);
             MPI Bcast(buf2, count, type, 2, comm2):
             break:
        case 1:
             MPI_Bcast(buf1, count, type, 1, comm1);
             MPI_Bcast(buf2, count, type, 0, comm0);
             break:
10
        case 2:
11
             MPI_Bcast(buf1, count, type, 2, comm2);
12
             MPI_Bcast(buf2, count, type, 1, comm1);
13
14
    }
15
```

Assume that the group of comm0 is  $\{0,1\}$ , of comm1 is  $\{1,2\}$  and of comm2 is  $\{2,0\}$ . If the broadcast is a synchronizing operation, then there is a cyclic dependency: the broadcast in comm2 completes only after the broadcast in comm0; the broadcast in comm0 completes only after the broadcast in comm1; and the broadcast in comm1 completes only after the broadcast in comm2. Thus, the code will deadlock.

Collective operations must be executed in an order so that no cyclic dependences occur.

# **Example 5.25** The following is erroneous.

```
switch(rank) {
    case 0:
        MPI_Bcast(buf1, count, type, 0, comm);
        MPI_Send(buf2, count, type, 1, tag, comm);
        break;
    case 1:
        MPI_Recv(buf2, count, type, 0, tag, comm, status);
        MPI_Bcast(buf1, count, type, 0, comm);
        break;
}
```

Process zero executes a broadcast, followed by a blocking send operation. Process one first executes a blocking receive that matches the send, followed by broadcast call that matches the broadcast of process zero. This program may deadlock. The broadcast call on process zero may block until process one executes the matching broadcast call, so that the send is not executed. Process one will definitely block on the receive and so, in this case, never executes the broadcast.

The relative order of execution of collective operations and point-to-point operations should be such, so that even if the collective operations and the point-to-point operations are synchronizing, no deadlock will occur.

# **Example 5.26** An unsafe, non-deterministic program.

```
switch(rank) {
   case 0:
```

```
switch(rank) {
        case 0:
             MPI_Bcast(buf1, count, type, 0, comm0);
             MPI Bcast(buf2, count, type, 2, comm2):
             break:
         case 1:
             MPI_Bcast(buf1, count, type, 1, comm1);
             MPI Bcast(buf2, count, type, 0, comm0):
             break:
         case 2:
11
             MPI_Bcast(buf1, count, type, 2, comm2);
12
             MPI Bcast(buf2, count, type, 1, comm1):
13
             break:
14
    }
```

15 16

35

178

Assume that the group of comm0 is  $\{0,1\}$ , of comm1 is  $\{1,2\}$  and of comm2 is  $\{2,0\}$ . If the broadcast is a synchronizing operation, then there is a cyclic dependency: the broadcast in comm2 completes only after the broadcast in comm0; the broadcast in comm0 completes only after the broadcast in comm1; and the broadcast in comm1 completes only after the broadcast in comm2. Thus, the code will deadlock.

Collective operations must be executed in an order so that no cyclic dependences occur.

# Example 5.25 The following is erroneous.

Process zero executes a broadcast, followed by a blocking send operation. Process one first executes a blocking receive that matches the send, followed by broadcast call that matches the broadcast of process zero. This program may deadlock. The broadcast call on process zero may block until process one executes the matching broadcast call, so that the send is not executed. Process one will definitely block on the receive and so, in this case, never executes the broadcast.

The relative order of execution of collective operations and point-to-point operations should be such, so that even if the collective operations and the point-to-point operations are synchronizing, no deadlock will occur.

Example 5.26 An unsafe, non-deterministic program.

```
switch(rank) {
   case 0:
```

5.12. CORRECTNESS 179

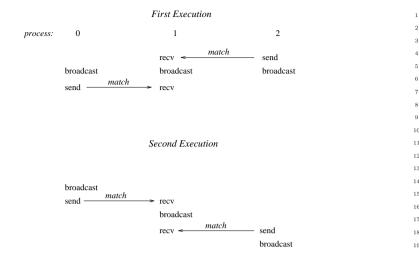


Figure 5.12: A race condition causes non-deterministic matching of sends and receives. One cannot rely on synchronization from a broadcast to make the program deterministic.

22 23

34

```
MPI_Bcast(buf1, count, type, 0, comm);
MPI_Send(buf2, count, type, 1, tag, comm);
break;
case 1:
    MPI_Recv(buf2, count, type, MPI_ANY_SOURCE, tag, comm, status);
    MPI_Bcast(buf1, count, type, 0, comm);
    MPI_Recv(buf2, count, type, MPI_ANY_SOURCE, tag, comm, status);
    break;
case 2:
    MPI_Send(buf2, count, type, 1, tag, comm);
    MPI_Bcast(buf1, count, type, 0, comm);
    break;
```

All three processes participate in a broadcast. Process 0 sends a message to process 1 after the broadcast, and process 2 sends a message to process 1 before the broadcast. Process 1 receives before and after the broadcast, with a wildcard source argument.

Two possible executions of this program, with different matchings of sends and receives, are illustrated in Figure 5.12. Note that the second execution has the peculiar effect that a send executed after the broadcast is received at another node before the broadcast. This example illustrates the fact that one should not rely on collective communication functions to have particular synchronization effects. A program that works correctly only when the first execution occurs (only when broadcast is synchronizing) is erroneous.

Finally, in multithreaded implementations, one can have more than one, concurrently executing, collective communication call at a process. In these situations, it is the user's re-

5.12. CORRECTNESS 179

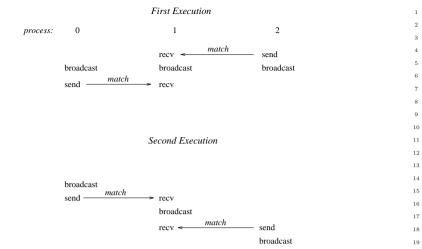


Figure 5.12: A race condition causes non-deterministic matching of sends and receives. One cannot rely on synchronization from a broadcast to make the program deterministic.

```
MPI_Bcast(buf1, count, type, 0, comm);
    MPI_Send(buf2, count, type, 1, tag, comm);
    break;
case 1:
    MPI_Recv(buf2, count, type, MPI_ANY_SOURCE, tag, comm, status);
    MPI_Bcast(buf1, count, type, 0, comm);
    MPI_Recv(buf2, count, type, MPI_ANY_SOURCE, tag, comm, status);
    break;
case 2:
    MPI_Send(buf2, count, type, 1, tag, comm);
    MPI_Bcast(buf1, count, type, 0, comm);
    break;
}
```

All three processes participate in a broadcast. Process 0 sends a message to process 1 after the broadcast, and process 2 sends a message to process 1 before the broadcast. Process 1 receives before and after the broadcast, with a wildcard source argument.

Two possible executions of this program, with different matchings of sends and receives, are illustrated in Figure 5.12. Note that the second execution has the peculiar effect that a send executed after the broadcast is received at another node before the broadcast. This example illustrates the fact that one should not rely on collective communication functions to have particular synchronization effects. A program that works correctly only when the first execution occurs (only when broadcast is synchronizing) is erroneous.

Finally, in multithreaded implementations, one can have more than one, concurrently executing, collective communication call at a process. In these situations, it is the user's re-

11

12

13

14

15

16 17

18 20 22

23 24 25

47

sponsibility to ensure that the same communicator is not used concurrently by two different collective communication calls at the same process.

Advice to implementors. Assume that broadcast is implemented using point-to-point MPI communication. Suppose the following two rules are followed.

- 1. All receives specify their source explicitly (no wildcards).
- 2. Each process sends all messages that pertain to one collective call before sending any message that pertain to a subsequent collective call.

Then, messages belonging to successive broadcasts cannot be confused, as the order of point-to-point messages is preserved.

It is the implementor's responsibility to ensure that point-to-point messages are not confused with collective messages. One way to accomplish this is, whenever a communicator is created, to also create a "hidden communicator" for collective communication. One could achieve a similar effect more cheaply, for example, by using a hidden tag or context bit to indicate whether the communicator is used for point-to-point or collective communication. (End of advice to implementors.)

sponsibility to ensure that the same communicator is not used concurrently by two different collective communication calls at the same process.

Advice to implementors. Assume that broadcast is implemented using point-to-point MPI communication. Suppose the following two rules are followed.

1. All receives specify their source explicitly (no wildcards).

180

11

12

13

14

15

17

22

47

2. Each process sends all messages that pertain to one collective call before sending any message that pertain to a subsequent collective call.

Then, messages belonging to successive broadcasts cannot be confused, as the order of point-to-point messages is preserved.

It is the implementor's responsibility to ensure that point-to-point messages are not confused with collective messages. One way to accomplish this is, whenever a communicator is created, to also create a "hidden communicator" for collective communication. One could achieve a similar effect more cheaply, for example, by using a hidden tag or context bit to indicate whether the communicator is used for point-to-point or collective communication. (End of advice to implementors.)

# Chapter 6

# Groups, Contexts, Communicators, and Caching

# 6.1 Introduction

This chapter introduces MPI features that support the development of parallel libraries. Parallel libraries are needed to encapsulate the distracting complications inherent in parallel implementations of key algorithms. They help to ensure consistent correctness of such procedures, and provide a "higher level" of portability than MPI itself can provide. As such, libraries prevent each programmer from repeating the work of defining consistent data structures, data layouts, and methods that implement key algorithms (such as matrix operations). Since the best libraries come with several variations on parallel systems (different data layouts, different strategies depending on the size of the system or problem, or type of floating point), this too needs to be hidden from the user.

We refer the reader to [42] and [3] for further information on writing libraries in MPI, using the features described in this chapter.

# 6.1.1 Features Needed to Support Libraries

The key features needed to support the creation of robust parallel libraries are as follows:

- Safe communication space, that guarantees that libraries can communicate as they
  need to, without conflicting with communication extraneous to the library,
- Group scope for collective operations, that allow libraries to avoid unnecessarily synchronizing uninvolved processes (potentially running unrelated code),
- Abstract process naming to allow libraries to describe their communication in terms suitable to their own data structures and algorithms,
- The ability to "adorn" a set of communicating processes with additional user-defined attributes, such as extra collective operations. This mechanism should provide a means for the user or library writer effectively to extend a message-passing notation.

In addition, a unified mechanism or object is needed for conveniently denoting communication context, the group of communicating processes, to house abstract process naming, and to store adornments.

# Chapter 6

# Groups, Contexts, Communicators, and Caching

# 6.1 Introduction

This chapter introduces MPI features that support the development of parallel libraries. Parallel libraries are needed to encapsulate the distracting complications inherent in parallel implementations of key algorithms. They help to ensure consistent correctness of such procedures, and provide a "higher level" of portability than MPI itself can provide. As such, libraries prevent each programmer from repeating the work of defining consistent data structures, data layouts, and methods that implement key algorithms (such as matrix operations). Since the best libraries come with several variations on parallel systems (different data layouts, different strategies depending on the size of the system or problem, or type of floating point), this too needs to be hidden from the user.

We refer the reader to [42] and [3] for further information on writing libraries in MPI, using the features described in this chapter.

# 6.1.1 Features Needed to Support Libraries

The key features needed to support the creation of robust parallel libraries are as follows:

- Safe communication space, that guarantees that libraries can communicate as they
  need to, without conflicting with communication extraneous to the library,
- Group scope for collective operations, that allow libraries to avoid unnecessarily synchronizing uninvolved processes (potentially running unrelated code),
- Abstract process naming to allow libraries to describe their communication in terms suitable to their own data structures and algorithms,
- The ability to "adorn" a set of communicating processes with additional user-defined attributes, such as extra collective operations. This mechanism should provide a means for the user or library writer effectively to extend a message-passing notation.

In addition, a unified mechanism or object is needed for conveniently denoting communication context, the group of communicating processes, to house abstract process naming, and to store adornments.

11 12

13

15

17 18

22

23 24

25

27

29

30 31

32

33

34

35 36

39

40

41

42

43

44

45

46

47

# 6.1.2 MPI's Support for Libraries

The corresponding concepts that MPI provides, specifically to support robust libraries, are

- Contexts of communication,
- Groups of processes,
- Virtual topologies,
- · Attribute caching,
- Communicators.

Communicators (see [19, 40, 45]) encapsulate all of these ideas in order to provide the appropriate scope for all communication operations in MPI. Communicators are divided into two kinds: intra-communicators for operations within a single group of processes and inter-communicators for operations between two groups of processes.

Caching. Communicators (see below) provide a "caching" mechanism that allows one to associate new attributes with communicators, on a par with MPI built-in features. This can be used by advanced users to adorn communicators further, and by MPI to implement some communicator functions. For example, the virtual-topology functions described in Chapter 7 are likely to be supported this way.

Groups. Groups define an ordered collection of processes, each with a rank, and it is this group that defines the low-level names for inter-process communication (ranks are used for sending and receiving). Thus, groups define a scope for process names in point-to-point communication. In addition, groups define the scope of collective operations. Groups may be manipulated separately from communicators in MPI, but only communicators can be used in communication operations.

Intra-communicators. The most commonly used means for message passing in MPI is via intra-communicators. Intra-communicators contain an instance of a group, contexts of communication for both point-to-point and collective communication, and the ability to include virtual topology and other attributes. These features work as follows:

- Contexts provide the ability to have separate safe "universes" of message-passing in MPI. A context is akin to an additional tag that differentiates messages. The system manages this differentiation process. The use of separate communication contexts by distinct libraries (or distinct library invocations) insulates communication internal to the library execution from external communication. This allows the invocation of the library even if there are pending communications on "other" communicators, and avoids the need to synchronize entry or exit into library code. Pending point-to-point communications are also guaranteed not to interfere with collective communications within a single communicator.
- Groups define the participants in the communication (see above) of a communicator.

# 6.1.2 MPI's Support for Libraries

182

12

24

41

45

46

47

The corresponding concepts that MPI provides, specifically to support robust libraries, are

- Contexts of communication.
- Groups of processes,
- Virtual topologies.
- Attribute caching.
- Communicators.

Communicators (see [19, 40, 45]) encapsulate all of these ideas in order to provide the appropriate scope for all communication operations in MPI. Communicators are divided into two kinds: intra-communicators for operations within a single group of processes and inter-communicators for operations between two groups of processes.

Caching. Communicators (see below) provide a "caching" mechanism that allows one to associate new attributes with communicators, on a par with MPI built-in features. This can be used by advanced users to adorn communicators further, and by MPI to implement some communicator functions. For example, the virtual-topology functions described in Chapter 7 are likely to be supported this way.

Groups. Groups define an ordered collection of processes, each with a rank, and it is this group that defines the low-level names for inter-process communication (ranks are used for sending and receiving). Thus, groups define a scope for process names in point-to-point communication. In addition, groups define the scope of collective operations. Groups may be manipulated separately from communicators in MPI, but only communicators can be used in communication operations.

Intra-communicators. The most commonly used means for message passing in MPI is via intra-communicators. Intra-communicators contain an instance of a group, contexts of communication for both point-to-point and collective communication, and the ability to include virtual topology and other attributes. These features work as follows:

- Contexts provide the ability to have separate safe "universes" of message-passing in MPI. A context is akin to an additional tag that differentiates messages. The system manages this differentiation process. The use of separate communication contexts by distinct libraries (or distinct library invocations) insulates communication internal to the library execution from external communication. This allows the invocation of the library even if there are pending communications on "other" communicators, and avoids the need to synchronize entry or exit into library code. Pending point-to-point communications are also guaranteed not to interfere with collective communications within a single communicator.
- Groups define the participants in the communication (see above) of a communicator.

6.1. INTRODUCTION 183

 A virtual topology defines a special mapping of the ranks in a group to and from a topology. Special constructors for communicators are defined in Chapter 7 to provide this feature. Intra-communicators as described in this chapter do not have topologies.

 Attributes define the local information that the user or library has added to a communicator for later reference.

Advice to users. The practice in many communication libraries is that there is a unique, predefined communication universe that includes all processes available when the parallel program is initiated; the processes are assigned consecutive ranks. Participants in a point-to-point communication are identified by their rank; a collective communication (such as broadcast) always involves all processes. This practice can be followed in MPI by using the predefined communicator MPI\_COMM\_WORLD. Users who are satisfied with this practice can plug in MPI\_COMM\_WORLD wherever a communicator argument is required, and can consequently disregard the rest of this chapter. (End of advice to users.)

16

Inter-communicators. The discussion has dealt so far with intra-communication: communication within a group. MPI also supports inter-communication: communication between two non-overlapping groups. When an application is built by composing several parallel modules, it is convenient to allow one module to communicate with another using local ranks for addressing within the second module. This is especially convenient in a client-server computing paradigm, where either client or server are parallel. The support of inter-communication also provides a mechanism for the extension of MPI to a dynamic model where not all processes are preallocated at initialization time. In such a situation, it becomes necessary to support communication across "universes." Inter-communication is supported by objects called inter-communicators. These objects bind two groups together with communication contexts shared by both groups. For inter-communicators, these features work as follows:

- Contexts provide the ability to have a separate safe "universe" of message-passing between the two groups. A send in the local group is always a receive in the remote group, and vice versa. The system manages this differentiation process. The use of separate communication contexts by distinct libraries (or distinct library invocations) insulates communication internal to the library execution from external communication. This allows the invocation of the library even if there are pending communications on "other" communicators, and avoids the need to synchronize entry or exit into library code.
- A local and remote group specify the recipients and destinations for an inter-communicator.
- Virtual topology is undefined for an inter-communicator.
- As before, attributes cache defines the local information that the user or library has added to a communicator for later reference.

MPI provides mechanisms for creating and manipulating inter-communicators. They are used for point-to-point and collective communication in an related manner to intra-communicators. Users who do not need inter-communication in their applications can safely

6.1. INTRODUCTION 183

 A virtual topology defines a special mapping of the ranks in a group to and from a topology. Special constructors for communicators are defined in Chapter 7 to provide this feature. Intra-communicators as described in this chapter do not have topologies.

 Attributes define the local information that the user or library has added to a communicator for later reference.

Advice to users. The practice in many communication libraries is that there is a unique, predefined communication universe that includes all processes available when the parallel program is initiated; the processes are assigned consecutive ranks. Participants in a point-to-point communication are identified by their rank; a collective communication (such as broadcast) always involves all processes. This practice can be followed in MPI by using the predefined communicator MPI\_COMM\_WORLD. Users who are satisfied with this practice can plug in MPI\_COMM\_WORLD wherever a communicator argument is required, and can consequently disregard the rest of this chapter. (End of advice to users.)

Inter-communicators. The discussion has dealt so far with intra-communication: communication within a group. MPI also supports inter-communication: communication between two non-overlapping groups. When an application is built by composing several parallel modules, it is convenient to allow one module to communicate with another using local ranks for addressing within the second module. This is especially convenient in a client-server computing paradigm, where either client or server are parallel. The support of inter-communication also provides a mechanism for the extension of MPI to a dynamic model where not all processes are preallocated at initialization time. In such a situation, it becomes necessary to support communication across "universes." Inter-communication, is supported by objects called inter-communicators. These objects bind two groups together with communication contexts shared by both groups. For inter-communicators, these features work as follows:

- Contexts provide the ability to have a separate safe "universe" of message-passing between the two groups. A send in the local group is always a receive in the remote group, and vice versa. The system manages this differentiation process. The use of separate communication contexts by distinct libraries (or distinct library invocations) insulates communication internal to the library execution from external communication. This allows the invocation of the library even if there are pending communications on "other" communicators, and avoids the need to synchronize entry or exit into library code.
- A local and remote group specify the recipients and destinations for an inter-communicator.
- Virtual topology is undefined for an inter-communicator.
- As before, attributes cache defines the local information that the user or library has added to a communicator for later reference.

MPI provides mechanisms for creating and manipulating inter-communicators. They are used for point-to-point and collective communication in an related manner to intra-communicators. Users who do not need inter-communication in their applications can safely

17

22

23

24

31

41

42

47

10

12

13

15

16

17

18

19

20

21 22

23

24

25 26

27

28

29 30

31

32

33

34 35

39

41

42

43

44

45

46

47

ignore this extension. Users who require inter-communication between overlapping groups must layer this capability on top of MPI.

# 6.2 Basic Concepts

In this section, we turn to a more formal definition of the concepts introduced above.

# 6.2.1 Groups

A group is an ordered set of process identifiers (henceforth processes); processes are implementation-dependent objects. Each process in a group is associated with an integer rank. Ranks are contiguous and start from zero. Groups are represented by opaque group objects, and hence cannot be directly transferred from one process to another. A group is used within a communicator to describe the participants in a communication "universe" and to rank such participants (thus giving them unique names within that "universe" of communication).

There is a special pre-defined group: MPI\_GROUP\_EMPTY, which is a group with no members. The predefined constant MPI\_GROUP\_NULL is the value used for invalid group handles.

Advice to users. MPI GROUP EMPTY, which is a valid handle to an empty group. should not be confused with MPI GROUP NULL, which in turn is an invalid handle. The former may be used as an argument to group operations; the latter, which is returned when a group is freed, is not a valid argument. (End of advice to users.)

Advice to implementors. A group may be represented by a virtual-to-real processaddress-translation table. Each communicator object (see below) would have a pointer to such a table.

Simple implementations of MPI will enumerate groups, such as in a table. However, more advanced data structures make sense in order to improve scalability and memory usage with large numbers of processes. Such implementations are possible with MPI. (End of advice to implementors.)

# 6.2.2 Contexts

A context is a property of communicators (defined next) that allows partitioning of the communication space. A message sent in one context cannot be received in another context. Furthermore, where permitted, collective operations are independent of pending point-topoint operations. Contexts are not explicit MPI objects; they appear only as part of the realization of communicators (below).

Advice to implementors. Distinct communicators in the same process have distinct contexts. A context is essentially a system-managed tag (or tags) needed to make a communicator safe for point-to-point and MPI-defined collective communication. Safety means that collective and point-to-point communication within one communicator do not interfere, and that communication over distinct communicators don't interfere.

ignore this extension. Users who require inter-communication between overlapping groups must layer this capability on top of MPI.

# 6.2 Basic Concepts

In this section, we turn to a more formal definition of the concepts introduced above.

# 6.2.1 Groups

A group is an ordered set of process identifiers (henceforth processes); processes are implementation-dependent objects. Each process in a group is associated with an integer rank. Ranks are contiguous and start from zero. Groups are represented by opaque group objects, and hence cannot be directly transferred from one process to another. A group is used within a communicator to describe the participants in a communication "universe" and to rank such participants (thus giving them unique names within that "universe" of communication).

There is a special pre-defined group: MPI\_GROUP\_EMPTY, which is a group with no members. The predefined constant MPI\_GROUP\_NULL is the value used for invalid group handles.

Advice to users. MPI GROUP EMPTY, which is a valid handle to an empty group, should not be confused with MPI GROUP NULL, which in turn is an invalid handle. The former may be used as an argument to group operations; the latter, which is returned when a group is freed, is not a valid argument. (End of advice to users.)

Advice to implementors. A group may be represented by a virtual-to-real processaddress-translation table. Each communicator object (see below) would have a pointer to such a table.

Simple implementations of MPI will enumerate groups, such as in a table. However, more advanced data structures make sense in order to improve scalability and memory usage with large numbers of processes. Such implementations are possible with MPI. (End of advice to implementors.)

# 6.2.2 Contexts

A context is a property of communicators (defined next) that allows partitioning of the communication space. A message sent in one context cannot be received in another context. Furthermore, where permitted, collective operations are independent of pending point-topoint operations. Contexts are not explicit MPI objects; they appear only as part of the realization of communicators (below).

Advice to implementors. Distinct communicators in the same process have distinct contexts. A context is essentially a system-managed tag (or tags) needed to make a communicator safe for point-to-point and MPI-defined collective communication. Safety means that collective and point-to-point communication within one communicator do not interfere, and that communication over distinct communicators don't interfere.

6.2. BASIC CONCEPTS 185

A possible implementation for a context is as a supplemental tag attached to messages on send and matched on receive. Each intra-communicator stores the value of its two tags (one for point-to-point and one for collective communication). Communicator-generating functions use a collective communication to agree on a new group-wide unique context.

Analogously, in inter-communication, two context tags are stored per communicator, one used by group A to send and group B to receive, and a second used by group B to send and for group A to receive.

Since contexts are not explicit objects, other implementations are also possible. (*End of advice to implementors.*)

# 6.2.3 Intra-Communicators

Intra-communicators bring together the concepts of group and context. To support implementation-specific optimizations, and application topologies (defined in the next chapter, Chapter 7), communicators may also "cache" additional information (see Section 6.7). MPI communication operations reference communicators to determine the scope and the "communication universe" in which a point-to-point or collective operation is to operate.

Each communicator contains a group of valid participants; this group always includes the local process. The source and destination of a message is identified by process rank within that group.

For collective communication, the intra-communicator specifies the set of processes that participate in the collective operation (and their order, when significant). Thus, the communicator restricts the "spatial" scope of communication, and provides machine-independent process addressing through ranks.

Intra-communicators are represented by opaque **intra-communicator objects**, and hence cannot be directly transferred from one process to another.

### 6.2.4 Predefined Intra-Communicators

An initial intra-communicator MPI\_COMM\_WORLD of all processes the local process can communicate with after initialization (itself included) is defined once MPI\_INIT or MPI\_INIT\_THREAD has been called. In addition, the communicator MPI\_COMM\_SELF is provided, which includes only the process itself.

The predefined constant  $\mathsf{MPI\_COMM\_NULL}$  is the value used for invalid communicator handles.

In a static-process-model implementation of MPI, all processes that participate in the computation are available after MPI is initialized. For this case, MPI\_COMM\_WORLD is a communicator of all processes available for the computation; this communicator has the same value in all processes. In an implementation of MPI where processes can dynamically join an MPI execution, it may be the case that a process starts an MPI computation without having access to all other processes. In such situations, MPI\_COMM\_WORLD is a communicator incorporating all processes with which the joining process can immediately communicate. Therefore, MPI\_COMM\_WORLD may simultaneously represent disjoint groups in different processes.

All MPI implementations are required to provide the MPI\_COMM\_WORLD communicator. It cannot be deallocated during the life of a process. The group corresponding to

6.2. BASIC CONCEPTS 185

A possible implementation for a context is as a supplemental tag attached to messages on send and matched on receive. Each intra-communicator stores the value of its two tags (one for point-to-point and one for collective communication). Communicator-generating functions use a collective communication to agree on a new group-wide unique context.

Analogously, in inter-communication, two context tags are stored per communicator, one used by group A to send and group B to receive, and a second used by group B to send and for group A to receive.

Since contexts are not explicit objects, other implementations are also possible. (End of advice to implementors.)

# 6.2.3 Intra-Communicators

Intra-communicators bring together the concepts of group and context. To support implementation-specific optimizations, and application topologies (defined in the next chapter, Chapter 7), communicators may also "cache" additional information (see Section 6.7). MPI communication operations reference communicators to determine the scope and the "communication universe" in which a point-to-point or collective operation is to operate.

Each communicator contains a group of valid participants; this group always includes the local process. The source and destination of a message is identified by process rank within that group.

For collective communication, the intra-communicator specifies the set of processes that participate in the collective operation (and their order, when significant). Thus, the communicator restricts the "spatial" scope of communication, and provides machine-independent process addressing through ranks.

Intra-communicators are represented by opaque **intra-communicator objects**, and hence cannot be directly transferred from one process to another.

# 6.2.4 Predefined Intra-Communicators

An initial intra-communicator MPI\_COMM\_WORLD of all processes the local process can communicate with after initialization (itself included) is defined once MPI\_INIT or MPI\_INIT\_THREAD has been called. In addition, the communicator MPI\_COMM\_SELF is provided, which includes only the process itself.

The predefined constant  $\mathsf{MPI\_COMM\_NULL}$  is the value used for invalid communicator handles.

In a static-process-model implementation of MPI, all processes that participate in the computation are available after MPI is initialized. For this case, MPI\_COMM\_WORLD is a communicator of all processes available for the computation; this communicator has the same value in all processes. In an implementation of MPI where processes can dynamically join an MPI execution, it may be the case that a process starts an MPI computation without having access to all other processes. In such situations, MPI\_COMM\_WORLD is a communicator incorporating all processes with which the joining process can immediately communicate. Therefore, MPI\_COMM\_WORLD may simultaneously represent disjoint groups in different processes.

All MPI implementations are required to provide the MPI\_COMM\_WORLD communicator. It cannot be deallocated during the life of a process. The group corresponding to

33 34

35

47

47

```
this communicator does not appear as a pre-defined constant, but it may be accessed using
MPI_COMM_GROUP (see below). MPI does not specify the correspondence between the
process rank in MPI_COMM_WORLD and its (machine-dependent) absolute address. Neither
does MPI specify the function of the host process, if any. Other implementation-dependent,
predefined communicators may also be provided.
6.3 Group Management
This section describes the manipulation of process groups in MPI. These operations are
```

local and their execution does not require interprocess communication.

# 6.3.1 Group Accessors

```
14
15
      MPI_GROUP_SIZE(group, size)
17
                                            group (handle)
       IN
                 group
18
       OUT
                 size
                                            number of processes in the group (integer)
      int MPI_Group_size(MPI_Group group, int *size)
^{22}
     MPI_GROUP_SIZE(GROUP, SIZE, IERROR)
23
          INTEGER GROUP, SIZE, IERROR
24
     int MPI::Group::Get_size() const
     MPI_GROUP_RANK(group, rank)
28
29
       IN
                 group
                                            group (handle)
30
       OUT
                                            rank of the calling process in group, or
                 rank
31
                                            MPI_UNDEFINED if the process is not a member (in-
32
```

int MPI\_Group\_rank(MPI\_Group group, int \*rank)

MPI\_GROUP\_RANK(GROUP, RANK, IERROR) INTEGER GROUP, RANK, IERROR

int MPI::Group::Get\_rank() const

this communicator does not appear as a pre-defined constant, but it may be accessed using MPI\_COMM\_GROUP (see below). MPI does not specify the correspondence between the process rank in MPI\_COMM\_WORLD and its (machine-dependent) absolute address. Neither does MPI specify the function of the host process, if any. Other implementation-dependent, predefined communicators may also be provided.

CHAPTER 6. GROUPS, CONTEXTS, COMMUNICATORS, AND CACHING

# 6.3 Group Management

This section describes the manipulation of process groups in MPI. These operations are local and their execution does not require interprocess communication.

# 6.3.1 Group Accessors

```
MPI_GROUP_SIZE(group, size)
                                          group (handle)
                group
      OUT
               size
                                          number of processes in the group (integer)
     int MPI_Group_size(MPI_Group group, int *size)
22
     MPI_GROUP_SIZE(GROUP, SIZE, IERROR)
23
         INTEGER GROUP, SIZE, IERROR
     int MPI::Group::Get_size() const
     MPI_GROUP_RANK(group, rank)
                group
                                          group (handle)
      OUT
                rank
                                          rank of the calling process in group, or
                                          MPI_UNDEFINED if the process is not a member (in-
                                          teger)
     int MPI_Group_rank(MPI_Group group, int *rank)
     MPI_GROUP_RANK(GROUP, RANK, IERROR)
         INTEGER GROUP, RANK, IERROR
     int MPI::Group::Get_rank() const
```

6.3. GROUP MANAGEMENT 187

MPI\_GROUP\_TRANSLATE\_RANKS (group1, n, ranks1, group2, ranks2)

IIN	groupi	groupt (nandie)
IN	n	${\rm number\ of\ ranks\ in\ \ ranks1\ and\ ranks2\ arrays\ (integer)}$
IN	ranks1	array of zero or more valid ranks in group1
IN	group2	group2 (handle)
OUT	ranks2	array of corresponding ranks in group2,
		MPI_UNDEFINED when no correspondence exists.

11

12

14

15

16

17

23

24

33

3.4

40

41 42

43

```
MPI_GROUP_TRANSLATE_RANKS(GROUP1, N, RANKS1, GROUP2, RANKS2, IERROR)
INTEGER GROUP1, N, RANKS1(*), GROUP2, RANKS2(*), IERROR
```

```
static void MPI::Group::Translate_ranks (const MPI::Group& group1, int n, const int ranks1[], const MPI::Group& group2, int ranks2[])
```

This function is important for determining the relative numbering of the same processes in two different groups. For instance, if one knows the ranks of certain processes in the group of MPI\_COMM\_WORLD, one might want to know their ranks in a subset of that group.

 $\label{eq:mpi_rank} MPI\_PROC\_NULL \ is \ a \ valid \ rank \ for \ input \ to \ MPI\_GROUP\_TRANSLATE\_RANKS, \ which \ returns \ MPI\_PROC\_NULL \ as \ the \ translated \ rank.$ 

# MPI\_GROUP\_COMPARE(group1, group2, result)

IN	group1	first group (handle)
IN	group2	second group (handle)
OUT	result	result (integer)

int MPI\_Group\_compare(MPI\_Group group1, MPI\_Group group2, int \*result)

```
MPI_GROUP_COMPARE(GROUP1, GROUP2, RESULT, IERROR)
INTEGER GROUP1, GROUP2, RESULT, IERROR
```

MPI\_IDENT results if the group members and group order is exactly the same in both groups. This happens for instance if group1 and group2 are the same handle. MPI\_SIMILAR results if the group members are the same but the order is different. MPI\_UNEQUAL results otherwise.

# 6.3.2 Group Constructors

Group constructors are used to subset and superset existing groups. These constructors construct new groups from existing groups. These are local operations, and distinct groups may be defined on different processes; a process may also define a group that does not include itself. Consistent definitions are required when groups are used as arguments in communicator-building functions. MPI does not provide a mechanism to build a group

6.3. GROUP MANAGEMENT 187

# MPI\_GROUP\_TRANSLATE\_RANKS (group1, n, ranks1, group2, ranks2)

IN	group1	group1 (handle)
IN	n	${\rm number\ of\ ranks\ in\ \ ranks1\ and\ ranks2\ arrays\ (integer)}$
IN	ranks1	array of zero or more valid ranks in group1
IN	group2	group2 (handle)
OUT	ranks2	array of corresponding ranks in group2, MPI_UNDEFINED when no correspondence exists.

12

14

15

23

42

```
MPI_GROUP_TRANSLATE_RANKS(GROUP1, N, RANKS1, GROUP2, RANKS2, IERROR)
INTEGER GROUP1, N, RANKS1(*), GROUP2, RANKS2(*), IERROR
```

```
static void MPI::Group::Translate_ranks (const MPI::Group& group1, int n, const int ranks1[], const MPI::Group& group2, int ranks2[])
```

This function is important for determining the relative numbering of the same processes in two different groups. For instance, if one knows the ranks of certain processes in the group of MPI\_COMM\_WORLD, one might want to know their ranks in a subset of that group.

MPI\_PROC\_NULL is a valid rank for input to MPI\_GROUP\_TRANSLATE\_RANKS, which returns MPI\_PROC\_NULL as the translated rank.

# MPI\_GROUP\_COMPARE(group1, group2, result)

IN	group1	first group (handle)
IN	group2	second group (handle)
OUT	result	result (integer)

int MPI\_Group\_compare(MPI\_Group group1, MPI\_Group group2, int \*result)

```
MPI_GROUP_COMPARE(GROUP1, GROUP2, RESULT, IERROR)
INTEGER GROUP1, GROUP2, RESULT, IERROR
```

MPI\_IDENT results if the group members and group order is exactly the same in both groups. This happens for instance if group1 and group2 are the same handle. MPI\_SIMILAR results if the group members are the same but the order is different. MPI\_UNEQUAL results otherwise.

# 6.3.2 Group Constructors

Group constructors are used to subset and superset existing groups. These constructors construct new groups from existing groups. These are local operations, and distinct groups may be defined on different processes; a process may also define a group that does not include itself. Consistent definitions are required when groups are used as arguments in communicator-building functions. MPI does not provide a mechanism to build a group

existing groups. (End of rationale.)

188

11

12

13

15

44

47

```
from scratch, but only from other, previously defined groups. The base group, upon which
     all other groups are defined, is the group associated with the initial communicator
     MPI_COMM_WORLD (accessible through the function MPI_COMM_GROUP).
          Rationale. In what follows, there is no group duplication function analogous to
          MPI COMM DUP, defined later in this chapter. There is no need for a group dupli-
          cator. A group, once created, can have several references to it by making copies of
          the handle. The following constructors address the need for subsets and supersets of
          existing groups. (End of rationale.)
10
          Advice to implementors. Each group constructor behaves as if it returned a new
11
          group object. When this new group is a copy of an existing group, then one can
12
          avoid creating such new objects, using a reference-count mechanism. (End of advice
13
          to implementors.)
15
16
17
     MPI_COMM_GROUP(comm, group)
18
       IN
                comm
                                            communicator (handle)
19
20
       OUT
                group
                                            group corresponding to comm (handle)
21
22
     int MPI_Comm_group(MPI_Comm comm, MPI_Group *group)
23
     MPI_COMM_GROUP(COMM, GROUP, IERROR)
24
         INTEGER COMM, GROUP, IERROR
25
     MPI::Group MPI::Comm::Get_group() const
27
         MPI_COMM_GROUP returns in group a handle to the group of comm.
28
29
30
     MPI_GROUP_UNION(group1, group2, newgroup)
32
       IN
                group1
                                            first group (handle)
33
       IN
                group2
                                            second group (handle)
34
       OUT
                                            union group (handle)
                newgroup
35
36
     int MPI_Group_union(MPI_Group group1, MPI_Group group2,
                    MPI_Group *newgroup)
39
     MPI_GROUP_UNION(GROUP1, GROUP2, NEWGROUP, IERROR)
40
         INTEGER GROUP1, GROUP2, NEWGROUP, IERROR
41
42
     static MPI::Group MPI::Group::Union(const MPI::Group& group1.
                    const MPI::Group& group2)
43
44
```

```
from scratch, but only from other, previously defined groups. The base group, upon which all other groups are defined, is the group associated with the initial communicator MPI_COMM_WORLD (accessible through the function MPI_COMM_GROUP).

Rationale. In what follows, there is no group duplication function analogous to MPI_COMM_DUP, defined later in this chapter. There is no need for a group duplicator. A group, once created, can have several references to it by making copies of the handle. The following constructors address the need for subsets and supersets of
```

Advice to implementors. Each group constructor behaves as if it returned a new group object. When this new group is a copy of an existing group, then one can avoid creating such new objects, using a reference-count mechanism. (End of advice to implementors.)

```
16
     MPI_COMM_GROUP(comm, group)
      IN
                comm
                                          communicator (handle)
      OUT
               group
                                          group corresponding to comm (handle)
     int MPI_Comm_group(MPI_Comm comm, MPI_Group *group)
23
     MPI_COMM_GROUP(COMM, GROUP, IERROR)
24
         INTEGER COMM, GROUP, IERROR
25
     MPI::Group MPI::Comm::Get_group() const
         MPI_COMM_GROUP returns in group a handle to the group of comm.
     MPI_GROUP_UNION(group1, group2, newgroup)
32
                group1
                                          first group (handle)
33
      IN
               group2
                                          second group (handle)
      OUT
                                          union group (handle)
               newgroup
35
     int MPI_Group_union(MPI_Group group1, MPI_Group group2,
                   MPI_Group *newgroup)
     MPI_GROUP_UNION(GROUP1, GROUP2, NEWGROUP, IERROR)
         INTEGER GROUP1, GROUP2, NEWGROUP, IERROR
41
     static MPI::Group MPI::Group::Union(const MPI::Group& group1,
```

const MPI::Group& group2)

```
MPI_GROUP_INTERSECTION(group1, group2, newgroup)
           group1
                                      first group (handle)
  IN
           group2
                                       second group (handle)
                                      intersection group (handle)
  OUT
           newgroup
int MPI Group intersection (MPI Group group1, MPI Group group2,
               MPI_Group *newgroup)
MPI_GROUP_INTERSECTION(GROUP1, GROUP2, NEWGROUP, IERROR)
    INTEGER GROUP1, GROUP2, NEWGROUP, IERROR
static MPI::Group MPI::Group::Intersect(const MPI::Group& group1,
               const MPI::Group& group2)
MPI_GROUP_DIFFERENCE(group1, group2, newgroup)
                                      first group (handle)
           group1
  IN
           group2
                                       second group (handle)
  OUT
           newgroup
                                      difference group (handle)
int MPI_Group_difference(MPI_Group group1, MPI_Group group2,
               MPI Group *newgroup)
MPI_GROUP_DIFFERENCE(GROUP1, GROUP2, NEWGROUP, IERROR)
    INTEGER GROUP1, GROUP2, NEWGROUP, IERROR
static MPI::Group MPI::Group::Difference(const MPI::Group& group1,
               const MPI::Group& group2)
The set-like operations are defined as follows:
union All elements of the first group (group1), followed by all elements of second group
     (group2) not in first.
intersect all elements of the first group that are also in the second group, ordered as in
difference all elements of the first group that are not in the second group, ordered as in
     the first group.
                                                                                       40
Note that for these operations the order of processes in the output group is determined
primarily by order in the first group (if possible) and then, if necessary, by order in the
                                                                                       41
                                                                                        42
second group. Neither union nor intersection are commutative, but both are associative.
    The new group can be empty, that is, equal to MPI_GROUP_EMPTY.
                                                                                        43
```

MPI\_GROUP\_INTERSECTION(group1, group2, newgroup) group1 first group (handle) IN group2 second group (handle) OUT intersection group (handle) newgroup int MPI Group intersection (MPI Group group1, MPI Group group2, MPI\_Group \*newgroup) MPI\_GROUP\_INTERSECTION(GROUP1, GROUP2, NEWGROUP, IERROR) INTEGER GROUP1, GROUP2, NEWGROUP, IERROR static MPI::Group MPI::Group::Intersect(const MPI::Group& group1, const MPI::Group& group2) MPI\_GROUP\_DIFFERENCE(group1, group2, newgroup) first group (handle) group1 IN group2 second group (handle) OUT newgroup difference group (handle) int MPI\_Group\_difference(MPI\_Group group1, MPI\_Group group2, MPI Group \*newgroup) MPI\_GROUP\_DIFFERENCE(GROUP1, GROUP2, NEWGROUP, IERROR) INTEGER GROUP1, GROUP2, NEWGROUP, IERROR static MPI::Group MPI::Group::Difference(const MPI::Group& group1, const MPI::Group& group2) The set-like operations are defined as follows: union All elements of the first group (group1), followed by all elements of second group (group2) not in first. intersect all elements of the first group that are also in the second group, ordered as in first group. difference all elements of the first group that are not in the second group, ordered as in the first group. Note that for these operations the order of processes in the output group is determined primarily by order in the first group (if possible) and then, if necessary, by order in the

second group. Neither union nor intersection are commutative, but both are associative.

The new group can be empty, that is, equal to MPI\_GROUP\_EMPTY.

6.3. GROUP MANAGEMENT

14

15

16 17

22

23 24

27

32

33

35

36

39 40

41

42

43

44

45 47 14

15

17

24

31

40

41

47

```
MPI_GROUP_INCL(group, n, ranks, newgroup)
```

IN group group (handle)	
IN n number of elements in array ranks (and newgroup) (integer)	d size of
IN ranks ranks of processes in group to appear in newgroup (array of integers)	in
OUT newgroup new group derived from above, in the ord ranks (handle)	der defined by

int MPI\_Group\_incl(MPI\_Group group, int n, int \*ranks, MPI\_Group \*newgroup) MPI\_GROUP\_INCL(GROUP, N, RANKS, NEWGROUP, IERROR) INTEGER GROUP, N. RANKS(\*), NEWGROUP, IERROR

MPI::Group MPI::Group::Incl(int n, const int ranks[]) const

The function MPI GROUP INCL creates a group newgroup that consists of the n processes in group with ranks rank[0],..., rank[n-1]; the process with rank i in newgroup is the process with rank ranks[i] in group. Each of the n elements of ranks must be a valid rank in group and all elements must be distinct, or else the program is erroneous. If n = 0, then newgroup is MPI GROUP EMPTY. This function can, for instance, be used to reorder the elements of a group. See also MPI\_GROUP\_COMPARE.

# MPI\_GROUP\_EXCL(group, n, ranks, newgroup)

IN	group	group (handle)
IN	n	number of elements in array ranks (integer) $$
IN	ranks	array of integer ranks in $\operatorname{group}$ not to appear in $\operatorname{newgroup}$
OUT	newgroup	new group derived from above, preserving the order defined by <code>group</code> (handle)

int MPI\_Group\_excl(MPI\_Group group, int n, int \*ranks, MPI\_Group \*newgroup)

```
MPI_GROUP_EXCL(GROUP, N, RANKS, NEWGROUP, IERROR)
    INTEGER GROUP, N, RANKS(*), NEWGROUP, IERROR
```

MPI::Group MPI::Group::Excl(int n, const int ranks[]) const

The function MPI\_GROUP\_EXCL creates a group of processes newgroup that is obtained by deleting from group those processes with ranks ranks[0] .... ranks[n-1]. The ordering of processes in newgroup is identical to the ordering in group. Each of the n elements of ranks must be a valid rank in group and all elements must be distinct; otherwise, the program is erroneous. If n = 0, then newgroup is identical to group.

```
MPI_GROUP_INCL(group, n, ranks, newgroup)
 IN
                                        group (handle)
           group
 IN
           n
                                        number of elements in array ranks (and size of
                                        newgroup) (integer)
 IN
           ranks
                                        ranks of processes in group to appear in
                                        newgroup (array of integers)
 OUT
                                        new group derived from above, in the order defined by
           newgroup
                                        ranks (handle)
int MPI_Group_incl(MPI_Group group, int n, int *ranks, MPI_Group *newgroup)
MPI_GROUP_INCL(GROUP, N, RANKS, NEWGROUP, IERROR)
```

MPI::Group MPI::Group::Incl(int n, const int ranks[]) const

INTEGER GROUP, N. RANKS(\*), NEWGROUP, IERROR

The function MPI GROUP INCL creates a group newgroup that consists of the n processes in group with ranks rank[0],..., rank[n-1]; the process with rank i in newgroup is the process with rank ranks[i] in group. Each of the n elements of ranks must be a valid rank in group and all elements must be distinct, or else the program is erroneous. If n = 0, then newgroup is MPI GROUP EMPTY. This function can, for instance, be used to reorder the elements of a group. See also MPI\_GROUP\_COMPARE.

# MPI\_GROUP\_EXCL(group, n, ranks, newgroup)

```
IN
          group
                                         group (handle)
IN
          n
                                         number of elements in array ranks (integer)
IN
          ranks
                                         array of integer ranks in group not to appear in
                                         newgroup
OUT
          newgroup
                                         new group derived from above, preserving the order
                                         defined by group (handle)
```

int MPI\_Group\_excl(MPI\_Group group, int n, int \*ranks, MPI\_Group \*newgroup)

```
MPI_GROUP_EXCL(GROUP, N, RANKS, NEWGROUP, IERROR)
   INTEGER GROUP, N, RANKS(*), NEWGROUP, IERROR
```

MPI::Group MPI::Group::Excl(int n, const int ranks[]) const

The function MPI\_GROUP\_EXCL creates a group of processes newgroup that is obtained by deleting from group those processes with ranks ranks[0] .... ranks[n-1]. The ordering of processes in newgroup is identical to the ordering in group. Each of the n elements of ranks must be a valid rank in group and all elements must be distinct; otherwise, the program is erroneous. If n = 0, then newgroup is identical to group.

6.3. GROUP MANAGEMENT 191

MPI\_GROUP\_RANGE\_INCL(group, n, ranges, newgroup)

IN	group	group (handle)
IN	n	number of triplets in array ranges (integer)
IN	ranges	a one-dimensional array of integer triplets, of the form (first rank, last rank, stride) indicating ranks in group of processes to be included in newgroup
OUT	newgroup	new group derived from above, in the order defined by

ranges (handle)

MPI\_GROUP\_RANGE\_INCL(GROUP, N, RANGES, NEWGROUP, IERROR)
INTEGER GROUP, N, RANGES(3,\*), NEWGROUP, IERROR

MPI::Group MPI::Group::Range\_incl(int n, const int ranges[][3]) const

If ranges consist of the triplets

$$(first_1, last_1, stride_1), ..., (first_n, last_n, stride_n)$$

then newgroup consists of the sequence of processes in group with ranks

$$first_1, first_1 + stride_1, ..., first_1 + \left\lfloor \frac{last_1 - first_1}{stride_1} \right\rfloor stride_1, ...$$
  
 $first_n, first_n + stride_n, ..., first_n + \left\lfloor \frac{last_n - first_n}{stride_n} \right\rfloor stride_n.$ 

Each computed rank must be a valid rank in group and all computed ranks must be distinct, or else the program is erroneous. Note that we may have  $first_i > last_i$ , and  $stride_i$  may be negative, but cannot be zero.

The functionality of this routine is specified to be equivalent to expanding the array of ranges to an array of the included ranks and passing the resulting array of ranks and other arguments to MPI\_GROUP\_INCL. A call to MPI\_GROUP\_INCL is equivalent to a call to MPI\_GROUP\_RANGE\_INCL with each rank i in ranks replaced by the triplet (i,i,1) in the argument ranges.

# MPI\_GROUP\_RANGE\_EXCL(group, n, ranges, newgroup)

IN	group	group (handle)	3
IN	n	number of elements in array ranges (integer)	4
IN	ranges	a one-dimensional array of integer triplets of the form (first rank, last rank, stride), indicating the ranks in group of processes to be excluded from the output group newgroup.	4 4
OUT	newgroup	new group derived from above, preserving the order in group (handle)	4

6.3. GROUP MANAGEMENT 191

MPI\_GROUP\_RANGE\_INCL(group, n, ranges, newgroup)

IN	group	group (handle)
IN	n	number of triplets in array ranges (integer)
IN	ranges	a one-dimensional array of integer triplets, of the form (first rank, last rank, stride) indicating ranks in group of processes to be included in newgroup
OUT	newgroup	new group derived from above, in the order defined by ranges (handle)

MPI\_GROUP\_RANGE\_INCL(GROUP, N, RANGES, NEWGROUP, IERROR)
INTEGER GROUP, N, RANGES(3,\*), NEWGROUP, IERROR

MPI::Group MPI::Group::Range\_incl(int n, const int ranges[][3]) const

If ranges consist of the triplets

$$(first_1, last_1, stride_1), ..., (first_n, last_n, stride_n)$$

then newgroup consists of the sequence of processes in group with ranks

$$first_1, first_1 + stride_1, ..., first_1 + \left\lfloor \frac{last_1 - first_1}{stride_1} \right\rfloor stride_1, ...$$

$$first_n, first_n + stride_n, ..., first_n + \left\lfloor \frac{last_n - first_n}{stride_n} \right\rfloor stride_n.$$

Each computed rank must be a valid rank in group and all computed ranks must be distinct, or else the program is erroneous. Note that we may have  $first_i > last_i$ , and  $stride_i$  may be negative, but cannot be zero.

The functionality of this routine is specified to be equivalent to expanding the array of ranges to an array of the included ranks and passing the resulting array of ranks and other arguments to MPI\_GROUP\_INCL. A call to MPI\_GROUP\_INCL is equivalent to a call to MPI\_GROUP\_RANGE\_INCL with each rank i in ranks replaced by the triplet (i,i,1) in the argument ranges.

# MPI\_GROUP\_RANGE\_EXCL(group, n, ranges, newgroup)

IN	group	group (handle)
IN	n	number of elements in array ranges (integer)
IN	ranges	a one-dimensional array of integer triplets of the form (first rank, last rank, stride), indicating the ranks in group of processes to be excluded from the output group newgroup.
OUT	newgroup	new group derived from above, preserving the order in ${\sf group}$ (handle)

```
192
```

16

17

18

20

21

22

23

24

26

28 29

30

32

33

34 35

39

40

41

42

43

44

45

46

47

```
int MPI_Group_range_excl(MPI_Group group, int n, int ranges[][3],
             MPI_Group *newgroup)
```

MPI GROUP RANGE EXCL(GROUP, N. RANGES, NEWGROUP, IERROR) INTEGER GROUP, N, RANGES(3,\*), NEWGROUP, IERROR

MPI::Group MPI::Group::Range\_excl(int n, const int ranges[][3]) const

Each computed rank must be a valid rank in group and all computed ranks must be distinct, or else the program is erroneous.

The functionality of this routine is specified to be equivalent to expanding the array of ranges to an array of the excluded ranks and passing the resulting array of ranks and other arguments to MPI\_GROUP\_EXCL. A call to MPI\_GROUP\_EXCL is equivalent to a call to MPI GROUP RANGE EXCL with each rank i in ranks replaced by the triplet (i.i.1) in the argument ranges.

The range operations do not explicitly enumerate ranks, and therefore are more scalable if implemented efficiently. Hence, we recommend MPI programmers to use them whenever possible, as high-quality implementations will take advantage of this fact. (End of advice to users.)

Advice to implementors. The range operations should be implemented, if possible, without enumerating the group members, in order to obtain better scalability (time and space). (End of advice to implementors.)

# 6.3.3 Group Destructors

```
MPI GROUP FREE(group)
 INOUT group
                                   group (handle)
int MPI_Group_free(MPI_Group *group)
MPI_GROUP_FREE(GROUP, IERROR)
    INTEGER GROUP, IERROR
void MPI::Group::Free()
```

This operation marks a group object for deallocation. The handle group is set to MPI\_GROUP\_NULL by the call. Any on-going operation using this group will complete normally.

Advice to implementors. One can keep a reference count that is incremented for each call to MPI\_COMM\_GROUP, MPI\_COMM\_CREATE and MPI\_COMM\_DUP, and decremented for each call to MPI\_GROUP\_FREE or MPI\_COMM\_FREE; the group object is ultimately deallocated when the reference count drops to zero. (End of advice to implementors.)

```
int MPI_Group_range_excl(MPI_Group group, int n, int ranges[][3],
             MPI_Group *newgroup)
MPI GROUP RANGE EXCL(GROUP, N. RANGES, NEWGROUP, IERROR)
   INTEGER GROUP, N, RANGES(3,*), NEWGROUP, IERROR
```

Each computed rank must be a valid rank in group and all computed ranks must be distinct, or else the program is erroneous.

MPI::Group MPI::Group::Range\_excl(int n, const int ranges[][3]) const

The functionality of this routine is specified to be equivalent to expanding the array of ranges to an array of the excluded ranks and passing the resulting array of ranks and other arguments to MPI\_GROUP\_EXCL. A call to MPI\_GROUP\_EXCL is equivalent to a call to MPI GROUP RANGE EXCL with each rank i in ranks replaced by the triplet (i.i.1) in the argument ranges.

The range operations do not explicitly enumerate ranks, and therefore are more scalable if implemented efficiently. Hence, we recommend MPI programmers to use them whenenever possible, as high-quality implementations will take advantage of this fact. (End of advice to users.)

Advice to implementors. The range operations should be implemented, if possible, without enumerating the group members, in order to obtain better scalability (time and space). (End of advice to implementors.)

# 6.3.3 Group Destructors

15

16

17

22

23

39

40

41

42

44

45

46

47

```
MPI GROUP FREE(group)
 INOUT group
                                   group (handle)
int MPI_Group_free(MPI_Group *group)
MPI_GROUP_FREE(GROUP, IERROR)
   INTEGER GROUP, IERROR
void MPI::Group::Free()
```

This operation marks a group object for deallocation. The handle group is set to MPI\_GROUP\_NULL by the call. Any on-going operation using this group will complete normally.

Advice to implementors. One can keep a reference count that is incremented for each call to MPI\_COMM\_GROUP, MPI\_COMM\_CREATE and MPI\_COMM\_DUP, and decremented for each call to MPI\_GROUP\_FREE or MPI\_COMM\_FREE; the group object is ultimately deallocated when the reference count drops to zero. (End of advice to implementors.)

# 6.4 Communicator Management

This section describes the manipulation of communicators in MPI. Operations that access communicators are local and their execution does not require interprocess communication.

Operations that create communicators are collective and may require interprocess communication.

193

11

Advice to implementors. High-quality implementations should amortize the overheads associated with the creation of communicators (for the same group, or subsets thereof) over several calls, by allocating multiple contexts with one collective communication. (End of advice to implementors.)

# 6.4.1 Communicator Accessors

The following are all local operations.

# MPI\_COMM\_SIZE(comm, size)

IN comm communicator (handle)

OUT size number of processes in the group of comm (integer)

int MPI\_Comm\_size(MPI\_Comm comm, int \*size)

MPI\_COMM\_SIZE(COMM, SIZE, IERROR)
INTEGER COMM, SIZE, IERROR

int MPI::Comm::Get\_size() const

Rationale. This function is equivalent to accessing the communicator's group with MPI\_COMM\_GROUP (see above), computing the size using MPI\_GROUP\_SIZE, and then freeing the temporary group via MPI\_GROUP\_FREE. However, this function is so commonly used, that this shortcut was introduced. (End of rationale.)

Advice to users. This function indicates the number of processes involved in a communicator. For MPI\_COMM\_WORLD, it indicates the total number of processes available (for this version of MPI, there is no standard way to change the number of processes once initialization has taken place).

This call is often used with the next call to determine the amount of concurrency available for a specific library or program. The following call, MPI\_COMM\_RANK indicates the rank of the process that calls it in the range from 0...size-1, where size is the return value of MPI\_COMM\_SIZE.(End of advice to users.)

# MPI\_COMM\_RANK(comm, rank)

IN comm communicator (handle)

OUT rank rank of the calling process in group of comm (integer)

# 6.4 Communicator Management

This section describes the manipulation of communicators in MPI. Operations that access communicators are local and their execution does not require interprocess communication.

Operations that create communicators are collective and may require interprocess communication.

Advice to implementors. High-quality implementations should amortize the overheads associated with the creation of communicators (for the same group, or subsets thereof) over several calls, by allocating multiple contexts with one collective communication. (End of advice to implementors.)

# 6.4.1 Communicator Accessors

The following are all local operations.

MPI\_COMM\_SIZE(comm, size)

IN comm communicator (handle)

OUT size number of processes in the group of comm (integer)

int MPI\_Comm\_size(MPI\_Comm comm, int \*size)

MPI\_COMM\_SIZE(COMM, SIZE, IERROR)
INTEGER COMM, SIZE, IERROR

int MPI::Comm::Get\_size() const

Rationale. This function is equivalent to accessing the communicator's group with MPI\_COMM\_GROUP (see above), computing the size using MPI\_GROUP\_SIZE, and then freeing the temporary group via MPI\_GROUP\_FREE. However, this function is so commonly used, that this shortcut was introduced. (End of rationale.)

Advice to users. This function indicates the number of processes involved in a communicator. For MPI\_COMM\_WORLD, it indicates the total number of processes available (for this version of MPI, there is no standard way to change the number of processes once initialization has taken place).

This call is often used with the next call to determine the amount of concurrency available for a specific library or program. The following call, MPI\_COMM\_RANK indicates the rank of the process that calls it in the range from 0...size-1, where size is the return value of MPI\_COMM\_SIZE.(End of advice to users.)

MPI COMM RANK(comm. rank)

IN comm communicator (handle)

OUT rank rank of the calling process in group of comm (integer)

11

12

13

14

15

16

17

18

20

22

23 24

25

29

30

33

34

35

36

39

41

42

44

45

46

47

```
int MPI_Comm_rank(MPI_Comm comm, int *rank)
MPI_COMM_RANK(COMM, RANK, IERROR)
    INTEGER COMM, RANK, IERROR
```

int MPI::Comm::Get rank() const

Rationale. This function is equivalent to accessing the communicator's group with MPI\_COMM\_GROUP (see above), computing the rank using MPI\_GROUP\_RANK, and then freeing the temporary group via MPI\_GROUP\_FREE. However, this function is so commonly used, that this shortcut was introduced. (End of rationale.)

Advice to users. This function gives the rank of the process in the particular communicator's group. It is useful, as noted above, in conjunction with MPI\_COMM\_SIZE.

Many programs will be written with the master-slave model, where one process (such as the rank-zero process) will play a supervisory role, and the other processes will serve as compute nodes. In this framework, the two preceding calls are useful for determining the roles of the various processes of a communicator. (*End of advice to users.*)

# MPI\_COMM\_COMPARE(comm1, comm2, result)

```
    IN
    comm1
    first communicator (handle)

    IN
    comm2
    second communicator (handle)

    OUT
    result
    result (integer)
```

int MPI\_Comm\_compare(MPI\_Comm comm1,MPI\_Comm comm2, int \*result)

```
MPI_COMM_COMPARE(COMM1, COMM2, RESULT, IERROR)
INTEGER COMM1, COMM2, RESULT, IERROR
```

MPI\_IDENT results if and only if comm1 and comm2 are handles for the same object (identical groups and same contexts). MPI\_CONGRUENT results if the underlying groups are identical in constituents and rank order; these communicators differ only by context. MPI\_SIMILAR results if the group members of both communicators are the same but the rank order differs. MPI\_UNEQUAL results otherwise.

# 6.4.2 Communicator Constructors

The following are collective functions that are invoked by all processes in the group or groups associated with comm.

Rationale. Note that there is a chicken-and-egg aspect to MPI in that a communicator is needed to create a new communicator. The base communicator for all MPI communicators is predefined outside of MPI, and is MPI\_COMM\_WORLD. This model was arrived at after considerable debate, and was chosen to increase "safety" of programs written in MPI. (End of rationale.)

```
int MPI_Comm_rank(MPI_Comm comm, int *rank)

MPI_COMM_RANK(COMM, RANK, IERROR)

INTEGER COMM, RANK, IERROR

int MPI::Comm::Get_rank() const
```

12

14

15

17

22

24

35

44

45

46

47

IN

Rationale. This function is equivalent to accessing the communicator's group with MPI\_COMM\_GROUP (see above), computing the rank using MPI\_GROUP\_RANK, and then freeing the temporary group via MPI\_GROUP\_FREE. However, this function is so commonly used, that this shortcut was introduced. (End of rationale.)

Advice to users. This function gives the rank of the process in the particular communicator's group. It is useful, as noted above, in conjunction with MPI\_COMM\_SIZE.

first communicator (handle)

Many programs will be written with the master-slave model, where one process (such as the rank-zero process) will play a supervisory role, and the other processes will serve as compute nodes. In this framework, the two preceding calls are useful for determining the roles of the various processes of a communicator. (End of advice to users.)

# MPI\_COMM\_COMPARE(comm1, comm2, result)

comm1

```
IN comm2 second communicator (handle)
OUT result result (integer)

int MPI_Comm_compare(MPI_Comm comm1,MPI_Comm comm2, int *result)
MPI_COMM_COMPARE(COMM1, COMM2, RESULT, IERROR)
INTEGER COMM1, COMM2, RESULT, IERROR
```

static int MPI::Comm::Compare(const MPI::Comm& comm1, const MPI::Comm& comm2)

MPI\_IDENT results if and only if comm1 and comm2 are handles for the same object (identical groups and same contexts). MPI\_CONGRUENT results if the underlying groups are identical in constituents and rank order; these communicators differ only by context. MPI\_SIMILAR results if the group members of both communicators are the same but the rank order differs. MPI\_UNEQUAL results otherwise.

# 6.4.2 Communicator Constructors

The following are collective functions that are invoked by all processes in the group or groups associated with comm.

Rationale. Note that there is a chicken-and-egg aspect to MPI in that a communicator is needed to create a new communicator. The base communicator for all MPI communicators is predefined outside of MPI, and is MPI\_COMM\_WORLD. This model was arrived at after considerable debate, and was chosen to increase "safety" of programs written in MPI. (End of rationale.)

The MPI interface provides four communicator construction routines that apply to both intracommunicators and intercommunicators. The construction routine

MPI INTERCOMM CREATE (discussed later) applies only to intercommunicators.

195

11

12

3.4

An intracommunicator involves a single group while an intercommunicator involves two groups. Where the following discussions address intercommunicator semantics, the two groups in an intercommunicator are called the *left* and *right* groups. A process in an intercommunicator is a member of either the left or the right group. From the point of view of that process, the group that the process is a member of is called the *local* group; the other group (relative to that process) is the *remote* group. The left and right group labels give us a way to describe the two groups in an intercommunicator that is not relative to any particular process (as the local and remote groups are).

```
MPI_COMM_DUP(comm, newcomm)
                                   communicator (handle)
          comm
 OUT
          newcomm
                                   copy of comm (handle)
int MPI_Comm_dup(MPI_Comm comm, MPI_Comm *newcomm)
MPI COMM DUP(COMM, NEWCOMM, IERROR)
   INTEGER COMM, NEWCOMM, IERROR
MPI::Intracomm MPI::Intracomm::Dup() const
MPI::Intercomm MPI::Intercomm::Dup() const
MPI::Cartcomm MPI::Cartcomm::Dup() const
MPI::Graphcomm MPI::Graphcomm::Dup() const
MPI::Comm& MPI::Comm::Clone() const = 0
MPI::Intracomm& MPI::Intracomm::Clone() const
MPI::Intercomm& MPI::Intercomm::Clone() const
MPI::Cartcomm& MPI::Cartcomm::Clone() const
MPI::Graphcomm& MPI::Graphcomm::Clone() const
```

MPI\_COMM\_DUP Duplicates the existing communicator comm with associated key values. For each key value, the respective copy callback function determines the attribute value associated with this key in the new communicator; one particular action that a copy callback may take is to delete the attribute from the new communicator. Returns in newcomm a new communicator with the same group or groups, any copied cached information, but a new context (see Section 6.7.1). Please see Section 16.1.7 on page 455 for further discussion about the C++ bindings for Dup() and Clone().

Advice to users. This operation is used to provide a parallel library call with a duplicate communication space that has the same properties as the original communicator. This includes any attributes (see below), and topologies (see Chapter 7). This call is valid even if there are pending point-to-point communications involving the communicator comm. A typical call might involve a MPI\_COMM\_DUP at the beginning of

The MPI interface provides four communicator construction routines that apply to both intracommunicators and intercommunicators. The construction routine MPI\_INTERCOMM\_CREATE (discussed later) applies only to intercommunicators.

An intracommunicator involves a single group while an intercommunicator involves two groups. Where the following discussions address intercommunicator semantics, the two groups in an intercommunicator are called the *left* and *right* groups. A process in an intercommunicator is a member of either the left or the right group. From the point of view of that process, the group that the process is a member of is called the *local* group; the other group (relative to that process) is the *remote* group. The left and right group labels give us a way to describe the two groups in an intercommunicator that is not relative to any particular process (as the local and remote groups are).

```
MPI_COMM_DUP(comm, newcomm)
 IN
                                   communicator (handle)
          comm
 OUT
          newcomm
                                   copy of comm (handle)
int MPI_Comm_dup(MPI_Comm comm, MPI_Comm *newcomm)
MPI COMM DUP(COMM, NEWCOMM, IERROR)
   INTEGER COMM, NEWCOMM, IERROR
MPI::Intracomm MPI::Intracomm::Dup() const
MPI::Intercomm MPI::Intercomm::Dup() const
MPI::Cartcomm MPI::Cartcomm::Dup() const
MPI::Graphcomm MPI::Graphcomm::Dup() const
MPI::Comm& MPI::Comm::Clone() const = 0
MPI::Intracomm& MPI::Intracomm::Clone() const
MPI::Intercomm& MPI::Intercomm::Clone() const
MPI::Cartcomm& MPI::Cartcomm::Clone() const
MPI::Graphcomm& MPI::Graphcomm::Clone() const
```

MPI\_COMM\_DUP Duplicates the existing communicator comm with associated key values. For each key value, the respective copy callback function determines the attribute value associated with this key in the new communicator; one particular action that a copy callback may take is to delete the attribute from the new communicator. Returns in newcomm a new communicator with the same group or groups, any copied cached information, but a new context (see Section 6.7.1). Please see Section 16.1.7 on page 455 for further discussion about the C++ bindings for Dup() and Clone().

Advice to users. This operation is used to provide a parallel library call with a duplicate communication space that has the same properties as the original communicator. This includes any attributes (see below), and topologies (see Chapter 7). This call is valid even if there are pending point-to-point communications involving the communicator comm. A typical call might involve a MPI\_COMM\_DUP at the beginning of

the parallel call, and an MPI COMM FREE of that duplicated communicator at the end of the call. Other models of communicator management are also possible.

This call applies to both intra- and inter-communicators. (End of advice to users.)

Advice to implementors. One need not actually copy the group information, but only add a new reference and increment the reference count. Copy on write can be used for the cached information (End of advice to implementors.)

10

12

13

14

15

16 17

18

20

21

22 23

24

25

27

29

30 31

32

33 34

35

36

37

39

40

41

42

43

44

45

46

47

# MPI\_COMM\_CREATE(comm, group, newcomm)

IN	comm	communicator (handle)
IN	group	Group, which is a subset of the group of comm (handle)
OUT	newcomm	new communicator (handle)

int MPI\_Comm\_create(MPI\_Comm comm, MPI\_Group group, MPI\_Comm \*newcomm)

```
MPI_COMM_CREATE(COMM, GROUP, NEWCOMM, IERROR)
   INTEGER COMM, GROUP, NEWCOMM, IERROR
```

MPI::Intercomm MPI::Intercomm::Create(const MPI::Group& group) const

MPI::Intracomm MPI::Intracomm::Create(const MPI::Group& group) const

If comm is an intra-communicator, this function creates a new communicator newcomm with communication group defined by group and a new context. No cached information propagates from comm to newcomm. The function returns MPI\_COMM\_NULL to processes that are not in group. The call is erroneous if not all group arguments have the same value, or if group is not a subset of the group associated with comm. Note that the call is to be executed by all processes in comm, even if they do not belong to the new group.

Rationale. The requirement that the entire group of comm participate in the call stems from the following considerations:

- It allows the implementation to layer MPI\_COMM\_CREATE on top of regular collective communications.
- It provides additional safety, in particular in the case where partially overlapping groups are used to create new communicators.
- It permits implementations sometimes to avoid communication related to context creation.

(End of rationale.)

Advice to users. MPI\_COMM\_CREATE provides a means to subset a group of processes for the purpose of separate MIMD computation, with separate communication space. newcomm, which emerges from MPI\_COMM\_CREATE can be used in subsequent calls to MPI\_COMM\_CREATE (or other communicator constructors) further to subdivide a computation into parallel sub-computations. A more general service is provided by MPI\_COMM\_SPLIT, below. (End of advice to users.)

the parallel call, and an MPI COMM FREE of that duplicated communicator at the

CHAPTER 6. GROUPS, CONTEXTS, COMMUNICATORS, AND CACHING

end of the call. Other models of communicator management are also possible. This call applies to both intra- and inter-communicators. (End of advice to users.)

Advice to implementors. One need not actually copy the group information, but only add a new reference and increment the reference count. Copy on write can be used for the cached information. (End of advice to implementors.)

12

13

14

15

24

34

35

40

41

42

43

44

45

46

47

# MPI\_COMM\_CREATE(comm, group, newcomm)

INTEGER COMM, GROUP, NEWCOMM, IERROR

```
IN
                                     communicator (handle)
           comm
 IN
                                     Group, which is a subset of the group of
           group
                                     comm (handle)
                                     new communicator (handle)
 OUT
           newcomm
int MPI_Comm_create(MPI_Comm comm, MPI_Group group, MPI_Comm *newcomm)
MPI_COMM_CREATE(COMM, GROUP, NEWCOMM, IERROR)
```

```
MPI::Intercomm MPI::Intercomm::Create(const MPI::Group& group) const
```

MPI::Intracomm MPI::Intracomm::Create(const MPI::Group& group) const

If comm is an intra-communicator, this function creates a new communicator newcomm with communication group defined by group and a new context. No cached information propagates from comm to newcomm. The function returns MPI\_COMM\_NULL to processes that are not in group. The call is erroneous if not all group arguments have the same value, or if group is not a subset of the group associated with comm. Note that the call is to be executed by all processes in comm, even if they do not belong to the new group.

Rationale. The requirement that the entire group of comm participate in the call stems from the following considerations:

- It allows the implementation to layer MPI\_COMM\_CREATE on top of regular collective communications.
- It provides additional safety, in particular in the case where partially overlapping groups are used to create new communicators.
- It permits implementations sometimes to avoid communication related to context creation.

(End of rationale.)

Advice to users. MPI\_COMM\_CREATE provides a means to subset a group of processes for the purpose of separate MIMD computation, with separate communication space. newcomm, which emerges from MPI\_COMM\_CREATE can be used in subsequent calls to MPI\_COMM\_CREATE (or other communicator constructors) further to subdivide a computation into parallel sub-computations. A more general service is provided by MPI\_COMM\_SPLIT, below. (End of advice to users.)

Advice to implementors. Since all processes calling MPI\_COMM\_DUP or MPI\_COMM\_CREATE provide the same group argument, it is theoretically possible to agree on a group-wide unique context with no communication. However, local execution of these functions requires use of a larger context name space and reduces error checking. Implementations may strike various compromises between these conflicting goals, such as bulk allocation of multiple contexts in one collective operation.

197

11

22 23

Important: If new communicators are created without synchronizing the processes involved then the communication system should be able to cope with messages arriving in a context that has not vet been allocated at the receiving process. (End of advice to implementors.)

If comm is an intercommunicator, then the output communicator is also an intercommunicator where the local group consists only of those processes contained in group (see Figure 6.1). The group argument should only contain those processes in the local group of the input intercommunicator that are to be a part of newcomm. If either group does not specify at least one process in the local group of the intercommunicator, or if the calling process is not included in the group, MPI\_COMM\_NULL is returned.

Rationale. In the case where either the left or right group is empty, a null communicator is returned instead of an intercommunicator with MPI GROUP EMPTY because the side with the empty group must return MPI\_COMM\_NULL. (End of rationale.)

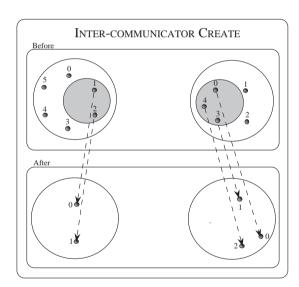


Figure 6.1: Intercommunicator create using MPI\_COMM\_CREATE extended to intercommunicators. The input groups are those in the grey circle.

Advice to implementors. Since all processes calling MPI\_COMM\_DUP or MPI\_COMM\_CREATE provide the same group argument, it is theoretically possible to agree on a group-wide unique context with no communication. However, local execution of these functions requires use of a larger context name space and reduces error checking. Implementations may strike various compromises between these conflicting goals, such as bulk allocation of multiple contexts in one collective operation.

Important: If new communicators are created without synchronizing the processes involved then the communication system should be able to cope with messages arriving in a context that has not vet been allocated at the receiving process. (End of advice to implementors.)

If comm is an intercommunicator, then the output communicator is also an intercommunicator where the local group consists only of those processes contained in group (see Figure 6.1). The group argument should only contain those processes in the local group of the input intercommunicator that are to be a part of newcomm. If either group does not specify at least one process in the local group of the intercommunicator, or if the calling process is not included in the group, MPI\_COMM\_NULL is returned.

Rationale. In the case where either the left or right group is empty, a null communicator is returned instead of an intercommunicator with MPI GROUP EMPTY because the side with the empty group must return MPI\_COMM\_NULL. (End of rationale.)

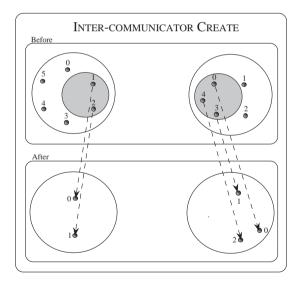


Figure 6.1: Intercommunicator create using MPI\_COMM\_CREATE extended to intercommunicators. The input groups are those in the grev circle.

42

44

45 46

47

**Example 6.1** The following example illustrates how the first node in the left side of an intercommunicator could be joined with all members on the right side of an intercommunicator to form a new intercommunicator.

```
MPI_Comm inter_comm, new_inter_comm;
             MPI_Group local_group, group;
                       rank = 0: /* rank on left side to include in
                                     new inter-comm */
             /* Construct the original intercommunicator: "inter comm" */
10
11
12
             /* Construct the group of processes to be in new
13
                intercommunicator */
14
             if (/* I'm on the left side of the intercommunicator */) {
15
               MPI_Comm_group ( inter_comm, &local_group );
16
               MPI Group incl (local group, 1, &rank, &group):
17
               MPI_Group_free ( &local_group );
18
             }
19
             else
20
               MPI Comm group (inter comm. &group):
21
22
             MPI_Comm_create ( inter_comm, group, &new_inter_comm );
23
             MPI_Group_free( &group );
24
25
26
27
     MPI_COMM_SPLIT(comm, color, key, newcomm)
28
                                          communicator (handle)
      IN
               comm
29
30
      IN
               color
                                          control of subset assignment (integer)
31
       IN
               kev
                                          control of rank assigment (integer)
32
       OUT
               newcomm
                                         new communicator (handle)
33
34
     int MPI_Comm_split(MPI_Comm comm, int color, int key, MPI_Comm *newcomm)
35
     MPI_COMM_SPLIT(COMM, COLOR, KEY, NEWCOMM, IERROR)
         INTEGER COMM, COLOR, KEY, NEWCOMM, IERROR
38
    MPI::Intercomm MPI::Intercomm::Split(int color, int key) const
39
40
    MPI::Intracomm MPI::Intracomm::Split(int color, int key) const
```

This function partitions the group associated with comm into disjoint subgroups, one for each value of color. Each subgroup contains all processes of the same color. Within each subgroup, the processes are ranked in the order defined by the value of the argument key, with ties broken according to their rank in the old group. A new communicator is created for each subgroup and returned in newcomm. A process may supply the color value MPI\_UNDEFINED, in which case newcomm returns MPI\_COMM\_NULL. This is a collective call, but each process is permitted to provide different values for color and key.

**Example 6.1** The following example illustrates how the first node in the left side of an intercommunicator could be joined with all members on the right side of an intercommunicator to form a new intercommunicator.

```
MPI Comm inter_comm, new_inter_comm;
             MPI_Group local_group, group;
                       rank = 0: /* rank on left side to include in
                                     new inter-comm */
             /* Construct the original intercommunicator: "inter_comm" */
11
             /* Construct the group of processes to be in new
                intercommunicator */
14
             if (/* I'm on the left side of the intercommunicator */) {
15
               MPI_Comm_group ( inter_comm, &local_group );
16
               MPI_Group_incl ( local_group, 1, &rank, &group );
17
               MPI_Group_free ( &local_group );
18
             else
               MPI Comm group (inter comm. &group):
21
22
             MPI_Comm_create ( inter_comm, group, &new_inter_comm );
23
             MPI_Group_free( &group );
24
26
     MPI_COMM_SPLIT(comm, color, key, newcomm)
                                         communicator (handle)
      IN
               comm
29
30
      IN
                                         control of subset assignment (integer)
               color
      IN
               kev
                                         control of rank assigment (integer)
      OUT
               newcomm
                                         new communicator (handle)
     int MPI_Comm_split(MPI_Comm comm, int color, int key, MPI_Comm *newcomm)
     MPI COMM SPLIT(COMM, COLOR, KEY, NEWCOMM, IERROR)
        INTEGER COMM, COLOR, KEY, NEWCOMM, IERROR
     MPI::Intercomm MPI::Intercomm::Split(int color, int key) const
     MPI::Intracomm MPI::Intracomm::Split(int color. int key) const
41
```

This function partitions the group associated with comm into disjoint subgroups, one for each value of color. Each subgroup contains all processes of the same color. Within each subgroup, the processes are ranked in the order defined by the value of the argument key, with ties broken according to their rank in the old group. A new communicator is created for each subgroup and returned in newcomm. A process may supply the color value MPI\_UNDEFINED, in which case newcomm returns MPI\_COMM\_NULL. This is a collective call, but each process is permitted to provide different values for color and key.

A call to MPI\_COMM\_CREATE(comm, group, newcomm) is equivalent to a call to MPI\_COMM\_SPLIT(comm, color, key, newcomm), where all members of group provide color = 0 and key = rank in group, and all processes that are not members of group provide color = MPI\_UNDEFINED. The function MPI\_COMM\_SPLIT allows more general partitioning of a group into one or more subgroups with optional reordering.

199

11

23

41

The value of color must be nonnegative.

Advice to users. This is an extremely powerful mechanism for dividing a single communicating group of processes into k subgroups, with k chosen implicitly by the user (by the number of colors asserted over all the processes). Each resulting communicator will be non-overlapping. Such a division could be useful for defining a hierarchy of computations, such as for multigrid, or linear algebra.

Multiple calls to MPI\_COMM\_SPLIT can be used to overcome the requirement that any call have no overlap of the resulting communicators (each process is of only one color per call). In this way, multiple overlapping communication structures can be created. Creative use of the color and key in such splitting operations is encouraged.

Note that, for a fixed color, the keys need not be unique. It is MPI\_COMM\_SPLIT's responsibility to sort processes in ascending order according to this key, and to break ties in a consistent way. If all the keys are specified in the same way, then all the processes in a given color will have the relative rank order as they did in their parent group.

Essentially, making the key value zero for all processes of a given color means that one doesn't really care about the rank-order of the processes in the new communicator. (End of advice to users.)

Rationale. color is restricted to be nonnegative, so as not to confict with the value assigned to MPI UNDEFINED. (End of rationale.)

The result of MPI\_COMM\_SPLIT on an intercommunicator is that those processes on the left with the same color as those processes on the right combine to create a new intercommunicator. The key argument describes the relative rank of processes on each side of the intercommunicator (see Figure 6.2). For those colors that are specified only on one side of the intercommunicator, MPI\_COMM\_NULL is returned. MPI\_COMM\_NULL is also returned to those processes that specify MPI\_UNDEFINED as the color.

**Example 6.2** (Parallel client-server model). The following client code illustrates how clients on the left side of an intercommunicator could be assigned to a single server from a pool of servers on the right side of an intercommunicator.

```
/* Client code */
MPI_Comm multiple_server_comm;
MPI_Comm single_server_comm;
int color, rank, num_servers;

/* Create intercommunicator with clients and servers:
    multiple_server_comm */
```

A call to MPI\_COMM\_CREATE(comm, group, newcomm) is equivalent to a call to MPI\_COMM\_SPLIT(comm, color, key, newcomm), where all members of group provide color = 0 and key = rank in group, and all processes that are not members of group provide color = MPI\_UNDEFINED. The function MPI\_COMM\_SPLIT allows more general partitioning of a group into one or more subgroups with optional reordering.

The value of color must be nonnegative.

Advice to users. This is an extremely powerful mechanism for dividing a single communicating group of processes into k subgroups, with k chosen implicitly by the user (by the number of colors asserted over all the processes). Each resulting communicator will be non-overlapping. Such a division could be useful for defining a hierarchy of computations, such as for multigrid, or linear algebra.

Multiple calls to MPI\_COMM\_SPLIT can be used to overcome the requirement that any call have no overlap of the resulting communicators (each process is of only one color per call). In this way, multiple overlapping communication structures can be created. Creative use of the color and key in such splitting operations is encouraged.

Note that, for a fixed color, the keys need not be unique. It is MPI\_COMM\_SPLIT's responsibility to sort processes in ascending order according to this key, and to break ties in a consistent way. If all the keys are specified in the same way, then all the processes in a given color will have the relative rank order as they did in their parent group.

Essentially, making the key value zero for all processes of a given color means that one doesn't really care about the rank-order of the processes in the new communicator. (End of advice to users.)

Rationale. color is restricted to be nonnegative, so as not to confict with the value assigned to MPI UNDEFINED. (End of rationale.)

The result of MPI\_COMM\_SPLIT on an intercommunicator is that those processes on the left with the same color as those processes on the right combine to create a new intercommunicator. The key argument describes the relative rank of processes on each side of the intercommunicator (see Figure 6.2). For those colors that are specified only on one side of the intercommunicator, MPI\_COMM\_NULL is returned. MPI\_COMM\_NULL is also returned to those processes that specify MPI\_UNDEFINED as the color.

**Example 6.2** (Parallel client-server model). The following client code illustrates how clients on the left side of an intercommunicator could be assigned to a single server from a pool of servers on the right side of an intercommunicator.

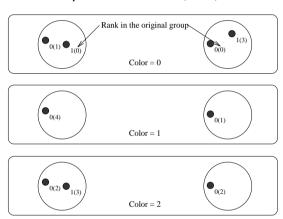
```
/* Client code */
MPI_Comm multiple_server_comm;
MPI_Comm single_server_comm;
int color, rank, num_servers;

/* Create intercommunicator with clients and servers:
    multiple_server_comm */
...
```

• 1(1,0)

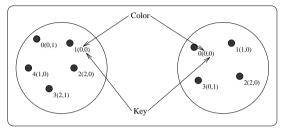
• 2(2,0)

# Input Intercommunicator (comm)



Disjoint output communicators (newcomm) (one per color)

Figure 6.2: Intercommunicator construction achieved by splitting an existing intercommunicator with  $\mathsf{MPI\_COMM\_SPLIT}$  extended to intercommunicators.



# Input Intercommunicator (comm)

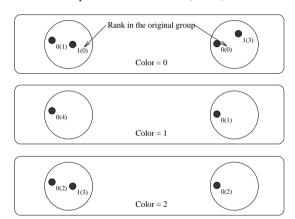


Figure 6.2: Intercommunicator construction achieved by splitting an existing intercommunicator with MPI\_COMM\_SPLIT extended to intercommunicators.

Disjoint output communicators (newcomm)

(one per color)

```
/* Find out the number of servers available */
        MPI_Comm_remote_size ( multiple_server_comm, &num_servers );
        /* Determine my color */
        MPI Comm rank ( multiple server comm. &rank ):
        color = rank % num servers:
        /* Split the intercommunicator */
        MPI_Comm_split ( multiple_server_comm, color, rank,
                         &single_server_comm );
The following is the corresponding server code:
        /* Server code */
        MPI_Comm multiple_client_comm;
        MPI_Comm single_server_comm;
        int
                  rank:
        /* Create intercommunicator with clients and servers:
           multiple_client_comm */
        /* Split the intercommunicator for a single server per group
           of clients */
        MPI Comm rank ( multiple client comm, &rank ):
        MPI Comm split ( multiple client comm, rank, 0.
                         &single_server_comm );
6.4.3 Communicator Destructors
MPI_COMM_FREE(comm)
 INOUT comm
                                   communicator to be destroyed (handle)
int MPI_Comm_free(MPI_Comm *comm)
MPI_COMM_FREE(COMM, IERROR)
   INTEGER COMM, IERROR
void MPI::Comm::Free()
```

This collective operation marks the communication object for deallocation. The handle is set to MPl\_COMM\_NULL. Any pending operations that use this communicator will complete normally; the object is actually deallocated only if there are no other active references to it. This call applies to intra- and inter-communicators. The delete callback functions for all cached attributes (see Section 6.7) are called in arbitrary order.

```
/* Find out the number of servers available */
        MPI_Comm_remote_size ( multiple_server_comm, &num_servers );
        /* Determine my color */
       MPI Comm rank ( multiple server comm. &rank ):
        color = rank % num servers:
       /* Split the intercommunicator */
        MPI_Comm_split ( multiple_server_comm, color, rank,
                         &single_server_comm );
The following is the corresponding server code:
       /* Server code */
       MPI_Comm multiple_client_comm;
       MPI_Comm single_server_comm;
        int
                  rank:
        /* Create intercommunicator with clients and servers:
           multiple_client_comm */
       /* Split the intercommunicator for a single server per group
           of clients */
       MPI_Comm_rank ( multiple_client_comm, &rank );
       MPI Comm split ( multiple client comm, rank, 0.
                         &single_server_comm );
6.4.3 Communicator Destructors
MPI_COMM_FREE(comm)
 INOUT comm
                                   communicator to be destroyed (handle)
int MPI Comm free(MPI Comm *comm)
MPI_COMM_FREE(COMM, IERROR)
    INTEGER COMM, IERROR
void MPI::Comm::Free()
```

This collective operation marks the communication object for deallocation. The handle is set to MPI\_COMM\_NULL. Any pending operations that use this communicator will complete normally; the object is actually deallocated only if there are no other active references to it. This call applies to intra- and inter-communicators. The delete callback functions for all cached attributes (see Section 6.7) are called in arbitrary order.

27

28

32 33

34

35

36

37

39 40

41

42

43

44

45

46

47

Advice to implementors. A reference-count mechanism may be used: the reference count is incremented by each call to MPI\_COMM\_DUP, and decremented by each call to MPI\_COMM\_FREE. The object is ultimately deallocated when the count reaches zero.

Though collective, it is anticipated that this operation will normally be implemented to be local, though a debugging version of an MPI library might choose to synchronize. (End of advice to implementors.)

# 6.5 Motivating Examples

#### 6.5.1 Current Practice #1

```
14
     Example #1a:
15
        main(int argc, char **argv)
16
17
          int me, size;
18
19
          MPI Init ( &argc, &argv ):
20
          MPI_Comm_rank (MPI_COMM_WORLD, &me);
21
          MPI_Comm_size (MPI_COMM_WORLD, &size);
22
23
          (void)printf ("Process %d size %d\n", me, size):
24
25
          MPI_Finalize();
```

Example #1a is a do-nothing program that initializes itself legally, and refers to the "all" communicator, and prints a message. It terminates itself legally too. This example does not imply that MPI supports printf-like communication itself.

Example #1b (supposing that size is even):

```
main(int argc, char **argv)
{
   int me, size;
   int SOME_TAG = 0;
   ...
   MPI_Init(&argc, &argv);

MPI_Comm_rank(MPI_COMM_WORLD, &me); /* local */
   MPI_Comm_size(MPI_COMM_WORLD, &size); /* local */

if((me % 2) == 0)
   {
      /* send unless highest-numbered process */
      if((me + 1) < size)
            MPI_Send(..., me + 1, SOME_TAG, MPI_COMM_WORLD);
   }
}</pre>
```

Advice to implementors. A reference-count mechanism may be used: the reference count is incremented by each call to MPI\_COMM\_DUP, and decremented by each call to MPI\_COMM\_FREE. The object is ultimately deallocated when the count reaches zero.

Though collective, it is anticipated that this operation will normally be implemented to be local, though a debugging version of an MPI library might choose to synchronize. (End of advice to implementors.)

# 6.5 Motivating Examples

# 6.5.1 Current Practice #1

202

```
Example #1a:
15
       main(int argc, char **argv)
16
17
          int me, size;
          MPI Init ( &argc, &argv ):
          MPI_Comm_rank (MPI_COMM_WORLD, &me);
          MPI_Comm_size (MPI_COMM_WORLD, &size);
23
          (void)printf ("Process %d size %d\n", me, size);
24
25
          MPI_Finalize();
26
27
```

Example #1a is a do-nothing program that initializes itself legally, and refers to the "all" communicator, and prints a message. It terminates itself legally too. This example does not imply that MPI supports printf-like communication itself.

Example #1b (supposing that size is even):

```
main(int argc, char **argv)
34
35
            int me, size;
            int SOME TAG = 0:
            MPI_Init(&argc, &argv);
40
            MPI Comm rank(MPI COMM WORLD, &me): /* local */
41
            MPI Comm size(MPI COMM WORLD, &size): /* local */
42
            if((me \% 2) == 0)
44
45
               /* send unless highest-numbered process */
46
               if((me + 1) < size)
47
                  MPI_Send(..., me + 1, SOME_TAG, MPI_COMM_WORLD);
```

```
else
          MPI_Recv(..., me - 1, SOME_TAG, MPI_COMM_WORLD, &status);
       MPI Finalize():
    }
Example #1b schematically illustrates message exchanges between "even" and "odd" pro-
cesses in the "all" communicator.
6.5.2 Current Practice #2
                                                                                   11
                                                                                   12
   main(int argc, char **argv)
     int me, count;
     void *data;
     MPI_Init(&argc, &argv);
     MPI_Comm_rank(MPI_COMM_WORLD, &me);
     if(me == 0)
         /* get input, create buffer ''data'' */
     }
     MPI_Bcast(data, count, MPI_BYTE, 0, MPI_COMM_WORLD);
     MPI_Finalize();
This example illustrates the use of a collective communication.
6.5.3 (Approximate) Current Practice #3
  main(int argc, char **argv)
  {
    int me, count, count2;
                                                                                   40
    void *send_buf, *recv_buf, *send_buf2, *recv_buf2;
                                                                                   41
    MPI_Group MPI_GROUP_WORLD, grprem;
    MPI_Comm commslave;
                                                                                   43
    static int ranks[] = {0};
                                                                                   44
    MPI_Init(&argc, &argv);
```

MPI\_Comm\_group(MPI\_COMM\_WORLD, &MPI\_GROUP\_WORLD);

MPI\_Comm\_rank(MPI\_COMM\_WORLD, &me); /\* local \*/

```
else
          MPI_Recv(..., me - 1, SOME_TAG, MPI_COMM_WORLD, &status);
       MPI_Finalize();
   }
Example #1b schematically illustrates message exchanges between "even" and "odd" pro-
cesses in the "all" communicator.
6.5.2 Current Practice #2
                                                                                  11
   main(int argc, char **argv)
                                                                                   13
     int me, count;
     void *data;
     . . .
     MPI_Init(&argc, &argv);
     MPI_Comm_rank(MPI_COMM_WORLD, &me);
     if(me == 0)
         /* get input, create buffer ''data'' */
     }
     MPI_Bcast(data, count, MPI_BYTE, 0, MPI_COMM_WORLD);
     . . .
     MPI_Finalize();
This example illustrates the use of a collective communication.
6.5.3 (Approximate) Current Practice #3
  main(int argc, char **argv)
  {
    int me, count, count2;
    void *send_buf, *recv_buf, *send_buf2, *recv_buf2;
    MPI_Group MPI_GROUP_WORLD, grprem;
    MPI_Comm commslave;
    static int ranks[] = {0};
    MPI_Init(&argc, &argv);
    MPI_Comm_group(MPI_COMM_WORLD, &MPI_GROUP_WORLD);
```

MPI\_Comm\_rank(MPI\_COMM\_WORLD, &me); /\* local \*/

6.5. MOTIVATING EXAMPLES

```
204
```

22

23

24

25

27

28

29 30

34

35

```
MPI_Group_excl(MPI_GROUP_WORLD, 1, ranks, &grprem); /* local */
3
        MPI_Comm_create(MPI_COMM_WORLD, grprem, &commslave);
        if(me != 0)
        ł
           /* compute on slave */
           MPI Reduce(send buf.recv buff.count, MPI INT, MPI SUM, 1, commslave):
10
11
          MPI_Comm_free(&commslave);
12
13
        /* zero falls through immediately to this reduce, others do later... */
14
        MPI_Reduce(send_buf2, recv_buff2, count2,
15
                    MPI_INT, MPI_SUM, 0, MPI_COMM_WORLD);
16
17
        MPI_Group_free(&MPI_GROUP_WORLD);
18
        MPI_Group_free(&grprem);
        MPI Finalize():
20
```

This example illustrates how a group consisting of all but the zeroth process of the "all" group is created, and then how a communicator is formed (commslave) for that new group. The new communicator is used in a collective call, and all processes execute a collective call in the MPI\_COMM\_WORLD context. This example illustrates how the two communicators (that inherently possess distinct contexts) protect communication. That is, communication in MPI COMM WORLD is insulated from communication in commslave, and vice versa.

In summary, "group safety" is achieved via communicators because distinct contexts within communicators are enforced to be unique on any process.

#### 6.5.4 Example #4

The following example is meant to illustrate "safety" between point-to-point and collective communication. MPI guarantees that a single communicator can do safe point-to-point and collective communication.

```
36
        #define TAG ARBITRARY 12345
37
        #define SOME COUNT
38
39
        main(int argc, char **argv)
40
41
          int me:
42
          MPI_Request request[2];
43
          MPI_Status status[2];
44
          MPI_Group MPI_GROUP_WORLD, subgroup;
45
          int ranks[] = \{2, 4, 6, 8\};
46
          MPI_Comm the_comm;
47
          . . .
          MPI_Init(&argc, &argv);
```

```
MPI_Group_excl(MPI_GROUP_WORLD, 1, ranks, &grprem); /* local */
        MPI_Comm_create(MPI_COMM_WORLD, grprem, &commslave);
        if(me != 0)
        ł
          /* compute on slave */
          MPI Reduce(send buf.recv buff.count. MPI INT. MPI SUM. 1. commslave):
11
          MPI_Comm_free(&commslave);
12
13
        /* zero falls through immediately to this reduce, others do later... */
14
        MPI Reduce(send buf2, recv buff2, count2,
15
                   MPI_INT, MPI_SUM, 0, MPI_COMM_WORLD);
16
17
        MPI_Group_free(&MPI_GROUP_WORLD);
        MPI_Group_free(&grprem);
        MPI Finalize():
      }
```

CHAPTER 6. GROUPS, CONTEXTS, COMMUNICATORS, AND CACHING

This example illustrates how a group consisting of all but the zeroth process of the "all" group is created, and then how a communicator is formed (commslave) for that new group. The new communicator is used in a collective call, and all processes execute a collective call in the MPI\_COMM\_WORLD context. This example illustrates how the two communicators (that inherently possess distinct contexts) protect communication. That is, communication in MPI COMM WORLD is insulated from communication in commslave, and vice versa.

In summary, "group safety" is achieved via communicators because distinct contexts within communicators are enforced to be unique on any process.

#### 6.5.4 Example #4

The following example is meant to illustrate "safety" between point-to-point and collective communication. MPI guarantees that a single communicator can do safe point-to-point and collective communication.

```
36
        #define TAG ARBITRARY 12345
       #define SOME COUNT
       main(int argc, char **argv)
40
       {
41
          int me:
42
          MPI_Request request[2];
          MPI_Status status[2];
44
          MPI_Group MPI_GROUP_WORLD, subgroup;
         int ranks[] = {2, 4, 6, 8};
46
          MPI_Comm the_comm;
47
          MPI_Init(&argc, &argv);
```

14

22

205

```
MPI_Comm_group(MPI_COMM_WORLD, &MPI_GROUP_WORLD);
     MPI_Group_incl(MPI_GROUP_WORLD, 4, ranks, &subgroup); /* local */
     MPI_Group_rank(subgroup, &me);
                                        /* local */
     MPI_Comm_create(MPI_COMM_WORLD, subgroup, &the_comm);
     if(me != MPI UNDEFINED)
         MPI_Irecv(buff1, count, MPI_DOUBLE, MPI_ANY_SOURCE, TAG_ARBITRARY,
                           the_comm, request);
                                                                                11
                                                                                12
         MPI_Isend(buff2, count, MPI_DOUBLE, (me+1)%4, TAG_ARBITRARY,
                                                                                13
                           the comm. request+1):
         for(i = 0; i < SOME_COUNT, i++)</pre>
           MPI_Reduce(..., the_comm);
         MPI_Waitall(2, request, status);
         MPI_Comm_free(&the_comm);
    }
     MPI_Group_free(&MPI_GROUP_WORLD);
     MPI_Group_free(&subgroup);
     MPI_Finalize();
   }
6.5.5 Library Example #1
The main program:
   main(int argc, char **argv)
     int done = 0;
     user_lib_t *libh_a, *libh_b;
     void *dataset1, *dataset2;
     MPI_Init(&argc, &argv);
     init_user_lib(MPI_COMM_WORLD, &libh_a);
     init_user_lib(MPI_COMM_WORLD, &libh_b);
     user_start_op(libh_a, dataset1);
     user_start_op(libh_b, dataset2);
     while(!done)
        /* work */
                                                                                47
        MPI_Reduce(..., MPI_COMM_WORLD);
```

```
MPI_Comm_group(MPI_COMM_WORLD, &MPI_GROUP_WORLD);
     MPI_Group_incl(MPI_GROUP_WORLD, 4, ranks, &subgroup); /* local */
     MPI_Group_rank(subgroup, &me);
                                        /* local */
     MPI_Comm_create(MPI_COMM_WORLD, subgroup, &the_comm);
     if(me != MPI UNDEFINED)
         MPI_Irecv(buff1, count, MPI_DOUBLE, MPI_ANY_SOURCE, TAG_ARBITRARY,
                           the_comm, request);
         MPI_Isend(buff2, count, MPI_DOUBLE, (me+1)%4, TAG_ARBITRARY,
                           the comm. request+1):
         for(i = 0; i < SOME_COUNT, i++)</pre>
          MPI_Reduce(..., the_comm);
         MPI_Waitall(2, request, status);
         MPI_Comm_free(&the_comm);
    }
     MPI_Group_free(&MPI_GROUP_WORLD);
     MPI_Group_free(&subgroup);
     MPI_Finalize();
  }
6.5.5 Library Example #1
The main program:
   main(int argc, char **argv)
     int done = 0;
     user_lib_t *libh_a, *libh_b;
     void *dataset1, *dataset2;
     MPI_Init(&argc, &argv);
     init_user_lib(MPI_COMM_WORLD, &libh_a);
     init_user_lib(MPI_COMM_WORLD, &libh_b);
     user_start_op(libh_a, dataset1);
     user_start_op(libh_b, dataset2);
     while(!done)
        /* work */
        MPI_Reduce(..., MPI_COMM_WORLD);
```

```
206
```

```
/* see if done */
          }
          user_end_op(libh_a);
          user_end_op(libh_b);
          uninit_user_lib(libh_a);
          uninit_user_lib(libh_b);
10
          MPI_Finalize();
11
       }
12
     The user library initialization code:
13
14
        void init user lib(MPI Comm comm. user lib t **handle)
15
16
          user_lib_t *save;
17
18
          user_lib_initsave(&save); /* local */
19
          MPI Comm dup(comm. &(save -> comm)):
20
21
          /* other inits */
22
23
24
          *handle = save;
25
26
     User start-up code:
27
28
        void user_start_op(user_lib_t *handle, void *data)
29
30
          MPI_Irecv( ..., handle->comm, &(handle -> irecv_handle) );
          MPI_Isend( ..., handle->comm, &(handle -> isend_handle) );
32
33
34
     User communication clean-up code:
35
        void user_end_op(user_lib_t *handle)
36
37
          MPI_Status status;
          MPI_Wait(handle -> isend_handle, &status);
39
          MPI_Wait(handle -> irecv_handle, &status);
40
       }
41
42
     User object clean-up code:
43
44
        void uninit_user_lib(user_lib_t *handle)
45
46
          MPI_Comm_free(&(handle -> comm));
47
          free(handle):
```

```
/* see if done */
          user_end_op(libh_a);
          user_end_op(libh_b);
          uninit_user_lib(libh_a);
          uninit_user_lib(libh_b);
          MPI_Finalize();
11
12
     The user library initialization code:
14
        void init_user_lib(MPI_Comm comm, user_lib_t **handle)
15
          user_lib_t *save;
17
18
          user_lib_initsave(&save); /* local */
          MPI_Comm_dup(comm, &(save -> comm));
          /* other inits */
22
23
24
          *handle = save;
25
     User start-up code:
        void user_start_op(user_lib_t *handle, void *data)
          MPI_Irecv( ..., handle->comm, &(handle -> irecv_handle) );
          MPI_Isend( ..., handle->comm, &(handle -> isend_handle) );
32
33
     User communication clean-up code:
35
        void user_end_op(user_lib_t *handle)
36
          MPI_Status status;
          MPI_Wait(handle -> isend_handle, &status);
          MPI_Wait(handle -> irecv_handle, &status);
40
41
42
     User object clean-up code:
44
        void uninit_user_lib(user_lib_t *handle)
45
46
          MPI_Comm_free(&(handle -> comm));
47
          free(handle):
        }
```

```
6.5.6 Library Example #2
The main program:
   main(int argc, char **argv)
     int ma. mb:
    MPI_Group MPI_GROUP_WORLD, group_a, group_b;
    MPI_Comm comm_a, comm_b;
     static int list a[] = \{0, 1\}:
#if defined(EXAMPLE 2B) | defined(EXAMPLE 2C)
                                                                                 11
     static int list b \cap = \{0, 2, 3\}:
#else/* EXAMPLE 2A */
                                                                                 1.4
     static int list_b[] = \{0, 2\};
                                                                                 15
#endif
                                                                                 16
     int size_list_a = sizeof(list_a)/sizeof(int);
     int size list b = sizeof(list b)/sizeof(int):
     MPI_Init(&argc, &argv);
                                                                                 20
     MPI_Comm_group(MPI_COMM_WORLD, &MPI_GROUP_WORLD);
                                                                                 21
     MPI_Group_incl(MPI_GROUP_WORLD, size_list_a, list_a, &group_a);
     MPI_Group_incl(MPI_GROUP_WORLD, size_list_b, list_b, &group_b);
     MPI_Comm_create(MPI_COMM_WORLD, group_a, &comm_a);
     MPI_Comm_create(MPI_COMM_WORLD, group_b, &comm_b);
     if(comm a != MPI COMM NULL)
        MPI Comm rank(comm a, &ma):
     if(comm_b != MPI_COMM_NULL)
        MPI_Comm_rank(comm_b, &mb);
     if(comm_a != MPI_COMM_NULL)
        lib_call(comm_a);
     if(comm_b != MPI_COMM_NULL)
      lib_call(comm_b);
                                                                                 40
      lib_call(comm_b);
                                                                                 41
     if(comm_a != MPI_COMM_NULL)
                                                                                 43
                                                                                 44
      MPI_Comm_free(&comm_a);
                                                                                 45
    if(comm b != MPI COMM NULL)
      MPI_Comm_free(&comm_b);
                                                                                 47
     MPI_Group_free(&group_a);
     MPI_Group_free(&group_b);
```

```
6.5.6 Library Example #2
The main program:
  main(int argc, char **argv)
     int ma. mb:
     MPI_Group MPI_GROUP_WORLD, group_a, group_b;
     MPI_Comm comm_a, comm_b;
     static int list_a[] = \{0, 1\};
#if defined(EXAMPLE 2B) | defined(EXAMPLE 2C)
     static int list_b[] = \{0, 2, 3\};
#else/* EXAMPLE 2A */
     static int list_b[] = {0, 2};
#endif
     int size_list_a = sizeof(list_a)/sizeof(int);
     int size list b = sizeof(list b)/sizeof(int):
     MPI_Init(&argc, &argv);
     MPI_Comm_group(MPI_COMM_WORLD, &MPI_GROUP_WORLD);
     MPI_Group_incl(MPI_GROUP_WORLD, size_list_a, list_a, &group_a);
     MPI_Group_incl(MPI_GROUP_WORLD, size_list_b, list_b, &group_b);
     MPI_Comm_create(MPI_COMM_WORLD, group_a, &comm_a);
     MPI_Comm_create(MPI_COMM_WORLD, group_b, &comm_b);
     if(comm a != MPI COMM NULL)
        MPI Comm rank(comm a, &ma):
     if(comm b != MPI COMM NULL)
        MPI_Comm_rank(comm_b, &mb);
     if(comm a != MPI COMM NULL)
        lib_call(comm_a);
     if(comm_b != MPI_COMM_NULL)
       lib_call(comm_b);
      lib call(comm b):
     if(comm_a != MPI_COMM_NULL)
       MPI_Comm_free(&comm_a);
     if(comm_b != MPI_COMM_NULL)
      MPI_Comm_free(&comm_b);
     MPI_Group_free(&group_a);
     MPI_Group_free(&group_b);
```

29

30

31

32

33

34

35

36

39

40

41

42

43

44

45

46

47

```
208
```

```
MPI Group free(&MPI GROUP WORLD):
          MPI_Finalize();
       }
     The library:
        void lib call(MPI Comm comm)
          int me. done = 0:
          MPI Status status:
          MPI Comm rank(comm. &me):
10
          if(me == 0)
11
             while(!done)
12
13
                MPI Recv(..., MPI ANY SOURCE, MPI ANY TAG, comm. &status):
14
15
             }
16
          else
17
18
            /* work */
            MPI_Send(..., 0, ARBITRARY_TAG, comm);
20
21
22
     #ifdef EXAMPLE 2C
23
          /* include (resp, exclude) for safety (resp, no safety): */
24
          MPI Barrier(comm):
25
     #endif
27
```

The above example is really three examples, depending on whether or not one includes rank 3 in list\_b, and whether or not a synchronize is included in lib\_call. This example illustrates that, despite contexts, subsequent calls to lib call with the same context need not be safe from one another (colloquially, "back-masking"). Safety is realized if the MPI\_Barrier is added. What this demonstrates is that libraries have to be written carefully, even with contexts. When rank 3 is excluded, then the synchronize is not needed to get safety from back masking.

Algorithms like "reduce" and "allreduce" have strong enough source selectivity properties so that they are inherently okay (no backmasking), provided that MPI provides basic guarantees. So are multiple calls to a typical tree-broadcast algorithm with the same root or different roots (see [45]). Here we rely on two guarantees of MPI: pairwise ordering of messages between processes in the same context, and source selectivity — deleting either feature removes the guarantee that backmasking cannot be required.

Algorithms that try to do non-deterministic broadcasts or other calls that include wildcard operations will not generally have the good properties of the deterministic implementations of "reduce," "allreduce," and "broadcast." Such algorithms would have to utilize the monotonically increasing tags (within a communicator scope) to keep things straight.

All of the foregoing is a supposition of "collective calls" implemented with point-topoint operations. MPI implementations may or may not implement collective calls using point-to-point operations. These algorithms are used to illustrate the issues of correctness and safety, independent of how MPI implements its collective calls. See also Section 6.9.

```
MPI Group free(&MPI GROUP WORLD):
          MPI_Finalize();
     The library:
       void lib call(MPI Comm comm)
          int me. done = 0:
          MPI Status status:
          MPI Comm rank(comm, &me):
          if(me == 0)
11
             while(!done)
12
                MPI_Recv(..., MPI_ANY_SOURCE, MPI_ANY_TAG, comm, &status);
15
16
          else
17
            /* work */
            MPI_Send(..., 0, ARBITRARY_TAG, comm);
21
22
     #ifdef EXAMPLE 2C
23
          /* include (resp, exclude) for safety (resp, no safety): */
24
          MPI_Barrier(comm);
25
     #endif
       }
```

The above example is really three examples, depending on whether or not one includes rank 3 in list\_b, and whether or not a synchronize is included in lib\_call. This example illustrates that, despite contexts, subsequent calls to lib\_call with the same context need not be safe from one another (colloquially, "back-masking"). Safety is realized if the MPI\_Barrier is added. What this demonstrates is that libraries have to be written carefully, even with contexts. When rank 3 is excluded, then the synchronize is not needed to get safety from back masking.

34

35

41

44

Algorithms like "reduce" and "allreduce" have strong enough source selectivity properties so that they are inherently okay (no backmasking), provided that MPI provides basic guarantees. So are multiple calls to a typical tree-broadcast algorithm with the same root or different roots (see [45]). Here we rely on two guarantees of MPI: pairwise ordering of messages between processes in the same context, and source selectivity — deleting either feature removes the guarantee that backmasking cannot be required.

Algorithms that try to do non-deterministic broadcasts or other calls that include wildcard operations will not generally have the good properties of the deterministic implementations of "reduce," "allreduce," and "broadcast." Such algorithms would have to utilize the monotonically increasing tags (within a communicator scope) to keep things straight.

All of the foregoing is a supposition of "collective calls" implemented with point-topoint operations. MPI implementations may or may not implement collective calls using point-to-point operations. These algorithms are used to illustrate the issues of correctness and safety, independent of how MPI implements its collective calls. See also Section 6.9.

6.6. INTER-COMMUNICATION 209

# 6.6 Inter-Communication

This section introduces the concept of inter-communication and describes the portions of MPI that support it. It describes support for writing programs that contain user-level servers

All communication described thus far has involved communication between processes that are members of the same group. This type of communication is called "intra-communication" and the communicator used is called an "intra-communicator," as we have noted earlier in the chapter.

In modular and multi-disciplinary applications, different process groups execute distinct modules and processes within different modules communicate with one another in a pipeline or a more general module graph. In these applications, the most natural way for a process to specify a target process is by the rank of the target process within the target group. In applications that contain internal user-level servers, each server may be a process group that provides services to one or more clients, and each client may be a process group that uses the services of one or more servers. It is again most natural to specify the target process by rank within the target group in these applications. This type of communication is called "inter-communication" and the communicator used is called an "inter-communicator," as introduced earlier.

An inter-communication is a point-to-point communication between processes in different groups. The group containing a process that initiates an inter-communication operation is called the "local group," that is, the sender in a send and the receiver in a receive. The group containing the target process is called the "remote group," that is, the receiver in a send and the sender in a receive. As in intra-communication, the target process is specified using a (communicator, rank) pair. Unlike intra-communication, the rank is relative to a second, remote group.

All inter-communicator constructors are blocking and require that the local and remote groups be disjoint.

Advice to users. The groups must be disjoint for several reasons. Primarily, this is the intent of the intercommunicators — to provide a communicator for communication between disjoint groups. This is reflected in the definition of

MPI\_INTERCOMM\_MERGE, which allows the user to control the ranking of the processes in the created intracommunicator; this ranking makes little sense if the groups are not disjoint. In addition, the natural extension of collective operations to intercommunicators makes the most sense when the groups are disjoint. (*End of advice to users.*)

Here is a summary of the properties of inter-communication and inter-communicators:

- The syntax of point-to-point and collective communication is the same for both interand intra-communication. The same communicator can be used both for send and for receive operations.
- A target process is addressed by its rank in the remote group, both for sends and for receives.
- Communications using an inter-communicator are guaranteed not to conflict with any
  communications that use a different communicator.
- A communicator will provide either intra- or inter-communication, never both.

6.6. INTER-COMMUNICATION 209

# 6.6 Inter-Communication

This section introduces the concept of inter-communication and describes the portions of MPI that support it. It describes support for writing programs that contain user-level servers

All communication described thus far has involved communication between processes that are members of the same group. This type of communication is called "intra-communication" and the communicator used is called an "intra-communicator," as we have noted earlier in the chapter.

In modular and multi-disciplinary applications, different process groups execute distinct modules and processes within different modules communicate with one another in a pipeline or a more general module graph. In these applications, the most natural way for a process to specify a target process is by the rank of the target process within the target group. In applications that contain internal user-level servers, each server may be a process group that provides services to one or more clients, and each client may be a process group that uses the services of one or more servers. It is again most natural to specify the target process by rank within the target group in these applications. This type of communication is called "inter-communication" and the communicator used is called an "inter-communicator," as introduced earlier.

An inter-communication is a point-to-point communication between processes in different groups. The group containing a process that initiates an inter-communication operation is called the "local group," that is, the sender in a send and the receiver in a receive. The group containing the target process is called the "remote group," that is, the receiver in a send and the sender in a receive. As in intra-communication, the target process is specified using a (communicator, rank) pair. Unlike intra-communication, the rank is relative to a second, remote group.

All inter-communicator constructors are blocking and require that the local and remote groups be disjoint.

Advice to users. The groups must be disjoint for several reasons. Primarily, this is the intent of the intercommunicators — to provide a communicator for communication between disjoint groups. This is reflected in the definition of

MPI\_INTERCOMM\_MERGE, which allows the user to control the ranking of the processes in the created intracommunicator; this ranking makes little sense if the groups are not disjoint. In addition, the natural extension of collective operations to intercommunicators makes the most sense when the groups are disjoint. (End of advice to users.)

Here is a summary of the properties of inter-communication and inter-communicators:

- The syntax of point-to-point and collective communication is the same for both interand intra-communication. The same communicator can be used both for send and for receive operations.
- A target process is addressed by its rank in the remote group, both for sends and for receives.
- Communications using an inter-communicator are guaranteed not to conflict with any
  communications that use a different communicator.
- A communicator will provide either intra- or inter-communication, never both.

12

13

14

15

16

17

18

20

21

22

23 24

25 26

27

28

29

30

31

32

33 34

35

36

39

41 42

46

47

The routine MPI COMM TEST INTER may be used to determine if a communicator is an inter- or intra-communicator. Inter-communicators can be used as arguments to some of the other communicator access routines. Inter-communicators cannot be used as input to some of the constructor routines for intra-communicators (for instance, MPI COMM CREATE).

Advice to implementors. For the purpose of point-to-point communication, communicators can be represented in each process by a tuple consisting of:

#### group

 $send\_context$ 

receive context

#### source

For inter-communicators, group describes the remote group, and source is the rank of the process in the local group. For intra-communicators, group is the communicator group (remote=local), source is the rank of the process in this group, and send context and receive context are identical. A group can be represented by a rankto-absolute-address translation table.

The inter-communicator cannot be discussed sensibly without considering processes in both the local and remote groups. Imagine a process  $\mathbf{P}$  in group  $\mathcal{P}$ , which has an intercommunicator  $\mathbf{C}_{\mathcal{P}}$ , and a process  $\mathbf{Q}$  in group  $\mathcal{Q}$ , which has an inter-communicator  $\mathbf{C}_{\mathcal{O}}$ . Then

- $C_{\mathcal{P}}$ .group describes the group  $\mathcal{Q}$  and  $C_{\mathcal{O}}$ .group describes the group  $\mathcal{P}$ .
- $C_{\mathcal{P}}$ .send\_context =  $C_{\mathcal{O}}$ .receive\_context and the context is unique in  $\mathcal{Q}$ :  $C_{\mathcal{P}}$ .receive\_context =  $C_{\mathcal{Q}}$ .send\_context and this context is unique in  $\mathcal{P}$ .
- $C_{\mathcal{P}}$ .source is rank of P in  $\mathcal{P}$  and  $C_{\mathcal{O}}$ .source is rank of Q in  $\mathcal{Q}$ .

Assume that **P** sends a message to **Q** using the inter-communicator. Then **P** uses the group table to find the absolute address of Q; source and send\_context are appended to the message.

Assume that Q posts a receive with an explicit source argument using the intercommunicator. Then  $\mathbf{Q}$  matches  $\mathbf{receive\_context}$  to the message context and source argument to the message source.

The same algorithm is appropriate for intra-communicators as well.

In order to support inter-communicator accessors and constructors, it is necessary to supplement this model with additional structures, that store information about the local communication group, and additional safe contexts. (End of advice to implementors.)

# 6.6.1 Inter-communicator Accessors

#### MPI\_COMM\_TEST\_INTER(comm, flag)

IN	comm	communicator (handle)
OUT	flag	(logical)

The routine MPI COMM TEST INTER may be used to determine if a communicator is an inter- or intra-communicator. Inter-communicators can be used as arguments to some of the other communicator access routines. Inter-communicators cannot be used as input to some of the constructor routines for intra-communicators (for instance, MPI\_COMM\_CREATE).

Advice to implementors. For the purpose of point-to-point communication, communicators can be represented in each process by a tuple consisting of:

#### group

send\_context

receive context

source

12

14

15

22

24

42

46

47

For inter-communicators, group describes the remote group, and source is the rank of the process in the local group. For intra-communicators, group is the communicator group (remote=local), source is the rank of the process in this group, and send context and receive context are identical. A group can be represented by a rankto-absolute-address translation table.

The inter-communicator cannot be discussed sensibly without considering processes in both the local and remote groups. Imagine a process  $\mathbf{P}$  in group  $\mathcal{P}$ , which has an intercommunicator  $\mathbf{C}_{\mathcal{P}}$ , and a process  $\mathbf{Q}$  in group  $\mathcal{Q}$ , which has an inter-communicator  $\mathbf{C}_{\mathcal{O}}$ . Then

- $C_{\mathcal{P}}$ .group describes the group  $\mathcal{Q}$  and  $C_{\mathcal{O}}$ .group describes the group  $\mathcal{P}$ .
- $C_{\mathcal{P}}$ .send\_context =  $C_{\mathcal{O}}$ .receive\_context and the context is unique in  $\mathcal{Q}$ :  $C_{\mathcal{P}}$ .receive\_context =  $C_{\mathcal{Q}}$ .send\_context and this context is unique in  $\mathcal{P}$ .
- $C_{\mathcal{P}}$ .source is rank of P in  $\mathcal{P}$  and  $C_{\mathcal{O}}$ .source is rank of Q in  $\mathcal{Q}$ .

Assume that P sends a message to Q using the inter-communicator. Then P uses the group table to find the absolute address of Q; source and send\_context are appended to the message.

Assume that Q posts a receive with an explicit source argument using the intercommunicator. Then  $\mathbf{Q}$  matches  $\mathbf{receive\_context}$  to the message context and source argument to the message source.

The same algorithm is appropriate for intra-communicators as well.

In order to support inter-communicator accessors and constructors, it is necessary to supplement this model with additional structures, that store information about the local communication group, and additional safe contexts. (End of advice to implementors.)

# 6.6.1 Inter-communicator Accessors

#### MPI\_COMM\_TEST\_INTER(comm, flag)

IN	comm	communicator (handle)
OUT	flag	(logical)

```
int MPI_Comm_test_inter(MPI_Comm comm, int *flag)
MPI_COMM_TEST_INTER(COMM, FLAG, IERROR)
    INTEGER COMM, IERROR
    LOGICAL FLAG
```

bool MPI::Comm::Is\_inter() const

This local routine allows the calling process to determine if a communicator is an inter-communicator or an intra-communicator. It returns true if it is an inter-communicator, otherwise false.

211

14

47

When an inter-communicator is used as an input argument to the communicator accessors described above under intra-communication, the following table describes behavior.

MPI_COMM_SIZE	returns the size of the local group.
MPI_COMM_GROUP	returns the local group.
MPI_COMM_RANK	returns the rank in the local group

Table 6.1: MPI\_COMM\_\* Function Behavior (in Inter-Communication Mode)

Furthermore, the operation MPI\_COMM\_COMPARE is valid for inter-communicators. Both communicators must be either intra- or inter-communicators, or else MPI\_UNEQUAL results. Both corresponding local and remote groups must compare correctly to get the results MPI\_CONGRUENT and MPI\_SIMILAR. In particular, it is possible for MPI\_SIMILAR to result because either the local or remote groups were similar but not identical.

The following accessors provide consistent access to the remote group of an intercommunicator:

The following are all local operations.

```
MPI COMM REMOTE SIZE(comm. size)
```

OUT

group

MPI_COMM_REMOTE_SIZE(comm, size)			30
IN	comm	inter-communicator (handle)	31
114	comm	meer-communicator (nandic)	32
OUT	size	number of processes in the remote group of comm	33
		(integer)	34
			35
int MPI_C	omm_remote_size(MPI_Comm	comm, int *size)	36
MDT COMM	DEMOTE CITE/COMM CITE I	TEDDOD)	37
MPI_COMM_REMOTE_SIZE(COMM, SIZE, IERROR)  INTEGER COMM, SIZE, IERROR			38
INIEG	ER CUMM, SIZE, IERRUR		39
<pre>int MPI::Intercomm::Get_remote_size() const</pre>			40
			41
			42
MPI_COMM_REMOTE_GROUP(comm, group)			43
		.,	44
IN	comm	inter-communicator (handle)	45

remote group corresponding to comm (handle)

```
int MPI_Comm_remote_group(MPI_Comm comm, MPI_Group *group)
```

```
int MPI_Comm_test_inter(MPI_Comm comm, int *flag)
MPI_COMM_TEST_INTER(COMM, FLAG, IERROR)
    INTEGER COMM, IERROR
    LOGICAL FLAG
```

bool MPI::Comm::Is inter() const

This local routine allows the calling process to determine if a communicator is an inter-communicator or an intra-communicator. It returns true if it is an inter-communicator, otherwise false

When an inter-communicator is used as an input argument to the communicator accessors described above under intra-communication, the following table describes behavior.

MPI_COMM_SIZE	returns the size of the local group.
MPI_COMM_GROUP	returns the local group.
MPI_COMM_RANK	returns the rank in the local group

Table 6.1: MPI\_COMM\_\* Function Behavior (in Inter-Communication Mode)

Furthermore, the operation MPI\_COMM\_COMPARE is valid for inter-communicators. Both communicators must be either intra- or inter-communicators, or else MPI\_UNEQUAL results. Both corresponding local and remote groups must compare correctly to get the results MPI\_CONGRUENT and MPI\_SIMILAR. In particular, it is possible for MPI\_SIMILAR to result because either the local or remote groups were similar but not identical.

The following accessors provide consistent access to the remote group of an intercommunicator:

The following are all local operations.

#### MPI COMM REMOTE SIZE(comm. size)

IN	comm	inter-communicator (handle)			
OUT	size	number of processes in the remote group of $% \left( \frac{1}{2}\right) =0$ computed (integer)			
int MPI_C	omm_remote_size(MPI_Comm	comm, int *size)			
	MPI_COMM_REMOTE_SIZE(COMM, SIZE, IERROR) INTEGER COMM, SIZE, IERROR				
int MPI::Intercomm::Get_remote_size() const					
MPI_COMI	M_REMOTE_GROUP(comm, §	group)			
IN	comm	inter-communicator (handle)			
OUT	group	remote group corresponding to $comm$ (handle)			

int MPI\_Comm\_remote\_group(MPI\_Comm comm, MPI\_Group \*group)

22

23

24

29

34

42

47

```
MPI COMM REMOTE GROUP(COMM, GROUP, IERROR)
    INTEGER COMM, GROUP, IERROR
```

MPI::Group MPI::Intercomm::Get remote group() const

Symmetric access to both the local and remote groups of an intercommunicator is important, so this function, as well as MPI\_COMM\_REMOTE\_SIZE have been provided. (End of rationale.)

# 6.6.2 Inter-communicator Operations

This section introduces four blocking inter-communicator operations.

MPI INTERCOMM CREATE is used to bind two intra-communicators into an inter-communicator; the function MPI INTERCOMM MERGE creates an intra-communicator by merging the local and remote groups of an inter-communicator. The functions MPI\_COMM\_DUP and MPI\_COMM\_FREE, introduced previously, duplicate and free an inter-communicator, respectively.

Overlap of local and remote groups that are bound into an inter-communicator is prohibited. If there is overlap, then the program is erroneous and is likely to deadlock. (If a process is multithreaded, and MPI calls block only a thread, rather than a process, then "dual membership" can be supported. It is then the user's responsibility to make sure that calls on behalf of the two "roles" of a process are executed by two independent threads.)

The function MPI\_INTERCOMM\_CREATE can be used to create an inter-communicator from two existing intra-communicators, in the following situation: At least one selected member from each group (the "group leader") has the ability to communicate with the selected member from the other group; that is, a "peer" communicator exists to which both leaders belong, and each leader knows the rank of the other leader in this peer communicator. Furthermore, members of each group know the rank of their leader.

Construction of an inter-communicator from two intra-communicators requires separate collective operations in the local group and in the remote group, as well as a point-to-point communication between a process in the local group and a process in the remote group.

In standard MPI implementations (with static process allocation at initialization), the MPI\_COMM\_WORLD communicator (or preferably a dedicated duplicate thereof) can be this peer communicator. For applications that have used spawn or join, it may be necessary to first create an intracommunicator to be used as peer.

The application topology functions described in Chapter 7 do not apply to intercommunicators. Users that require this capability should utilize

MPI\_INTERCOMM\_MERGE to build an intra-communicator, then apply the graph or cartesian topology capabilities to that intra-communicator, creating an appropriate topologyoriented intra-communicator. Alternatively, it may be reasonable to devise one's own application topology mechanisms for this case, without loss of generality.

MPI COMM REMOTE GROUP (COMM, GROUP, IERROR) INTEGER COMM, GROUP, IERROR MPI::Group MPI::Intercomm::Get remote group() const

> Symmetric access to both the local and remote groups of an intercommunicator is important, so this function, as well as MPI\_COMM\_REMOTE\_SIZE have been provided. (End of rationale.)

CHAPTER 6. GROUPS, CONTEXTS, COMMUNICATORS, AND CACHING

# 6.6.2 Inter-communicator Operations

This section introduces four blocking inter-communicator operations.

MPI INTERCOMM CREATE is used to bind two intra-communicators into an inter-communicator; the function MPI INTERCOMM MERGE creates an intra-communicator by merging the local and remote groups of an inter-communicator. The functions MPI\_COMM\_DUP and MPI\_COMM\_FREE, introduced previously, duplicate and free an inter-communicator,

Overlap of local and remote groups that are bound into an inter-communicator is prohibited. If there is overlap, then the program is erroneous and is likely to deadlock. (If a process is multithreaded, and MPI calls block only a thread, rather than a process, then "dual membership" can be supported. It is then the user's responsibility to make sure that calls on behalf of the two "roles" of a process are executed by two independent threads.)

The function MPI\_INTERCOMM\_CREATE can be used to create an inter-communicator from two existing intra-communicators, in the following situation: At least one selected member from each group (the "group leader") has the ability to communicate with the selected member from the other group; that is, a "peer" communicator exists to which both leaders belong, and each leader knows the rank of the other leader in this peer communicator. Furthermore, members of each group know the rank of their leader.

Construction of an inter-communicator from two intra-communicators requires separate collective operations in the local group and in the remote group, as well as a point-to-point communication between a process in the local group and a process in the remote group.

In standard MPI implementations (with static process allocation at initialization), the MPI\_COMM\_WORLD communicator (or preferably a dedicated duplicate thereof) can be this peer communicator. For applications that have used spawn or join, it may be necessary to first create an intracommunicator to be used as peer.

The application topology functions described in Chapter 7 do not apply to intercommunicators. Users that require this capability should utilize

MPI\_INTERCOMM\_MERGE to build an intra-communicator, then apply the graph or cartesian topology capabilities to that intra-communicator, creating an appropriate topologyoriented intra-communicator. Alternatively, it may be reasonable to devise one's own application topology mechanisms for this case, without loss of generality.

MPI_INTERCOMM_CREATE(local_comm,	local_leader,	peer_comm,	remote_leader,	tag
newintercomm)				

IN	local_comm	local intra-communicator (handle)
IN	local_leader	${\rm rank\ of\ local\ group\ leader\ in\ local\_comm\ (integer)}$
IN	peer_comm	"peer" communicator; significant only at the $local_leader$ (handle)
IN	remote_leader	rank of remote group leader in <code>peer_comm</code> ; significant only at the <code>local_leader</code> (integer)
IN	tag	"safe" tag (integer)
OUT	newintercomm	new inter-communicator (handle)

MPI\_INTERCOMM\_CREATE(LOCAL\_COMM, LOCAL\_LEADER, PEER\_COMM, REMOTE\_LEADER, TAG, NEWINTERCOMM, IERROR)

INTEGER LOCAL\_COMM, LOCAL\_LEADER, PEER\_COMM, REMOTE\_LEADER, TAG, NEWINTERCOMM, IERROR

This call creates an inter-communicator. It is collective over the union of the local and remote groups. Processes should provide identical local\_comm and local\_leader arguments within each group. Wildcards are not permitted for remote\_leader, local\_leader, and tag.

This call uses point-to-point communication with communicator peer\_comm, and with tag tag between the leaders. Thus, care must be taken that there be no pending communication on peer\_comm that could interfere with this communication.

Advice to users. We recommend using a dedicated peer communicator, such as a duplicate of MPI\_COMM\_WORLD, to avoid trouble with peer communicators. (End of advice to users.)

#### MPI\_INTERCOMM\_MERGE(intercomm, high, newintracomm)

MPI\_INTERCOMM\_MERGE(INTERCOMM, HIGH, INTRACOMM, IERROR)

INTEGER INTERCOMM, INTRACOMM, IERROR

LOGICAL HIGH

	_	- '	,
	IN	intercomm	Inter-Communicator (handle)
	IN	high	(logical)
	OUT	newintracomm	new intra-communicator (handle)
i	nt MPI_Ir	ntercomm_merge(MPI_Comm i MPI_Comm *newintracon	
		MPI_COMM *Mewintracom	uiii)

MPI\_INTERCOMM\_CREATE(local\_comm, local\_leader, peer\_comm, remote\_leader, tag,

	*	
IN	local_comm	local intra-communicator (handle)
IN	local_leader	${\rm rank\ of\ local\ group\ leader\ in\ } {\bf local\_comm\ (integer)}$
IN	peer_comm	"peer" communicator; significant only at the $local\_leader$ (handle)
IN	remote_leader	$\label{lem:comm:comm:significant} \begin{split} & \operatorname{rank} \ \operatorname{of} \ \operatorname{remote} \ \operatorname{group} \ \operatorname{leader} \ \operatorname{in} \ \operatorname{peer\_comm}; \ \operatorname{significant} \\ & \operatorname{only} \ \operatorname{at} \ \operatorname{the} \ \operatorname{local\_leader} \ \operatorname{(integer)} \end{split}$
IN	tag	"safe" tag (integer)
OUT	newintercomm	new inter-communicator (handle)

newintercomm)

MPI\_INTERCOMM\_CREATE(LOCAL\_COMM, LOCAL\_LEADER, PEER\_COMM, REMOTE\_LEADER, TAG, NEWINTERCOMM, IERROR)

INTEGER LOCAL\_COMM, LOCAL\_LEADER, PEER\_COMM, REMOTE\_LEADER, TAG, NEWINTERCOMM, IERROR

MPI::Intercomm MPI::Intracomm::Create\_intercomm(int local\_leader, const MPI::Comm& peer\_comm, int remote\_leader, int tag) const

This call creates an inter-communicator. It is collective over the union of the local and remote groups. Processes should provide identical local\_comm and local\_leader arguments within each group. Wildcards are not permitted for remote\_leader, local\_leader, and tag.

This call uses point-to-point communication with communicator peer\_comm, and with tag tag between the leaders. Thus, care must be taken that there be no pending communication on peer\_comm that could interfere with this communication.

Advice to users. We recommend using a dedicated peer communicator, such as a duplicate of MPI\_COMM\_WORLD, to avoid trouble with peer communicators. (End of advice to users.)

#### MPI\_INTERCOMM\_MERGE(intercomm, high, newintracomm)

IN	intercomm	Inter-Communicator (handle)
IN	high	(logical)
OUT	newintracomm	new intra-communicator (handle)

MPI\_INTERCOMM\_MERGE(INTERCOMM, HIGH, INTRACOMM, IERROR)
INTEGER INTERCOMM, INTRACOMM, IERROR
LOGICAL HIGH

12

13

15

16

17

18

21 22

23

24

25

26

27 28

29

31

32

33

34 35

36 37

38

39

40

41

42

43

44

45 46

47

11

17

18

22

23

24

25

Figure 6.3: Three-group pipeline.

#### MPI::Intracomm MPI::Intercomm::Merge(bool high) const

This function creates an intra-communicator from the union of the two groups that are associated with intercomm. All processes should provide the same high value within each of the two groups. If processes in one group provided the value high = false and processes in the other group provided the value high = true then the union orders the "low" group before the "high" group. If all processes provided the same high argument then the order of the union is arbitrary. This call is blocking and collective within the union of the two groups.

The error handler on the new intercommunicator in each process is inherited from the communicator that contributes the local group. Note that this can result in different processes in the same communicator having different error handlers.

Advice to implementors. The implementation of MPI\_INTERCOMM\_MERGE, MPI\_COMM\_FREE and MPI\_COMM\_DUP are similar to the implementation of MPI\_INTERCOMM\_CREATE, except that contexts private to the input inter-communicator are used for communication between group leaders rather than contexts inside a bridge communicator. (End of advice to implementors.)

# 6.6.3 Inter-Communication Examples

# Example 1: Three-Group "Pipeline"

Groups 0 and 1 communicate. Groups 1 and 2 communicate. Therefore, group 0 requires one inter-communicator, group 1 requires two inter-communicators, and group 2 requires 1 inter-communicator.



CHAPTER 6. GROUPS, CONTEXTS, COMMUNICATORS, AND CACHING

Figure 6.3: Three-group pipeline.

#### MPI::Intracomm MPI::Intercomm::Merge(bool high) const

This function creates an intra-communicator from the union of the two groups that are associated with intercomm. All processes should provide the same high value within each of the two groups. If processes in one group provided the value high = false and processes in the other group provided the value high = true then the union orders the "low" group before the "high" group. If all processes provided the same high argument then the order of the union is arbitrary. This call is blocking and collective within the union of the two groups.

The error handler on the new intercommunicator in each process is inherited from the communicator that contributes the local group. Note that this can result in different processes in the same communicator having different error handlers.

Advice to implementors. The implementation of MPI\_INTERCOMM\_MERGE, MPI\_COMM\_FREE and MPI\_COMM\_DUP are similar to the implementation of MPI\_INTERCOMM\_CREATE, except that contexts private to the input inter-communicator are used for communication between group leaders rather than contexts inside a bridge communicator. (End of advice to implementors.)

# 6.6.3 Inter-Communication Examples

# Example 1: Three-Group "Pipeline"

Groups 0 and 1 communicate. Groups 1 and 2 communicate. Therefore, group 0 requires one inter-communicator, group 1 requires two inter-communicators, and group 2 requires 1 inter-communicator.

```
35
       main(int argc, char **argv)
         MPI_Comm myComm;
                                  /* intra-communicator of local sub-group */
         MPI Comm mvFirstComm: /* inter-communicator */
         MPI_Comm mySecondComm; /* second inter-communicator (group 1 only) */
         int membershipKey;
41
         int rank;
42
         MPI_Init(&argc, &argv);
         MPI_Comm_rank(MPI_COMM_WORLD, &rank);
44
46
          /* User code must generate membershipKey in the range [0, 1, 2] */
47
         membershipKev = rank % 3:
```

6.6. INTER-COMMUNICATION 215 6.6. INTER-COMMUNICATION 215

14

43 44

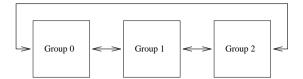


Figure 6.4: Three-group ring.

```
/* Build intra-communicator for local sub-group */
MPI_Comm_split(MPI_COMM_WORLD, membershipKey, rank, &myComm);
/* Build inter-communicators. Tags are hard-coded. */
if (membershipKey == 0)
{
                      /* Group 0 communicates with group 1. */
  MPI_Intercomm_create( myComm, 0, MPI_COMM_WORLD, 1,
                       1, &myFirstComm);
else if (membershipKey == 1)
               /* Group 1 communicates with groups 0 and 2. */
{
  MPI_Intercomm_create( myComm, 0, MPI_COMM_WORLD, 0,
                       1, &myFirstComm);
  MPI_Intercomm_create( myComm, 0, MPI_COMM_WORLD, 2,
                       12, &mySecondComm);
else if (membershipKey == 2)
                      /* Group 2 communicates with group 1. */
  MPI_Intercomm_create( myComm, 0, MPI_COMM_WORLD, 1,
                       12, &myFirstComm);
}
/* Do work ... */
switch(membershipKey) /* free communicators appropriately */
{
case 1:
   MPI_Comm_free(&mySecondComm);
case 0:
case 2:
   MPI_Comm_free(&myFirstComm);
   break;
}
MPI_Finalize();
```

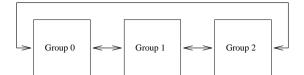


Figure 6.4: Three-group ring.

15

```
/* Build intra-communicator for local sub-group */
MPI_Comm_split(MPI_COMM_WORLD, membershipKey, rank, &myComm);
/* Build inter-communicators. Tags are hard-coded. */
if (membershipKey == 0)
                      /* Group 0 communicates with group 1. */
  MPI_Intercomm_create( myComm, 0, MPI_COMM_WORLD, 1,
                       1, &myFirstComm);
}
else if (membershipKey == 1)
               /* Group 1 communicates with groups 0 and 2. */
  MPI_Intercomm_create( myComm, 0, MPI_COMM_WORLD, 0,
                       1, &myFirstComm);
  MPI_Intercomm_create( myComm, 0, MPI_COMM_WORLD, 2,
                       12, &mySecondComm);
else if (membershipKey == 2)
                      /* Group 2 communicates with group 1. */
  MPI_Intercomm_create( myComm, 0, MPI_COMM_WORLD, 1,
                       12, &myFirstComm);
}
/* Do work ... */
switch(membershipKey) /* free communicators appropriately */
{
case 1:
   MPI_Comm_free(&mySecondComm);
case 0:
case 2:
   MPI_Comm_free(&myFirstComm);
   break;
}
MPI_Finalize();
```

```
Example 2: Three-Group "Ring"
     Groups 0 and 1 communicate. Groups 1 and 2 communicate. Groups 0 and 2 communicate.
     Therefore, each requires two inter-communicators.
        main(int argc, char **argv)
          MPI_Comm myComm;
                                   /* intra-communicator of local sub-group */
          MPI Comm mvFirstComm: /* inter-communicators */
          MPI Comm mvSecondComm:
10
          MPI_Status status;
11
          int membershipKev:
12
          int rank:
13
14
          MPI_Init(&argc, &argv);
15
          MPI Comm rank(MPI COMM WORLD, &rank):
16
17
18
          /* User code must generate membershipKey in the range [0, 1, 2] */
19
          membershipKev = rank % 3:
20
21
          /* Build intra-communicator for local sub-group */
22
          MPI_Comm_split(MPI_COMM_WORLD, membershipKey, rank, &myComm);
23
24
          /* Build inter-communicators. Tags are hard-coded. */
25
          if (membershipKey == 0)
26
                        /* Group 0 communicates with groups 1 and 2. */
27
            MPI_Intercomm_create( myComm, 0, MPI_COMM_WORLD, 1,
28

    &mvFirstComm):

29
            MPI_Intercomm_create( myComm, 0, MPI_COMM_WORLD, 2,
30
                                  2, &mySecondComm);
31
32
          else if (membershipKev == 1)
33
                    /* Group 1 communicates with groups 0 and 2. */
34
            MPI_Intercomm_create( myComm, 0, MPI_COMM_WORLD, 0,
35
                                  1, &mvFirstComm);
36
            MPI_Intercomm_create( myComm, 0, MPI_COMM_WORLD, 2,
37
                                  12. &mvSecondComm):
38
         }
39
          else if (membershipKey == 2)
40
                   /* Group 2 communicates with groups 0 and 1. */
41
            MPI Intercomm create( mvComm. 0. MPI COMM WORLD. 0.
42
                                  2. &mvFirstComm):
43
            MPI_Intercomm_create( myComm, 0, MPI_COMM_WORLD, 1,
44
                                  12, &mySecondComm);
45
         }
46
47
          /* Do some work ... */
```

```
Example 2: Three-Group "Ring"
    Groups 0 and 1 communicate. Groups 1 and 2 communicate. Groups 0 and 2 communicate.
    Therefore, each requires two inter-communicators.
       main(int argc, char **argv)
         MPI_Comm myComm;
                                  /* intra-communicator of local sub-group */
          MPI Comm myFirstComm: /* inter-communicators */
          MPI Comm mvSecondComm:
          MPI_Status status;
11
          int membershipKev:
12
          int rank:
14
          MPI_Init(&argc, &argv);
15
          MPI Comm rank(MPI COMM WORLD, &rank):
16
17
18
          /* User code must generate membershipKey in the range [0, 1, 2] */
          membershipKev = rank % 3:
21
          /* Build intra-communicator for local sub-group */
22
          MPI_Comm_split(MPI_COMM_WORLD, membershipKey, rank, &myComm);
23
24
          /* Build inter-communicators. Tags are hard-coded. */
25
          if (membershipKey == 0)
26
                        /* Group 0 communicates with groups 1 and 2. */
27
           MPI_Intercomm_create( myComm, 0, MPI_COMM_WORLD, 1,

    &mvFirstComm):

29
            MPI_Intercomm_create( myComm, 0, MPI_COMM_WORLD, 2,
                                 2, &mySecondComm);
32
          else if (membershipKev == 1)
33
                   /* Group 1 communicates with groups 0 and 2. */
34
            MPI_Intercomm_create( myComm, 0, MPI_COMM_WORLD, 0,
35
                                 1, &myFirstComm);
36
            MPI_Intercomm_create( myComm, 0, MPI_COMM_WORLD, 2,
                                 12. &mvSecondComm):
          else if (membershipKey == 2)
40
                   /* Group 2 communicates with groups 0 and 1. */
41
            MPI Intercomm create( mvComm. 0. MPI COMM WORLD. 0.
42
                                 2. &mvFirstComm):
            MPI_Intercomm_create( myComm, 0, MPI_COMM_WORLD, 1,
44
                                 12, &mySecondComm);
45
         }
46
          /* Do some work ... */
```

```
/* Then free communicators before terminating... */
MPI_Comm_free(&myFirstComm);
MPI_Comm_free(&mySecondComm);
MPI_Comm_free(&myComm);
MPI_Finalize();
}
```

#### Example 3: Building Name Service for Intercommunication

The following procedures exemplify the process by which a user could create name service for building intercommunicators via a rendezvous involving a server communicator, and a tag name selected by both groups.

After all MPI processes execute MPI\_INIT, every process calls the example function, Init\_server(), defined below. Then, if the new\_world returned is NULL, the process getting NULL is required to implement a server function, in a reactive loop, Do\_server(). Everyone else just does their prescribed computation, using new\_world as the new effective "global" communicator. One designated process calls Undo\_Server() to get rid of the server when it is not needed any longer.

Features of this approach include:

- Support for multiple name servers
- Ability to scope the name servers to specific processes
- Ability to make such servers come and go as desired.

```
#define INIT_SERVER_TAG_1
#define UNDO SERVER TAG 1 777
static int server_key_val;
/* for attribute management for server_comm, copy callback: */
void handle copy fn(MPI Comm *oldcomm. int *kevval. void *extra state.
void *attribute_val_in, void **attribute_val_out, int *flag)
   /* copy the handle */
   *attribute_val_out = attribute_val_in;
   *flag = 1; /* indicate that copy to happen */
int Init server(peer comm. rank of server. server comm. new world)
MPI Comm peer comm:
int rank_of_server;
MPI_Comm *server_comm;
MPI_Comm *new_world; /* new effective world, sans server */
    MPI_Comm temp_comm, lone_comm;
    MPI_Group peer_group, temp_group;
    int rank_in_peer_comm, size, color, key = 0;
```

```
/* Then free communicators before terminating... */
MPI_Comm_free(&myFirstComm);
MPI_Comm_free(&mySecondComm);
MPI_Comm_free(&myComm);
MPI_Finalize();
}
```

#### Example 3: Building Name Service for Intercommunication

The following procedures exemplify the process by which a user could create name service for building intercommunicators via a rendezvous involving a server communicator, and a tag name selected by both groups.

After all MPI processes execute MPI\_INIT, every process calls the example function, Init\_server(), defined below. Then, if the new\_world returned is NULL, the process getting NULL is required to implement a server function, in a reactive loop, Do\_server(). Everyone else just does their prescribed computation, using new\_world as the new effective "global" communicator. One designated process calls Undo\_Server() to get rid of the server when it is not needed any longer.

Features of this approach include:

- Support for multiple name servers
- Ability to scope the name servers to specific processes
- Ability to make such servers come and go as desired.

```
#define INIT_SERVER_TAG_1
#define UNDO SERVER TAG 1 777
static int server_key_val;
/* for attribute management for server_comm, copy callback: */
void handle copy fn(MPI Comm *oldcomm. int *kevval. void *extra state.
void *attribute_val_in, void **attribute_val_out, int *flag)
{
  /* copy the handle */
  *attribute_val_out = attribute_val_in;
  *flag = 1: /* indicate that copy to happen */
int Init server(peer comm. rank of server. server comm. new world)
MPI Comm peer comm:
int rank_of_server;
MPI_Comm *server_comm;
MPI_Comm *new_world;
                     /* new effective world, sans server */
    MPI_Comm temp_comm, lone_comm;
   MPI_Group peer_group, temp_group;
    int rank_in_peer_comm, size, color, key = 0;
```

```
218
```

```
int peer_leader, peer_leader_rank_in_temp_comm;
         MPI_Comm_rank(peer_comm, &rank_in_peer_comm);
         MPI Comm size(peer comm. &size):
6
         if ((size < 2) || (0 > rank of server) || (rank of server >= size))
             return (MPI_ERR_OTHER);
         /* create two communicators, by splitting peer comm
10
            into the server process, and everyone else */
11
12
         peer_leader = (rank_of_server + 1) % size; /* arbitrary choice */
13
14
         if ((color = (rank_in_peer_comm == rank_of_server)))
15
16
             MPI_Comm_split(peer_comm, color, key, &lone_comm);
17
18
             MPI_Intercomm_create(lone_comm, 0, peer_comm, peer_leader,
19
                                INIT SERVER TAG 1. server comm):
20
21
             MPI_Comm_free(&lone_comm);
22
             *new_world = MPI_COMM_NULL;
23
         7-
24
         else
25
26
             MPI_Comm_Split(peer_comm, color, key, &temp_comm);
27
28
             MPI_Comm_group(peer_comm, &peer_group);
29
             MPI_Comm_group(temp_comm, &temp_group);
30
             MPI_Group_translate_ranks(peer_group, 1, &peer_leader,
31
       temp_group, &peer_leader_rank_in_temp_comm);
32
33
             MPI_Intercomm_create(temp_comm, peer_leader_rank_in_temp_comm,
34
                                peer_comm, rank_of_server,
35
                                INIT_SERVER_TAG_1, server_comm);
36
37
             /* attach new world communication attribute to server comm: */
39
             /* CRITICAL SECTION FOR MULTITHREADING */
40
             if(server_keyval == MPI_KEYVAL_INVALID)
41
42
                 /* acquire the process-local name for the server keyval */
                 MPI_keyval_create(handle_copy_fn, NULL,
44
                                                     &server_keyval, NULL);
45
             }
46
47
             *new_world = temp_comm;
```

```
int peer_leader, peer_leader_rank_in_temp_comm;
         MPI_Comm_rank(peer_comm, &rank_in_peer_comm);
         MPI Comm size(peer comm. &size):
         if ((size < 2) || (0 > rank of server) || (rank of server >= size))
             return (MPI_ERR_OTHER);
         /* create two communicators, by splitting peer comm
            into the server process, and everyone else */
11
12
         peer_leader = (rank_of_server + 1) % size; /* arbitrary choice */
14
         if ((color = (rank_in_peer_comm == rank_of_server)))
15
16
             MPI_Comm_split(peer_comm, color, key, &lone_comm);
17
             MPI_Intercomm_create(lone_comm, 0, peer_comm, peer_leader,
                                INIT SERVER TAG 1. server comm):
21
             MPI_Comm_free(&lone_comm);
22
             *new_world = MPI_COMM_NULL;
23
        }
24
         else
25
        {
             MPI_Comm_Split(peer_comm, color, key, &temp_comm);
             MPI_Comm_group(peer_comm, &peer_group);
29
             MPI_Comm_group(temp_comm, &temp_group);
30
             MPI_Group_translate_ranks(peer_group, 1, &peer_leader,
31
       temp_group, &peer_leader_rank_in_temp_comm);
32
33
             MPI_Intercomm_create(temp_comm, peer_leader_rank_in_temp_comm,
2.4
                                peer_comm, rank_of_server,
35
                                INIT_SERVER_TAG_1, server_comm);
             /* attach new world communication attribute to server comm: */
             /* CRITICAL SECTION FOR MULTITHREADING */
40
             if(server_keyval == MPI_KEYVAL_INVALID)
41
                 /* acquire the process-local name for the server keyval */
                 MPI_keyval_create(handle_copy_fn, NULL,
44
                                                    &server_keyval, NULL);
45
             }
47
             *new_world = temp_comm;
```

```
219
```

22

```
/* Cache handle of intra-communicator on inter-communicator: */
        MPI_Attr_put(server_comm, server_keyval, (void *)(*new_world));
   }
   return (MPI SUCCESS):
   The actual server process would commit to running the following code:
int Do server(server comm)
MPI_Comm server_comm;
                                                                                11
   void init_queue();
   int en_queue(), de_queue(); /* keep triplets of integers
                                   for later matching (fns not shown) */
                                                                                16
   MPI Comm comm:
   MPI_Status status;
   int client_tag, client_source;
   int client_rank_in_new_world, pairs_rank_in_new_world;
   int buffer[10], count = 1:
   void *queue;
   init_queue(&queue);
   for (::)
        MPI_Recv(buffer, count, MPI_INT, MPI_ANY_SOURCE, MPI_ANY_TAG,
                 server_comm, &status); /* accept from any client */
        /* determine client: */
        client_tag = status.MPI_TAG;
        client_source = status.MPI_SOURCE;
        client_rank_in_new_world = buffer[0];
        if (client_tag == UNDO_SERVER_TAG_1)
                                                    /* client that
                                                    terminates server */
            while (de_queue(queue, MPI_ANY_TAG, &pairs_rank_in_new_world,
                            &pairs_rank_in_server))
                                                                                43
            MPI_Comm_free(&server_comm);
                                                                                44
            break:
                                                                                45
        }
        if (de_queue(queue, client_tag, &pairs_rank_in_new_world,
```

```
/* Cache handle of intra-communicator on inter-communicator: */
        MPI_Attr_put(server_comm, server_keyval, (void *)(*new_world));
    return (MPI SUCCESS):
}
   The actual server process would commit to running the following code:
int Do server(server comm)
MPI_Comm server_comm;
    void init_queue();
    int en_queue(), de_queue(); /* keep triplets of integers
                                   for later matching (fns not shown) */
    MPI Comm comm:
    MPI Status status:
    int client_tag, client_source;
    int client_rank_in_new_world, pairs_rank_in_new_world;
    int buffer[10]. count = 1:
    void *queue;
    init_queue(&queue);
    for (::)
    {
        MPI_Recv(buffer, count, MPI_INT, MPI_ANY_SOURCE, MPI_ANY_TAG,
                 server_comm, &status); /* accept from any client */
        /* determine client: */
        client_tag = status.MPI_TAG;
        client_source = status.MPI_SOURCE;
        client_rank_in_new_world = buffer[0];
        if (client_tag == UNDO_SERVER_TAG_1)
                                                   /* client that
                                                    terminates server */
            while (de_queue(queue, MPI_ANY_TAG, &pairs_rank_in_new_world,
                            &pairs_rank_in_server))
            MPI_Comm_free(&server_comm);
            break:
       }
        if (de_queue(queue, client_tag, &pairs_rank_in_new_world,
```

```
220
```

```
&pairs_rank_in_server))
              {
                  /* matched pair with same tag, tell them
                     about each other! */
                  buffer[0] = pairs_rank_in_new_world;
                  MPI Send(buffer, 1, MPI INT, client src, client tag.
                                                              server_comm);
                  buffer[0] = client rank in new world:
10
                  MPI_Send(buffer, 1, MPI_INT, pairs_rank_in_server, client_tag,
11
                            server comm):
12
              }
13
              else
14
                  en_queue(queue, client_tag, client_source,
15
                                                client_rank_in_new_world);
16
17
         }
18
     }
19
         A particular process would be responsible for ending the server when it is no longer
20
     needed. Its call to Undo server would terminate server function.
22
     int Undo_server(server_comm)
                                         /* example client that ends server */
23
     MPI Comm *server comm:
24
25
         int buffer = 0;
26
         MPI_Send(&buffer, 1, MPI_INT, 0, UNDO_SERVER_TAG_1, *server_comm);
27
         MPI Comm free(server comm):
28
29
30
         The following is a blocking name-service for inter-communication, with same semantic
31
     restrictions as MPI_Intercomm_create, but simplified syntax. It uses the functionality just
32
     defined to create the name service.
33
     int Intercomm name create(local comm, server comm, tag, comm)
34
     MPI_Comm local_comm, server_comm;
35
     int tag;
     MPI_Comm *comm;
37
         int error:
30
         int found;
                       /* attribute acquisition mgmt for new_world */
40
                        /* comm in server_comm */
41
         void *val:
42
43
         MPI_Comm new_world;
44
45
         int buffer[10], rank:
46
         int local_leader = 0;
47
```

```
&pairs_rank_in_server))
             {
                 /* matched pair with same tag, tell them
                     about each other! */
                 buffer[0] = pairs_rank_in_new_world;
                 MPI Send(buffer, 1, MPI INT, client src, client tag.
                                                             server_comm);
                 buffer[0] = client rank in new world:
                 MPI_Send(buffer, 1, MPI_INT, pairs_rank_in_server, client_tag,
11
                           server comm):
12
             }
13
             else
                 en_queue(queue, client_tag, client_source,
15
                                               client_rank_in_new_world);
16
17
        }
    }
18
         A particular process would be responsible for ending the server when it is no longer
     needed. Its call to Undo server would terminate server function.
     int Undo_server(server_comm)
                                        /* example client that ends server */
     MPI Comm *server comm:
24
25
         int buffer = 0:
         MPI_Send(&buffer, 1, MPI_INT, 0, UNDO_SERVER_TAG_1, *server_comm);
         MPI Comm free(server comm):
29
30
        The following is a blocking name-service for inter-communication, with same semantic
     restrictions as MPI_Intercomm_create, but simplified syntax. It uses the functionality just
     defined to create the name service.
     int Intercomm name create(local comm. server comm. tag. comm)
    MPI_Comm local_comm, server_comm;
    int tag;
    MPI_Comm *comm;
         int error;
         int found;
                      /* attribute acquisition mgmt for new_world */
                      /* comm in server_comm */
         void *val:
         MPI_Comm new_world;
44
         int buffer[10], rank:
         int local leader = 0:
```

6.7. CACHING 221

```
MPI_Attr_get(server_comm, server_keyval, &val, &found);
new_world = (MPI_Comm)val; /* retrieve cached handle */

MPI_Comm_rank(server_comm, &rank); /* rank in local group */

if (rank == local_leader)
{
    buffer[0] = rank;
    MPI_Send(&buffer, 1, MPI_INT, 0, tag, server_comm);
    MPI_Recv(&buffer, 1, MPI_INT, 0, tag, server_comm);
}

error = MPI_Intercomm_create(local_comm, local_leader, new_world, buffer[0], tag, comm);

return(error);
}
```

# 6.7 Caching

MPI provides a "caching" facility that allows an application to attach arbitrary pieces of information, called **attributes**, to three kinds of MPI objects, communicators, windows and datatypes. More precisely, the caching facility allows a portable library to do the following:

- pass information between calls by associating it with an MPI intra- or inter-communicator, window or datatype,
- quickly retrieve that information, and
- be guaranteed that out-of-date information is never retrieved, even if the object is freed and its handle subsequently reused by MPI.

The caching capabilities, in some form, are required by built-in MPI routines such as collective communication and application topology. Defining an interface to these capabilities as part of the MPI standard is valuable because it permits routines like collective communication and application topologies to be implemented as portable code, and also because it makes MPI more extensible by allowing user-written routines to use standard MPI calling sequences.

Advice to users. The communicator  $\mathsf{MPI\_COMM\_SELF}$  is a suitable choice for posting process-local attributes, via this attributing-caching mechanism. (End of advice to users.)

41

42

Rationale. In one extreme one can allow caching on all opaque handles. The other extreme is to only allow it on communicators. Caching has a cost associated with it and should only be allowed when it is clearly needed and the increased cost is modest. This is the reason that windows and datatypes were added but not other handles. (End of rationale.)

6.7. CACHING 221

```
MPI_Attr_get(server_comm, server_keyval, &val, &found);
new_world = (MPI_Comm)val; /* retrieve cached handle */

MPI_Comm_rank(server_comm, &rank); /* rank in local group */

if (rank == local_leader)
{
    buffer[0] = rank;
    MPI_Send(&buffer, 1, MPI_INT, 0, tag, server_comm);
    MPI_Recv(&buffer, 1, MPI_INT, 0, tag, server_comm);
}

error = MPI_Intercomm_create(local_comm, local_leader, new_world, buffer[0], tag, comm);

return(error);
}
```

# 6.7 Caching

MPI provides a "caching" facility that allows an application to attach arbitrary pieces of information, called **attributes**, to three kinds of MPI objects, communicators, windows and datatypes. More precisely, the caching facility allows a portable library to do the following:

- pass information between calls by associating it with an MPI intra- or inter-communicator, window or datatype,
- quickly retrieve that information, and
- be guaranteed that out-of-date information is never retrieved, even if the object is freed and its handle subsequently reused by MPI.

The caching capabilities, in some form, are required by built-in MPI routines such as collective communication and application topology. Defining an interface to these capabilities as part of the MPI standard is valuable because it permits routines like collective communication and application topologies to be implemented as portable code, and also because it makes MPI more extensible by allowing user-written routines to use standard MPI calling sequences.

Advice to users. The communicator MPI\_COMM\_SELF is a suitable choice for posting process-local attributes, via this attributing-caching mechanism. ( $End\ of\ advice\ to\ users.$ )

42

Rationale. In one extreme one can allow caching on all opaque handles. The other extreme is to only allow it on communicators. Caching has a cost associated with it and should only be allowed when it is clearly needed and the increased cost is modest. This is the reason that windows and datatypes were added but not other handles. (End of rationale.)

11

12

15

17

18

20

21

22

23

24

25

26

27

28 29

32

33

34

35

36

37

39

40

41

42

43

44

45

46

47

One difficulty is the potential for size differences between Fortran integers and C pointers. To overcome this problem with attribute caching on communicators, functions are also given for this case. The functions to cache on datatypes and windows also address this issue. For a general discussion of the address size problem, see Section 16.3.6.

Advice to implementors. High-quality implementations should raise an error when a keyval that was created by a call to MPI\_XXX\_CREATE\_KEYVAL is used with an object of the wrong type with a call to MPI\_YYY\_GET\_ATTR, MPI\_YYY\_SET\_ATTR, MPI\_YYY\_DELETE\_ATTR, or MPI\_YYY\_FREE\_KEYVAL. To do so, it is necessary to maintain, with each keyval, information on the type of the associated user function. (End of advice to implementors.)

#### 6.7.1 Functionality

Attributes can be attached to communicators, windows, and datatypes. Attributes are local to the process and specific to the communicator to which they are attached. Attributes are not propagated by MPI from one communicator to another except when the communicator is duplicated using MPI\_COMM\_DUP (and even then the application must give specific permission through callback functions for the attribute to be copied).

Advice to users. Attributes in C are of type void \*. Typically, such an attribute will be a pointer to a structure that contains further information, or a handle to an MPI object. In Fortran, attributes are of type INTEGER. Such attribute can be a handle to an MPI object, or just an integer-valued attribute. (End of advice to users.)

Advice to implementors. Attributes are scalar values, equal in size to, or larger than a C-language pointer. Attributes can always hold an MPI handle. (End of advice to implementors.)

The caching interface defined here requires that attributes be stored by MPI opaquely within a communicator, window, and datatype. Accessor functions include the following:

- obtain a key value (used to identify an attribute); the user specifies "callback" functions by which MPI informs the application when the communicator is destroyed or copied.
- store and retrieve the value of an attribute;

Advice to implementors. Caching and callback functions are only called synchronously, in response to explicit application requests. This avoid problems that result from repeated crossings between user and system space. (This synchronous calling rule is a general property of MPI.)

The choice of key values is under control of MPI. This allows MPI to optimize its implementation of attribute sets. It also avoids conflict between independent modules caching information on the same communicators.

A much smaller interface, consisting of just a callback facility, would allow the entire caching facility to be implemented by portable code. However, with the minimal callback interface, some form of table searching is implied by the need to handle arbitrary communicators. In contrast, the more complete interface defined here permits rapid

One difficulty is the potential for size differences between Fortran integers and C pointers. To overcome this problem with attribute caching on communicators, functions are also given for this case. The functions to cache on datatypes and windows also address this issue. For a general discussion of the address size problem, see Section 16.3.6.

Advice to implementors. High-quality implementations should raise an error when a keyval that was created by a call to MPI\_XXX\_CREATE\_KEYVAL is used with an object of the wrong type with a call to MPI\_YYY\_GET\_ATTR, MPI\_YYY\_SET\_ATTR, MPI\_YYY\_DELETE\_ATTR, or MPI\_YYY\_FREE\_KEYVAL. To do so, it is necessary to maintain, with each keyval, information on the type of the associated user function. (End of advice to implementors.)

#### 6.7.1 Functionality

11

12 13

15

22

23

24

33

34

35

36

44

46

47

Attributes can be attached to communicators, windows, and datatypes. Attributes are local to the process and specific to the communicator to which they are attached. Attributes are not propagated by MPI from one communicator to another except when the communicator is duplicated using MPI\_COMM\_DUP (and even then the application must give specific permission through callback functions for the attribute to be copied).

Advice to users. Attributes in C are of type void \*. Typically, such an attribute will be a pointer to a structure that contains further information, or a handle to an MPI object. In Fortran, attributes are of type INTEGER. Such attribute can be a handle to an MPI object, or just an integer-valued attribute. (End of advice to users.)

Advice to implementors. Attributes are scalar values, equal in size to, or larger than a C-language pointer. Attributes can always hold an MPI handle. (End of advice to implementors.)

The caching interface defined here requires that attributes be stored by MPI opaquely within a communicator, window, and datatype. Accessor functions include the following:

- obtain a key value (used to identify an attribute); the user specifies "callback" functions by which MPI informs the application when the communicator is destroyed or copied.
- store and retrieve the value of an attribute;

Advice to implementors. Caching and callback functions are only called synchronously, in response to explicit application requests. This avoid problems that result from repeated crossings between user and system space. (This synchronous calling rule is a general property of MPI.)

The choice of key values is under control of MPI. This allows MPI to optimize its implementation of attribute sets. It also avoids conflict between independent modules caching information on the same communicators.

A much smaller interface, consisting of just a callback facility, would allow the entire caching facility to be implemented by portable code. However, with the minimal callback interface, some form of table searching is implied by the need to handle arbitrary communicators. In contrast, the more complete interface defined here permits rapid 6.7. CACHING 223

access to attributes through the use of pointers in communicators (to find the attribute table) and cleverly chosen key values (to retrieve individual attributes). In light of the efficiency "hit" inherent in the minimal interface, the more complete interface defined here is seen to be superior. (End of advice to implementors.)

MPI provides the following services related to caching. They are all process local.

#### 6.7.2 Communicators

Functions for caching on communicators are:

MPI\_COMM\_CREATE\_KEYVAL(comm\_copy\_attr\_fn, comm\_delete\_attr\_fn, comm\_keyval, extra\_state)

```
IN comm_copy_attr_fn copy callback function for comm_keyval (function)

IN comm_delete_attr_fn delete callback function for comm_keyval (function)

OUT comm_keyval key value for future access (integer)

IN extra state extra state for callback functions
```

MPI\_COMM\_CREATE\_KEYVAL(COMM\_COPY\_ATTR\_FN, COMM\_DELETE\_ATTR\_FN, COMM\_KEYVAL, EXTRA\_STATE, IERROR)

```
EXTERNAL COMM_COPY_ATTR_FN, COMM_DELETE_ATTR_FN
INTEGER COMM_KEYVAL, IERROR
INTEGER(KIND=MPI_ADDRESS_KIND) EXTRA_STATE
```

Generates a new attribute key. Keys are locally unique in a process, and opaque to user, though they are explicitly stored in integers. Once allocated, the key value can be used to associate attributes and access them on any locally defined communicator.

This function replaces MPI\_KEYVAL\_CREATE, whose use is deprecated. The C binding is identical. The Fortran binding differs in that extra\_state is an address-sized integer. Also, the copy and delete callback functions have Fortran bindings that are consistent with address-sized attributes.

The C callback functions are:

and

6.7. CACHING 223

access to attributes through the use of pointers in communicators (to find the attribute table) and cleverly chosen key values (to retrieve individual attributes). In light of the efficiency "hit" inherent in the minimal interface, the more complete interface defined here is seen to be superior. (*End of advice to implementors*.)

MPI provides the following services related to caching. They are all process local.

#### 6.7.2 Communicators

12

14

15

22

41

44

45

47

Functions for caching on communicators are:

 $\label{eq:mpl_comm_comm_delete_attr_fn, comm_delete_attr_fn, comm_keyval, extra_state)} \\ \text{MPI_COMM\_CREATE\_KEYVAL}(comm\_copy\_attr\_fn, comm\_delete\_attr\_fn, comm\_keyval, extra_state)} \\$ 

```
IN comm_copy_attr_fn copy callback function for comm_keyval (function)

IN comm_delete_attr_fn delete callback function for comm_keyval (function)

OUT comm_keyval key value for future access (integer)

IN extra state extra state for callback functions
```

MPI\_COMM\_CREATE\_KEYVAL(COMM\_COPY\_ATTR\_FN, COMM\_DELETE\_ATTR\_FN, COMM\_KEYVAL, EXTRA\_STATE, IERROR)

```
EXTERNAL COMM_COPY_ATTR_FN, COMM_DELETE_ATTR_FN
INTEGER COMM_KEYVAL, IERROR
INTEGER(KIND=MPI_ADDRESS_KIND) EXTRA_STATE
```

Generates a new attribute key. Keys are locally unique in a process, and opaque to user, though they are explicitly stored in integers. Once allocated, the key value can be used to associate attributes and access them on any locally defined communicator.

This function replaces MPI\_KEYVAL\_CREATE, whose use is deprecated. The C binding is identical. The Fortran binding differs in that extra\_state is an address-sized integer. Also, the copy and delete callback functions have Fortran bindings that are consistent with address-sized attributes.

The C callback functions are:

void \*attribute val. void \*extra state):

24

25

29

30

31

34

35

38

39

40

41

42

43

44

45

46

47

224

23

30

31

41

42

46

```
which are the same as the MPI-1.1 calls but with a new name. The old names are deprecated.
         The Fortran callback functions are:
    SUBROUTINE COMM_COPY_ATTR_FN(OLDCOMM, COMM_KEYVAL, EXTRA_STATE,
                  ATTRIBUTE_VAL_IN, ATTRIBUTE_VAL_OUT, FLAG, IERROR)
         INTEGER OLDCOMM, COMM_KEYVAL, IERROR
         INTEGER(KIND=MPI ADDRESS KIND) EXTRA STATE, ATTRIBUTE VAL IN.
             ATTRIBUTE_VAL_OUT
         LOGICAL FLAG
         and
10
     SUBROUTINE COMM_DELETE_ATTR_FN(COMM, COMM_KEYVAL, ATTRIBUTE_VAL,
11
                   EXTRA_STATE, IERROR)
12
         INTEGER COMM, COMM KEYVAL, IERROR
13
         INTEGER(KIND=MPI_ADDRESS_KIND) ATTRIBUTE_VAL, EXTRA_STATE
14
15
         The C++ callbacks are:
16
     typedef int MPI::Comm::Copy_attr_function(const MPI::Comm& oldcomm,
17
                  int comm_keyval, void* extra_state, void* attribute_val_in,
18
                  void* attribute_val_out, bool& flag);
19
20
     typedef int MPI::Comm::Delete_attr_function(MPI::Comm& comm,
                  int comm_keyval, void* attribute_val, void* extra_state);
22
```

The comm\_copy\_attr\_fn function is invoked when a communicator is duplicated by MPI\_COMM\_DUP. comm\_copy\_attr\_fn should be of type MPI\_Comm\_copy\_attr\_function. The copy callback function is invoked for each key value in oldcomm in arbitrary order. Each call to the copy callback is made with a key value and its corresponding attribute. If it returns flag = 0, then the attribute is deleted in the duplicated communicator. Otherwise (flag = 1), the new attribute value is set to the value returned in attribute\_val\_out. The function returns MPI\_SUCCESS on success and an error code on failure (in which case MPI\_COMM\_DUP will fail).

The argument comm\_copy\_attr\_fn may be specified as MPI\_COMM\_NULL\_COPY\_FN or MPI\_COMM\_DUP\_FN from either C, C++, or Fortran. MPI\_COMM\_NULL\_COPY\_FN is a function that does nothing other than returning flag = 0 and MPI\_SUCCESS. MPI\_COMM\_DUP\_FN is a simple-minded copy function that sets flag = 1, returns the value of attribute\_val\_in in attribute\_val\_out, and returns MPI\_SUCCESS. These replace the MPI-1 predefined callbacks MPI\_NULL\_COPY\_FN and MPI\_DUP\_FN, whose use is deprecated.

Advice to users. Even though both formal arguments attribute\_val\_in and attribute\_val\_out are of type void \*, their usage differs. The C copy function is passed by MPI in attribute\_val\_in the value of the attribute, and in attribute\_val\_out the address of the attribute, so as to allow the function to return the (new) attribute value. The use of type void \* for both is to avoid messy type casts.

A valid copy function is one that completely duplicates the information by making a full duplicate copy of the data structures implied by an attribute; another might just make another reference to that data structure, while using a reference-count mechanism. Other types of attributes might not copy at all (they might be specific to oldcomm only). (End of advice to users.)

```
which are the same as the MPI-1.1 calls but with a new name. The old names are deprecated.
        The Fortran callback functions are:
    SUBROUTINE COMM_COPY_ATTR_FN(OLDCOMM, COMM_KEYVAL, EXTRA_STATE,
                  ATTRIBUTE VAL IN. ATTRIBUTE VAL OUT. FLAG. IERROR)
        INTEGER OLDCOMM, COMM_KEYVAL, IERROR
        INTEGER(KIND=MPI ADDRESS KIND) EXTRA STATE, ATTRIBUTE VAL IN.
             ATTRIBUTE_VAL_OUT
        LOGICAL FLAG
        and
    SUBROUTINE COMM_DELETE_ATTR_FN(COMM, COMM_KEYVAL, ATTRIBUTE_VAL,
                  EXTRA_STATE, IERROR)
12
        INTEGER COMM, COMM KEYVAL, IERROR
        INTEGER(KIND=MPI_ADDRESS_KIND) ATTRIBUTE_VAL, EXTRA_STATE
15
        The C++ callbacks are:
    typedef int MPI::Comm::Copy_attr_function(const MPI::Comm& oldcomm,
                  int comm_keyval, void* extra_state, void* attribute_val_in,
                  void* attribute_val_out, bool& flag);
    typedef int MPI::Comm::Delete_attr_function(MPI::Comm& comm,
                  int comm_keyval, void* attribute_val, void* extra_state);
22
```

The comm\_copy\_attr\_fn function is invoked when a communicator is duplicated by MPI\_COMM\_DUP. comm\_copy\_attr\_fn should be of type MPI\_Comm\_copy\_attr\_function. The copy callback function is invoked for each key value in oldcomm in arbitrary order. Each call to the copy callback is made with a key value and its corresponding attribute. If it returns flag = 0, then the attribute is deleted in the duplicated communicator. Otherwise (flag = 1), the new attribute value is set to the value returned in attribute\_val\_out. The function returns MPI\_SUCCESS on success and an error code on failure (in which case MPI\_COMM\_DUP will fail).

The argument comm\_copy\_attr\_fn may be specified as MPI\_COMM\_NULL\_COPY\_FN or MPI\_COMM\_DUP\_FN from either C, C++, or Fortran. MPI\_COMM\_NULL\_COPY\_FN is a function that does nothing other than returning flag = 0 and MPI\_SUCCESS. MPI\_COMM\_DUP\_FN is a simple-minded copy function that sets flag = 1, returns the value of attribute\_val\_in in attribute\_val\_out, and returns MPI\_SUCCESS. These replace the MPI-1 predefined callbacks MPI\_NULL\_COPY\_FN and MPI\_DUP\_FN, whose use is deprecated.

Advice to users. Even though both formal arguments attribute\_val\_in and attribute\_val\_out are of type void \*, their usage differs. The C copy function is passed by MPI in attribute\_val\_in the value of the attribute, and in attribute\_val\_out the address of the attribute, so as to allow the function to return the (new) attribute value. The use of type void \* for both is to avoid messy type casts.

A valid copy function is one that completely duplicates the information by making a full duplicate copy of the data structures implied by an attribute; another might just make another reference to that data structure, while using a reference-count mechanism. Other types of attributes might not copy at all (they might be specific to oldcomm only). (End of advice to users.)

6.7. CACHING 225

Advice to implementors. A C interface should be assumed for copy and delete functions associated with key values created in C; a Fortran calling interface should be assumed for key values created in Fortran. (End of advice to implementors.)

Analogous to comm\_copy\_attr\_fn is a callback deletion function, defined as follows. The comm\_delete\_attr\_fn function is invoked when a communicator is deleted by MPI\_COMM\_FREE or when a call is made explicitly to MPI\_COMM\_DELETE\_ATTR. comm\_delete\_attr\_fn should be of type MPI\_Comm\_delete\_attr\_function.

This function is called by MPI\_COMM\_FREE, MPI\_COMM\_DELETE\_ATTR, and MPI\_COMM\_SET\_ATTR to do whatever is needed to remove an attribute. The function returns MPI\_SUCCESS on success and an error code on failure (in which case MPI\_COMM\_FREE will fail).

11

17

21 22 23

The argument comm\_delete\_attr\_fn may be specified as MPI\_COMM\_NULL\_DELETE\_FN from either C, C++, or Fortran. MPI\_COMM\_NULL\_DELETE\_FN is a function that does nothing, other than returning MPI\_SUCCESS. MPI\_COMM\_NULL\_DELETE\_FN replaces MPI\_NULL\_DELETE\_FN, whose use is deprecated.

If an attribute copy function or attribute delete function returns other than MPI\_SUCCESS, then the call that caused it to be invoked (for example, MPI\_COMM\_FREE), is erroneous.

The special key value MPI\_KEYVAL\_INVALID is never returned by MPI\_KEYVAL\_CREATE. Therefore, it can be used for static initialization of key values.

MPI\_COMM\_FREE\_KEYVAL(comm\_keyval)

INOUT comm\_keyval key value (integer)

int MPI Comm free kevval(int \*comm kevval)

MPI\_COMM\_FREE\_KEYVAL(COMM\_KEYVAL, IERROR)

INTEGER COMM\_KEYVAL, IERROR

static void MPI::Comm::Free\_keyval(int& comm\_keyval)

Frees an extant attribute key. This function sets the value of keyval to MPI\_KEYVAL\_INVALID. Note that it is not erroneous to free an attribute key that is in use, because the actual free does not transpire until after all references (in other communicators on the process) to the key have been freed. These references need to be explictly freed by the program, either via calls to MPI\_COMM\_DELETE\_ATTR that free one attribute instance, or by calls to MPI\_COMM\_FREE that free all attribute instances associated with the freed communicator.

This call is identical to the MPI-1 call MPI\_KEYVAL\_FREE but is needed to match the new communicator-specific creation function. The use of MPI\_KEYVAL\_FREE is deprecated.

6.7. CACHING 225

Advice to implementors. A C interface should be assumed for copy and delete functions associated with key values created in C; a Fortran calling interface should be assumed for key values created in Fortran. (End of advice to implementors.)

Analogous to comm\_copy\_attr\_fn is a callback deletion function, defined as follows. The comm\_delete\_attr\_fn function is invoked when a communicator is deleted by MPI\_COMM\_FREE or when a call is made explicitly to MPI\_COMM\_DELETE\_ATTR. comm\_delete attr\_fn should be of type MPI\_Comm\_delete attr\_function.

This function is called by MPI\_COMM\_FREE, MPI\_COMM\_DELETE\_ATTR, and MPI\_COMM\_SET\_ATTR to do whatever is needed to remove an attribute. The function returns MPI\_SUCCESS on success and an error code on failure (in which case MPI\_COMM\_FREE will fail).

The argument comm\_delete\_attr\_fn may be specified as MPI\_COMM\_NULL\_DELETE\_FN from either C, C++, or Fortran. MPI\_COMM\_NULL\_DELETE\_FN is a function that does nothing, other than returning MPI\_SUCCESS. MPI\_COMM\_NULL\_DELETE\_FN replaces MPI\_NULL\_DELETE\_FN, whose use is deprecated.

If an attribute copy function or attribute delete function returns other than MPI\_SUCCESS, then the call that caused it to be invoked (for example, MPI\_COMM\_FREE), is erroneous.

The special key value MPI\_KEYVAL\_INVALID is never returned by MPI\_KEYVAL\_CREATE. Therefore, it can be used for static initialization of key values.

MPI\_COMM\_FREE\_KEYVAL(comm\_keyval)

INOUT comm\_keyval key value (integer)

int MPI Comm free kevval(int \*comm kevval)

MPI\_COMM\_FREE\_KEYVAL(COMM\_KEYVAL, IERROR)

INTEGER COMM\_KEYVAL, IERROR

static void MPI::Comm::Free\_keyval(int& comm\_keyval)

Frees an extant attribute key. This function sets the value of keyval to MPI\_KEYVAL\_INVALID. Note that it is not erroneous to free an attribute key that is in use, because the actual free does not transpire until after all references (in other communicators on the process) to the key have been freed. These references need to be explictly freed by the program, either via calls to MPI\_COMM\_DELETE\_ATTR that free one attribute instance, or by calls to MPI\_COMM\_FREE that free all attribute instances associated with the freed communicator.

This call is identical to the MPI-1 call MPI\_KEYVAL\_FREE but is needed to match the new communicator-specific creation function. The use of MPI\_KEYVAL\_FREE is deprecated.

12

13

15

24

41

42

47

LOGICAL FLAG

```
226
     MPI_COMM_SET_ATTR(comm, comm_keyval, attribute_val)
       INOUT
                                            communicator from which attribute will be attached
               comm
                                            (handle)
       IN
                comm_keyval
                                            key value (integer)
       IN
                attribute val
                                            attribute value
     int MPI_Comm_set_attr(MPI_Comm comm, int comm_keyval, void *attribute_val)
     MPI_COMM_SET_ATTR(COMM, COMM_KEYVAL, ATTRIBUTE_VAL, IERROR)
         INTEGER COMM, COMM_KEYVAL, IERROR
         INTEGER(KIND=MPI_ADDRESS_KIND) ATTRIBUTE_VAL
12
     void MPI::Comm::Set_attr(int comm_keyval, const void* attribute_val) const
         This function stores the stipulated attribute value attribute val for subsequent retrieval
     by MPI_COMM_GET_ATTR. If the value is already present, then the outcome is as if
     MPI COMM DELETE ATTR was first called to delete the previous value (and the callback
     function comm_delete_attr_fn was executed), and a new value was next stored. The call
     is erroneous if there is no key with value keyval; in particular MPI_KEYVAL_INVALID is an
     erroneous key value. The call will fail if the comm delete attr fn function returned an error
     code other than MPI SUCCESS.
         This function replaces MPI_ATTR_PUT, whose use is deprecated. The C binding is
     identical. The Fortran binding differs in that attribute_val is an address-sized integer.
24
```

11

13

14

15

17

18

22

23

42

44

47

IN	comm	communicator to which the attribute is attached (handle) $$
IN	comm_keyval	key value (integer)
OUT	attribute_val	$attribute\ value,\ unless\ flag = false$
OUT	flag	false if no attribute is associated with the key (logical)
int MPI_C	<pre>int *flag)</pre>	nm, int comm_keyval, void *attribute_val,
MPI_COMM_	GET_ATTR(COMM, COMM_KEYVA ER COMM, COMM_KEYVAL, IEI	AL, ATTRIBUTE_VAL, FLAG, IERROR) RROR

Retrieves attribute value by key. The call is erroneous if there is no key with value keyval. On the other hand, the call is correct if the key value exists, but no attribute is attached on comm for that key; in such case, the call returns flag = false. In particular MPI\_KEYVAL\_INVALID is an erroneous key value.

Advice to users. The call to MPI\_Comm\_set\_attr passes in attribute\_val the value of the attribute; the call to MPI\_Comm\_get\_attr passes in attribute\_val the address of the

```
MPI_COMM_SET_ATTR(comm, comm_keyval, attribute_val)
 INOUT
                                    communicator from which attribute will be attached
          comm
                                    (handle)
 IN
          comm_keyval
                                    key value (integer)
 IN
           attribute val
                                    attribute value
int MPI_Comm_set_attr(MPI_Comm comm, int comm_keyval, void *attribute_val)
MPI_COMM_SET_ATTR(COMM, COMM_KEYVAL, ATTRIBUTE_VAL, IERROR)
    INTEGER COMM, COMM_KEYVAL, IERROR
   INTEGER(KIND=MPI_ADDRESS_KIND) ATTRIBUTE_VAL
void MPI::Comm::Set_attr(int comm_keyval, const void* attribute_val) const
```

CHAPTER 6. GROUPS, CONTEXTS, COMMUNICATORS, AND CACHING

This function stores the stipulated attribute value attribute val for subsequent retrieval by MPI\_COMM\_GET\_ATTR. If the value is already present, then the outcome is as if MPI COMM DELETE ATTR was first called to delete the previous value (and the callback function comm\_delete\_attr\_fn was executed), and a new value was next stored. The call is erroneous if there is no key with value keyval; in particular MPI\_KEYVAL\_INVALID is an erroneous key value. The call will fail if the comm\_delete\_attr\_fn function returned an error code other than MPI SUCCESS.

This function replaces MPI\_ATTR\_PUT, whose use is deprecated. The C binding is identical. The Fortran binding differs in that attribute\_val is an address-sized integer.

# MPI\_COMM\_GET\_ATTR(comm, comm\_keyval, attribute\_val, flag)

	,	3 4		
IN	comm	communicator to which the attribute is attached (handle) $$		
IN	comm_keyval	key value (integer)		
OUT	attribute_val	attribute value, unless $flag = false$		
OUT	flag	${\sf false}$ if no attribute is associated with the key (logical)		
<pre>int MPI_Comm_get_attr(MPI_Comm comm, int comm_keyval, void *attribute_val,</pre>				
MPI_COMM_GET_ATTR(COMM, COMM_KEYVAL, ATTRIBUTE_VAL, FLAG, IERROR) INTEGER COMM, COMM_KEYVAL, IERROR INTEGER(KIND=MPI_ADDRESS_KIND) ATTRIBUTE_VAL				

bool MPI::Comm::Get\_attr(int comm\_keyval, void\* attribute\_val) const

Retrieves attribute value by key. The call is erroneous if there is no key with value keyval. On the other hand, the call is correct if the key value exists, but no attribute is attached on comm for that key; in such case, the call returns flag = false. In particular MPI\_KEYVAL\_INVALID is an erroneous key value.

Advice to users. The call to MPI\_Comm\_set\_attr passes in attribute\_val the value of the attribute; the call to MPI\_Comm\_get\_attr passes in attribute\_val the address of the 6.7. CACHING 227

location where the attribute value is to be returned. Thus, if the attribute value itself is a pointer of type void\*, then the actual attribute\_val parameter to MPI\_Comm\_set\_attr will be of type void\* and the actual attribute\_val parameter to MPI\_Comm\_get\_attr will be of type void\*\*. (End of advice to users.)

Rationale. The use of a formal parameter attribute\_val or type void\* (rather than void\*\*) avoids the messy type casting that would be needed if the attribute value is declared with a type other than void\*. (End of rationale.)

This function replaces MPI\_ATTR\_GET, whose use is deprecated. The C binding is identical. The Fortran binding differs in that attribute\_val is an address-sized integer.

#### MPI\_COMM\_DELETE\_ATTR(comm, comm\_keyval)

 $\ensuremath{\mathsf{INOUT}}$   $\ensuremath{\mathsf{comm}}$  communicator from which the attribute is deleted (handle)

IN comm\_keyval key value (integer)

int MPI\_Comm\_delete\_attr(MPI\_Comm comm, int comm\_keyval)

MPI\_COMM\_DELETE\_ATTR(COMM, COMM\_KEYVAL, IERROR)
INTEGER COMM, COMM\_KEYVAL, IERROR

void MPI::Comm::Delete\_attr(int comm\_keyval)

Delete attribute from cache by key. This function invokes the attribute delete function <code>comm\_delete\_attr\_fn</code> specified when the <code>keyval</code> was created. The call will fail if the <code>comm\_delete\_attr\_fn</code> function returns an error code other than <code>MPI\_SUCCESS</code>.

Whenever a communicator is replicated using the function MPI\_COMM\_DUP, all callback copy functions for attributes that are currently set are invoked (in arbitrary order). Whenever a communicator is deleted using the function MPI\_COMM\_FREE all callback delete functions for attributes that are currently set are invoked.

This function is the same as MPI\_ATTR\_DELETE but is needed to match the new communicator specific functions. The use of MPI\_ATTR\_DELETE is deprecated.

#### 6.7.3 Windows

The new functions for caching on windows are:

6.7. CACHING 227

location where the attribute value is to be returned. Thus, if the attribute value itself is a pointer of type void\*, then the actual attribute\_val parameter to MPI\_Comm\_set\_attr will be of type void\* and the actual attribute\_val parameter to MPI\_Comm\_get\_attr will be of type void\*\*. (End of advice to users.)

Rationale. The use of a formal parameter attribute\_val or type void\* (rather than void\*\*) avoids the messy type casting that would be needed if the attribute value is declared with a type other than void\*. (End of rationale.)

This function replaces MPI\_ATTR\_GET, whose use is deprecated. The C binding is identical. The Fortran binding differs in that attribute\_val is an address-sized integer.

# MPI\_COMM\_DELETE\_ATTR(comm, comm\_keyval)

 $\begin{array}{ccc} \text{INOUT} & \text{comm} & \text{communicator from which the attribute is deleted (handle)} \\ \end{array}$ 

IN comm\_keyval key value (integer)

int MPI\_Comm\_delete\_attr(MPI\_Comm comm, int comm\_keyval)

MPI\_COMM\_DELETE\_ATTR(COMM, COMM\_KEYVAL, IERROR)
INTEGER COMM, COMM\_KEYVAL, IERROR

void MPI::Comm::Delete\_attr(int comm\_keyval)

Delete attribute from cache by key. This function invokes the attribute delete function <code>comm\_delete\_attr\_fn</code> specified when the <code>keyval</code> was created. The call will fail if the <code>comm\_delete\_attr\_fn</code> function returns an error code other than <code>MPI\_SUCCESS</code>.

Whenever a communicator is replicated using the function MPI\_COMM\_DUP, all callback copy functions for attributes that are currently set are invoked (in arbitrary order). Whenever a communicator is deleted using the function MPI\_COMM\_FREE all callback delete functions for attributes that are currently set are invoked.

This function is the same as MPI\_ATTR\_DELETE but is needed to match the new communicator specific functions. The use of MPI\_ATTR\_DELETE is deprecated.

#### 6.7.3 Windows

The new functions for caching on windows are:

12 13

14

15

16

17

18

20

21

22

23

24

25

28

29

33

34

35

38 39

40

41

42

43

44

45

46

47

ATTRIBUTE VAL OUT

LOGICAL FLAG

and

MPI\_WIN\_CREATE\_KEYVAL(win\_copy\_attr\_fn, win\_delete\_attr\_fn, win\_keyval, extra\_state)

```
MPI_WIN_CREATE_KEYVAL(win_copy_attr_fn, win_delete_attr_fn, win_keyval, extra_state)
 IN
          win_copy_attr_fn
                                     copy callback function for win keyval (function)
 IN
          win_delete_attr_fn
                                     delete callback function for win_keyval (function)
 OUT
          win kevval
                                     key value for future access (integer)
 IN
          extra state
                                     extra state for callback functions
int MPI_Win_create_keyval(MPI_Win_copy_attr_function *win_copy_attr_fn,
              MPI Win delete attr function *win delete attr fn.
             int *win_keyval, void *extra_state)
MPI_WIN_CREATE_KEYVAL(WIN_COPY_ATTR_FN, WIN_DELETE_ATTR_FN, WIN_KEYVAL,
              EXTRA STATE, IERROR)
    EXTERNAL WIN COPY ATTR FN. WIN DELETE ATTR FN
    INTEGER WIN KEYVAL, IERROR
    INTEGER(KIND=MPI_ADDRESS_KIND) EXTRA_STATE
static int MPI::Win::Create_keyval(MPI::Win::Copy_attr_function*
             win copy attr fn.
             MPI::Win::Delete_attr_function* win_delete_attr_fn,
             void* extra_state)
    The argument win copy attr fn may be specified as MPI WIN NULL COPY FN or
MPI_WIN_DUP_FN from either C, C++, or Fortran. MPI_WIN_NULL_COPY_FN is a
function that does nothing other than returning flag = 0 and MPI_SUCCESS.
MPI_WIN_DUP_FN is a simple-minded copy function that sets flag = 1, returns the value
of attribute val in in attribute val out, and returns MPI SUCCESS.
    The argument win_delete_attr_fn may be specified as MPI_WIN_NULL_DELETE_FN
from either C, C++, or Fortran. MPI_WIN_NULL_DELETE_FN is a function that does
nothing, other than returning MPI_SUCCESS.
   The C callback functions are:
typedef int MPI_Win_copy_attr_function(MPI_Win oldwin, int win_keyval,
             void *extra_state, void *attribute_val_in,
             void *attribute_val_out, int *flag);
    and
typedef int MPI_Win_delete_attr_function(MPI_Win win, int win_keyval,
             void *attribute_val, void *extra_state);
    The Fortran callback functions are:
SUBROUTINE WIN COPY ATTR FN(OLDWIN, WIN KEYVAL, EXTRA STATE,
              ATTRIBUTE_VAL_IN, ATTRIBUTE_VAL_OUT, FLAG, IERROR)
    INTEGER OLDWIN, WIN_KEYVAL, IERROR
    INTEGER(KIND=MPI_ADDRESS_KIND) EXTRA_STATE, ATTRIBUTE_VAL_IN,
```

```
win_copy_attr_fn
                                          copy callback function for win keyval (function)
      IN
               win_delete_attr_fn
                                          delete callback function for win_keyval (function)
      OUT
               win kevval
                                          key value for future access (integer)
      IN
                extra state
                                          extra state for callback functions
     int MPI_Win_create_keyval(MPI_Win_copy_attr_function *win_copy_attr_fn,
                   MPI Win delete attr function *win delete attr fn.
                   int *win_keyval, void *extra_state)
13
     MPI_WIN_CREATE_KEYVAL(WIN_COPY_ATTR_FN, WIN_DELETE_ATTR_FN, WIN_KEYVAL,
                   EXTRA STATE, IERROR)
15
         EXTERNAL WIN COPY ATTR FN. WIN DELETE ATTR FN
         INTEGER WIN KEYVAL, IERROR
17
         INTEGER(KIND=MPI_ADDRESS_KIND) EXTRA_STATE
     static int MPI::Win::Create_keyval(MPI::Win::Copy_attr_function*
                   win copy attr fn.
                   MPI::Win::Delete_attr_function* win_delete_attr_fn,
21
                   void* extra state)
22
23
         The argument win_copy_attr_fn may be specified as MPI_WIN_NULL_COPY_FN or
     MPI_WIN_DUP_FN from either C, C++, or Fortran. MPI_WIN_NULL_COPY_FN is a
     function that does nothing other than returning flag = 0 and MPI_SUCCESS.
     MPI_WIN_DUP_FN is a simple-minded copy function that sets flag = 1, returns the value
     of attribute val in in attribute val out, and returns MPI SUCCESS.
         The argument win_delete_attr_fn may be specified as MPI_WIN_NULL_DELETE_FN
     from either C, C++, or Fortran. MPI_WIN_NULL_DELETE_FN is a function that does
     nothing, other than returning MPI_SUCCESS.
        The C callback functions are:
     typedef int MPI_Win_copy_attr_function(MPI_Win oldwin, int win_keyval,
                   void *extra_state, void *attribute_val_in,
34
                   void *attribute_val_out, int *flag);
35
        and
     typedef int MPI_Win_delete_attr_function(MPI_Win win, int win_keyval,
                   void *attribute_val, void *extra_state);
        The Fortran callback functions are:
     SUBROUTINE WIN COPY ATTR FN(OLDWIN, WIN KEYVAL, EXTRA STATE.
                   ATTRIBUTE_VAL_IN, ATTRIBUTE_VAL_OUT, FLAG, IERROR)
42
         INTEGER OLDWIN, WIN_KEYVAL, IERROR
         INTEGER(KIND=MPI_ADDRESS_KIND) EXTRA_STATE, ATTRIBUTE_VAL_IN,
44
             ATTRIBUTE VAL OUT
45
        LOGICAL FLAG
         and
47
```

SUBROUTINE WIN\_DELETE\_ATTR\_FN(WIN, WIN\_KEYVAL, ATTRIBUTE\_VAL, EXTRA\_STATE, IERROR)

229

INTEGER WIN, WIN\_KEYVAL, IERROR
INTEGER(KIND=MPI ADDRESS KIND) ATTRIBUTE VAL. EXTRA STATE

The C++ callbacks are:

and

6.7. CACHING

If an attribute copy function or attribute delete function returns other than MPI\_SUCCESS, then the call that caused it to be invoked (for example, MPI\_WIN\_FREE), is erroneous.

MPI\_WIN\_FREE\_KEYVAL(win\_keyval)

INOUT win\_keyval key value (integer)

int MPI\_Win\_free\_keyval(int \*win\_keyval)

MPI\_WIN\_FREE\_KEYVAL(WIN\_KEYVAL, IERROR)
INTEGER WIN KEYVAL. IERROR

static void MPI::Win::Free\_keyval(int& win\_keyval)

MPI\_WIN\_SET\_ATTR(win, win\_keyval, attribute\_val)

INOUT win window to which attribute will be attached (handle)

IN win\_keyval key value (integer)
IN attribute val attribute value

int MPI\_Win\_set\_attr(MPI\_Win win, int win\_keyval, void \*attribute\_val)

MPI\_WIN\_SET\_ATTR(WIN, WIN\_KEYVAL, ATTRIBUTE\_VAL, IERROR)

INTEGER WIN, WIN\_KEYVAL, IERROR

INTEGER(KIND=MPI\_ADDRESS\_KIND) ATTRIBUTE\_VAL

void MPI::Win::Set attr(int win kevval. const void\* attribute val)

MPI\_WIN\_GET\_ATTR(win, win\_keyval, attribute\_val, flag)

```
MPI_WIN_GET_ATTR(win, win_keyval, attribute_val, flag)
       IN
                 win
                                             window to which the attribute is attached (handle)
       IN
                 win kevval
                                             kev value (integer)
       OUT
                 attribute val
                                             attribute value, unless flag = false
       OUT
                 flag
                                             false if no attribute is associated with the key (logical)
     int MPI_Win_get_attr(MPI_Win win, int win_keyval, void *attribute_val,
                    int *flag)
10
     MPI_WIN_GET_ATTR(WIN, WIN_KEYVAL, ATTRIBUTE_VAL, FLAG, IERROR)
12
         INTEGER WIN, WIN_KEYVAL, IERROR
13
         INTEGER(KIND=MPI_ADDRESS_KIND) ATTRIBUTE_VAL
14
         LOGICAL FLAG
15
     bool MPI::Win::Get_attr(int win_keyval, void* attribute_val) const
17
18
     MPI_WIN_DELETE_ATTR(win, win_keyval)
20
       INOUT
                win
                                             window from which the attribute is deleted (handle)
21
       IN
                 win_keyval
                                             kev value (integer)
22
23
     int MPI_Win_delete_attr(MPI_Win win, int win_keyval)
24
25
     MPI WIN DELETE ATTR(WIN, WIN KEYVAL, IERROR)
26
         INTEGER WIN, WIN_KEYVAL, IERROR
27
     void MPI::Win::Delete_attr(int win_keyval)
28
29
30
     6.7.4 Datatypes
32
     The new functions for caching on datatypes are:
33
34
     MPI_TYPE_CREATE_KEYVAL(type_copy_attr_fn, type_delete_attr_fn, type_keyval, extra_state)
35
36
37
       IN
                 type_copy_attr_fn
                                             copy callback function for type_keyval (function)
       IN
                 type_delete_attr_fn
                                             delete callback function for type_keyval (function)
39
       OUT
                 type_keyval
                                             key value for future access (integer)
40
41
       IN
                 extra_state
                                             extra state for callback functions
42
43
     int MPI_Type_create_keyval(MPI_Type_copy_attr_function *type_copy_attr_fn,
44
                    MPI_Type_delete_attr_function *type_delete_attr_fn,
45
                    int *type_keyval, void *extra_state)
     MPI_TYPE_CREATE_KEYVAL(TYPE_COPY_ATTR_FN, TYPE_DELETE_ATTR_FN, TYPE_KEYVAL,
```

EXTRA\_STATE, IERROR)

```
IN
                 win
                                            window to which the attribute is attached (handle)
       IN
                 win kevval
                                            kev value (integer)
       OUT
                attribute val
                                            attribute value, unless flag = false
       OUT
                flag
                                            false if no attribute is associated with the key (logical)
     int MPI_Win_get_attr(MPI_Win win, int win_keyval, void *attribute_val,
                    int *flag)
     MPI_WIN_GET_ATTR(WIN, WIN_KEYVAL, ATTRIBUTE_VAL, FLAG, IERROR)
12
         INTEGER WIN, WIN_KEYVAL, IERROR
13
         INTEGER(KIND=MPI_ADDRESS_KIND) ATTRIBUTE_VAL
         LOGICAL FLAG
     bool MPI::Win::Get_attr(int win_keyval, void* attribute_val) const
18
     MPI_WIN_DELETE_ATTR(win, win_keyval)
       INOUT
                win
                                            window from which the attribute is deleted (handle)
                 win_keyval
                                            kev value (integer)
22
23
     int MPI_Win_delete_attr(MPI_Win win, int win_keyval)
     MPI WIN DELETE ATTR(WIN, WIN KEYVAL, IERROR)
         INTEGER WIN, WIN_KEYVAL, IERROR
     void MPI::Win::Delete_attr(int win_keyval)
     6.7.4 Datatypes
     The new functions for caching on datatypes are:
     MPI_TYPE_CREATE_KEYVAL(type_copy_attr_fn, type_delete_attr_fn, type_keyval, extra_state)
       IN
                type_copy_attr_fn
                                            copy callback function for type_keyval (function)
       IN
                type_delete_attr_fn
                                            delete callback function for type_keyval (function)
       OUT
                type_keyval
                                            key value for future access (integer)
40
41
                 extra_state
                                            extra state for callback functions
42
     int MPI_Type_create_keyval(MPI_Type_copy_attr_function *type_copy_attr_fn,
                    MPI_Type_delete_attr_function *type_delete_attr_fn,
                    int *type_keyval, void *extra_state)
     MPI_TYPE_CREATE_KEYVAL(TYPE_COPY_ATTR_FN, TYPE_DELETE_ATTR_FN, TYPE_KEYVAL,
                    EXTRA_STATE, IERROR)
```

EXTERNAL TYPE COPY ATTR FN. TYPE DELETE ATTR FN

```
EXTERNAL TYPE_COPY_ATTR_FN, TYPE_DELETE_ATTR_FN
    INTEGER TYPE_KEYVAL, IERROR
    INTEGER(KIND=MPI ADDRESS KIND) EXTRA STATE
static int MPI::Datatype::Create_keyval(MPI::Datatype::Copy_attr_function*
             type_copy_attr_fn, MPI::Datatype::Delete_attr_function*
             type_delete_attr_fn, void* extra_state)
   The argument type_copy_attr_fn may be specified as MPI_TYPE_NULL_COPY_FN or
MPI TYPE DUP FN from either C. C++, or Fortran, MPI TYPE NULL COPY FN is a
function that does nothing other than returning flag = 0 and MPI_SUCCESS.
MPI TYPE DUP FN is a simple-minded copy function that sets flag = 1, returns the value
of attribute val in in attribute val out, and returns MPI SUCCESS.
   The argument type delete attr fn may be specified as MPI TYPE NULL DELETE FN
from either C, C++, or Fortran. MPI_TYPE_NULL_DELETE_FN is a function that does
nothing, other than returning MPI SUCCESS.
                                                                                 16
   The C callback functions are:
                                                                                 17
typedef int MPI_Type_copy_attr_function(MPI_Datatype oldtype,
             int type_keyval, void *extra_state, void *attribute_val_in,
             void *attribute val out. int *flag):
   and
typedef int MPI_Type_delete_attr_function(MPI_Datatype type,
             int type_keyval, void *attribute_val, void *extra_state);
    The Fortran callback functions are:
SUBROUTINE TYPE_COPY_ATTR_FN(OLDTYPE, TYPE_KEYVAL, EXTRA_STATE,
             ATTRIBUTE_VAL_IN, ATTRIBUTE_VAL_OUT, FLAG, IERROR)
    INTEGER OLDTYPE, TYPE KEYVAL, IERROR
    INTEGER(KIND=MPI_ADDRESS_KIND) EXTRA_STATE,
        ATTRIBUTE VAL IN. ATTRIBUTE VAL OUT
    LOGICAL FLAG
   and
SUBROUTINE TYPE DELETE ATTR FN(TYPE, TYPE KEYVAL, ATTRIBUTE VAL,
             EXTRA_STATE, IERROR)
    INTEGER TYPE, TYPE_KEYVAL, IERROR
    INTEGER(KIND=MPI ADDRESS KIND) ATTRIBUTE VAL. EXTRA STATE
   The C++ callbacks are:
typedef int MPI::Datatype::Copy_attr_function(const MPI::Datatype& oldtype,
             int type_keyval, void* extra_state,
             const void* attribute val in. void* attribute val out.
             bool& flag):
typedef int MPI::Datatype::Delete_attr_function(MPI::Datatype& type,
             int type keyval, void* attribute val, void* extra state):
```

If an attribute copy function or attribute delete function returns other than

MPI\_SUCCESS, then the call that caused it to be invoked (for example, MPI\_TYPE\_FREE).

231

```
INTEGER TYPE_KEYVAL, IERROR
   INTEGER(KIND=MPI ADDRESS KIND) EXTRA STATE
static int MPI::Datatype::Create_keyval(MPI::Datatype::Copy_attr_function*
             type_copy_attr_fn, MPI::Datatype::Delete_attr_function*
             type_delete_attr_fn, void* extra_state)
   The argument type_copy_attr_fn may be specified as MPI_TYPE_NULL_COPY_FN or
MPI TYPE DUP FN from either C. C++, or Fortran, MPI TYPE NULL COPY FN is a
function that does nothing other than returning flag = 0 and MPI_SUCCESS.
MPI TYPE DUP FN is a simple-minded copy function that sets flag = 1, returns the value
of attribute val in in attribute val out, and returns MPI SUCCESS.
   The argument type delete attr fn may be specified as MPI TYPE NULL DELETE FN
from either C, C++, or Fortran. MPI_TYPE_NULL_DELETE_FN is a function that does
nothing, other than returning MPI SUCCESS.
   The C callback functions are:
typedef int MPI_Type_copy_attr_function(MPI_Datatype oldtype,
             int type_keyval, void *extra_state, void *attribute_val_in,
             void *attribute val out. int *flag);
   and
typedef int MPI_Type_delete_attr_function(MPI_Datatype type,
             int type_keyval, void *attribute_val, void *extra_state);
   The Fortran callback functions are:
SUBROUTINE TYPE_COPY_ATTR_FN(OLDTYPE, TYPE_KEYVAL, EXTRA_STATE,
             ATTRIBUTE_VAL_IN, ATTRIBUTE_VAL_OUT, FLAG, IERROR)
   INTEGER OLDTYPE, TYPE KEYVAL, IERROR
   INTEGER(KIND=MPI_ADDRESS_KIND) EXTRA_STATE,
        ATTRIBUTE VAL IN. ATTRIBUTE VAL OUT
   LOGICAL FLAG
   and
SUBROUTINE TYPE DELETE ATTR FN(TYPE, TYPE KEYVAL, ATTRIBUTE VAL.
             EXTRA_STATE, IERROR)
   INTEGER TYPE, TYPE_KEYVAL, IERROR
   INTEGER(KIND=MPI_ADDRESS_KIND) ATTRIBUTE_VAL, EXTRA_STATE
   The C++ callbacks are:
typedef int MPI::Datatype::Copy_attr_function(const MPI::Datatype& oldtype,
             int type_keyval, void* extra_state,
             const void* attribute val in. void* attribute val out.
             bool& flag):
   and
typedef int MPI::Datatype::Delete_attr_function(MPI::Datatype& type,
             int type keyval, void* attribute val, void* extra state):
```

If an attribute copy function or attribute delete function returns other than

MPI\_SUCCESS, then the call that caused it to be invoked (for example, MPI\_TYPE\_FREE),

232

47

is erroneous.

```
is erroneous.
     MPI_TYPE_FREE_KEYVAL(type_keyval)
       INOUT type_keyval
                                           kev value (integer)
     int MPI_Type_free_keyval(int *type_keyval)
     MPI_TYPE_FREE_KEYVAL(TYPE_KEYVAL, IERROR)
10
         INTEGER TYPE KEYVAL, IERROR
     static void MPI::Datatype::Free_keyval(int& type_keyval)
12
13
     MPI_TYPE_SET_ATTR(type, type_keyval, attribute_val)
15
16
       INOUT
                                           datatype to which attribute will be attached (handle)
                tvpe
17
       IN
                type_keyval
                                           key value (integer)
18
       IN
                attribute val
                                           attribute value
20
     int MPI_Type_set_attr(MPI_Datatype type, int type_keyval,
                    void *attribute val)
22
23
     MPI_TYPE_SET_ATTR(TYPE, TYPE_KEYVAL, ATTRIBUTE_VAL, IERROR)
24
         INTEGER TYPE, TYPE_KEYVAL, IERROR
25
         INTEGER(KIND=MPI ADDRESS KIND) ATTRIBUTE VAL
26
     void MPI::Datatype::Set_attr(int type_keyval, const void* attribute_val)
27
28
29
30
     MPI_TYPE_GET_ATTR(type, type_keyval, attribute_val, flag)
       IN
                type
                                           datatype to which the attribute is attached (handle)
32
       IN
                type_keyval
                                            key value (integer)
33
34
       OUT
                attribute val
                                            attribute value, unless flag = false
35
       OUT
                flag
                                            false if no attribute is associated with the key (logical)
36
     int MPI_Type_get_attr(MPI_Datatype type, int type_keyval, void
                    *attribute val. int *flag)
39
40
     MPI_TYPE_GET_ATTR(TYPE, TYPE_KEYVAL, ATTRIBUTE_VAL, FLAG, IERROR)
41
         INTEGER TYPE, TYPE_KEYVAL, IERROR
42
         INTEGER(KIND=MPI_ADDRESS_KIND) ATTRIBUTE_VAL
43
         LOGICAL FLAG
44
     bool MPI::Datatype::Get_attr(int type_keyval, void* attribute_val) const
```

```
MPI TYPE FREE KEYVAL(type keyval)
      INOUT type_keyval
                                           kev value (integer)
     int MPI_Type_free_keyval(int *type_keyval)
     MPI TYPE FREE KEYVAL(TYPE KEYVAL, IERROR)
         INTEGER TYPE KEYVAL, IERROR
     static void MPI::Datatype::Free_keyval(int& type_keyval)
     MPI_TYPE_SET_ATTR(type, type_keyval, attribute_val)
15
16
      INOUT
                                           datatype to which attribute will be attached (handle)
17
                type_keyval
                                           key value (integer)
                attribute val
                                           attribute value
     int MPI_Type_set_attr(MPI_Datatype type, int type_keyval,
                   void *attribute val)
22
23
     MPI_TYPE_SET_ATTR(TYPE, TYPE_KEYVAL, ATTRIBUTE_VAL, IERROR)
         INTEGER TYPE, TYPE_KEYVAL, IERROR
         INTEGER(KIND=MPI ADDRESS KIND) ATTRIBUTE VAL
     void MPI::Datatype::Set_attr(int type_keyval, const void* attribute_val)
     MPI_TYPE_GET_ATTR(type, type_keyval, attribute_val, flag)
      IN
                type
                                           datatype to which the attribute is attached (handle)
32
                type_keyval
                                           key value (integer)
34
       OUT
                attribute val
                                           attribute value, unless flag = false
35
       OUT
                flag
                                           false if no attribute is associated with the key (logical)
     int MPI_Type_get_attr(MPI_Datatype type, int type_keyval, void
                   *attribute val. int *flag)
     MPI_TYPE_GET_ATTR(TYPE, TYPE_KEYVAL, ATTRIBUTE_VAL, FLAG, IERROR)
         INTEGER TYPE, TYPE_KEYVAL, IERROR
42
         INTEGER(KIND=MPI_ADDRESS_KIND) ATTRIBUTE_VAL
         LOGICAL FLAG
     bool MPI::Datatype::Get_attr(int type_keyval, void* attribute_val) const
```

6.7. CACHING 233

```
MPI_TYPE_DELETE_ATTR(type, type_keyval)

INOUT type datatype from which the attribute is deleted (handle)

IN type_keyval key value (integer)

int MPI_Type_delete_attr(MPI_Datatype type, int type_keyval)

MPI_TYPE_DELETE_ATTR(TYPE, TYPE_KEYVAL, IERROR)
    INTEGER TYPE, TYPE_KEYVAL, IERROR

void MPI::Datatype::Delete_attr(int type_keyval)

6.7.5 Error Class for Invalid Keyval
```

Key values for attributes are system-allocated, by MPI\_{TYPE,COMM,WIN}\_CREATE\_KEYVAL. 

Only such values can be passed to the functions that use key values as input arguments. 

In order to signal that an erroneous key value has been passed to one of these functions, 
there is a new MPI error class: MPI\_ERR\_KEYVAL. It can be returned by 

MPI\_ATTR\_PUT, MPI\_ATTR\_GET, MPI\_ATTR\_DELETE, MPI\_KEYVAL\_FREE, 

MPI\_{TYPE,COMM,WIN}\_DELETE\_ATTR, MPI\_{TYPE,COMM,WIN}\_SET\_ATTR, 

MPI\_{TYPE,COMM,WIN}\_GET\_ATTR, MPI\_{TYPE,COMM,WIN}\_FREE\_KEYVAL, 

MPI\_COMM\_DUP, MPI\_COMM\_DISCONNECT, and MPI\_COMM\_FREE, The last three are

## 6.7.6 Attributes Example

Advice to users. This example shows how to write a collective communication operation that uses caching to be more efficient after the first call. The coding style assumes that MPI function results return only error statuses. (End of advice to users.)

included because keyval is an argument to the copy and delete functions for attributes.

6.7. CACHING 233

```
MPI_TYPE_DELETE_ATTR(type, type_keyval)

INOUT type datatype from which the attribute is deleted (handle)

IN type_keyval key value (integer)

int MPI_Type_delete_attr(MPI_Datatype type, int type_keyval)

MPI_TYPE_DELETE_ATTR(TYPE, TYPE_KEYVAL, IERROR)
    INTEGER TYPE, TYPE_KEYVAL, IERROR

void MPI::Datatype::Delete_attr(int type_keyval)
```

#### 6.7.5 Error Class for Invalid Keyval

Key values for attributes are system-allocated, by MPI\_{TYPE,COMM,WIN}\_CREATE\_KEYVAL.

Only such values can be passed to the functions that use key values as input arguments.

In order to signal that an erroneous key value has been passed to one of these functions, there is a new MPI error class: MPI\_ERR\_KEYVAL. It can be returned by

MPI\_ATTR\_PUT, MPI\_ATTR\_GET, MPI\_ATTR\_DELETE, MPI\_KEYVAL\_FREE,

MPI\_{TYPE,COMM,WIN}\_DELETE\_ATTR, MPI\_{TYPE,COMM,WIN}\_SET\_ATTR,

MPI\_{TYPE,COMM,WIN}\_GET\_ATTR, MPI\_{TYPE,COMM,WIN}\_FREE\_KEYVAL,

MPI\_COMM\_DUP, MPI\_COMM\_DISCONNECT, and MPI\_COMM\_FREE. The last three are included because keyval is an argument to the copy and delete functions for attributes.

## 6.7.6 Attributes Example

22

23

24

29

31

44

Advice to users. This example shows how to write a collective communication operation that uses caching to be more efficient after the first call. The coding style assumes that MPI function results return only error statuses. (End of advice to users.)

23

29

```
if (gop_key == MPI_KEYVAL_INVALID) /* get a key on first call ever */
3
            if ( ! MPI_Comm_create_keyval( gop_stuff_copier,
                                     gop stuff destructor.
                                     &gop_key, (void *)0));
6
            /* get the key while assigning its copy and delete callback
               behavior. */
9
            MPI Abort (comm, 99):
10
11
12
          MPI_Comm_get_attr (comm, gop_key, &gop_stuff, &foundflag);
13
         if (foundflag)
14
          { /* This module has executed in this group before.
15
               We will use the cached information */
16
         }
17
          else
18
          { /* This is a group that we have not yet cached anything in.
19
               We will now do so.
20
21
22
            /* First, allocate storage for the stuff we want,
23
               and initialize the reference count */
24
25
            gop_stuff = (gop_stuff_type *) malloc (sizeof(gop_stuff_type));
26
            if (gop_stuff == NULL) { /* abort on out-of-memory error */ }
27
28
            gop_stuff -> ref_count = 1;
29
30
            /* Second, fill in *gop_stuff with whatever we want.
               This part isn't shown here */
32
33
            /* Third, store gop_stuff as the attribute value */
34
            MPI_Comm_set_attr ( comm, gop_key, gop_stuff);
35
36
          /* Then, in any case, use contents of *gop_stuff
37
             to do the global op ... */
38
39
40
        /* The following routine is called by MPI when a group is freed */
41
42
        gop_stuff_destructor (comm, keyval, gop_stuff, extra)
43
        MPI_Comm comm;
44
        int keyval;
45
        gop_stuff_type *gop_stuff;
46
        void *extra;
47
          if (keyval != gop_key) { /* abort -- programming error */ }
```

```
if (gop_key == MPI_KEYVAL_INVALID) /* get a key on first call ever */
           if ( ! MPI_Comm_create_keyval( gop_stuff_copier,
                                     gop_stuff_destructor,
                                     &gop_key, (void *)0));
            /* get the key while assigning its copy and delete callback
              behavior. */
           MPI Abort (comm. 99):
11
12
          MPI_Comm_get_attr (comm, gop_key, &gop_stuff, &foundflag);
          if (foundflag)
14
          { /* This module has executed in this group before.
15
               We will use the cached information */
16
17
          { /* This is a group that we have not yet cached anything in.
               We will now do so.
20
21
22
            /* First, allocate storage for the stuff we want,
23
              and initialize the reference count */
24
25
            gop_stuff = (gop_stuff_type *) malloc (sizeof(gop_stuff_type));
            if (gop_stuff == NULL) { /* abort on out-of-memory error */ }
            gop stuff -> ref count = 1:
30
            /* Second, fill in *gop_stuff with whatever we want.
              This part isn't shown here */
32
33
            /* Third, store gop_stuff as the attribute value */
34
           MPI_Comm_set_attr ( comm, gop_key, gop_stuff);
35
36
          /* Then, in any case, use contents of *gop_stuff
37
             to do the global op ... */
38
39
40
       /* The following routine is called by MPI when a group is freed */
42
       gop_stuff_destructor (comm, keyval, gop_stuff, extra)
       MPI_Comm comm;
44
       int keyval;
       gop_stuff_type *gop_stuff;
       void *extra;
47
          if (keyval != gop_key) { /* abort -- programming error */ }
```

6.8. NAMING OBJECTS 235

```
/* The group's being freed removes one reference to gop_stuff */
  gop_stuff -> ref_count -= 1;
  /* If no references remain, then free the storage */
  if (gop stuff -> ref count == 0) {
    free((void *)gop_stuff);
}
/* The following routine is called by MPI when a group is copied */
gop_stuff_copier (comm, keyval, extra, gop_stuff_in, gop_stuff_out, flag)
MPI Comm comm:
int keyval;
gop_stuff_type *gop_stuff_in, *gop_stuff_out;
void *extra:
  if (keyval != gop_key) { /* abort -- programming error */ }
  /* The new group adds one reference to this gop_stuff */
  gop stuff -> ref count += 1:
  gop_stuff_out = gop_stuff_in;
```

11

32

33

# 6.8 Naming Objects

There are many occasions on which it would be useful to allow a user to associate a printable identifier with an MPI communicator, window, or datatype, for instance error reporting, debugging, and profiling. The names attached to opaque objects do not propagate when the object is duplicated or copied by MPI routines. For communicators this can be achieved using the following two functions.

```
3.4
MPI_COMM_SET_NAME (comm, comm_name)
  INOUT
                                     communicator whose identifier is to be set (handle)
          comm
  IN
                                     the character string which is remembered as the name
           comm name
                                     (string)
int MPI Comm set name(MPI Comm comm, char *comm name)
MPI_COMM_SET_NAME(COMM, COMM_NAME, IERROR)
    INTEGER COMM, IERROR
                                                                                     43
    CHARACTER*(*) COMM NAME
                                                                                     44
                                                                                     45
void MPI::Comm::Set name(const char* comm name)
```

MPI COMM\_SET\_NAME allows a user to associate a name string with a communicator.

The character string which is passed to MPI\_COMM\_SET\_NAME will be saved inside the

6.8. NAMING OBJECTS 235

```
/* The group's being freed removes one reference to gop_stuff */
  gop_stuff -> ref_count -= 1;
  /* If no references remain, then free the storage */
  if (gop stuff -> ref count == 0) {
    free((void *)gop_stuff);
}
/* The following routine is called by MPI when a group is copied */
gop_stuff_copier (comm, keyval, extra, gop_stuff_in, gop_stuff_out, flag)
MPI Comm comm:
int keyval;
gop_stuff_type *gop_stuff_in, *gop_stuff_out;
void *extra:
  if (keyval != gop_key) { /* abort -- programming error */ }
  /* The new group adds one reference to this gop_stuff */
  gop stuff -> ref count += 1:
  gop_stuff_out = gop_stuff_in;
```

## 6.8 Naming Objects

There are many occasions on which it would be useful to allow a user to associate a printable identifier with an MPI communicator, window, or datatype, for instance error reporting, debugging, and profiling. The names attached to opaque objects do not propagate when the object is duplicated or copied by MPI routines. For communicators this can be achieved using the following two functions.

32

33

34

```
MPI_COMM_SET_NAME (comm, comm_name)

INOUT comm communicator whose identifier is to be set (handle)

IN comm_name the character string which is remembered as the name (string)

int MPI_Comm_set_name(MPI_Comm comm, char *comm_name)

MPI_COMM_SET_NAME(COMM, COMM_NAME, IERROR)
    INTEGER COMM, IERROR
    CHARACTER*(*) COMM_NAME

void MPI::Comm::Set_name(const char* comm_name)
```

MPI COMM SET NAME allows a user to associate a name string with a communicator.

The character string which is passed to MPI\_COMM\_SET\_NAME will be saved inside the

12

16

17

18

20 21

22

23

24

25

26

32

39 40

41

42

44

46

47

MPI library (so it can be freed by the caller immediately after the call, or allocated on the stack). Leading spaces in name are significant but trailing ones are not.

MPI\_COMM\_SET\_NAME is a local (non-collective) operation, which only affects the name of the communicator as seen in the process which made the MPI COMM SET NAME call. There is no requirement that the same (or any) name be assigned to a communicator in every process where it exists.

Advice to users. Since MPI COMM SET NAME is provided to help debug code, it is sensible to give the same name to a communicator in all of the processes where it exists, to avoid confusion. (End of advice to users.)

The length of the name which can be stored is limited to the value of MPI MAX OBJECT NAME in Fortran and MPI MAX OBJECT NAME-1 in C and C++ to allow for the null terminator. Attempts to put names longer than this will result in truncation of the name. MPI\_MAX\_OBJECT\_NAME must have a value of at least 64.

Advice to users. Under circumstances of store exhaustion an attempt to put a name of any length could fail, therefore the value of MPI MAX OBJECT NAME should be viewed only as a strict upper bound on the name length, not a guarantee that setting names of less than this length will always succeed. (End of advice to users.)

Advice to implementary. Implementations which pre-allocate a fixed size space for a name should use the length of that allocation as the value of MPI MAX OBJECT NAME. Implementations which allocate space for the name from the heap should still define MPI\_MAX\_OBJECT\_NAME to be a relatively small value, since the user has to allocate space for a string of up to this size when calling MPI\_COMM\_GET\_NAME. (End of advice to implementors.)

#### MPI\_COMM\_GET\_NAME (comm, comm\_name, resultlen)

IN	comm	communicator whose name is to be returned (handle) $$
OUT	comm_name	the name previously stored on the communicator, or an empty string if no such name exists (string)
OUT	resultlen	length of returned name (integer)

int MPI Comm get name(MPI Comm comm, char \*comm name, int \*resultlen)

```
MPI_COMM_GET_NAME(COMM, COMM_NAME, RESULTLEN, IERROR)
    INTEGER COMM, RESULTLEN, IERROR
```

CHARACTER\*(\*) COMM NAME

void MPI::Comm::Get\_name(char\* comm\_name, int& resultlen) const

MPI COMM GET NAME returns the last name which has previously been associated with the given communicator. The name may be set and got from any language. The same name will be returned independent of the language used. name should be allocated so that it can hold a resulting string of length MPI\_MAX\_OBJECT\_NAME characters.

MPI\_COMM\_GET\_NAME returns a copy of the set name in name. In C, a null character is

MPI library (so it can be freed by the caller immediately after the call, or allocated on the stack). Leading spaces in name are significant but trailing ones are not.

MPI\_COMM\_SET\_NAME is a local (non-collective) operation, which only affects the name of the communicator as seen in the process which made the MPI COMM SET NAME call. There is no requirement that the same (or any) name be assigned to a communicator in every process where it exists.

Advice to users. Since MPI COMM SET NAME is provided to help debug code, it is sensible to give the same name to a communicator in all of the processes where it exists, to avoid confusion. (End of advice to users.)

The length of the name which can be stored is limited to the value of MPI MAX OBJECT NAME in Fortran and MPI MAX OBJECT NAME-1 in C and C++ to allow for the null terminator. Attempts to put names longer than this will result in truncation of the name. MPI MAX OBJECT NAME must have a value of at least 64.

Advice to users. Under circumstances of store exhaustion an attempt to put a name of any length could fail, therefore the value of MPI MAX OBJECT NAME should be viewed only as a strict upper bound on the name length, not a guarantee that setting names of less than this length will always succeed. (End of advice to users.)

Advice to implementars. Implementations which pre-allocate a fixed size space for a name should use the length of that allocation as the value of MPI MAX OBJECT NAME. Implementations which allocate space for the name from the heap should still define MPI\_MAX\_OBJECT\_NAME to be a relatively small value, since the user has to allocate space for a string of up to this size when calling MPI\_COMM\_GET\_NAME. (End of advice to implementors.)

#### MPI\_COMM\_GET\_NAME (comm, comm\_name, resultlen)

17

22

23

24

32

44

IN	comm	communicator whose name is to be returned (handle)
OUT	comm_name	the name previously stored on the communicator, or an empty string if no such name exists (string)
OUT	resultlen	length of returned name (integer)

int MPI Comm get name(MPI Comm comm, char \*comm name, int \*resultlen)

```
MPI_COMM_GET_NAME(COMM, COMM_NAME, RESULTLEN, IERROR)
        INTEGER COMM, RESULTLEN, IERROR
41
        CHARACTER*(*) COMM NAME
```

void MPI::Comm::Get\_name(char\* comm\_name, int& resultlen) const

MPI COMM GET NAME returns the last name which has previously been associated with the given communicator. The name may be set and got from any language. The same name will be returned independent of the language used. name should be allocated so that it can hold a resulting string of length MPI\_MAX\_OBJECT\_NAME characters.

MPI\_COMM\_GET\_NAME returns a copy of the set name in name. In C, a null character is

6.8. NAMING OBJECTS 237

additionally stored at name [resultlen]. resultlen cannot be larger then MPI\_MAX\_OBJECT-1. In Fortran, name is padded on the right with blank characters. resultlen cannot be larger then MPI\_MAX\_OBJECT.

If the user has not associated a name with a communicator, or an error occurs, MPI\_COMM\_GET\_NAME will return an empty string (all spaces in Fortran, "" in C and C++). The three predefined communicators will have predefined names associated with them. Thus, the names of MPI\_COMM\_WORLD, MPI\_COMM\_SELF, and the communicator returned by MPI\_COMM\_GET\_PARENT (if not MPI\_COMM\_NULL) will have the default of MPI\_COMM\_WORLD, MPI\_COMM\_SELF, and MPI\_COMM\_PARENT. The fact that the system may have chosen to give a default name to a communicator does not prevent the user from setting a name on the same communicator; doing this removes the old name and assigns the new one.

Rationale. We provide separate functions for setting and getting the name of a communicator, rather than simply providing a predefined attribute key for the following reasons:

11

12

17

27

- It is not, in general, possible to store a string as an attribute from Fortran.
- It is not easy to set up the delete function for a string attribute unless it is known to have been allocated from the heap.
- To make the attribute key useful additional code to call strdup is necessary. If
  this is not standardized then users have to write it. This is extra unneeded work
  which we can easily eliminate.
- The Fortran binding is not trivial to write (it will depend on details of the Fortran compilation system), and will not be portable. Therefore it should be in the library rather than in user code.

(End of rationale.)

Advice to users. The above definition means that it is safe simply to print the string returned by MPI\_COMM\_GET\_NAME, as it is always a valid string even if there was no name.

Note that associating a name with a communicator has no effect on the semantics of an MPI program, and will (necessarily) increase the store requirement of the program, since the names must be saved. Therefore there is no requirement that users use these functions to associate names with communicators. However debugging and profiling MPI applications may be made easier if names are associated with communicators, since the debugger or profiler should then be able to present information in a less cryptic manner. (End of advice to users.)

The following functions are used for setting and getting names of datatypes.

# MPI\_TYPE\_SET\_NAME (type, type\_name)

INOUT	type	datatype whose identifier is to be set (handle)
IN	type_name	the character string which is remembered as the name
		(string)

int MPI\_Type\_set\_name(MPI\_Datatype type, char \*type\_name)

6.8. NAMING OBJECTS 237

additionally stored at name[resultlen]. resultlen cannot be larger then MPI\_MAX\_OBJECT-1. In Fortran, name is padded on the right with blank characters. resultlen cannot be larger then MPI\_MAX\_OBJECT.

If the user has not associated a name with a communicator, or an error occurs, MPI\_COMM\_GET\_NAME will return an empty string (all spaces in Fortran, "" in C and C++). The three predefined communicators will have predefined names associated with them. Thus, the names of MPI\_COMM\_WORLD, MPI\_COMM\_SELF, and the communicator returned by MPI\_COMM\_GET\_PARENT (if not MPI\_COMM\_NULL) will have the default of MPI\_COMM\_WORLD, MPI\_COMM\_SELF, and MPI\_COMM\_PARENT. The fact that the system may have chosen to give a default name to a communicator does not prevent the user from setting a name on the same communicator; doing this removes the old name and assigns the new one.

Rationale. We provide separate functions for setting and getting the name of a communicator, rather than simply providing a predefined attribute key for the following reasons:

- It is not, in general, possible to store a string as an attribute from Fortran.
- It is not easy to set up the delete function for a string attribute unless it is known to have been allocated from the heap.
- To make the attribute key useful additional code to call strdup is necessary. If
  this is not standardized then users have to write it. This is extra unneeded work
  which we can easily eliminate.
- The Fortran binding is not trivial to write (it will depend on details of the Fortran compilation system), and will not be portable. Therefore it should be in the library rather than in user code.

(End of rationale.)

Advice to users. The above definition means that it is safe simply to print the string returned by MPI\_COMM\_GET\_NAME, as it is always a valid string even if there was no name.

Note that associating a name with a communicator has no effect on the semantics of an MPI program, and will (necessarily) increase the store requirement of the program, since the names must be saved. Therefore there is no requirement that users use these functions to associate names with communicators. However debugging and profiling MPI applications may be made easier if names are associated with communicators, since the debugger or profiler should then be able to present information in a less cryptic manner. (End of advice to users.)

The following functions are used for setting and getting names of datatypes.

# MPI\_TYPE\_SET\_NAME (type, type\_name)

INOUT	type	datatype whose identifier is to be set (handle)
IN	type_name	the character string which is remembered as the name
		(string)

int MPI\_Type\_set\_name(MPI\_Datatype type, char \*type\_name)

MPI TYPE SET NAME(TYPE, TYPE NAME, IERROR)

238

```
MPI TYPE SET NAME(TYPE, TYPE NAME, IERROR)
         INTEGER TYPE, IERROR
         CHARACTER*(*) TYPE_NAME
     void MPI::Datatype::Set_name(const char* type_name)
     MPI_TYPE_GET_NAME (type, type_name, resultlen)
       IN
                                            datatype whose name is to be returned (handle)
                type
       OUT
                                            the name previously stored on the datatype, or a empty
                type_name
11
                                            string if no such name exists (string)
12
       OUT
                resultlen
                                            length of returned name (integer)
13
14
15
     int MPI_Type_get_name(MPI_Datatype type, char *type_name, int *resultlen)
     MPI TYPE GET NAME(TYPE, TYPE NAME, RESULTLEN, IERROR)
         INTEGER TYPE, RESULTLEN, IERROR
18
         CHARACTER*(*) TYPE_NAME
     void MPI::Datatype::Get name(char* type name. int& resultlen) const
21
         Named predefined datatypes have the default names of the datatype name. For exam-
22
     ple, MPI_WCHAR has the default name of MPI_WCHAR.
23
         The following functions are used for setting and getting names of windows.
24
25
     MPI_WIN_SET_NAME (win, win_name)
27
       INOUT
                win
                                             window whose identifier is to be set (handle)
28
29
       IN
                win_name
                                            the character string which is remembered as the name
30
                                             (string)
31
32
     int MPI_Win_set_name(MPI_Win win, char *win_name)
33
     MPI WIN SET NAME(WIN, WIN NAME, IERROR)
34
         INTEGER WIN, IERROR
35
         CHARACTER*(*) WIN_NAME
36
     void MPI::Win::Set_name(const char* win_name)
39
     MPI_WIN_GET_NAME (win, win_name, resultlen)
41
42
       IN
                win
                                             window whose name is to be returned (handle)
43
       OUT
                                            the name previously stored on the window, or a empty
                win_name
44
                                            string if no such name exists (string)
       OUT
                resultlen
                                            length of returned name (integer)
```

int MPI\_Win\_get\_name(MPI\_Win win, char \*win\_name, int \*resultlen)

```
INTEGER TYPE, IERROR
         CHARACTER*(*) TYPE_NAME
     void MPI::Datatype::Set_name(const char* type_name)
     MPI_TYPE_GET_NAME (type, type_name, resultlen)
       IN
                                            datatype whose name is to be returned (handle)
                 type
       OUT
                                            the name previously stored on the datatype, or a empty
                type_name
                                            string if no such name exists (string)
12
       OUT
                 resultlen
                                            length of returned name (integer)
     int MPI_Type_get_name(MPI_Datatype type, char *type_name, int *resultlen)
     MPI TYPE GET NAME(TYPE, TYPE NAME, RESULTLEN, IERROR)
         INTEGER TYPE, RESULTLEN, IERROR
         CHARACTER*(*) TYPE_NAME
     void MPI::Datatype::Get name(char* type name. int& resultlen) const
         Named predefined datatypes have the default names of the datatype name. For exam-
     ple, MPI_WCHAR has the default name of MPI_WCHAR.
         The following functions are used for setting and getting names of windows.
     MPI_WIN_SET_NAME (win, win_name)
       INOUT
                win
                                            window whose identifier is to be set (handle)
                 win_name
                                            the character string which is remembered as the name
                                            (string)
     int MPI_Win_set_name(MPI_Win win, char *win_name)
     MPI WIN SET NAME(WIN, WIN NAME, IERROR)
         INTEGER WIN, IERROR
         CHARACTER*(*) WIN NAME
     void MPI::Win::Set_name(const char* win_name)
     MPI_WIN_GET_NAME (win, win_name, resultlen)
42
       IN
                 win
                                            window whose name is to be returned (handle)
                                            the name previously stored on the window, or a empty
                win_name
                                            string if no such name exists (string)
       OUT
                 resultlen
                                            length of returned name (integer)
```

int MPI\_Win\_get\_name(MPI\_Win win, char \*win\_name, int \*resultlen)

void MPI::Win::Get\_name(char\* win\_name, int& resultlen) const

# 6.9 Formalizing the Loosely Synchronous Model

In this section, we make further statements about the loosely synchronous model, with particular attention to intra-communication.

239

11

#### 6.9.1 Basic Statements

When a caller passes a communicator (that contains a context and group) to a callee, that communicator must be free of side effects throughout execution of the subprogram: there should be no active operations on that communicator that might involve the process. This provides one model in which libraries can be written, and work "safely." For libraries so designated, the callee has permission to do whatever communication it likes with the communicator, and under the above guarantee knows that no other communications will interfere. Since we permit good implementations to create new communicators without synchronization (such as by preallocated contexts on communicators), this does not impose a significant overhead.

This form of safety is analogous to other common computer-science usages, such as passing a descriptor of an array to a library routine. The library routine has every right to expect such a descriptor to be valid and modifiable.

#### 6.9.2 Models of Execution

In the loosely synchronous model, transfer of control to a **parallel procedure** is effected by having each executing process invoke the procedure. The invocation is a collective operation: it is executed by all processes in the execution group, and invocations are similarly ordered at all processes. However, the invocation need not be synchronized.

We say that a parallel procedure is *active* in a process if the process belongs to a group that may collectively execute the procedure, and some member of that group is currently executing the procedure code. If a parallel procedure is active in a process, then this process may be receiving messages pertaining to this procedure, even if it does not currently execute the code of this procedure.

## Static communicator allocation

This covers the case where, at any point in time, at most one invocation of a parallel procedure can be active at any process, and the group of executing processes is fixed. For example, all invocations of parallel procedures involve all processes, processes are single-threaded, and there are no recursive invocations.

In such a case, a communicator can be statically allocated to each procedure. The static allocation can be done in a preamble, as part of initialization code. If the parallel procedures can be organized into libraries, so that only one procedure of each library can

MPI\_WIN\_GET\_NAME(WIN, WIN\_NAME, RESULTLEN, IERROR)
INTEGER WIN, RESULTLEN, IERROR
CHARACTER\*(\*) WIN NAME

void MPI::Win::Get\_name(char\* win\_name, int& resultlen) const

# 6.9 Formalizing the Loosely Synchronous Model

In this section, we make further statements about the loosely synchronous model, with particular attention to intra-communication.

#### 6.9.1 Basic Statements

When a caller passes a communicator (that contains a context and group) to a callee, that communicator must be free of side effects throughout execution of the subprogram: there should be no active operations on that communicator that might involve the process. This provides one model in which libraries can be written, and work "safely." For libraries so designated, the callee has permission to do whatever communication it likes with the communicator, and under the above guarantee knows that no other communications will interfere. Since we permit good implementations to create new communicators without synchronization (such as by preallocated contexts on communicators), this does not impose a significant overhead.

This form of safety is analogous to other common computer-science usages, such as passing a descriptor of an array to a library routine. The library routine has every right to expect such a descriptor to be valid and modifiable.

#### 6.9.2 Models of Execution

In the loosely synchronous model, transfer of control to a **parallel procedure** is effected by having each executing process invoke the procedure. The invocation is a collective operation: it is executed by all processes in the execution group, and invocations are similarly ordered at all processes. However, the invocation need not be synchronized.

We say that a parallel procedure is *active* in a process if the process belongs to a group that may collectively execute the procedure, and some member of that group is currently executing the procedure code. If a parallel procedure is active in a process, then this process may be receiving messages pertaining to this procedure, even if it does not currently execute the code of this procedure.

## Static communicator allocation

This covers the case where, at any point in time, at most one invocation of a parallel procedure can be active at any process, and the group of executing processes is fixed. For example, all invocations of parallel procedures involve all processes, processes are single-threaded, and there are no recursive invocations.

In such a case, a communicator can be statically allocated to each procedure. The static allocation can be done in a preamble, as part of initialization code. If the parallel procedures can be organized into libraries, so that only one procedure of each library can

be concurrently active in each processor, then it is sufficient to allocate one communicator per library.

#### Dynamic communicator allocation

Calls of parallel procedures are well-nested if a new parallel procedure is always invoked in a subset of a group executing the same parallel procedure. Thus, processes that execute the same parallel procedure have the same execution stack.

In such a case, a new communicator needs to be dynamically allocated for each new invocation of a parallel procedure. The allocation is done by the caller. A new communicator can be generated by a call to MPI\_COMM\_DUP, if the callee execution group is identical to the caller execution group, or by a call to MPI\_COMM\_SPLIT if the caller execution group is split into several subgroups executing distinct parallel routines. The new communicator is passed as an argument to the invoked routine.

The need for generating a new communicator at each invocation can be alleviated or avoided altogether in some cases: If the execution group is not split, then one can allocate a stack of communicators in a preamble, and next manage the stack in a way that mimics the stack of recursive calls.

One can also take advantage of the well-ordering property of communication to avoid confusing caller and callee communication, even if both use the same communicator. To do so, one needs to abide by the following two rules:

- messages sent before a procedure call (or before a return from the procedure) are also received before the matching call (or return) at the receiving end;
- messages are always selected by source (no use is made of MPI\_ANY\_SOURCE).

#### The General case

22

23

24

25

34 35

42

47

In the general case, there may be multiple concurrently active invocations of the same parallel procedure within the same group; invocations may not be well-nested. A new communicator needs to be created for each invocation. It is the user's responsibility to make sure that, should two distinct parallel procedures be invoked concurrently on overlapping sets of processes, then communicator creation be properly coordinated.

be concurrently active in each processor, then it is sufficient to allocate one communicator per library.

#### Dynamic communicator allocation

Calls of parallel procedures are well-nested if a new parallel procedure is always invoked in a subset of a group executing the same parallel procedure. Thus, processes that execute the same parallel procedure have the same execution stack.

In such a case, a new communicator needs to be dynamically allocated for each new invocation of a parallel procedure. The allocation is done by the caller. A new communicator can be generated by a call to MPI\_COMM\_DUP, if the callee execution group is identical to the caller execution group, or by a call to MPI COMM SPLIT if the caller execution group is split into several subgroups executing distinct parallel routines. The new communicator is passed as an argument to the invoked routine.

The need for generating a new communicator at each invocation can be alleviated or avoided altogether in some cases: If the execution group is not split, then one can allocate a stack of communicators in a preamble, and next manage the stack in a way that mimics the stack of recursive calls.

One can also take advantage of the well-ordering property of communication to avoid confusing caller and callee communication, even if both use the same communicator. To do so, one needs to abide by the following two rules:

- messages sent before a procedure call (or before a return from the procedure) are also received before the matching call (or return) at the receiving end;
- messages are always selected by source (no use is made of MPI\_ANY\_SOURCE).

#### The General case

22

23

24

25

47

In the general case, there may be multiple concurrently active invocations of the same parallel procedure within the same group; invocations may not be well-nested. A new communicator needs to be created for each invocation. It is the user's responsibility to make sure that, should two distinct parallel procedures be invoked concurrently on overlapping sets of processes, then communicator creation be properly coordinated.

# Chapter 7

# **Process Topologies**

## 7.1 Introduction

This chapter discusses the MPI topology mechanism. A topology is an extra, optional attribute that one can give to an intra-communicator; topologies cannot be added to inter-communicators. A topology can provide a convenient naming mechanism for the processes of a group (within a communicator), and additionally, may assist the runtime system in mapping the processes onto hardware.

As stated in Chapter 6, a process group in MPI is a collection of n processes. Each process in the group is assigned a rank between 0 and n-1. In many parallel applications a linear ranking of processes does not adequately reflect the logical communication pattern of the processes (which is usually determined by the underlying problem geometry and the numerical algorithm used). Often the processes are arranged in topological patterns such as two- or three-dimensional grids. More generally, the logical process arrangement is described by a graph. In this chapter we will refer to this logical process arrangement as the "virtual topology."

A clear distinction must be made between the virtual process topology and the topology of the underlying, physical hardware. The virtual topology can be exploited by the system in the assignment of processes to physical processors, if this helps to improve the communication performance on a given machine. How this mapping is done, however, is outside the scope of MPI. The description of the virtual topology, on the other hand, depends only on the application, and is machine-independent. The functions that are described in this chapter deal only with machine-independent mapping.

Rationale. Though physical mapping is not discussed, the existence of the virtual topology information may be used as advice by the runtime system. There are well-known techniques for mapping grid/torus structures to hardware topologies such as hypercubes or grids. For more complicated graph structures good heuristics often yield nearly optimal results [32]. On the other hand, if there is no way for the user to specify the logical process arrangement as a "virtual topology," a random mapping is most likely to result. On some machines, this will lead to unnecessary contention in the interconnection network. Some details about predicted and measured performance improvements that result from good process-to-processor mapping on modern wormhole-routing architectures can be found in [10, 11].

Besides possible performance benefits, the virtual topology can function as a convenient, process-naming structure, with significant benefits for program readability and

# Chapter 7

# **Process Topologies**

## 7.1 Introduction

This chapter discusses the MPI topology mechanism. A topology is an extra, optional attribute that one can give to an intra-communicator; topologies cannot be added to inter-communicators. A topology can provide a convenient naming mechanism for the processes of a group (within a communicator), and additionally, may assist the runtime system in mapping the processes onto hardware.

As stated in Chapter 6, a process group in MPI is a collection of n processes. Each process in the group is assigned a rank between 0 and n-1. In many parallel applications a linear ranking of processes does not adequately reflect the logical communication pattern of the processes (which is usually determined by the underlying problem geometry and the numerical algorithm used). Often the processes are arranged in topological patterns such as two- or three-dimensional grids. More generally, the logical process arrangement is described by a graph. In this chapter we will refer to this logical process arrangement as the "virtual topology."

A clear distinction must be made between the virtual process topology and the topology of the underlying, physical hardware. The virtual topology can be exploited by the system in the assignment of processes to physical processors, if this helps to improve the communication performance on a given machine. How this mapping is done, however, is outside the scope of MPI. The description of the virtual topology, on the other hand, depends only on the application, and is machine-independent. The functions that are described in this chapter deal only with machine-independent mapping.

Rationale. Though physical mapping is not discussed, the existence of the virtual topology information may be used as advice by the runtime system. There are well-known techniques for mapping grid/torus structures to hardware topologies such as hypercubes or grids. For more complicated graph structures good heuristics often yield nearly optimal results [32]. On the other hand, if there is no way for the user to specify the logical process arrangement as a "virtual topology," a random mapping is most likely to result. On some machines, this will lead to unnecessary contention in the interconnection network. Some details about predicted and measured performance improvements that result from good process-to-processor mapping on modern wormhole-routing architectures can be found in [10, 11].

Besides possible performance benefits, the virtual topology can function as a convenient, process-naming structure, with significant benefits for program readability and

17

18

19

20

21

22

23

24

25

27

29

30

31

32

 $^{34}$ 

35

36

41 42

44

47

notational power in message-passing programming. (End of rationale.)

# 7.2 Virtual Topologies

The communication pattern of a set of processes can be represented by a graph. The nodes represent processes, and the edges connect processes that communicate with each other. MPI provides message-passing between any pair of processes in a group. There is no requirement for opening a channel explicitly. Therefore, a "missing link" in the user-defined process graph does not prevent the corresponding processes from exchanging messages. It means rather that this connection is neglected in the virtual topology. This strategy implies that the topology gives no convenient way of naming this pathway of communication. Another possible consequence is that an automatic mapping tool (if one exists for the runtime environment) will not take account of this edge when mapping. Edges in the communication graph are not weighted, so that processes are either simply connected or not connected at all.

Rationale. Experience with similar techniques in PARMACS [5, 9] show that this information is usually sufficient for a good mapping. Additionally, a more precise specification is more difficult for the user to set up, and it would make the interface functions substantially more complicated. (End of rationale.)

Specifying the virtual topology in terms of a graph is sufficient for all applications. However, in many applications the graph structure is regular, and the detailed set-up of the graph would be inconvenient for the user and might be less efficient at run time. A large fraction of all parallel applications use process topologies like rings, two- or higher-dimensional grids, or tori. These structures are completely defined by the number of dimensions and the numbers of processes in each coordinate direction. Also, the mapping of grids and tori is generally an easier problem then that of general graphs. Thus, it is desirable to address these cases explicitly.

Process coordinates in a Cartesian structure begin their numbering at 0. Row-major numbering is always used for the processes in a Cartesian structure. This means that, for example, the relation between group rank and coordinates for four processes in a  $(2 \times 2)$  grid is as follows.

# 7.3 Embedding in MPI

The support for virtual topologies as defined in this chapter is consistent with other parts of MPI, and, whenever possible, makes use of functions that are defined elsewhere. Topology information is associated with communicators. It is added to communicators using the caching mechanism described in Chapter 6.

notational power in message-passing programming. (End of rationale.)

# 7.2 Virtual Topologies

242

17

22

23

24

25

47

The communication pattern of a set of processes can be represented by a graph. The nodes represent processes, and the edges connect processes that communicate with each other. MPI provides message-passing between any pair of processes in a group. There is no requirement for opening a channel explicitly. Therefore, a "missing link" in the user-defined process graph does not prevent the corresponding processes from exchanging messages. It means rather that this connection is neglected in the virtual topology. This strategy implies that the topology gives no convenient way of naming this pathway of communication. Another possible consequence is that an automatic mapping tool (if one exists for the runtime environment) will not take account of this edge when mapping. Edges in the communication graph are not weighted, so that processes are either simply connected or not connected at all.

Rationale. Experience with similar techniques in PARMACS [5, 9] show that this information is usually sufficient for a good mapping. Additionally, a more precise specification is more difficult for the user to set up, and it would make the interface functions substantially more complicated. (End of rationale.)

Specifying the virtual topology in terms of a graph is sufficient for all applications. However, in many applications the graph structure is regular, and the detailed set-up of the graph would be inconvenient for the user and might be less efficient at run time. A large fraction of all parallel applications use process topologies like rings, two- or higher-dimensional grids, or tori. These structures are completely defined by the number of dimensions and the numbers of processes in each coordinate direction. Also, the mapping of grids and tori is generally an easier problem then that of general graphs. Thus, it is desirable to address these cases explicitly.

Process coordinates in a Cartesian structure begin their numbering at 0. Row-major numbering is always used for the processes in a Cartesian structure. This means that, for example, the relation between group rank and coordinates for four processes in a  $(2 \times 2)$  grid is as follows.

coord (0,0): rank 0 coord (0,1): rank 1 coord (1,0): rank 2 coord (1,1): rank 3

# 7.3 Embedding in MPI

The support for virtual topologies as defined in this chapter is consistent with other parts of MPI, and, whenever possible, makes use of functions that are defined elsewhere. Topology information is associated with communicators. It is added to communicators using the caching mechanism described in Chapter 6.

## 7.4 Overview of the Functions

The functions MPI\_GRAPH\_CREATE and MPI\_CART\_CREATE are used to create general (graph) virtual topologies and Cartesian topologies, respectively. These topology creation functions are collective. As with other collective calls, the program must be written to work correctly, whether the call synchronizes or not.

243

The topology creation functions take as input an existing communicator comm\_old, which defines the set of processes on which the topology is to be mapped. All input arguments must have identical values on all processes of the group of comm\_old. A new communicator comm\_topol is created that carries the topological structure as cached information (see Chapter 6). In analogy to function MPI\_COMM\_CREATE, no cached information propagates from comm\_old to comm\_topol.

MPI\_CART\_CREATE can be used to describe Cartesian structures of arbitrary dimension. For each coordinate direction one specifies whether the process structure is periodic or not. Note that an *n*-dimensional hypercube is an *n*-dimensional torus with 2 processes per coordinate direction. Thus, special support for hypercube structures is not necessary. The local auxiliary function MPI\_DIMS\_CREATE can be used to compute a balanced distribution of processes among a given number of dimensions.

Rationale. Similar functions are contained in EXPRESS [12] and PARMACS. (End of rationale.)

The function MPI\_TOPO\_TEST can be used to inquire about the topology associated with a communicator. The topological information can be extracted from the communicator using the functions MPI\_GRAPHDIMS\_GET and MPI\_GRAPH\_GET, for general graphs, and MPI\_CARTDIM\_GET and MPI\_CART\_GET, for Cartesian topologies. Several additional functions are provided to manipulate Cartesian topologies: the functions MPI\_CART\_RANK and MPI\_CART\_COORDS translate Cartesian coordinates into a group rank, and viceversa; the function MPI\_CART\_SUB can be used to extract a Cartesian subspace (analogous to MPI\_COMM\_SPLIT). The function MPI\_CART\_SHIFT provides the information needed to communicate with neighbors in a Cartesian dimension. The two functions MPI\_GRAPH\_NEIGHBORS\_COUNT and MPI\_GRAPH\_NEIGHBORS can be used to extract the neighbors of a node in a graph. The function MPI\_CART\_SUB is collective over the input communicator's group; all other functions are local.

Two additional functions, MPI\_GRAPH\_MAP and MPI\_CART\_MAP are presented in the last section. In general these functions are not called by the user directly. However, together with the communicator manipulation functions presented in Chapter 6, they are sufficient to implement all other topology functions. Section 7.5.7 outlines such an implementation.

## 7.4 Overview of the Functions

The functions MPI\_GRAPH\_CREATE and MPI\_CART\_CREATE are used to create general (graph) virtual topologies and Cartesian topologies, respectively. These topology creation functions are collective. As with other collective calls, the program must be written to work correctly, whether the call synchronizes or not.

The topology creation functions take as input an existing communicator comm\_old, which defines the set of processes on which the topology is to be mapped. All input arguments must have identical values on all processes of the group of comm\_old. A new communicator comm\_topol is created that carries the topological structure as cached information (see Chapter 6). In analogy to function MPI\_COMM\_CREATE, no cached information propagates from comm\_old to comm\_topol.

MPI\_CART\_CREATE can be used to describe Cartesian structures of arbitrary dimension. For each coordinate direction one specifies whether the process structure is periodic or not. Note that an n-dimensional hypercube is an n-dimensional torus with 2 processes per coordinate direction. Thus, special support for hypercube structures is not necessary. The local auxiliary function MPI\_DIMS\_CREATE can be used to compute a balanced distribution of processes among a given number of dimensions.

Rationale. Similar functions are contained in EXPRESS [12] and PARMACS. (End of rationale.)

The function MPI\_TOPO\_TEST can be used to inquire about the topology associated with a communicator. The topological information can be extracted from the communicator using the functions MPI\_GRAPHDIMS\_GET and MPI\_GRAPH\_GET, for general graphs, and MPI\_CARTDIM\_GET and MPI\_CART\_GET, for Cartesian topologies. Several additional functions are provided to manipulate Cartesian topologies: the functions MPI\_CART\_RANK and MPI\_CART\_COORDS translate Cartesian coordinates into a group rank, and viceversa; the function MPI\_CART\_SUB can be used to extract a Cartesian subspace (analogous to MPI\_COMM\_SPLIT). The function MPI\_CART\_SHIFT provides the information needed to communicate with neighbors in a Cartesian dimension. The two functions MPI\_GRAPH\_NEIGHBORS\_COUNT and MPI\_GRAPH\_NEIGHBORS can be used to extract the neighbors of a node in a graph. The function MPI\_CART\_SUB is collective over the input communicator's group; all other functions are local.

Two additional functions, MPI\_GRAPH\_MAP and MPI\_CART\_MAP are presented in the last section. In general these functions are not called by the user directly. However, together with the communicator manipulation functions presented in Chapter 6, they are sufficient to implement all other topology functions. Section 7.5.7 outlines such an implementation.

20

22

23 24

25

26

27

29

30

34

35

44

47

# Topology Constructors

#### 7.5.1 Cartesian Constructor

MPI CART CREATE(comm old, ndims, dims, periods, reorder, comm cart)

IN	comm_old	input communicator (handle)
IN	ndims	number of dimensions of Cartesian grid (integer)
IN	dims	integer array of size $\operatorname{ndims}$ specifying the number of processes in each dimension
IN	periods	logical array of size ndims specifying whether the grid is periodic (true) or not (false) in each dimension
IN	reorder	ranking may be reordered (true) or not (false) (logical)
OUT	comm_cart	communicator with new Cartesian topology (handle)

int MPI Cart create(MPI Comm comm old. int ndims. int \*dims. int \*periods. int reorder, MPI Comm \*comm cart)

MPI\_CART\_CREATE(COMM\_OLD, NDIMS, DIMS, PERIODS, REORDER, COMM\_CART, IERROR) INTEGER COMM\_OLD, NDIMS, DIMS(\*), COMM\_CART, IERROR LOGICAL PERIODS(\*), REORDER

MPI::Cartcomm MPI::Intracomm::Create\_cart(int ndims, const int dims[], const bool periods[], bool reorder) const

MPI\_CART\_CREATE returns a handle to a new communicator to which the Cartesian topology information is attached. If reorder = false then the rank of each process in the new group is identical to its rank in the old group. Otherwise, the function may reorder the processes (possibly so as to choose a good embedding of the virtual topology onto the physical machine). If the total size of the Cartesian grid is smaller than the size of the group of comm, then some processes are returned MPI COMM NULL, in analogy to MPI\_COMM\_SPLIT. If ndims is zero then a zero-dimensional Cartesian topology is created. The call is erroneous if it specifies a grid that is larger than the group size or if ndims is negative.

#### 7.5.2 Cartesian Convenience Function: MPI\_DIMS\_CREATE

For Cartesian topologies, the function MPI\_DIMS\_CREATE helps the user select a balanced distribution of processes per coordinate direction, depending on the number of processes in the group to be balanced and optional constraints that can be specified by the user. One use is to partition all the processes (the size of MPI\_COMM\_WORLD's group) into an *n*-dimensional topology.

# Topology Constructors

## 7.5.1 Cartesian Constructor

244

22

23

35

47

MPI CART CREATE(comm old. ndims. dims. periods. reorder. comm cart)

IN	comm_old	input communicator (handle)
IN	ndims	number of dimensions of Cartesian grid (integer)
IN	dims	integer array of size ${\sf ndims}$ specifying the number of processes in each dimension
IN	periods	logical array of size $ndims$ specifying whether the grid is periodic (true) or not (false) in each dimension
IN	reorder	ranking may be reordered (true) or not (false) (logical)
OUT	comm_cart	communicator with new Cartesian topology (handle)

int MPI Cart create(MPI Comm comm old, int ndims, int \*dims, int \*periods, int reorder. MPI Comm \*comm cart)

MPI\_CART\_CREATE(COMM\_OLD, NDIMS, DIMS, PERIODS, REORDER, COMM\_CART, IERROR) INTEGER COMM\_OLD, NDIMS, DIMS(\*), COMM\_CART, IERROR LOGICAL PERIODS(\*), REORDER

MPI::Cartcomm MPI::Intracomm::Create\_cart(int ndims, const int dims[], const bool periods[], bool reorder) const

MPI CART CREATE returns a handle to a new communicator to which the Cartesian topology information is attached. If reorder = false then the rank of each process in the new group is identical to its rank in the old group. Otherwise, the function may reorder the processes (possibly so as to choose a good embedding of the virtual topology onto the physical machine). If the total size of the Cartesian grid is smaller than the size of the group of comm, then some processes are returned MPI COMM NULL, in analogy to MPI\_COMM\_SPLIT. If ndims is zero then a zero-dimensional Cartesian topology is created. The call is erroneous if it specifies a grid that is larger than the group size or if ndims is negative.

#### 7.5.2 Cartesian Convenience Function: MPI\_DIMS\_CREATE

For Cartesian topologies, the function MPI\_DIMS\_CREATE helps the user select a balanced distribution of processes per coordinate direction, depending on the number of processes in the group to be balanced and optional constraints that can be specified by the user. One use is to partition all the processes (the size of MPI\_COMM\_WORLD's group) into an n-dimensional topology.

IN	nnodes	number of nodes in a grid (integer)	
IN	ndims	number of Cartesian dimensions (integer)	
INOUT	dims	integer array of size ndims specifying the number of	
		nodes in each dimension	

int MPI\_Dims\_create(int nnodes, int ndims, int \*dims)

MPI\_DIMS\_CREATE(NNODES, NDIMS, DIMS, IERROR) INTEGER NNODES, NDIMS, DIMS(\*), IERROR

void MPI::Compute\_dims(int nnodes, int ndims, int dims[])

The entries in the array dims are set to describe a Cartesian grid with ndims dimensions and a total of nnodes nodes. The dimensions are set to be as close to each other as possible, using an appropriate divisibility algorithm. The caller may further constrain the operation of this routine by specifying elements of array dims. If dims[i] is set to a positive number, the routine will not modify the number of nodes in dimension i; only those entries where dims[i] = 0 are modified by the call.

Negative input values of dims[i] are erroneous. An error will occur if nnodes is not a multiple of  $\prod dims[i]$ .

 $i.dims[i] \neq 0$ For dims[i] set by the call, dims[i] will be ordered in non-increasing order. Array dims is suitable for use as input to routine MPI\_CART\_CREATE. MPI\_DIMS\_CREATE is local.

# Example 7.1

	dims	function call	dims
	before call		on return
	(0,0)	MPI_DIMS_CREATE(6, 2, dims)	(3,2)
L	(0,0)	MPI_DIMS_CREATE(7, 2, dims)	(7,1)
	(0,3,0)	MPI_DIMS_CREATE(6, 3, dims)	(2,3,1)
	(0,3,0)	MPI_DIMS_CREATE(7, 3, dims)	erroneous call

MPI\_DIMS\_CREATE(nnodes, ndims, dims)

IN

nnodes number of nodes in a grid (integer) IN ndims number of Cartesian dimensions (integer) INOUT integer array of size ndims specifying the number of dims

nodes in each dimension

int MPI\_Dims\_create(int nnodes, int ndims, int \*dims)

MPI\_DIMS\_CREATE(NNODES, NDIMS, DIMS, IERROR) INTEGER NNODES, NDIMS, DIMS(\*), IERROR

void MPI::Compute\_dims(int nnodes, int ndims, int dims[])

The entries in the array dims are set to describe a Cartesian grid with ndims dimensions and a total of nnodes nodes. The dimensions are set to be as close to each other as possible, using an appropriate divisibility algorithm. The caller may further constrain the operation of this routine by specifying elements of array dims. If dims[i] is set to a positive number, the routine will not modify the number of nodes in dimension i; only those entries where dims[i] = 0 are modified by the call.

Negative input values of dims[i] are erroneous. An error will occur if nnodes is not a multiple of  $\prod dims[i]$ .

 $i.dims[i] \neq 0$ 

For dims[i] set by the call, dims[i] will be ordered in non-increasing order. Array dims is suitable for use as input to routine MPI\_CART\_CREATE. MPI\_DIMS\_CREATE is

Example 7.1

	dims	function call	dims
	before call		on return
1	(0,0)	MPI_DIMS_CREATE(6, 2, dims)	(3,2)
1	(0,0)	MPI_DIMS_CREATE(7, 2, dims)	(7,1)
	(0,3,0)	MPI_DIMS_CREATE(6, 3, dims)	(2,3,1)
	(0,3,0)	MPI_DIMS_CREATE(7, 3, dims)	erroneous call

16 17

18

19

20

22

23

24

25

27

29

30

31

32

34

35

36

39

41 42

43

44

47

# 7.5.3 General (Graph) Constructor

```
MPI_GRAPH_CREATE(comm_old, nnodes, index, edges, reorder, comm_graph)
                   (1 11)
```

IN	comm_old	input communicator (handle)
IN	nnodes	number of nodes in graph (integer)
IN	index	array of integers describing node degrees (see below)
IN	edges	array of integers describing graph edges (see below)
IN	reorder	ranking may be reordered (true) or not (false) (logical)
OU	Г comm_graph	communicator with graph topology added (handle)

int MPI\_Graph\_create(MPI\_Comm comm\_old, int nnodes, int \*index, int \*edges, int reorder, MPI\_Comm \*comm\_graph)

```
MPI_GRAPH_CREATE(COMM_OLD, NNODES, INDEX, EDGES, REORDER, COMM_GRAPH,
             IERROR)
```

INTEGER COMM\_OLD, NNODES, INDEX(\*), EDGES(\*), COMM\_GRAPH, IERROR LOGICAL REORDER

MPI::Graphcomm MPI::Intracomm::Create\_graph(int nnodes, const int index[], const int edges[], bool reorder) const

MPI GRAPH CREATE returns a handle to a new communicator to which the graph topology information is attached. If reorder = false then the rank of each process in the new group is identical to its rank in the old group. Otherwise, the function may reorder the processes. If the size, nnodes, of the graph is smaller than the size of the group of comm, then some processes are returned MPI COMM NULL, in analogy to MPI CART CREATE and MPI\_COMM\_SPLIT. If the graph is empty, i.e., nnodes == 0, then MPI\_COMM\_NULL is returned in all processes. The call is erroneous if it specifies a graph that is larger than the group size of the input communicator.

The three parameters nnodes, index and edges define the graph structure. nnodes is the number of nodes of the graph. The nodes are numbered from 0 to nnodes-1. The i-th entry of array index stores the total number of neighbors of the first i graph nodes. The lists of neighbors of nodes 0, 1, ..., nnodes-1 are stored in consecutive locations in array edges. The array edges is a flattened representation of the edge lists. The total number of entries in index is nodes and the total number of entries in edges is equal to the number of graph edges.

The definitions of the arguments nnodes, index, and edges are illustrated with the following simple example.

**Example 7.2** Assume there are four processes 0, 1, 2, 3 with the following adjacency matrix:

7.5.3 General (Graph) Constructor

13

22

23

24

246

MPI\_GRAPH\_CREATE(comm\_old, nnodes, index, edges, reorder, comm\_graph)

	IN	comm_old	input communicator (handle)
	IN	nnodes	number of nodes in graph (integer)
	IN	index	array of integers describing node degrees (see below) $$
)	IN	edges	array of integers describing graph edges (see below)
	IN	reorder	ranking may be reordered (true) or not (false) (logical)
:	OUT	comm_graph	communicator with graph topology added (handle)

int MPI\_Graph\_create(MPI\_Comm comm\_old, int nnodes, int \*index, int \*edges, int reorder, MPI\_Comm \*comm\_graph)

```
MPI_GRAPH_CREATE(COMM_OLD, NNODES, INDEX, EDGES, REORDER, COMM_GRAPH,
             IERROR)
   INTEGER COMM_OLD, NNODES, INDEX(*), EDGES(*), COMM_GRAPH, IERROR
   LOGICAL REORDER
```

MPI::Graphcomm MPI::Intracomm::Create\_graph(int nnodes, const int index[], const int edges[], bool reorder) const

MPI GRAPH CREATE returns a handle to a new communicator to which the graph topology information is attached. If reorder = false then the rank of each process in the new group is identical to its rank in the old group. Otherwise, the function may reorder the processes. If the size, nnodes, of the graph is smaller than the size of the group of comm, then some processes are returned MPI COMM NULL, in analogy to MPI CART CREATE and MPI\_COMM\_SPLIT. If the graph is empty, i.e., nnodes == 0, then MPI\_COMM\_NULL is returned in all processes. The call is erroneous if it specifies a graph that is larger than the group size of the input communicator.

The three parameters nnodes, index and edges define the graph structure. nnodes is the number of nodes of the graph. The nodes are numbered from 0 to nnodes-1. The i-th entry of array index stores the total number of neighbors of the first i graph nodes. The lists of neighbors of nodes 0, 1, ..., nnodes-1 are stored in consecutive locations in array edges. The array edges is a flattened representation of the edge lists. The total number of entries in index is nodes and the total number of entries in edges is equal to the number of graph edges.

The definitions of the arguments nnodes, index, and edges are illustrated with the following simple example.

**Example 7.2** Assume there are four processes 0, 1, 2, 3 with the following adjacency matrix:

44

47

process	neighbors
0	1, 3
1	0
2	3
3	0, 2

Then, the input arguments are:

 $\begin{array}{ll} \text{nnodes} = & 4 \\ \text{index} = & 2, 3, 4, 6 \\ \text{edges} = & 1, 3, 0, 3, 0, 2 \end{array}$ 

Thus, in C, index[0] is the degree of node zero, and index[i] - index[i-1] is the degree of node i, i=1, ..., nnodes-1; the list of neighbors of node zero is stored in edges[j], for  $0 \le j \le index[0] - 1$  and the list of neighbors of node i, i > 0, is stored in edges[j], index[i-1]  $\le j \le index[i] - 1$ .

247

In Fortran, index(1) is the degree of node zero, and index(i+1) - index(i) is the degree of node i, i=1, ..., nnodes-1; the list of neighbors of node zero is stored in edges(j), for  $1 \le j \le \text{index}(1)$  and the list of neighbors of node i, i > 0, is stored in edges(j), index(i) + 1 < j < index(i+1).

A single process is allowed to be defined multiple times in the list of neighbors of a process (i.e., there may be multiple edges between two processes). A process is also allowed to be a neighbor to itself (i.e., a self loop in the graph). The adjacency matrix is allowed to be non-symmetric.

Advice to users. Performance implications of using multiple edges or a non-symmetric adjacency matrix are not defined. The definition of a node-neighbor edge does not imply a direction of the communication. (End of advice to users.)

 $\label{eq:Advice} \textit{Advice to implementors}. \quad \text{The following topology information is likely to be stored}$  with a communicator:

- Type of topology (Cartesian/graph),
- For a Cartesian topology:
  - 1. ndims (number of dimensions),
  - 2. dims (numbers of processes per coordinate direction),
  - 3. periods (periodicity information),
  - own\_position (own position in grid, could also be computed from rank and dims)
- For a graph topology:
  - index.
  - 2. edges,

which are the vectors defining the graph structure.

For a graph structure the number of nodes is equal to the number of processes in the group. Therefore, the number of nodes does not have to be stored explicitly. An additional zero entry at the start of array index simplifies access to the topology information. (End of advice to implementors.)

process	neighbors
0	1, 3
1	0
2	3
3	0, 2

Then, the input arguments are:

 $\begin{array}{ll} \text{nnodes} = & 4 \\ \text{index} = & 2, 3, 4, 6 \\ \text{edges} = & 1, 3, 0, 3, 0, 2 \end{array}$ 

Thus, in C, index[0] is the degree of node zero, and index[i] - index[i-1] is the degree of node i, i=1, ..., nnodes-1; the list of neighbors of node zero is stored in edges[j], for  $0 \le j \le index[0] - 1$  and the list of neighbors of node i, i > 0, is stored in edges[j], index[i-1] < j < index[i] - 1.

In Fortran, index(1) is the degree of node zero, and index(i+1) - index(i) is the degree of node i, i=1, ..., nnodes-1; the list of neighbors of node zero is stored in edges(j), for  $1 \le j \le \text{index}(1)$  and the list of neighbors of node i, i > 0, is stored in edges(j), index(i) + 1 < j < index(i+1).

A single process is allowed to be defined multiple times in the list of neighbors of a process (i.e., there may be multiple edges between two processes). A process is also allowed to be a neighbor to itself (i.e., a self loop in the graph). The adjacency matrix is allowed to be non-symmetric.

Advice to users. Performance implications of using multiple edges or a non-symmetric adjacency matrix are not defined. The definition of a node-neighbor edge does not imply a direction of the communication. (End of advice to users.)

 $\label{eq:Advice} Advice\ to\ implementors. \quad \text{The following topology information is likely to be stored}$  with a communicator:

- Type of topology (Cartesian/graph),
- For a Cartesian topology:
  - 1. ndims (number of dimensions),
  - 2. dims (numbers of processes per coordinate direction),
  - 3. periods (periodicity information),
  - own\_position (own position in grid, could also be computed from rank and dims)
- For a graph topology:
  - 1. index.
  - 2. edges,

which are the vectors defining the graph structure.

For a graph structure the number of nodes is equal to the number of processes in the group. Therefore, the number of nodes does not have to be stored explicitly. An additional zero entry at the start of array index simplifies access to the topology information. (End of advice to implementors.)

```
7.5.4 Topology Inquiry Functions
```

If a topology has been defined with one of the above functions, then the topology information can be looked up using inquiry functions. They all are local calls,

MPI\_TOPO\_TEST(comm, status)

IN communicator (handle) comm

OUT status topology type of communicator comm (state)

int MPI\_Topo\_test(MPI\_Comm comm, int \*status)

MPI\_TOPO\_TEST(COMM, STATUS, IERROR)

INTEGER COMM, STATUS, IERROR

int MPI::Comm::Get\_topology() const

The function MPI\_TOPO\_TEST returns the type of topology that is assigned to a communicator.

The output value status is one of the following:

MPI GRAPH graph topology MPI\_CART Cartesian topology MPI\_UNDEFINED no topology

24 25 27

28

29

30

31 32

33 34

35

36

39

41

42 43 44

47

12

17

18

21

22

23

## MPI\_GRAPHDIMS\_GET(comm, nnodes, nedges)

IN comm communicator for group with graph structure (handle)

OUT nnodes number of nodes in graph (integer) (same as number

of processes in the group)

OUT nedges number of edges in graph (integer)

int MPI\_Graphdims\_get(MPI\_Comm comm, int \*nnodes, int \*nedges)

MPI GRAPHDIMS GET (COMM. NNODES, NEDGES, IERROR)

INTEGER COMM, NNODES, NEDGES, IERROR

void MPI::Graphcomm::Get\_dims(int nnodes[], int nedges[]) const

Functions MPI\_GRAPHDIMS\_GET and MPI\_GRAPH\_GET retrieve the graph-topology information that was associated with a communicator by MPI\_GRAPH\_CREATE.

The information provided by MPI\_GRAPHDIMS\_GET can be used to dimension the vectors index and edges correctly for the following call to MPI\_GRAPH\_GET.

248

If a topology has been defined with one of the above functions, then the topology information can be looked up using inquiry functions. They all are local calls.

MPI TOPO TEST(comm. status)

IN communicator (handle) comm

OUT status topology type of communicator comm (state)

int MPI\_Topo\_test(MPI\_Comm comm, int \*status)

MPI\_TOPO\_TEST(COMM, STATUS, IERROR)

7.5.4 Topology Inquiry Functions

INTEGER COMM, STATUS, IERROR

int MPI::Comm::Get\_topology() const

The function MPI\_TOPO\_TEST returns the type of topology that is assigned to a communicator.

The output value status is one of the following:

MPI GRAPH graph topology MPI\_CART Cartesian topology

MPI\_UNDEFINED no topology

24

22

# MPI\_GRAPHDIMS\_GET(comm, nnodes, nedges)

IN comm communicator for group with graph structure (handle)

OUT nnodes number of nodes in graph (integer) (same as number

of processes in the group)

OUT nedges number of edges in graph (integer)

int MPI\_Graphdims\_get(MPI\_Comm comm, int \*nnodes, int \*nedges)

MPI GRAPHDIMS GET(COMM, NNODES, NEDGES, IERROR)

INTEGER COMM, NNODES, NEDGES, IERROR

void MPI::Graphcomm::Get\_dims(int nnodes[], int nedges[]) const

Functions MPI\_GRAPHDIMS\_GET and MPI\_GRAPH\_GET retrieve the graph-topology information that was associated with a communicator by MPI\_GRAPH\_CREATE.

The information provided by MPI\_GRAPHDIMS\_GET can be used to dimension the vectors index and edges correctly for the following call to MPI\_GRAPH\_GET.

47

MPI_GRAI	PH_GET(comm, maxindex, ma	xedges, index, edges)		
IN	comm	communicator with graph structure (handle)		
IN	maxindex	length of vector $index$ in the calling program (integer)		
IN	maxedges	length of vector $\operatorname{\sf edges}$ in the calling program (integer)		
OUT	index	array of integers containing the graph structure (for details see the definition of ${\sf MPI\_GRAPH\_CREATE})$		
OUT	edges	array of integers containing the graph structure		
int MPI_0	<pre>int MPI_Graph_get(MPI_Comm comm, int maxindex, int maxedges, int *index,</pre>			
_	- ' '	EDGES, INDEX, EDGES, IERROR) GES, INDEX(*), EDGES(*), IERROR		
<pre>void MPI::Graphcomm::Get_topo(int maxindex, int maxedges, int index[],</pre>				
MPI_CAR	TDIM_GET(comm, ndims)			
IN	comm	communicator with Cartesian structure (handle)		
OUT	ndims	number of dimensions of the Cartesian structure (integer) $$		
<pre>int MPI_Cartdim_get(MPI_Comm comm, int *ndims)</pre>				
_	DIM_GET(COMM, NDIMS, IERR GER COMM, NDIMS, IERROR	OR)		
<pre>int MPI::Cartcomm::Get_dim() const</pre>				

The functions MPI\_CARTDIM\_GET and MPI\_CART\_GET return the Cartesian topology information that was associated with a communicator by MPI\_CART\_CREATE. If comm is associated with a zero-dimensional Cartesian topology, MPI\_CARTDIM\_GET returns ndims=0 and MPI\_CART\_GET will keep all output arguments unchanged.

MPI_GRAPI	H_GET(comm, maxindex, max	kedges, index, edges)
IN	comm	communicator with graph structure (handle)
IN	maxindex	length of vector $index$ in the calling program (integer)
IN	maxedges	length of vector edges in the calling program (integer)
OUT	index	array of integers containing the graph structure (for details see the definition of MPI_GRAPH_CREATE)
OUT	edges	array of integers containing the graph structure

MPI\_GRAPH\_GET(COMM, MAXINDEX, MAXEDGES, INDEX, EDGES, IERROR)
INTEGER COMM, MAXINDEX, MAXEDGES, INDEX(\*), EDGES(\*), IERROR

# MPI\_CARTDIM\_GET(comm, ndims)

IN	comm	communicator with Cartesian structure (handle)
OUT	ndims	number of dimensions of the Cartesian structure (in-
		teger)

int MPI\_Cartdim\_get(MPI\_Comm comm, int \*ndims)

MPI\_CARTDIM\_GET(COMM, NDIMS, IERROR)
INTEGER COMM, NDIMS, IERROR

int MPI::Cartcomm::Get\_dim() const

The functions MPI\_CARTDIM\_GET and MPI\_CART\_GET return the Cartesian topology information that was associated with a communicator by MPI\_CART\_CREATE. If comm is associated with a zero-dimensional Cartesian topology, MPI\_CARTDIM\_GET returns ndims=0 and MPI\_CART\_GET will keep all output arguments unchanged.

43

44

45

46 47 39

47

```
MPI CART GET(comm. maxdims, dims, periods, coords)
       IN
                                             communicator with Cartesian structure (handle)
                  comm
                                             length of vectors dims, periods, and coords in the
       IN
                  maxdims
                                             calling program (integer)
       OUT
                  dims
                                             number of processes for each Cartesian dimension (ar-
                                             ray of integer)
       OUT
                                             periodicity (true/false) for each Cartesian dimension
                  periods
                                             (array of logical)
10
       OUT
                                             coordinates of calling process in Cartesian structure
                  coords
11
                                             (array of integer)
12
13
     int MPI_Cart_get(MPI_Comm comm, int maxdims, int *dims, int *periods,
15
                    int *coords)
16
     MPI_CART_GET(COMM, MAXDIMS, DIMS, PERIODS, COORDS, IERROR)
          INTEGER COMM, MAXDIMS, DIMS(*), COORDS(*), IERROR
18
          LOGICAL PERIODS(*)
19
20
     void MPI::Cartcomm::Get_topo(int maxdims, int dims[], bool periods[],
21
                    int coords∏) const
22
23
24
     MPI_CART_RANK(comm, coords, rank)
25
       IN
                                             communicator with Cartesian structure (handle)
                  comm
26
       IN
                  coords
                                             integer array (of size ndims) specifying the Cartesian
27
28
                                             coordinates of a process
29
       OUT
                  rank
                                             rank of specified process (integer)
30
     int MPI Cart rank(MPI Comm comm. int *coords. int *rank)
32
     MPI_CART_RANK(COMM, COORDS, RANK, IERROR)
33
34
          INTEGER COMM, COORDS(*), RANK, IERROR
35
     int MPI::Cartcomm::Get_cart_rank(const int coords[]) const
37
         For a process group with Cartesian structure, the function MPI_CART_RANK trans-
     lates the logical process coordinates to process ranks as they are used by the point-to-point
39
     routines.
40
41
```

For dimension i with periods(i) = true, if the coordinate, coords(i), is out of range, that is, coords(i) < 0 or coords(i)  $\geq$  dims(i), it is shifted back to the interval  $0 \leq \text{coords}(i) < \text{dims}(i)$  automatically. Out-of-range coordinates are erroneous for non-periodic dimensions.

If comm is associated with a zero-dimensional Cartesian topology, coord is not significant and 0 is returned in rank.

```
MPI CART GET(comm. maxdims. dims. periods. coords)
       IN
                                            communicator with Cartesian structure (handle)
                 comm
       IN
                 maxdims
                                            length of vectors dims, periods, and coords in the
                                            calling program (integer)
       OUT
                 dims
                                            number of processes for each Cartesian dimension (ar-
                                            ray of integer)
       OUT
                                            periodicity (true/false) for each Cartesian dimension
                 periods
                                            (array of logical)
       OUT
                 coords
                                            coordinates of calling process in Cartesian structure
11
                                            (array of integer)
12
13
     int MPI_Cart_get(MPI_Comm comm, int maxdims, int *dims, int *periods,
15
                    int *coords)
     MPI_CART_GET(COMM, MAXDIMS, DIMS, PERIODS, COORDS. IERROR)
         INTEGER COMM, MAXDIMS, DIMS(*), COORDS(*), IERROR
         LOGICAL PERIODS(*)
     void MPI::Cartcomm::Get_topo(int maxdims, int dims[], bool periods[],
                    int coords∏) const
22
23
     MPI_CART_RANK(comm, coords, rank)
       IN
                 comm
                                            communicator with Cartesian structure (handle)
       IN
                                            integer array (of size ndims) specifying the Cartesian
                 coords
                                            coordinates of a process
       OUT
                 rank
                                            rank of specified process (integer)
     int MPI Cart rank(MPI Comm comm, int *coords, int *rank)
     MPI_CART_RANK(COMM, COORDS, RANK, IERROR)
          INTEGER COMM, COORDS(*), RANK, IERROR
34
     int MPI::Cartcomm::Get_cart_rank(const int coords[]) const
```

For a process group with Cartesian structure, the function MPI\_CART\_RANK translates the logical process coordinates to process ranks as they are used by the point-to-point routines.

For dimension i with periods(i) = true, if the coordinate, coords(i), is out of range, that is, coords(i) < 0 or  $coords(i) \ge dims(i)$ , it is shifted back to the interval  $0 \le coords(i) < dims(i)$  automatically. Out-of-range coordinates are erroneous for non-periodic dimensions.

If comm is associated with a zero-dimensional Cartesian topology, coord is not significant and 0 is returned in rank.

MPI_CAF	RT_COORDS(comm, rank,	, maxdims, coords)
IN	comm	communicator with Cartesian structure (handle)
IN	rank	$\operatorname{rank}$ of a process within group of $\operatorname{comm}$ (integer)
IN	maxdims	length of vector $\mbox{\tt coords}$ in the calling program (integer)
OUT	coords	integer array (of size ndims) containing the Cartesian coordinates of specified process (array of integers)
int MPI_	Cart_coords(MPI_Comm	comm, int rank, int maxdims, int *coords)
		MAXDIMS, COORDS, IERROR) IMS, COORDS(*), IERROR
void MPI	::Cartcomm::Get_coord	ds(int rank, int maxdims, int coords[]) const
MPI_CAF	RT_COORDS.	o-coordinates translation is provided by a zero-dimensional Cartesian topology,
MPI_GRA	APH_NEIGHBORS_COUN	T(comm, rank, nneighbors)
IN	comm	communicator with graph topology (handle)
IN	rank	${\rm rank\ of\ process\ in\ group\ of\ } {\rm comm\ (integer)}$
OUT	nneighbors	number of neighbors of specified process (integer) $$
int MPI_	.Graph_neighbors_count	t(MPI_Comm comm, int rank, int *nneighbors)
MPI_GRAPH_NEIGHBORS_COUNT(COMM, RANK, NNEIGHBORS, IERROR) INTEGER COMM, RANK, NNEIGHBORS, IERROR		
<pre>int MPI::Graphcomm::Get_neighbors_count(int rank) const</pre>		
${\sf MPI\_GRAPH\_NEIGHBORS\_COUNT} \ {\sf and} \ {\sf MPI\_GRAPH\_NEIGHBORS} \ {\sf provide} \ {\sf adjacency} \ {\sf information} \ {\sf for} \ {\sf a} \ {\sf general} \ {\sf graph} \ {\sf topology}.$		
MPI_GRA	APH_NEIGHBORS(comm,	rank, maxneighbors, neighbors)
IN	comm	communicator with graph topology (handle)
IN	rank	${\rm rank\ of\ process\ in\ group\ of\ } {\rm comm\ (integer)}$
IN	maxneighbors	size of array neighbors (integer)
OUT	neighbors	ranks of processes that are neighbors to specified pro-

cess (array of integer)

int MPI\_Graph\_neighbors(MPI\_Comm comm, int rank, int maxneighbors,

int \*neighbors)

MPI_CART	_COORDS(comm, rank, maxo	dims, coords)	
IN	comm	communicator with Cartesian structure (handle)	
IN	rank	$\operatorname{rank}$ of a process within group of $\operatorname{comm}$ (integer)	
IN	maxdims	length of vector $$ coords in the calling program (integer)	
OUT	coords	integer array (of size ${\tt ndims}$ ) containing the Cartesian coordinates of specified process (array of integers)	
int MPI_C	art_coords(MPI_Comm comm	, int rank, int maxdims, int *coords)	
	COORDS(COMM, RANK, MAXDI ER COMM, RANK, MAXDIMS,		
void MPI:	:Cartcomm::Get_coords(in	t rank, int maxdims, int coords[]) const	
The inverse mapping, rank-to-coordinates translation is provided by MPI_CART_COORDS.  If comm is associated with a zero-dimensional Cartesian topology, coords will be unchanged.			
MPI_GRAF	PH_NEIGHBORS_COUNT(con	nm, rank, nneighbors)	
IN	comm	communicator with graph topology (handle) $$	
IN	rank	${\rm rank\ of\ process\ in\ group\ of\ } {\rm comm\ (integer)}$	
OUT	nneighbors	number of neighbors of specified process (integer)	
<pre>int MPI_Graph_neighbors_count(MPI_Comm comm, int rank, int *nneighbors)</pre>			
MPI_GRAPH_NEIGHBORS_COUNT(COMM, RANK, NNEIGHBORS, IERROR) INTEGER COMM, RANK, NNEIGHBORS, IERROR			
int MPI::	Graphcomm::Get_neighbors	_count(int rank) const	
${\sf MPI\_GRAPH\_NEIGHBORS\_COUNT} \ {\rm and} \ {\sf MPI\_GRAPH\_NEIGHBORS} \ {\rm provide} \ {\rm adjacency} \ {\rm information} \ {\rm for} \ {\rm a} \ {\rm general} \ {\rm graph} \ {\rm topology}.$			
MPI_GRAF	PH_NEIGHBORS(comm, rank,	maxneighbors, neighbors)	
IN	comm	communicator with graph topology (handle)	
IN	rank	$\operatorname{rank}$ of process in group of $\operatorname{comm}$ (integer)	
IN	maxneighbors	size of array neighbors (integer)	
OUT	neighbors	ranks of processes that are neighbors to specified process (array of integer) $$	

int MPI\_Graph\_neighbors(MPI\_Comm comm, int rank, int maxneighbors,

int \*neighbors)

12

22 23 24

25

27

33

34

42

24

```
MPI_GRAPH_NEIGHBORS(COMM, RANK, MAXNEIGHBORS, NEIGHBORS, IERROR)
INTEGER COMM, RANK, MAXNEIGHBORS, NEIGHBORS(*), IERROR

void MPI::Graphcomm::Get neighbors(int rank, int maxneighbors, int
```

**Example 7.3** Suppose that comm is a communicator with a shuffle-exchange topology. The group has  $2^n$  members. Each process is labeled by  $a_1, \ldots, a_n$  with  $a_i \in \{0, 1\}$ , and has three neighbors: exchange  $(a_1, \ldots, a_n) = a_1, \ldots, a_{n-1}, \bar{a}_n$  ( $\bar{a} = 1 - a$ ), shuffle  $(a_1, \ldots, a_n) = a_2, \ldots, a_n, a_1$ , and unshuffle  $(a_1, \ldots, a_n) = a_n, a_1, \ldots, a_{n-1}$ . The graph adjacency list is illustrated below for n = 3.

node	exchange	shuffle	unshuffle
	neighbors(1)	neighbors(2)	neighbors(3)
0 (000)	1	0	0
1 (001)	0	2	4
2 (010)	3	4	1
3 (011)	2	6	5
4 (100)	5	1	2
5 (101)	4	3	6
6 (110)	7	5	3
7 (111)	6	7	7

neighbors∏) const

Suppose that the communicator comm has this topology associated with it. The following code fragment cycles through the three types of neighbors and performs an appropriate permutation for each.

#### 7.5.5 Cartesian Shift Coordinates

If the process topology is a Cartesian structure, an MPI\_SENDRECV operation is likely to be used along a coordinate direction to perform a shift of data. As input, MPI\_SENDRECV takes the rank of a source process for the receive, and the rank of a destination process for the send. If the function MPI\_CART\_SHIFT is called for a Cartesian process group, it provides the calling process with the above identifiers, which then can be passed to MPI\_SENDRECV.

```
MPI_GRAPH_NEIGHBORS(COMM, RANK, MAXNEIGHBORS, NEIGHBORS, IERROR)
INTEGER COMM, RANK, MAXNEIGHBORS, NEIGHBORS(*), IERROR

void MPI::Graphcomm::Get_neighbors(int rank, int maxneighbors, int
```

**Example 7.3** Suppose that comm is a communicator with a shuffle-exchange topology. The group has  $2^n$  members. Each process is labeled by  $a_1, \ldots, a_n$  with  $a_i \in \{0, 1\}$ , and has three neighbors: exchange  $(a_1, \ldots, a_n) = a_1, \ldots, a_{n-1}, \bar{a}_n$  ( $\bar{a} = 1 - a$ ), shuffle  $(a_1, \ldots, a_n) = a_2, \ldots, a_n, a_1$ , and unshuffle  $(a_1, \ldots, a_n) = a_n, a_1, \ldots, a_{n-1}$ . The graph adjacency list is illustrated below for n = 3.

node	exchange	shuffle	unshuffle
	neighbors(1)	neighbors(2)	neighbors(3)
0 (000)	1	0	0
1 (001)	0	2	4
2 (010)	3	4	1
3 (011)	2	6	5
4 (100)	5	1	2
5 (101)	4	3	6
6 (110)	7	5	3
7 (111)	6	7	7

neighbors∏) const

Suppose that the communicator comm has this topology associated with it. The following code fragment cycles through the three types of neighbors and performs an appropriate permutation for each.

```
C assume: each process has stored a real number A.

C extract neighborhood information

CALL MPI_COMM_RANK(comm, myrank, ierr)

CALL MPI_GRAPH_NEIGHBORS(comm, myrank, 3, neighbors, ierr)

C perform exchange permutation

CALL MPI_SENDRECV_REPLACE(A, 1, MPI_REAL, neighbors(1), 0,

+ neighbors(1), 0, comm, status, ierr)

C perform shuffle permutation

CALL MPI_SENDRECV_REPLACE(A, 1, MPI_REAL, neighbors(2), 0,

+ neighbors(3), 0, comm, status, ierr)

C perform unshuffle permutation

CALL MPI_SENDRECV_REPLACE(A, 1, MPI_REAL, neighbors(3), 0,

+ neighbors(2), 0, comm, status, ierr)
```

#### 7.5.5 Cartesian Shift Coordinates

If the process topology is a Cartesian structure, an MPI\_SENDRECV operation is likely to be used along a coordinate direction to perform a shift of data. As input, MPI\_SENDRECV takes the rank of a source process for the receive, and the rank of a destination process for the send. If the function MPI\_CART\_SHIFT is called for a Cartesian process group, it provides the calling process with the above identifiers, which then can be passed to MPI\_SENDRECV.

The user specifies the coordinate direction and the size of the step (positive or negative). The function is local.

253

32

33 34

47

MPI\_CART\_SHIFT(comm, direction, disp, rank\_source, rank\_dest)

IN	comm	communicator with Cartesian structure (handle)
IN	direction	coordinate dimension of shift (integer)
IN	disp	displacement (> 0: upwards shift, < 0: downwards shift) (integer)
OUT	rank_source	rank of source process (integer)
OUT	rank_dest	rank of destination process (integer)

MPI\_CART\_SHIFT(COMM, DIRECTION, DISP, RANK\_SOURCE, RANK\_DEST, IERROR)
INTEGER COMM, DIRECTION, DISP, RANK\_SOURCE, RANK\_DEST, IERROR

The direction argument indicates the dimension of the shift, i.e., the coordinate which value is modified by the shift. The coordinates are numbered from 0 to ndims-1, when ndims is the number of dimensions.

Depending on the periodicity of the Cartesian group in the specified coordinate direction, MPI\_CART\_SHIFT provides the identifiers for a circular or an end-off shift. In the case of an end-off shift, the value MPI\_PROC\_NULL may be returned in rank\_source or rank\_dest, indicating that the source or the destination for the shift is out of range.

It is erroneous to call MPI\_CART\_SHIFT with a direction that is either negative or greater than or equal to the number of dimensions in the Cartesian communicator. This implies that it is erroneous to call MPI\_CART\_SHIFT with a comm that is associated with a zero-dimensional Cartesian topology.

**Example 7.4** The communicator, comm, has a two-dimensional, periodic, Cartesian topology associated with it. A two-dimensional array of REALs is stored one element per process, in variable A. One wishes to skew this array, by shifting column i (vertically, i.e., along the column) by i steps.

```
C find process rank
CALL MPI_COMM_RANK(comm, rank, ierr))
C find Cartesian coordinates
CALL MPI_CART_COORDS(comm, rank, maxdims, coords, ierr)
C compute shift source and destination
CALL MPI_CART_SHIFT(comm, 0, coords(2), source, dest, ierr)
C skew array
CALL MPI_SENDRECV_REPLACE(A, 1, MPI_REAL, dest, 0, source, 0, comm,
+ status, ierr)
```

The user specifies the coordinate direction and the size of the step (positive or negative). The function is local.

MPI\_CART\_SHIFT(comm, direction, disp, rank\_source, rank\_dest)

```
    IN
    comm
    communicator with Cartesian structure (handle)

    IN
    direction
    coordinate dimension of shift (integer)

    IN
    disp
    displacement (> 0: upwards shift, < 0: downwards shift) (integer)</td>

    OUT
    rank_source
    rank of source process (integer)

    OUT
    rank_dest
    rank of destination process (integer)
```

MPI\_CART\_SHIFT(COMM, DIRECTION, DISP, RANK\_SOURCE, RANK\_DEST, IERROR)
INTEGER COMM, DIRECTION, DISP, RANK\_SOURCE, RANK\_DEST, IERROR

The direction argument indicates the dimension of the shift, i.e., the coordinate which value is modified by the shift. The coordinates are numbered from 0 to ndims-1, when ndims is the number of dimensions.

Depending on the periodicity of the Cartesian group in the specified coordinate direction, MPI\_CART\_SHIFT provides the identifiers for a circular or an end-off shift. In the case of an end-off shift, the value MPI\_PROC\_NULL may be returned in rank\_source or rank\_dest, indicating that the source or the destination for the shift is out of range.

It is erroneous to call MPI\_CART\_SHIFT with a direction that is either negative or greater than or equal to the number of dimensions in the Cartesian communicator. This implies that it is erroneous to call MPI\_CART\_SHIFT with a comm that is associated with a zero-dimensional Cartesian topology.

**Example 7.4** The communicator, comm, has a two-dimensional, periodic, Cartesian topology associated with it. A two-dimensional array of REALs is stored one element per process, in variable A. One wishes to skew this array, by shifting column i (vertically, i.e., along the column) by i steps.

```
C find process rank
CALL MPI_COMM_RANK(comm, rank, ierr))
C find Cartesian coordinates
CALL MPI_CART_COORDS(comm, rank, maxdims, coords, ierr)
C compute shift source and destination
CALL MPI_CART_SHIFT(comm, 0, coords(2), source, dest, ierr)
C skew array
CALL MPI_SENDRECV_REPLACE(A, 1, MPI_REAL, dest, 0, source, 0, comm,
+ status. ierr)
```

communicator with Cartesian structure (handle)

10 11

12

13 14 15

16 17

18 19

20

21

22

23 24

25

29

30

32

33

34

35

41

43

44

47

Advice to users. In Fortran, the dimension indicated by DIRECTION = i has DIMS(i+1) nodes, where DIMS is the array that was used to create the grid. In C, the dimension indicated by direction = i is the dimension specified by dims[i]. (End of advice to users.)

## 7.5.6 Partitioning of Cartesian structures

# MPI\_CART\_SUB(comm, remain\_dims, newcomm)

IN	remain_dims	the i-th entry of remain_dims specifies whether the i-th dimension is kept in the subgrid (true) or is drop ped (false) (logical vector)
OUT	newcomm	communicator containing the subgrid that includes the calling process (handle)

int MPI\_Cart\_sub(MPI\_Comm comm, int \*remain\_dims, MPI\_Comm \*newcomm)

MPI\_CART\_SUB(COMM, REMAIN\_DIMS, NEWCOMM, IERROR)
INTEGER COMM, NEWCOMM, IERROR
LOGICAL REMAIN\_DIMS(\*)

MPI::Cartcomm MPI::Cartcomm::Sub(const bool remain\_dims[]) const

If a Cartesian topology has been created with MPI\_CART\_CREATE, the function MPI\_CART\_SUB can be used to partition the communicator group into subgroups that form lower-dimensional Cartesian subgrids, and to build for each subgroup a communicator with the associated subgrid Cartesian topology. If all entries in remain\_dims are false or comm is already associated with a zero-dimensional Cartesian topology then newcomm is associated with a zero-dimensional Cartesian topology. (This function is closely related to MPI\_COMM\_SPLIT.)

**Example 7.5** Assume that MPI\_CART\_CREATE(..., comm) has defined a  $(2 \times 3 \times 4)$  grid. Let remain\_dims = (true, false, true). Then a call to,

```
MPI_CART_SUB(comm, remain_dims, comm_new),
```

will create three communicators each with eight processes in a  $2 \times 4$  Cartesian topology. If remain\_dims = (false, false, true) then the call to MPI\_CART\_SUB(comm, remain\_dims, comm\_new) will create six non-overlapping communicators, each with four processes, in a one-dimensional Cartesian topology.

## 7.5.7 Low-Level Topology Functions

The two additional functions introduced in this section can be used to implement all other topology functions. In general they will not be called by the user directly, unless he or she is creating additional virtual topology capability other than that provided by MPI.

Advice to users. In Fortran, the dimension indicated by DIRECTION = i has DIMS(i+1) nodes, where DIMS is the array that was used to create the grid. In C, the dimension indicated by direction = i is the dimension specified by dims[i]. (End of advice to users.)

#### 7.5.6 Partitioning of Cartesian structures

7

11

12

15

22

24

47

## MPI\_CART\_SUB(comm, remain\_dims, newcomm)

IN	comm	communicator with Cartesian structure (handle)
IN	remain_dims	the i-th entry of remain_dims specifies whether the i-th dimension is kept in the subgrid (true) or is dropped (false) (logical vector)
OUT	newcomm	communicator containing the subgrid that includes the calling process (handle)

int MPI\_Cart\_sub(MPI\_Comm comm, int \*remain\_dims, MPI\_Comm \*newcomm)

```
MPI_CART_SUB(COMM, REMAIN_DIMS, NEWCOMM, IERROR)
INTEGER COMM, NEWCOMM, IERROR
```

LOGICAL REMAIN\_DIMS(\*)

MPI::Cartcomm MPI::Cartcomm::Sub(const bool remain\_dims[]) const

If a Cartesian topology has been created with MPI\_CART\_CREATE, the function MPI\_CART\_SUB can be used to partition the communicator group into subgroups that form lower-dimensional Cartesian subgrids, and to build for each subgroup a communicator with the associated subgrid Cartesian topology. If all entries in remain\_dims are false or comm is already associated with a zero-dimensional Cartesian topology then newcomm is associated with a zero-dimensional Cartesian topology. (This function is closely related to MPI\_COMM\_SPLIT.)

**Example 7.5** Assume that MPI\_CART\_CREATE(..., comm) has defined a  $(2 \times 3 \times 4)$  grid. Let remain\_dims = (true, false, true). Then a call to,

```
MPI_CART_SUB(comm, remain_dims, comm_new),
```

will create three communicators each with eight processes in a  $2 \times 4$  Cartesian topology. If remain\_dims = (false, false, true) then the call to MPI\_CART\_SUB(comm, remain\_dims, comm\_new) will create six non-overlapping communicators, each with four processes, in a one-dimensional Cartesian topology.

# 7.5.7 Low-Level Topology Functions

The two additional functions introduced in this section can be used to implement all other topology functions. In general they will not be called by the user directly, unless he or she is creating additional virtual topology capability other than that provided by MPI.

#### MPI\_CART\_MAP(comm, ndims, dims, periods, newrank)

IN	comm	input communicator (handle)
IN	ndims	number of dimensions of Cartesian structure (integer) $$
IN	dims	integer array of size ${\tt ndims}$ specifying the number of processes in each coordinate direction
IN	periods	logical array of size ndims specifying the periodicity specification in each coordinate direction
OUT	newrank	reordered rank of the calling process;  MPI_UNDEFINED if calling process does not belong to grid (integer)

255

20

21

35

40 41

MPI\_CART\_MAP(COMM, NDIMS, DIMS, PERIODS, NEWRANK, IERROR)
 INTEGER COMM, NDIMS, DIMS(\*), NEWRANK, IERROR
 LOGICAL PERIODS(\*)

MPI\_CART\_MAP computes an "optimal" placement for the calling process on the physical machine. A possible implementation of this function is to always return the rank of the calling process, that is, not to perform any reordering.

Advice to implementors. The function MPI\_CART\_CREATE(comm, ndims, dims, periods, reorder, comm\_cart), with reorder = true can be implemented by calling MPI\_CART\_MAP(comm, ndims, dims, periods, newrank), then calling MPI\_COMM\_SPLIT(comm, color, key, comm\_cart), with color = 0 if newrank \neq MPI\_UNDEFINED, color = MPI\_UNDEFINED otherwise, and key = newrank.

The function MPI\_CART\_SUB(comm, remain\_dims, comm\_new) can be implemented by a call to MPI\_COMM\_SPLIT(comm, color, key, comm\_new), using a single number encoding of the lost dimensions as color and a single number encoding of the preserved dimensions as key.

All other Cartesian topology functions can be implemented locally, using the topology information that is cached with the communicator. (End of advice to implementors.)

The corresponding new function for general graph structures is as follows.

MPI\_CART\_MAP(comm, ndims, dims, periods, newrank)

IN	comm	input communicator (handle)
IN	ndims	number of dimensions of Cartesian structure (integer) $$
IN	dims	integer array of size ${\tt ndims}$ specifying the number of processes in each coordinate direction
IN	periods	logical array of size ${\tt ndims}$ specifying the periodicity specification in each coordinate direction
OUT	newrank	reordered rank of the calling process; MPI_UNDEFINED if calling process does not belong to grid (integer)

MPI\_CART\_MAP(COMM, NDIMS, DIMS, PERIODS, NEWRANK, IERROR)
INTEGER COMM, NDIMS, DIMS(\*), NEWRANK, IERROR
LOGICAL PERIODS(\*)

MPI\_CART\_MAP computes an "optimal" placement for the calling process on the physical machine. A possible implementation of this function is to always return the rank of the calling process, that is, not to perform any reordering.

Advice to implementors. The function MPI\_CART\_CREATE(comm, ndims, dims, periods, reorder, comm\_cart), with reorder = true can be implemented by calling MPI\_CART\_MAP(comm, ndims, dims, periods, newrank), then calling MPI\_COMM\_SPLIT(comm, color, key, comm\_cart), with color = 0 if newrank \neq MPI\_UNDEFINED, color = MPI\_UNDEFINED otherwise, and key = newrank.

The function MPI\_CART\_SUB(comm, remain\_dims, comm\_new) can be implemented by a call to MPI\_COMM\_SPLIT(comm, color, key, comm\_new), using a single number encoding of the lost dimensions as color and a single number encoding of the preserved dimensions as key.

All other Cartesian topology functions can be implemented locally, using the topology information that is cached with the communicator. (End of advice to implementors.)

The corresponding new function for general graph structures is as follows.

19

20 21

22

23

24

25

26

27

28 29

32

33

34

35

36

39

41

42

43 44

47

```
MPI_GRAPH_MAP(comm, nnodes, index, edges, newrank)
       IN
                                            input communicator (handle)
                 comm
       IN
                 nnodes
                                            number of graph nodes (integer)
       IN
                 index
                                            integer array specifying the graph structure, see
                                            MPI GRAPH CREATE
       IN
                 edges
                                            integer array specifying the graph structure
       OUT
                 newrank
                                            reordered rank of the calling process;
                                            MPI UNDEFINED if the calling process does not be-
10
                                            long to graph (integer)
11
12
13
     int MPI_Graph_map(MPI_Comm comm, int nnodes, int *index, int *edges,
14
                    int *newrank)
15
     MPI_GRAPH_MAP(COMM, NNODES, INDEX, EDGES, NEWRANK, IERROR)
         INTEGER COMM, NNODES, INDEX(*), EDGES(*), NEWRANK, IERROR
17
```

int MPI::Graphcomm::Map(int nnodes, const int index[], const int edges[])

Advice to implementors. The function MPI\_GRAPH\_CREATE(comm, nnodes, index, edges, reorder, comm\_graph), with reorder = true can be implemented by calling MPI\_GRAPH\_MAP(comm, nnodes, index, edges, newrank), then calling MPI\_COMM\_SPLIT(comm, color, key, comm\_graph), with color = 0 if newrank  $\neq$  MPI\_UNDEFINED, color = MPI\_UNDEFINED otherwise, and key = newrank.

All other graph topology functions can be implemented locally, using the topology information that is cached with the communicator. (End of advice to implementors.)

# 7.6 An Application Example

const

**Example 7.6** The example in Figure 7.1 shows how the grid definition and inquiry functions can be used in an application program. A partial differential equation, for instance the Poisson equation, is to be solved on a rectangular domain. First, the processes organize themselves in a two-dimensional structure. Each process then inquires about the ranks of its neighbors in the four directions (up, down, right, left). The numerical problem is solved by an iterative method, the details of which are hidden in the subroutine relax.

In each relaxation step each process computes new values for the solution grid function at all points owned by the process. Then the values at inter-process boundaries have to be exchanged with neighboring processes. For example, the exchange subroutine might contain a call like MPI\_SEND(...,neigh\_rank(1),...) to send updated values to the left-hand neighbor (i-1,j).

MPI_GRAPI	n_iviAP(comm, nnodes, index,	edges, newrank)
IN	comm	input communicator (handle)
IN	nnodes	number of graph nodes (integer)
IN	index	integer array specifying the graph structure, see $MPI\_GRAPH\_CREATE$
IN	edges	integer array specifying the graph structure
OUT	newrank	reordered rank of the calling process; MPI_UNDEFINED if the calling process does not belong to graph (integer)
int MPI_Gr	<pre>raph_map(MPI_Comm comm, i     int *newrank)</pre>	nt nnodes, int *index, int *edges,
		EDGES, NEWRANK, IERROR) , EDGES(*), NEWRANK, IERROR
int MPI::G	raphcomm::Map(int nnodes	, const int index[], const int edges[])

MPI CPAPH MAD(comm prodos index odgos powrank)

Advice to implementors. The function MPI\_GRAPH\_CREATE(comm, nnodes, index, edges, reorder, comm\_graph), with reorder = true can be implemented by calling MPI\_GRAPH\_MAP(comm, nnodes, index, edges, newrank), then calling MPI\_COMM\_SPLIT(comm, color, key, comm\_graph), with color = 0 if newrank \neq MPI\_UNDEFINED, color = MPI\_UNDEFINED otherwise, and key = newrank.

All other graph topology functions can be implemented locally, using the topology information that is cached with the communicator. (End of advice to implementors.)

## 7.6 An Application Example

const

256

22

23

24

42

47

**Example 7.6** The example in Figure 7.1 shows how the grid definition and inquiry functions can be used in an application program. A partial differential equation, for instance the Poisson equation, is to be solved on a rectangular domain. First, the processes organize themselves in a two-dimensional structure. Each process then inquires about the ranks of its neighbors in the four directions (up, down, right, left). The numerical problem is solved by an iterative method, the details of which are hidden in the subroutine relax.

In each relaxation step each process computes new values for the solution grid function at all points owned by the process. Then the values at inter-process boundaries have to be exchanged with neighboring processes. For example, the exchange subroutine might contain a call like  $MPI_SEND(...,neigh_rank(1),...)$  to send updated values to the left-hand neighbor (i-1,j).

```
integer ndims, num_neigh
logical reorder
parameter (ndims=2, num_neigh=4, reorder=.true.)
integer comm. comm cart. dims(ndims). neigh def(ndims). ierr
integer neigh_rank(num_neigh), own_position(ndims), i, j
logical periods(ndims)
real*8 u(0:101,0:101), f(0:101,0:101)
data dims / ndims * 0 /
comm = MPI_COMM_WORLD
Set process grid size and periodicity
call MPI DIMS CREATE(comm, ndims, dims, ierr)
                                                                           13
periods(1) = .TRUE.
periods(2) = .TRUE.
Create a grid structure in WORLD group and inquire about own position
call MPI_CART_CREATE (comm, ndims, dims, periods, reorder, comm_cart,ierr)<sub>17</sub>
call MPI_CART_GET (comm_cart, ndims, dims, periods, own_position,ierr)
Look up the ranks for the neighbors. Own process coordinates are (i,j). 10
Neighbors are (i-1,j), (i+1,j), (i,j-1), (i,j+1)
i = own_position(1)
                                                                           21
j = own_position(2)
                                                                           22
neigh def(1) = i-1
neigh_def(2) = i
call MPI_CART_RANK (comm_cart, neigh_def, neigh_rank(1),ierr)
neigh_def(1) = i+1
neigh_def(2) = j
call MPI_CART_RANK (comm_cart, neigh_def, neigh_rank(2),ierr)
neigh_def(1) = i
neigh_def(2) = j-1
call MPI_CART_RANK (comm_cart, neigh_def, neigh_rank(3),ierr)
neigh_def(1) = i
neigh_def(2) = j+1
call MPI_CART_RANK (comm_cart, neigh_def, neigh_rank(4),ierr)
Initialize the grid functions and start the iteration
call init (u, f)
do 10 it=1.100
  call relax (u, f)
Exchange data with neighbor processes
  call exchange (u, comm_cart, neigh_rank, num_neigh)
                                                                            40
continue
                                                                            41
call output (u)
end
                                                                            43
                                                                            44
                                                                            45
                                                                            46
```

47

Figure 7.1: Set-up of process structure for two-dimensional parallel Poisson solver.

```
integer ndims, num_neigh
    logical reorder
    parameter (ndims=2, num_neigh=4, reorder=.true.)
    integer comm. comm cart. dims(ndims). neigh def(ndims). ierr
    integer neigh_rank(num_neigh), own_position(ndims), i, j
    logical periods(ndims)
    real*8 u(0:101,0:101), f(0:101,0:101)
    data dims / ndims * 0 /
    comm = MPI_COMM_WORLD
C Set process grid size and periodicity
    call MPI DIMS CREATE(comm. ndims. dims.ierr)
    periods(1) = .TRUE.
    periods(2) = .TRUE.
C Create a grid structure in WORLD group and inquire about own position
    call MPI_CART_CREATE (comm, ndims, dims, periods, reorder, comm_cart,ierr),
    call MPI_CART_GET (comm_cart, ndims, dims, periods, own_position,ierr)
    Look up the ranks for the neighbors. Own process coordinates are (i,j).
    Neighbors are (i-1,j), (i+1,j), (i,j-1), (i,j+1)
    i = own_position(1)
                                                                              21
    j = own_position(2)
                                                                              22
    neigh def(1) = i-1
                                                                              23
    neigh_def(2) = i
    call MPI_CART_RANK (comm_cart, neigh_def, neigh_rank(1),ierr)
    neigh_def(1) = i+1
    neigh_def(2) = j
    call MPI_CART_RANK (comm_cart, neigh_def, neigh_rank(2),ierr)
    neigh_def(1) = i
    neigh_def(2) = j-1
    call MPI_CART_RANK (comm_cart, neigh_def, neigh_rank(3),ierr)
    neigh_def(1) = i
    neigh_def(2) = j+1
    call MPI_CART_RANK (comm_cart, neigh_def, neigh_rank(4),ierr)
C Initialize the grid functions and start the iteration
    call init (u. f)
    do 10 it=1.100
      call relax (u, f)
C Exchange data with neighbor processes
      call exchange (u, comm_cart, neigh_rank, num_neigh)
10 continue
    call output (u)
    end
                                                                              44
```

Figure 7.1: Set-up of process structure for two-dimensional parallel Poisson solver.

# Chapter 8

# MPI Environmental Management

This chapter discusses routines for getting and, where appropriate, setting various parameters that relate to the MPI implementation and the execution environment (such as error handling). The procedures for entering and leaving the MPI execution environment are also described here.

# 8.1 Implementation Information

## 8.1.1 Version Inquiries

In order to cope with changes to the MPI Standard, there are both compile-time and runtime ways to determine which version of the standard is in use in the environment one is using.

The "version" will be represented by two separate integers, for the version and subversion: In C and C++.

```
#define MPI_VERSION 2
#define MPI_SUBVERSION 1
```

in Fortran.

```
INTEGER MPI_VERSION, MPI_SUBVERSION
PARAMETER (MPI_VERSION = 2)
PARAMETER (MPI_SUBVERSION = 1)
```

For runtime determination,

## MPI\_GET\_VERSION( version, subversion )

```
OUT version version number (integer)
OUT subversion subversion number (integer)
```

int MPI\_Get\_version(int \*version, int \*subversion)

MPI\_GET\_VERSION(VERSION, SUBVERSION, IERROR)
INTEGER VERSION, SUBVERSION, IERROR

void MPI::Get\_version(int& version, int& subversion)

# Chapter 8

# MPI Environmental Management

This chapter discusses routines for getting and, where appropriate, setting various parameters that relate to the MPI implementation and the execution environment (such as error handling). The procedures for entering and leaving the MPI execution environment are also described here.

# 8.1 Implementation Information

## 8.1.1 Version Inquiries

In order to cope with changes to the MPI Standard, there are both compile-time and runtime ways to determine which version of the standard is in use in the environment one is using.

The "version" will be represented by two separate integers, for the version and subversion: In C and C++,

```
#define MPI_VERSION 2
#define MPI_SUBVERSION 1
```

in Fortran,

44

```
INTEGER MPI_VERSION, MPI_SUBVERSION
PARAMETER (MPI_VERSION = 2)
PARAMETER (MPI_SUBVERSION = 1)
```

For runtime determination,

## MPI\_GET\_VERSION( version, subversion )

```
OUT version version number (integer)
OUT subversion subversion number (integer)
```

```
int MPI_Get_version(int *version, int *subversion)
```

```
MPI_GET_VERSION(VERSION, SUBVERSION, IERROR)
INTEGER VERSION, SUBVERSION, IERROR
```

void MPI::Get\_version(int& version, int& subversion)

14

15

17

20

22

23

24

25

27

28 29

30

34

39 40

41

42

43

44

45

46

47

11

15

17

22

23

24

25

42

44

45

46

MPI\_GET\_VERSION is one of the few functions that can be called before MPI\_INIT and after MPI\_FINALIZE. Valid (MPI\_VERSION, MPI\_SUBVERSION) pairs in this and previous versions of the MPI standard are (2,1), (2,0), and (1,2).

## 8.1.2 Environmental Inquiries

A set of attributes that describe the execution environment are attached to the communicator MPI\_COMM\_WORLD when MPI is initialized. The value of these attributes can be inquired by using the function MPI\_ATTR\_GET described in Chapter 6. It is erroneous to delete these attributes, free their keys, or change their values.

The list of predefined attribute keys include

MPI\_TAG\_UB Upper bound for tag value.

MPI\_HOST Host process rank, if such exists, MPI\_PROC\_NULL, otherwise.

MPI\_IO rank of a node that has regular I/O facilities (possibly myrank). Nodes in the same communicator may return different values for this parameter.

MPI\_WTIME\_IS\_GLOBAL Boolean variable that indicates whether clocks are synchronized.

Vendors may add implementation specific parameters (such as node number, real memory size, virtual memory size, etc.)

These predefined attributes do not change value between MPI initialization (MPI\_INIT and MPI completion (MPI\_FINALIZE), and cannot be updated or deleted by users.

Advice to users. Note that in the C binding, the value returned by these attributes is a pointer to an int containing the requested value. (End of advice to users.)

The required parameter values are discussed in more detail below:

# Tag Values

Tag values range from 0 to the value returned for MPl\_TAG\_UB inclusive. These values are guaranteed to be unchanging during the execution of an MPl program. In addition, the tag upper bound value must be at least 32767. An MPl implementation is free to make the value of MPl\_TAG\_UB larger than this; for example, the value  $2^{30}-1$  is also a legal value for MPl\_TAG\_UB.

The attribute MPI\_TAG\_UB has the same value on all processes of MPI\_COMM\_WORLD.

#### Host Rank

The value returned for MPI\_HOST gets the rank of the HOST process in the group associated with communicator MPI\_COMM\_WORLD, if there is such. MPI\_PROC\_NULL is returned if there is no host. MPI does not specify what it means for a process to be a HOST, nor does it requires that a HOST exists.

The attribute MPI\_HOST has the same value on all processes of MPI\_COMM\_WORLD.

MPI\_GET\_VERSION is one of the few functions that can be called before MPI\_INIT and after MPI\_FINALIZE. Valid (MPI\_VERSION, MPI\_SUBVERSION) pairs in this and previous versions of the MPI standard are (2.1), (2.0), and (1.2).

## 8.1.2 Environmental Inquiries

A set of attributes that describe the execution environment are attached to the communicator MPI\_COMM\_WORLD when MPI is initialized. The value of these attributes can be inquired by using the function MPI\_ATTR\_GET described in Chapter 6. It is erroneous to delete these attributes, free their keys, or change their values.

The list of predefined attribute keys include

MPI\_TAG\_UB Upper bound for tag value.

MPI\_HOST Host process rank, if such exists, MPI\_PROC\_NULL, otherwise.

MPI\_IO rank of a node that has regular I/O facilities (possibly myrank). Nodes in the same communicator may return different values for this parameter.

MPI\_WTIME\_IS\_GLOBAL Boolean variable that indicates whether clocks are synchronized.

Vendors may add implementation specific parameters (such as node number, real memory size, virtual memory size, etc.)

These predefined attributes do not change value between MPI initialization (MPI\_INIT and MPI completion (MPI\_FINALIZE), and cannot be updated or deleted by users.

Advice to users. Note that in the C binding, the value returned by these attributes is a pointer to an int containing the requested value. (End of advice to users.)

The required parameter values are discussed in more detail below:

#### Tag Values

Tag values range from 0 to the value returned for MPI\_TAG\_UB inclusive. These values are guaranteed to be unchanging during the execution of an MPI program. In addition, the tag upper bound value must be *at least* 32767. An MPI implementation is free to make the value of MPI\_TAG\_UB larger than this; for example, the value  $2^{30} - 1$  is also a legal value for MPI\_TAG\_UB.

The attribute MPI\_TAG\_UB has the same value on all processes of MPI\_COMM\_WORLD.

#### Host Rank

The value returned for MPI\_HOST gets the rank of the HOST process in the group associated with communicator MPI\_COMM\_WORLD, if there is such. MPI\_PROC\_NULL is returned if there is no host. MPI does not specify what it means for a process to be a HOST, nor does it requires that a HOST exists.

The attribute MPI\_HOST has the same value on all processes of MPI\_COMM\_WORLD.

#### IO Rank

The value returned for MPI\_IO is the rank of a processor that can provide language-standard I/O facilities. For Fortran, this means that all of the Fortran I/O operations are supported (e.g., OPEN, REWIND, WRITE). For C and C++, this means that all of the ISO C and C++, I/O operations are supported (e.g., fopen, fprintf, lseek).

261

12

15 16

If every process can provide language-standard I/O, then the value MPI\_ANY\_SOURCE will be returned. Otherwise, if the calling process can provide language-standard I/O, then its rank will be returned. Otherwise, if some process can provide language-standard I/O then the rank of one such process will be returned. The same value need not be returned by all processes. If no process can provide language-standard I/O, then the value MPI\_PROC\_NULL will be returned.

Advice to users. Note that input is not collective, and this attribute does not indicate which process can or does provide input. (End of advice to users.)

#### Clock Synchronization

The value returned for MPl\_WTIME\_IS\_GLOBAL is 1 if clocks at all processes in MPl\_COMM\_WORLD are synchronized, 0 otherwise. A collection of clocks is considered synchronized if explicit effort has been taken to synchronize them. The expectation is that the variation in time, as measured by calls to MPl\_WTIME, will be less then one half the round-trip time for an MPl message of length zero. If time is measured at a process just before a send and at another process just after a matching receive, the second time should be always higher than the first one.

The attribute MPI\_WTIME\_IS\_GLOBAL need not be present when the clocks are not synchronized (however, the attribute key MPI\_WTIME\_IS\_GLOBAL is always valid). This attribute may be associated with communicators other than MPI\_COMM\_WORLD.

The attribute  $MPI\_WTIME\_IS\_GLOBAL$  has the same value on all processes of  $MPI\_COMM\_WORLD$ .

## MPI\_GET\_PROCESSOR\_NAME( name, resultlen )

OUT	name	A unique specifier for the actual (as opposed to virtual) node.
OUT	resultlen	Length (in printable characters) of the result returned
		in name

int MPI\_Get\_processor\_name(char \*name, int \*resultlen)

```
MPI_GET_PROCESSOR_NAME( NAME, RESULTLEN, IERROR)
CHARACTER*(*) NAME
INTEGER RESULTLEN, IERROR
```

#### void MPI::Get\_processor\_name(char\* name, int& resultlen)

This routine returns the name of the processor on which it was called at the moment of the call. The name is a character string for maximum flexibility. From this value it must be possible to identify a specific piece of hardware; possible values include "processor 9 in rack 4 of mpp.cs.org" and "231" (where 231 is the actual processor number in the

IO Rank

The value returned for MPI\_IO is the rank of a processor that can provide language-standard I/O facilities. For Fortran, this means that all of the Fortran I/O operations are supported (e.g., OPEN, REWIND, WRITE). For C and C++, this means that all of the ISO C and C++, I/O operations are supported (e.g., fopen, fprintf, lseek).

If every process can provide language-standard I/O, then the value MPI\_ANY\_SOURCE will be returned. Otherwise, if the calling process can provide language-standard I/O, then its rank will be returned. Otherwise, if some process can provide language-standard I/O then the rank of one such process will be returned. The same value need not be returned by all processes. If no process can provide language-standard I/O, then the value MPI\_PROC\_NULL will be returned.

Advice to users. Note that input is not collective, and this attribute does not indicate which process can or does provide input. (End of advice to users.)

#### Clock Synchronization

OUT

name

The value returned for MPI\_WTIME\_IS\_GLOBAL is 1 if clocks at all processes in MPI\_COMM\_WORLD are synchronized, 0 otherwise. A collection of clocks is considered synchronized if explicit effort has been taken to synchronize them. The expectation is that the variation in time, as measured by calls to MPI\_WTIME, will be less then one half the round-trip time for an MPI message of length zero. If time is measured at a process just before a send and at another process just after a matching receive, the second time should be always higher than the first one.

The attribute MPI\_WTIME\_IS\_GLOBAL need not be present when the clocks are not synchronized (however, the attribute key MPI\_WTIME\_IS\_GLOBAL is always valid). This attribute may be associated with communicators other than MPI\_COMM\_WORLD.

The attribute MPI\_WTIME\_IS\_GLOBAL has the same value on all processes of MPI\_COMM\_WORLD.

#### MPI\_GET\_PROCESSOR\_NAME( name, resultlen )

00.		11 diffed specific for the detail (as opposed to the
		tual) node.
OUT	resultlen	Length (in printable characters) of the result returned
		in name

A unique specifier for the actual (as opposed to vir-

int MPI\_Get\_processor\_name(char \*name, int \*resultlen)

```
MPI_GET_PROCESSOR_NAME( NAME, RESULTLEN, IERROR)
CHARACTER*(*) NAME
INTEGER RESULTLEN, IERROR
```

#### void MPI::Get\_processor\_name(char\* name, int& resultlen)

This routine returns the name of the processor on which it was called at the moment of the call. The name is a character string for maximum flexibility. From this value it must be possible to identify a specific piece of hardware; possible values include "processor 9 in rack 4 of mpp.cs.org" and "231" (where 231 is the actual processor number in the

11

12

13

14

15

16

17

18

22

23

24

33

34

35

36

40

41

42

44 45

46

running homogeneous system). The argument name must represent storage that is at least MPI\_MAX\_PROCESSOR\_NAME characters long. MPI\_GET\_PROCESSOR\_NAME may write up to this many characters into name.

The number of characters actually written is returned in the output argument, resultlen. In C. a null character is additionally stored at name[resultlen]. The resultlen cannot be larger then MPI MAX PROCESSOR NAME-1. In Fortran, name is padded on the right with blank characters. The resultlen cannot be larger then MPI\_MAX\_PROCESSOR\_NAME.

Rationale. This function allows MPI implementations that do process migration to return the current processor. Note that nothing in MPI requires or defines process migration; this definition of MPI\_GET\_PROCESSOR\_NAME simply allows such an implementation. (End of rationale.)

Advice to users. The user must provide at least MPI MAX PROCESSOR NAME space to write the processor name — processor names can be this long. The user should examine the output argument, resultlen, to determine the actual length of the name. (End of advice to users.)

The constant MPI BSEND OVERHEAD provides an upper bound on the fixed overhead per message buffered by a call to MPI BSEND (see Section 3.6.1).

# 8.2 Memory Allocation

In some systems, message-passing and remote-memory-access (RMA) operations run faster when accessing specially allocated memory (e.g., memory that is shared by the other processes in the communicating group on an SMP). MPI provides a mechanism for allocating and freeing such special memory. The use of such memory for message-passing or RMA is not mandatory, and this memory can be used without restrictions as any other dynamically allocated memory. However, implementations may restrict the use of the MPI WIN LOCK and MPI\_WIN\_UNLOCK functions to windows allocated in such memory (see Section 11.4.3.)

```
MPI_ALLOC_MEM(size, info, baseptr)
 IN
            size
                                          size of memory segment in bytes (nonnegative integer)
 IN
            info
                                          info argument (handle)
 OUT
                                          pointer to beginning of memory segment allocated
            baseptr
```

int MPI\_Alloc\_mem(MPI\_Aint size, MPI\_Info info, void \*baseptr)

```
MPI_ALLOC_MEM(SIZE, INFO, BASEPTR, IERROR)
   INTEGER INFO, IERROR
   INTEGER(KIND=MPI ADDRESS KIND) SIZE, BASEPTR
```

```
void* MPI::Alloc_mem(MPI::Aint size, const MPI::Info& info)
```

The info argument can be used to provide directives that control the desired location of the allocated memory. Such a directive does not affect the semantics of the call. Valid info values are implementation-dependent; a null directive value of info = MPI\_INFO\_NULL is always valid.

running homogeneous system). The argument name must represent storage that is at least MPI\_MAX\_PROCESSOR\_NAME characters long. MPI\_GET\_PROCESSOR\_NAME may write up to this many characters into name.

The number of characters actually written is returned in the output argument, resultlen. In C. a null character is additionally stored at name[resultlen]. The resultlen cannot be larger then MPI MAX PROCESSOR NAME-1. In Fortran, name is padded on the right with blank characters. The resultlen cannot be larger then MPI\_MAX\_PROCESSOR\_NAME.

Rationale. This function allows MPI implementations that do process migration to return the current processor. Note that nothing in MPI requires or defines process migration: this definition of MPI GET PROCESSOR NAME simply allows such an implementation. (End of rationale.)

Advice to users. The user must provide at least MPI\_MAX\_PROCESSOR\_NAME space to write the processor name — processor names can be this long. The user should examine the output argument, resultlen, to determine the actual length of the name. (End of advice to users.)

The constant MPI BSEND OVERHEAD provides an upper bound on the fixed overhead per message buffered by a call to MPI BSEND (see Section 3.6.1).

# 8.2 Memory Allocation

262

11

12

15

17

22

34

41

42

In some systems, message-passing and remote-memory-access (RMA) operations run faster when accessing specially allocated memory (e.g., memory that is shared by the other processes in the communicating group on an SMP). MPI provides a mechanism for allocating and freeing such special memory. The use of such memory for message-passing or RMA is not mandatory, and this memory can be used without restrictions as any other dynamically allocated memory. However, implementations may restrict the use of the MPI WIN LOCK and MPI\_WIN\_UNLOCK functions to windows allocated in such memory (see Section 11.4.3.)

```
MPI_ALLOC_MEM(size, info, baseptr)
```

```
IN
           size
                                      size of memory segment in bytes (nonnegative integer)
 IN
           info
                                      info argument (handle)
 OUT
                                      pointer to beginning of memory segment allocated
           baseptr
int MPI_Alloc_mem(MPI_Aint size, MPI_Info info, void *baseptr)
MPI_ALLOC_MEM(SIZE, INFO, BASEPTR, IERROR)
    INTEGER INFO, IERROR
    INTEGER(KIND=MPI ADDRESS KIND) SIZE, BASEPTR
```

void\* MPI::Alloc\_mem(MPI::Aint size, const MPI::Info& info)

The info argument can be used to provide directives that control the desired location of the allocated memory. Such a directive does not affect the semantics of the call. Valid info values are implementation-dependent; a null directive value of info = MPI\_INFO\_NULL is always valid.

The function MPI ALLOC MEM may return an error code of class MPI ERR NO MEM to indicate it failed because memory is exhausted.

MPI\_FREE\_MEM(base)

hase

initial address of memory segment allocated by MPI\_ALLOC\_MEM (choice)

263

27

32

33

34

int MPI Free mem(void \*base)

MPI FREE MEM(BASE, IERROR)

<type> BASE(\*) INTEGER IERROR

void MPI::Free mem(void \*base)

The function MPI\_FREE\_MEM may return an error code of class MPI\_ERR\_BASE to indicate an invalid base argument.

Rationale. The C and C++ bindings of MPI ALLOC MEM and MPI FREE MEM are similar to the bindings for the malloc and free C library calls: a call to MPI\_Alloc\_mem(..., &base) should be paired with a call to MPI\_Free\_mem(base) (one less level of indirection). Both arguments are declared to be of same type void\* so as to facilitate type casting. The Fortran binding is consistent with the C and C++ bindings: the Fortran MPI ALLOC MEM call returns in baseptr the (integer valued) address of the allocated memory. The base argument of MPI\_FREE\_MEM is a choice argument, which passes (a reference to) the variable stored at that location. (End of rationale.)

Advice to implementors. If MPI\_ALLOC\_MEM allocates special memory, then a design similar to the design of C malloc and free functions has to be used, in order to find out the size of a memory segment, when the segment is freed. If no special memory is used, MPI\_ALLOC\_MEM simply invokes malloc, and MPI\_FREE\_MEM invokes free.

A call to MPI\_ALLOC\_MEM can be used in shared memory systems to allocate memory in a shared memory segment. (End of advice to implementors.)

**Example 8.1** Example of use of MPI\_ALLOC\_MEM, in Fortran with pointer support. We assume 4-byte REALs, and assume that pointers are address-sized.

```
REAL A
```

```
POINTER (P, A(100,100)) ! no memory is allocated
CALL MPI_ALLOC_MEM(4*100*100, MPI_INFO_NULL, P, IERR)
! memory is allocated
. . .
A(3,5) = 2.71;
CALL MPI_FREE_MEM(A, IERR) ! memory is freed
```

The function MPI ALLOC MEM may return an error code of class MPI ERR NO MEM to indicate it failed because memory is exhausted.

MPI\_FREE\_MEM(base)

IN hase initial address of memory segment allocated by MPI\_ALLOC\_MEM (choice)

int MPI Free mem(void \*base) MPI FREE MEM(BASE, IERROR)

<type> BASE(\*)

INTEGER IERROR

void MPI::Free mem(void \*base)

The function MPI\_FREE\_MEM may return an error code of class MPI\_ERR\_BASE to indicate an invalid base argument.

Rationale. The C and C++ bindings of MPI ALLOC MEM and MPI FREE MEM are similar to the bindings for the malloc and free C library calls: a call to MPI Alloc mem(.... &base) should be paired with a call to MPI Free mem(base) (one less level of indirection). Both arguments are declared to be of same type void\* so as to facilitate type casting. The Fortran binding is consistent with the C and C++ bindings: the Fortran MPI ALLOC MEM call returns in baseptr the (integer valued) address of the allocated memory. The base argument of MPI\_FREE\_MEM is a choice argument, which passes (a reference to) the variable stored at that location. (End of rationale.)

Advice to implementors. If MPI\_ALLOC\_MEM allocates special memory, then a design similar to the design of C malloc and free functions has to be used, in order to find out the size of a memory segment, when the segment is freed. If no special memory is used, MPI\_ALLOC\_MEM simply invokes malloc, and MPI\_FREE\_MEM invokes free.

A call to MPI\_ALLOC\_MEM can be used in shared memory systems to allocate memory in a shared memory segment. (End of advice to implementors.)

Example 8.1 Example of use of MPI\_ALLOC\_MEM, in Fortran with pointer support. We assume 4-byte REALs, and assume that pointers are address-sized.

```
REAL A
```

```
POINTER (P, A(100,100)) ! no memory is allocated
CALL MPI_ALLOC_MEM(4*100*100, MPI_INFO_NULL, P, IERR)
! memory is allocated
A(3,5) = 2.71;
CALL MPI_FREE_MEM(A, IERR) ! memory is freed
```

22

23

24

25

29

30

32

33

34

35

39

41

42

44

46

47

15 16

34

35

39

41

Since standard Fortran does not support (C-like) pointers, this code is not Fortran 77 or Fortran 90 code. Some compilers (in particular, at the time of writing, g77 and Fortran compilers for Intel) do not support this code.

```
Example 8.2 Same example, in C

float (* f)[100][100];

/* no memory is allocated */

MPI_Alloc_mem(sizeof(float)*100*100, MPI_INFO_NULL, &f);

/* memory allocated */

...

(*f)[5][3] = 2.71;

...

MPI_Free_mem(f);
```

# 8.3 Error Handling

An MPI implementation cannot or may choose not to handle some errors that occur during MPI calls. These can include errors that generate exceptions or traps, such as floating point errors or access violations. The set of errors that are handled by MPI is implementation-dependent. Each such error generates an MPI exception.

The above text takes precedence over any text on error handling within this document. Specifically, text that states that errors will be handled should be read as may be handled.

A user can associate error handlers to three types of objects: communicators, windows, and files. The specified error handling routine will be used for any MPI exception that occurs during a call to MPI for the respective object. MPI calls that are not related to any objects are considered to be attached to the communicator MPI\_COMM\_WORLD. The attachment of error handlers to objects is purely local: different processes may attach different error handlers to corresponding objects.

Several predefined error handlers are available in MPI:

MPI\_ERRORS\_ARE\_FATAL The handler, when called, causes the program to abort on all executing processes. This has the same effect as if MPI\_ABORT was called by the process that invoked the handler.

 $\mathsf{MPI\_ERRORS\_RETURN}$  The handler has no effect other than returning the error code to the user.

Implementations may provide additional predefined error handlers and programmers can code their own error handlers.

The error handler MPI\_ERRORS\_ARE\_FATAL is associated by default with MPI\_COMM\_WORLD after initialization. Thus, if the user chooses not to control error handling, every error that MPI handles is treated as fatal. Since (almost) all MPI calls return an error code, a user may choose to handle errors in its main code, by testing the return code of MPI calls and executing a suitable recovery code when the call was not successful. In this case, the error handler MPI\_ERRORS\_RETURN will be used. Usually it is more convenient and more efficient not to test for errors after each MPI call, and have such error handled by a non trivial MPI error handler.

Since standard Fortran does not support (C-like) pointers, this code is not Fortran 77 or Fortran 90 code. Some compilers (in particular, at the time of writing, g77 and Fortran compilers for Intel) do not support this code.

8.3 Error Handling

An MPI implementation cannot or may choose not to handle some errors that occur during MPI calls. These can include errors that generate exceptions or traps, such as floating point errors or access violations. The set of errors that are handled by MPI is implementation-dependent. Each such error generates an MPI exception.

The above text takes precedence over any text on error handling within this document. Specifically, text that states that errors will be handled should be read as may be handled.

A user can associate error handlers to three types of objects: communicators, windows, and files. The specified error handling routine will be used for any MPI exception that occurs during a call to MPI for the respective object. MPI calls that are not related to any objects are considered to be attached to the communicator MPI\_COMM\_WORLD. The attachment of error handlers to objects is purely local: different processes may attach different error handlers to corresponding objects.

Several predefined error handlers are available in MPI:

MPI\_ERRORS\_ARE\_FATAL The handler, when called, causes the program to abort on all executing processes. This has the same effect as if MPI\_ABORT was called by the process that invoked the handler.

MPI\_ERRORS\_RETURN The handler has no effect other than returning the error code to the

Implementations may provide additional predefined error handlers and programmers can code their own error handlers.

The error handler MPI\_ERRORS\_ARE\_FATAL is associated by default with MPI\_COMM\_WORLD after initialization. Thus, if the user chooses not to control error handling, every error that MPI handles is treated as fatal. Since (almost) all MPI calls return an error code, a user may choose to handle errors in its main code, by testing the return code of MPI calls and executing a suitable recovery code when the call was not successful. In this case, the error handler MPI\_ERRORS\_RETURN will be used. Usually it is more convenient and more efficient not to test for errors after each MPI call, and have such error handled by a non trivial MPI error handler.

8.3. ERROR HANDLING 265

After an error is detected, the state of MPI is undefined. That is, using a user-defined error handler, or MPI\_ERRORS\_RETURN, does *not* necessarily allow the user to continue to use MPI after an error is detected. The purpose of these error handlers is to allow a user to issue user-defined error messages and to take actions unrelated to MPI (such as flushing I/O buffers) before a program exits. An MPI implementation is free to allow MPI to continue after an error but is not required to do so.

Advice to implementors. A good quality implementation will, to the greatest possible extent, circumscribe the impact of an error, so that normal processing can continue after an error handler was invoked. The implementation documentation will provide information on the possible effect of each class of errors. (End of advice to implementors.)

An MPI error handler is an opaque object, which is accessed by a handle. MPI calls are provided to create new error handlers, to associate error handlers with objects, and to test which error handler is associated with an object. C and C++ have distinct typedefs for user defined error handling callback functions that accept communicator, file, and window arguments. In Fortran there are three user routines.

An error handler object is created by a call to MPI\_XXX\_CREATE\_ERRHANDLER(function, 19 errhandler), where XXX is, respectively, COMM, WIN, or FILE.

An error handler is attached to a communicator, window, or file by a call to MPI\_XXX\_SET\_ERRHANDLER. The error handler must be either a predefined error handler, or an error handler that was created by a call to MPI\_XXX\_CREATE\_ERRHANDLER, with matching XXX. The predefined error handlers MPI\_ERRORS\_RETURN and MPI\_ERRORS\_ARE\_FATAL can be attached to communicators, windows, and files. In C++, the predefined error handler MPI::ERRORS\_THROW\_EXCEPTIONS can also be attached to communicators, windows, and files.

The error handler currently associated with a communicator, window, or file can be retrieved by a call to MPI\_XXX\_GET\_ERRHANDLER.

The MPI function MPI\_ERRHANDLER\_FREE can be used to free an error handler that was created by a call to MPI\_XXX\_CREATE\_ERRHANDLER.

MPI\_{COMM,WIN,FILE}\_GET\_ERRHANDLER behave as if a new error handler object is created. That is, once the error handler is no longer needed, MPI\_ERRHANDLER\_FREE should be called with the error handler returned from MPI\_ERRHANDLER\_GET or MPI\_{COMM,WIN,FILE}\_GET\_ERRHANDLER to mark the error handler for deallocation. This provides behavior similar to that of MPI\_COMM\_GROUP and MPI\_GROUP\_FREE.

Advice to implementors. High-quality implementation should raise an error when an error handler that was created by a call to MPI\_XXX\_CREATE\_ERRHANDLER is attached to an object of the wrong type with a call to MPI\_YYY\_SET\_ERRHANDLER. To do so, it is necessary to maintain, with each error handler, information on the typedef of the associated user function. (End of advice to implementors.)

The syntax for these calls is given below.

#### 8.3.1 Error Handlers for Communicators

8.3. ERROR HANDLING 265

After an error is detected, the state of MPI is undefined. That is, using a user-defined error handler, or MPI\_ERRORS\_RETURN, does *not* necessarily allow the user to continue to use MPI after an error is detected. The purpose of these error handlers is to allow a user to issue user-defined error messages and to take actions unrelated to MPI (such as flushing I/O buffers) before a program exits. An MPI implementation is free to allow MPI to continue after an error but is not required to do so.

Advice to implementors. A good quality implementation will, to the greatest possible extent, circumscribe the impact of an error, so that normal processing can continue after an error handler was invoked. The implementation documentation will provide information on the possible effect of each class of errors. (End of advice to implementors.)

An MPI error handler is an opaque object, which is accessed by a handle. MPI calls are provided to create new error handlers, to associate error handlers with objects, and to test which error handler is associated with an object. C and C++ have distinct typedefs for user defined error handling callback functions that accept communicator, file, and window arguments. In Fortran there are three user routines.

An error handler object is created by a call to MPI\_XXX\_CREATE\_ERRHANDLER(function, 19 errhandler), where XXX is, respectively, COMM, WIN, or FILE.

An error handler is attached to a communicator, window, or file by a call to MPI\_XXX\_SET\_ERRHANDLER. The error handler must be either a predefined error handler, or an error handler that was created by a call to MPI\_XXX\_CREATE\_ERRHANDLER, with matching XXX. The predefined error handlers MPI\_ERRORS\_RETURN and MPI\_ERRORS\_ARE\_FATAL can be attached to communicators, windows, and files. In C++, the predefined error handler MPI::ERRORS\_THROW\_EXCEPTIONS can also be attached to communicators, windows, and files.

The error handler currently associated with a communicator, window, or file can be retrieved by a call to MPI\_XXX\_GET\_ERRHANDLER.

The MPI function MPI\_ERRHANDLER\_FREE can be used to free an error handler that was created by a call to MPI\_XXX\_CREATE\_ERRHANDLER.

MPI\_{COMM,WIN,FILE}\_GET\_ERRHANDLER behave as if a new error handler object is created. That is, once the error handler is no longer needed, MPI\_ERRHANDLER\_FREE should be called with the error handler returned from MPI\_ERRHANDLER\_GET or MPI\_{COMM,WIN,FILE}\_GET\_ERRHANDLER to mark the error handler for deallocation. This provides behavior similar to that of MPI\_COMM\_GROUP and MPI\_GROUP\_FREE.

Advice to implementors. High-quality implementation should raise an error when an error handler that was created by a call to MPI\_XXX\_CREATE\_ERRHANDLER is attached to an object of the wrong type with a call to MPI\_YYY\_SET\_ERRHANDLER. To do so, it is necessary to maintain, with each error handler, information on the typedef of the associated user function. (End of advice to implementors.)

The syntax for these calls is given below.

## 8.3.1 Error Handlers for Communicators

```
MPI COMM CREATE ERRHANDLER(function, errhandler)
       IN
                function
                                            user defined error handling procedure (function)
       OUT
                errhandler
                                            MPI error handler (handle)
     int MPI_Comm_create_errhandler(MPI_Comm_errhandler_fn *function,
                    MPI Errhandler *errhandler)
     MPI_COMM_CREATE_ERRHANDLER(FUNCTION, ERRHANDLER, IERROR)
         EXTERNAL FUNCTION
10
         INTEGER ERRHANDLER, IERROR
11
12
     static MPI::Errhandler
13
                    MPI::Comm::Create errhandler(MPI::Comm::Errhandler fn*
14
                    function)
15
         Creates an error handler that can be attached to communicators. This function is
     identical to MPI_ERRHANDLER_CREATE, whose use is deprecated.
         The user routine should be, in C, a function of type MPI_Comm_errhandler_fn, which is
     defined as
     typedef void MPI_Comm_errhandler_fn(MPI_Comm *, int *, ...);
20
21
         The first argument is the communicator in use. The second is the error code to be
22
     returned by the MPI routine that raised the error. If the routine would have returned
23
     MPI ERR IN STATUS, it is the error code returned in the status for the request that caused
24
     the error handler to be invoked. The remaining arguments are "stdargs" arguments whose
25
     number and meaning is implementation-dependent. An implementation should clearly doc-
     ument these arguments. Addresses are used so that the handler may be written in Fortran.
27
     This typedef replaces MPI_Handler_function, whose use is deprecated.
28
         In Fortran, the user routine should be of the form:
29
     SUBROUTINE COMM_ERRHANDLER_FN(COMM, ERROR_CODE, ...)
30
         INTEGER COMM, ERROR CODE
31
32
          Advice to users. Users are discouraged from using a Fortran
33
          {COMM|WIN|FILE} ERRHANDLER FN since the routine expects a variable number
34
          of arguments. Some Fortran systems may allow this but some may fail to give the
35
          correct result or compile/link this code. Thus, it will not, in general, be possible to
36
          create portable code with a Fortran {COMM|WIN|FILE}_ERRHANDLER_FN. (End of
37
          advice to users.)
39
         In C++, the user routine should be of the form:
     typedef void MPI::Comm::Errhandler_fn(MPI::Comm &, int *, ...);
41
42
          Rationale. The variable argument list is provided because it provides an ISO-
43
          standard hook for providing additional information to the error handler; without this
44
          hook, ISO C prohibits additional arguments. (End of rationale.)
45
46
47
          Advice to users. A newly created communicator inherits the error handler that
          is associated with the "parent" communicator. In particular, the user can specify
```

```
MPI COMM CREATE ERRHANDLER(function, errhandler)
                function
                                            user defined error handling procedure (function)
       OUT
                errhandler
                                            MPI error handler (handle)
     int MPI_Comm_create_errhandler(MPI_Comm_errhandler_fn *function,
                    MPI Errhandler *errhandler)
     MPI_COMM_CREATE_ERRHANDLER(FUNCTION, ERRHANDLER, IERROR)
         EXTERNAL FUNCTION
         INTEGER ERRHANDLER, IERROR
11
12
     static MPI::Errhandler
                    MPI::Comm::Create_errhandler(MPI::Comm::Errhandler_fn*
                    function)
15
         Creates an error handler that can be attached to communicators. This function is
     identical to MPI_ERRHANDLER_CREATE, whose use is deprecated.
         The user routine should be, in C, a function of type MPI_Comm_errhandler_fn, which is
     typedef void MPI Comm errhandler fn(MPI Comm *, int *, ...):
21
         The first argument is the communicator in use. The second is the error code to be
     returned by the MPI routine that raised the error. If the routine would have returned
     MPI ERR IN STATUS, it is the error code returned in the status for the request that caused
     the error handler to be invoked. The remaining arguments are "stdargs" arguments whose
     number and meaning is implementation-dependent. An implementation should clearly doc-
     ument these arguments. Addresses are used so that the handler may be written in Fortran.
     This typedef replaces MPI_Handler_function, whose use is deprecated.
         In Fortran, the user routine should be of the form:
     SUBROUTINE COMM_ERRHANDLER_FN(COMM, ERROR_CODE, ...)
         INTEGER COMM, ERROR CODE
          Advice to users. Users are discouraged from using a Fortran
          {COMM|WIN|FILE} ERRHANDLER FN since the routine expects a variable number
          of arguments. Some Fortran systems may allow this but some may fail to give the
          correct result or compile/link this code. Thus, it will not, in general, be possible to
          create portable code with a Fortran {COMM|WIN|FILE}_ERRHANDLER_FN. (End of
          advice to users.)
         In C++, the user routine should be of the form:
     typedef void MPI::Comm::Errhandler_fn(MPI::Comm &, int *, ...);
42
          Rationale. The variable argument list is provided because it provides an ISO-
          standard hook for providing additional information to the error handler; without this
          hook, ISO C prohibits additional arguments. (End of rationale.)
46
47
          Advice to users. A newly created communicator inherits the error handler that
          is associated with the "parent" communicator. In particular, the user can specify
```

8.3. ERROR HANDLING 267

a "global" error handler for all communicators by associating this handler with the communicator MPI\_COMM\_WORLD immediately after initialization. (*End of advice to users.*)

#### MPI\_COMM\_SET\_ERRHANDLER(comm, errhandler)

INOUT comm communicator (handle)

IN errhandler new error handler for communicator (handle)

int MPI\_Comm\_set\_errhandler(MPI\_Comm comm, MPI\_Errhandler errhandler)

MPI\_COMM\_SET\_ERRHANDLER(COMM, ERRHANDLER, IERROR)

INTEGER COMM, ERRHANDLER, IERROR

void MPI::Comm::Set errhandler(const MPI::Errhandler& errhandler)

Attaches a new error handler to a communicator. The error handler must be either a predefined error handler, or an error handler created by a call to MPI\_COMM\_CREATE\_ERRHANDLER. This call is identical to MPI\_ERRHANDLER\_SET, whose use is deprecated.

#### MPI\_COMM\_GET\_ERRHANDLER(comm, errhandler)

IN comm communicator (handle)

OUT errhandler error handler currently associated with communicator (handle)

int MPI\_Comm\_get\_errhandler(MPI\_Comm comm, MPI\_Errhandler \*errhandler)

MPI COMM GET ERRHANDLER(COMM, ERRHANDLER, IERROR)

INTEGER COMM, ERRHANDLER, IERROR

MPI::Errhandler MPI::Comm::Get\_errhandler() const

Retrieves the error handler currently associated with a communicator. This call is identical to MPI\_ERRHANDLER\_GET, whose use is deprecated.

Example: A library function may register at its entry point the current error handler for a communicator, set its own private error handler for this communicator, and restore before exiting the previous error handler.

#### 8.3.2 Error Handlers for Windows

#### MPI\_WIN\_CREATE\_ERRHANDLER(function, errhandler)

IN function user defined error handling procedure (function)

OUT errhandler MPI error handler (handle)

8.3. ERROR HANDLING 267

a "global" error handler for all communicators by associating this handler with the communicator MPI\_COMM\_WORLD immediately after initialization. (*End of advice to users.*)

#### MPI\_COMM\_SET\_ERRHANDLER(comm, errhandler)

INOUT comm communicator (handle)

IN errhandler new error handler for communicator (handle)

int MPI\_Comm\_set\_errhandler(MPI\_Comm comm, MPI\_Errhandler errhandler)

MPI\_COMM\_SET\_ERRHANDLER(COMM, ERRHANDLER, IERROR)

INTEGER COMM, ERRHANDLER, IERROR

void MPI::Comm::Set errhandler(const MPI::Errhandler& errhandler)

Attaches a new error handler to a communicator. The error handler must be either a predefined error handler, or an error handler created by a call to MPI\_COMM\_CREATE\_ERRHANDLER. This call is identical to MPI\_ERRHANDLER\_SET, whose use is deprecated.

21 22

#### MPI\_COMM\_GET\_ERRHANDLER(comm, errhandler)

IN comm communicator (handle)

OUT errhandler error handler currently associated with communicator

(handle)

int MPI\_Comm\_get\_errhandler(MPI\_Comm comm, MPI\_Errhandler \*errhandler)

MPI\_COMM\_GET\_ERRHANDLER(COMM, ERRHANDLER, IERROR)

INTEGER COMM, ERRHANDLER, IERROR

MPI::Errhandler MPI::Comm::Get\_errhandler() const

Retrieves the error handler currently associated with a communicator. This call is identical to MPI\_ERRHANDLER\_GET, whose use is deprecated.

Example: A library function may register at its entry point the current error handler for a communicator, set its own private error handler for this communicator, and restore before exiting the previous error handler.

#### 8.3.2 Error Handlers for Windows

#### MPI\_WIN\_CREATE\_ERRHANDLER(function, errhandler)

IN function user defined error handling procedure (function)

OUT errhandler MPI error handler (handle)

```
int MPI Win create errhandler(MPI Win errhandler fn *function.
                   MPI_Errhandler *errhandler)
     MPI_WIN_CREATE_ERRHANDLER(FUNCTION, ERRHANDLER, IERROR)
         EXTERNAL FUNCTION
         INTEGER ERRHANDLER, IERROR
     static MPI::Errhandler MPI::Win::Create errhandler(MPI::Win::Errhandler fn*
                   function)
         Creates an error handler that can be attached to a window object. The user routine
10
     should be, in C, a function of type MPI Win errhandler fn, which is defined as
     typedef void MPI_Win_errhandler_fn(MPI_Win *, int *, ...);
13
         The first argument is the window in use, the second is the error code to be returned.
14
         In Fortran, the user routine should be of the form:
15
     SUBROUTINE WIN_ERRHANDLER_FN(WIN, ERROR_CODE, ...)
16
         INTEGER WIN. ERROR CODE
17
         In C++, the user routine should be of the form:
18
     typedef void MPI::Win::Errhandler_fn(MPI::Win &, int *, ...);
20
21
     MPI_WIN_SET_ERRHANDLER(win, errhandler)
22
23
       INOUT
                                           window (handle)
               win
24
                errhandler
       IN
                                          new error handler for window (handle)
25
26
     int MPI Win set errhandler (MPI Win win, MPI Errhandler errhandler)
27
28
     MPI_WIN_SET_ERRHANDLER(WIN, ERRHANDLER, IERROR)
29
         INTEGER WIN, ERRHANDLER, IERROR
30
     void MPI::Win::Set errhandler(const MPI::Errhandler& errhandler)
32
         Attaches a new error handler to a window. The error handler must be either a pre-
     defined error handler, or an error handler created by a call to
     MPI WIN CREATE ERRHANDLER.
35
36
     MPI WIN GET ERRHANDLER(win, errhandler)
       IN
                win
                                           window (handle)
39
       OUT
                errhandler
                                           error handler currently associated with window (han-
40
41
42
     int MPI_Win_get_errhandler(MPI_Win win, MPI_Errhandler *errhandler)
44
     MPI_WIN_GET_ERRHANDLER(WIN, ERRHANDLER, IERROR)
         INTEGER WIN, ERRHANDLER, IERROR
46
47
     MPI::Errhandler MPI::Win::Get_errhandler() const
```

```
int MPI Win create errhandler(MPI Win errhandler fn *function.
                   MPI_Errhandler *errhandler)
     MPI WIN CREATE ERRHANDLER (FUNCTION, ERRHANDLER, IERROR)
         EXTERNAL FUNCTION
         INTEGER ERRHANDLER, IERROR
     static MPI::Errhandler MPI::Win::Create errhandler(MPI::Win::Errhandler fn*
                   function)
         Creates an error handler that can be attached to a window object. The user routine
     should be, in C, a function of type MPI Win errhandler fn, which is defined as
     typedef void MPI_Win_errhandler_fn(MPI_Win *, int *, ...);
        The first argument is the window in use, the second is the error code to be returned.
        In Fortran, the user routine should be of the form:
15
     SUBROUTINE WIN_ERRHANDLER_FN(WIN, ERROR_CODE, ...)
         INTEGER WIN. ERROR CODE
        In C++, the user routine should be of the form:
     typedef void MPI::Win::Errhandler_fn(MPI::Win &, int *, ...);
     MPI_WIN_SET_ERRHANDLER(win, errhandler)
22
23
      INOUT
               win
                                          window (handle)
      IN
                errhandler
                                          new error handler for window (handle)
     int MPI Win set errhandler (MPI Win win, MPI Errhandler errhandler)
     MPI_WIN_SET_ERRHANDLER(WIN, ERRHANDLER, IERROR)
         INTEGER WIN, ERRHANDLER, IERROR
     void MPI::Win::Set errhandler(const MPI::Errhandler& errhandler)
         Attaches a new error handler to a window. The error handler must be either a pre-
     defined error handler, or an error handler created by a call to
     MPI WIN CREATE ERRHANDLER.
     MPI WIN GET ERRHANDLER(win, errhandler)
      IN
                win
                                          window (handle)
      OUT
                errhandler
                                          error handler currently associated with window (han-
     int MPI_Win_get_errhandler(MPI_Win win, MPI_Errhandler *errhandler)
     MPI WIN GET ERRHANDLER(WIN, ERRHANDLER, IERROR)
         INTEGER WIN. ERRHANDLER, IERROR
     MPI::Errhandler MPI::Win::Get_errhandler() const
```

8.3. ERROR HANDLING 269

```
Retrieves the error handler currently associated with a window.
8.3.3 Error Handlers for Files
MPI_FILE_CREATE_ERRHANDLER(function, errhandler)
           function
                                      user defined error handling procedure (function)
  OUT
           errhandler
                                      MPI error handler (handle)
int MPI_File_create_errhandler(MPI_File_errhandler_fn *function,
               MPI Errhandler *errhandler)
MPI_FILE_CREATE_ERRHANDLER(FUNCTION, ERRHANDLER, IERROR)
    EXTERNAL FUNCTION
    INTEGER ERRHANDLER, IERROR
static MPI::Errhandler
               MPI::File::Create errhandler(MPI::File::Errhandler fn*
               function)
    Creates an error handler that can be attached to a file object. The user routine should
be, in C, a function of type MPI_File_errhandler_fn, which is defined as
                                                                                       22
typedef void MPI_File_errhandler_fn(MPI_File *, int *, ...);
                                                                                       23
    The first argument is the file in use, the second is the error code to be returned.
    In Fortran, the user routine should be of the form:
SUBROUTINE FILE_ERRHANDLER_FN(FILE, ERROR_CODE, ...)
    INTEGER FILE, ERROR_CODE
    In C++, the user routine should be of the form:
typedef void MPI::File::Errhandler_fn(MPI::File &, int *, ...);
MPI_FILE_SET_ERRHANDLER(file, errhandler)
  INOUT
          file
                                      file (handle)
           errhandler
                                      new error handler for file (handle)
int MPI_File_set_errhandler(MPI_File file, MPI_Errhandler errhandler)
MPI FILE SET ERRHANDLER(FILE, ERRHANDLER, IERROR)
                                                                                       40
    INTEGER FILE, ERRHANDLER, IERROR
                                                                                       41
void MPI::File::Set errhandler(const MPI::Errhandler& errhandler)
    Attaches a new error handler to a file. The error handler must be either a predefined
error handler, or an error handler created by a call to MPI_FILE_CREATE_ERRHANDLER.
```

47

8.3. ERROR HANDLING 269

```
Retrieves the error handler currently associated with a window.
8.3.3 Error Handlers for Files
MPI_FILE_CREATE_ERRHANDLER(function, errhandler)
                                      user defined error handling procedure (function)
 OUT
           errhandler
                                      MPI error handler (handle)
int MPI_File_create_errhandler(MPI_File_errhandler_fn *function,
              MPI Errhandler *errhandler)
MPI_FILE_CREATE_ERRHANDLER(FUNCTION, ERRHANDLER, IERROR)
    EXTERNAL FUNCTION
    INTEGER ERRHANDLER, IERROR
static MPI::Errhandler
              MPI::File::Create errhandler(MPI::File::Errhandler fn*
    Creates an error handler that can be attached to a file object. The user routine should
be, in C, a function of type MPI_File_errhandler_fn, which is defined as
typedef void MPI_File_errhandler_fn(MPI_File *, int *, ...);
    The first argument is the file in use, the second is the error code to be returned.
   In Fortran, the user routine should be of the form:
SUBROUTINE FILE_ERRHANDLER_FN(FILE, ERROR_CODE, ...)
    INTEGER FILE, ERROR_CODE
   In C++, the user routine should be of the form:
typedef void MPI::File::Errhandler_fn(MPI::File &, int *, ...);
MPI_FILE_SET_ERRHANDLER(file, errhandler)
 INOUT
          file
                                      file (handle)
           errhandler
                                      new error handler for file (handle)
 IN
int MPI_File_set_errhandler(MPI_File file, MPI_Errhandler errhandler)
MPI FILE SET ERRHANDLER(FILE, ERRHANDLER, IERROR)
    INTEGER FILE, ERRHANDLER, IERROR
void MPI::File::Set errhandler(const MPI::Errhandler& errhandler)
    Attaches a new error handler to a file. The error handler must be either a predefined
error handler, or an error handler created by a call to MPI_FILE_CREATE_ERRHANDLER.
```

```
270
```

MPI FILE GET ERRHANDLER(file, errhandler)

```
MPI_FILE_GET_ERRHANDLER(file, errhandler)
       IN
                 file
                                             file (handle)
                 errhandler
       OUT
                                             error handler currently associated with file (handle)
     int MPI_File_get_errhandler(MPI_File file, MPI_Errhandler *errhandler)
     MPI FILE GET ERRHANDLER(FILE, ERRHANDLER, IERROR)
         INTEGER FILE, ERRHANDLER, IERROR
10
     MPI::Errhandler MPI::File::Get errhandler() const
11
         Retrieves the error handler currently associated with a file.
12
13
     8.3.4 Freeing Errorhandlers and Retrieving Error Strings
15
16
17
     MPI_ERRHANDLER_FREE( errhandler )
18
       INOUT errhandler
                                            MPI error handler (handle)
     int MPI_Errhandler_free(MPI_Errhandler *errhandler)
22
     MPI ERRHANDLER FREE (ERRHANDLER, IERROR)
         INTEGER ERRHANDLER, IERROR
23
24
     void MPI::Errhandler::Free()
25
26
         Marks the error handler associated with errhandler for deallocation and sets errhandler
27
     to MPI_ERRHANDLER_NULL. The error handler will be deallocated after all the objects
     associated with it (communicator, window, or file) have been deallocated.
29
30
     MPI_ERROR_STRING( errorcode, string, resultlen )
32
       IN
                 errorcode
                                             Error code returned by an MPI routine
33
       OUT
                 string
                                             Text that corresponds to the errorcode
34
       OUT
                 resultlen
35
                                            Length (in printable characters) of the result returned
                                            in string
36
37
     int MPI_Error_string(int errorcode, char *string, int *resultlen)
39
     MPI_ERROR_STRING(ERRORCODE, STRING, RESULTLEN, IERROR)
40
         INTEGER ERRORCODE, RESULTLEN, IERROR
41
         CHARACTER*(*) STRING
42
43
     void MPI::Get_error_string(int errorcode, char* name, int& resultlen)
44
         Returns the error string associated with an error code or class. The argument string
     must represent storage that is at least MPI_MAX_ERROR_STRING characters long.
         The number of characters actually written is returned in the output argument, resultlen.
47
```

```
IN
                 file
                                            file (handle)
       OUT
                 errhandler
                                            error handler currently associated with file (handle)
     int MPI_File_get_errhandler(MPI_File file, MPI_Errhandler *errhandler)
     MPI FILE GET ERRHANDLER(FILE, ERRHANDLER, IERROR)
         INTEGER FILE, ERRHANDLER, IERROR
     MPI::Errhandler MPI::File::Get errhandler() const
         Retrieves the error handler currently associated with a file.
12
     8.3.4 Freeing Errorhandlers and Retrieving Error Strings
16
     MPI_ERRHANDLER_FREE( errhandler )
                errhandler
                                            MPI error handler (handle)
     int MPI_Errhandler_free(MPI_Errhandler *errhandler)
22
     MPI ERRHANDLER FREE (ERRHANDLER, IERROR)
23
         INTEGER ERRHANDLER, IERROR
     void MPI::Errhandler::Free()
         Marks the error handler associated with errhandler for deallocation and sets errhandler
     to MPI_ERRHANDLER_NULL. The error handler will be deallocated after all the objects
     associated with it (communicator, window, or file) have been deallocated.
     MPI_ERROR_STRING( errorcode, string, resultlen )
       IN
                errorcode
                                            Error code returned by an MPI routine
33
       OUT
                string
                                            Text that corresponds to the errorcode
       OUT
                 resultlen
35
                                            Length (in printable characters) of the result returned
                                            in string
     int MPI_Error_string(int errorcode, char *string, int *resultlen)
     MPI_ERROR_STRING(ERRORCODE, STRING, RESULTLEN, IERROR)
         INTEGER ERRORCODE, RESULTLEN, IERROR
41
         CHARACTER*(*) STRING
     void MPI::Get_error_string(int errorcode, char* name, int& resultlen)
44
         Returns the error string associated with an error code or class. The argument string
     must represent storage that is at least MPI_MAX_ERROR_STRING characters long.
```

The number of characters actually written is returned in the output argument, resultlen.

Rationale. The form of this function was chosen to make the Fortran and C bindings similar. A version that returns a pointer to a string has two difficulties. First, the return string must be statically allocated and different for each error message (allowing the pointers returned by successive calls to MPI\_ERROR\_STRING to point to the correct message). Second, in Fortran, a function declared as returning CHARACTER\*(\*) can not be referenced in, for example, a PRINT statement. (End of rationale.)

271

#### 8.4 Frror Codes and Classes

The error codes returned by MPI are left entirely to the implementation (with the exception of MPI\_SUCCESS). This is done to allow an implementation to provide as much information as possible in the error code (for use with MPI\_ERROR\_STRING).

To make it possible for an application to interpret an error code, the routine MPI\_ERROR\_CLASS converts any error code into one of a small set of standard error codes, called *error classes*. Valid error classes are shown in Table 8.1 and Table 8.2.

The error classes are a subset of the error codes: an MPI function may return an error class number; and the function MPI\_ERROR\_STRING can be used to compute the error string associated with an error class. An MPI error class is a valid MPI error code. Specifically, the values defined for MPI error classes are valid MPI error codes.

The error codes satisfy,

```
0 = MPI SUCCESS < MPI ERR ... < MPI ERR LASTCODE.
```

Rationale. The difference between MPI\_ERR\_UNKNOWN and MPI\_ERR\_OTHER is that MPI\_ERROR\_STRING can return useful information about MPI\_ERR\_OTHER.

Note that MPI\_SUCCESS = 0 is necessary to be consistent with C practice; the separation of error classes and error codes allows us to define the error classes this way. Having a known LASTCODE is often a nice sanity check as well. (*End of rationale*.)

```
MPI_ERROR_CLASS( errorcode, errorclass )
```

IN errorcode Error code returned by an MPI routine
OUT errorclass Error class associated with errorcode

int MPI Error class(int errorcode. int \*errorclass)

MPI\_ERROR\_CLASS(ERRORCODE, ERRORCLASS, IERROR)
INTEGER ERRORCODE, ERRORCLASS, IERROR

int MPI::Get\_error\_class(int errorcode)

The function MPI\_ERROR\_CLASS maps each standard error code (error class) onto itself.

Rationale. The form of this function was chosen to make the Fortran and C bindings similar. A version that returns a pointer to a string has two difficulties. First, the return string must be statically allocated and different for each error message (allowing the pointers returned by successive calls to MPI\_ERROR\_STRING to point to the correct message). Second, in Fortran, a function declared as returning CHARACTER\*(\*) can not be referenced in, for example, a PRINT statement. (End of rationale.)

#### 8.4 Frror Codes and Classes

The error codes returned by MPI are left entirely to the implementation (with the exception of MPI\_SUCCESS). This is done to allow an implementation to provide as much information as possible in the error code (for use with MPI\_ERROR\_STRING).

To make it possible for an application to interpret an error code, the routine MPI\_ERROR\_CLASS converts any error code into one of a small set of standard error codes, called *error classes*. Valid error classes are shown in Table 8.1 and Table 8.2.

The error classes are a subset of the error codes: an MPI function may return an error class number; and the function MPI\_ERROR\_STRING can be used to compute the error string associated with an error class. An MPI error class is a valid MPI error code. Specifically, the values defined for MPI error classes are valid MPI error codes.

The error codes satisfy,

```
0 = MPI\_SUCCESS < MPI\_ERR\_... < MPI\_ERR\_LASTCODE.
```

Rationale. The difference between MPI\_ERR\_UNKNOWN and MPI\_ERR\_OTHER is that MPI\_ERROR\_STRING can return useful information about MPI\_ERR\_OTHER.

Note that MPI\_SUCCESS = 0 is necessary to be consistent with C practice; the separation of error classes and error codes allows us to define the error classes this way. Having a known LASTCODE is often a nice sanity check as well. (*End of rationale*.)

MPI\_ERROR\_CLASS( errorcode, errorclass )

IN errorcode Error code returned by an MPI routine
OUT errorclass Error class associated with errorcode

int MPI Error class(int errorcode, int \*errorclass)

MPI\_ERROR\_CLASS(ERRORCODE, ERRORCLASS, IERROR)
INTEGER ERRORCODE, ERRORCLASS, IERROR

int MPI::Get\_error\_class(int errorcode)

The function  $\mathsf{MPI\_ERROR\_CLASS}$  maps each standard error code (error class) onto itself.

2			2		
3	MPI_SUCCESS	No error	3	MPI_SUCCESS	No error
4	MPI_ERR_BUFFER	Invalid buffer pointer	4	MPI_ERR_BUFFER	Invalid buffer pointer
5	MPI_ERR_COUNT	Invalid count argument	5	MPI_ERR_COUNT	Invalid count argument
6	MPI_ERR_TYPE	Invalid datatype argument	6	MPI_ERR_TYPE	Invalid datatype argument
7	MPI_ERR_TAG	Invalid tag argument	7	MPI_ERR_TAG	Invalid tag argument
8	MPI_ERR_COMM	Invalid communicator	8	MPI_ERR_COMM	Invalid communicator
9	MPI_ERR_RANK	Invalid rank	9	MPI_ERR_RANK	Invalid rank
0	MPI_ERR_REQUEST	Invalid request (handle)	10	MPI_ERR_REQUEST	Invalid request (handle)
1	MPI_ERR_ROOT	Invalid root	11	MPI_ERR_ROOT	Invalid root
2	MPI_ERR_GROUP	Invalid group	12	MPI_ERR_GROUP	Invalid group
3	MPI_ERR_OP	Invalid operation	13	MPI_ERR_OP	Invalid operation
	MPI_ERR_TOPOLOGY	Invalid topology	14	MPI_ERR_TOPOLOGY	Invalid topology
·4	MPI_ERR_DIMS	Invalid dimension argument	15	MPI_ERR_DIMS	Invalid dimension argument
	MPI_ERR_ARG	Invalid argument of some other kind	16	MPI_ERR_ARG	Invalid argument of some other kind
.6	MPI_ERR_UNKNOWN	Unknown error	17	MPI_ERR_UNKNOWN	Unknown error
.7	MPI_ERR_TRUNCATE	Message truncated on receive		MPI_ERR_TRUNCATE	Message truncated on receive
.8	MPI_ERR_OTHER	Known error not in this list	18	MPI_ERR_OTHER	Known error not in this list
.9	MPI_ERR_INTERN	Internal MPI (implementation) error	19	MPI_ERR_INTERN	Internal MPI (implementation) error
80	MPI_ERR_IN_STATUS	Error code is in status	20	MPI_ERR_IN_STATUS	Error code is in status
21	MPI_ERR_PENDING	Pending request	21	MPI_ERR_PENDING	Pending request
22	MPI_ERR_KEYVAL	Invalid keyval has been passed	22	MPI_ERR_KEYVAL	Invalid keyval has been passed
23	MPI_ERR_NO_MEM	MPI_ALLOC_MEM failed because memory	23	MPI_ERR_NO_MEM	MPI_ALLOC_MEM failed because memory
24	WI I_EKK_IVO_WEW	is exhausted	24	WI I_EKK_INO_INIEWI	is exhausted
25	MPI_ERR_BASE	Invalid base passed to MPI_FREE_MEM	25	MPI_ERR_BASE	Invalid base passed to MPI_FREE_MEM
26	MPI_ERR_INFO_KEY	Key longer than MPI_MAX_INFO_KEY	26	MPI_ERR_INFO_KEY	Key longer than MPI_MAX_INFO_KEY
27	MPI_ERR_INFO_VALUE	Value longer than MPI_MAX_INFO_VAL	27	MPI_ERR_INFO_VALUE	Value longer than MPI_MAX_INFO_VAL
28	MPI_ERR_INFO_NOKEY	Invalid key passed to MPI_INFO_DELETE	28	MPI_ERR_INFO_NOKEY	Invalid key passed to MPI_INFO_DELETE
29	MPI_ERR_SPAWN	Error in spawning processes	29	MPI_ERR_SPAWN	Error in spawning processes
30	MPI_ERR_PORT	Invalid port name passed to	30	MPI_ERR_PORT	Invalid port name passed to
31	MPI_ERR_PORT	MPI_COMM_CONNECT	31	MPI_ERR_PORT	MPI_COMM_CONNECT
12	MDL EDD CEDVICE		32	MDL EDD CEDVICE	
13	MPI_ERR_SERVICE	Invalid service name passed to	33	MPI_ERR_SERVICE	Invalid service name passed to
34	MOLEDO NAME	MPI_UNPUBLISH_NAME	34	MADI EDD MAME	MPI_UNPUBLISH_NAME
55	MPI_ERR_NAME	Invalid service name passed to	35	MPI_ERR_NAME	Invalid service name passed to
36	MOLEDO WIN	MPI_LOOKUP_NAME	36	MADI EDD MAIN	MPI_LOOKUP_NAME
37	MPI_ERR_WIN	Invalid win argument	37	MPI_ERR_WIN	Invalid win argument
18	MPI_ERR_SIZE	Invalid size argument	38	MPI_ERR_SIZE	Invalid size argument
19	MPI_ERR_DISP	Invalid disp argument	39	MPI_ERR_DISP	Invalid disp argument
10	MPI_ERR_INFO	Invalid info argument	40	MPI_ERR_INFO	Invalid info argument
11	MPI_ERR_LOCKTYPE	Invalid locktype argument	41	MPI_ERR_LOCKTYPE	Invalid locktype argument
12	MPI_ERR_ASSERT	Invalid assert argument	42	MPI_ERR_ASSERT	Invalid assert argument
13	MPI_ERR_RMA_CONFLICT	Conflicting accesses to window	43	MPI_ERR_RMA_CONFLICT	Conflicting accesses to window
14	MPI_ERR_RMA_SYNC	Wrong synchronization of RMA calls	44	MPI_ERR_RMA_SYNC	Wrong synchronization of RMA calls
15			45		
16	Table 8	1: Error classes (Part 1)	46	Tabla &	1: Error classes (Part 1)
17	Table 6.	1. DITOL CHOOCO (1 all 1)	47	Table 6.	1. Entor classes (1 art 1)

MPI_ERR_FILE	Invalid file handle	1
MPI_ERR_NOT_SAME	Collective argument not identical on all	2
	processes, or collective routines called in	3
	a different order by different processes	4
MPI_ERR_AMODE	Error related to the amode passed to	5
	MPI_FILE_OPEN	6
MPI_ERR_UNSUPPORTED_DATAREP	Unsupported datarep passed to	7
	MPI_FILE_SET_VIEW	8
MPI_ERR_UNSUPPORTED_OPERATION	Unsupported operation, such as seeking on	9
	a file which supports sequential access only	10
MPI_ERR_NO_SUCH_FILE	File does not exist	11
MPI_ERR_FILE_EXISTS	File exists	12
MPI_ERR_BAD_FILE	Invalid file name (e.g., path name too long)	13
MPI_ERR_ACCESS	Permission denied	14
MPI_ERR_NO_SPACE	Not enough space	15
MPI_ERR_QUOTA	Quota exceeded	16
MPI_ERR_READ_ONLY	Read-only file or file system	17
MPI_ERR_FILE_IN_USE	File operation could not be completed, as	18
	the file is currently open by some process	19
MPI_ERR_DUP_DATAREP	Conversion functions could not be regis-	20
	tered because a data representation identi-	21
	fier that was already defined was passed to	22
	MPI_REGISTER_DATAREP	23
MPI_ERR_CONVERSION	An error occurred in a user supplied data	24
	conversion function.	25
MPI_ERR_IO	Other I/O error	26
MPI_ERR_LASTCODE	Last error code	27
		28
Table 99. E	or classes (Part 2)	29

Table 8.2: Error classes (Part 2)

#### 8.5 Error Classes, Error Codes, and Error Handlers

Users may want to write a layered library on top of an existing MPI implementation, and this library may have its own set of error codes and classes. An example of such a library is an I/O library based on MPI, see Chapter 13 on page 373. For this purpose, functions are needed to:

- 1. add a new error class to the ones an MPI implementation already knows.
- 2. associate error codes with this error class, so that MPI\_ERROR\_CLASS works.
- 3. associate strings with these error codes, so that MPI\_ERROR\_STRING works.
- 4. invoke the error handler associated with a communicator, window, or object.

Several functions are provided to do this. They are all local. No functions are provided to free error classes: it is not expected that an application will generate them in significant numbers.

MPI_ERR_FILE	Invalid file handle
MPI_ERR_NOT_SAME	Collective argument not identical on all
	processes, or collective routines called in
	a different order by different processes
MPI_ERR_AMODE	Error related to the amode passed to
	MPI_FILE_OPEN
MPI_ERR_UNSUPPORTED_DATAREP	Unsupported datarep passed to
	MPI_FILE_SET_VIEW
MPI_ERR_UNSUPPORTED_OPERATION	Unsupported operation, such as seeking on
	a file which supports sequential access only
MPI_ERR_NO_SUCH_FILE	File does not exist
MPI_ERR_FILE_EXISTS	File exists
MPI_ERR_BAD_FILE	Invalid file name (e.g., path name too long)
MPI_ERR_ACCESS	Permission denied
MPI_ERR_NO_SPACE	Not enough space
MPI_ERR_QUOTA	Quota exceeded
MPI_ERR_READ_ONLY	Read-only file or file system
MPI_ERR_FILE_IN_USE	File operation could not be completed, as
	the file is currently open by some process
MPI_ERR_DUP_DATAREP	Conversion functions could not be regis-
	tered because a data representation identi-
	fier that was already defined was passed to
	MPI_REGISTER_DATAREP
MPI_ERR_CONVERSION	An error occurred in a user supplied data
	conversion function.
MPI_ERR_IO	Other I/O error
MPI_ERR_LASTCODE	Last error code

Table 8.2: Error classes (Part 2)

#### 8.5 Error Classes, Error Codes, and Error Handlers

Users may want to write a layered library on top of an existing MPI implementation, and this library may have its own set of error codes and classes. An example of such a library is an I/O library based on MPI, see Chapter 13 on page 373. For this purpose, functions are needed to:

- 1. add a new error class to the ones an MPI implementation already knows.
- 2. associate error codes with this error class, so that MPI\_ERROR\_CLASS works.
- 3. associate strings with these error codes, so that MPI\_ERROR\_STRING works.
- 4. invoke the error handler associated with a communicator, window, or object.

Several functions are provided to do this. They are all local. No functions are provided to free error classes: it is not expected that an application will generate them in significant numbers.

11 12

13

14 15

16

17

18

19

20

21

22

23

24

25

26

27

28

29 30

34

35

37

39

40

41

42

44

46

47

```
MPI_ADD_ERROR_CLASS(errorclass)
  OUT
           errorclass
                                     value for the new error class (integer)
int MPI_Add_error_class(int *errorclass)
MPI ADD ERROR CLASS(ERRORCLASS, IERROR)
    INTEGER ERRORCLASS, IERROR
int MPI::Add error class()
```

Creates a new error class and returns the value for it.

Rationale. To avoid conflicts with existing error codes and classes, the value is set by the implementation and not by the user. (End of rationale.)

Advice to implementors. A high-quality implementation will return the value for a new errorclass in the same deterministic way on all processes. (End of advice to implementors.)

Advice to users. Since a call to MPI\_ADD\_ERROR\_CLASS is local, the same errorclass may not be returned on all processes that make this call. Thus, it is not safe to assume that registering a new error on a set of processes at the same time will yield the same errorclass on all of the processes. However, if an implementation returns the new errorclass in a deterministic way, and they are always generated in the same order on the same set of processes (for example, all processes), then the value will be the same. However, even if a deterministic algorithm is used, the value can vary across processes. This can happen, for example, if different but overlapping groups of processes make a series of calls. As a result of these issues, getting the "same" error on multiple processes may not cause the same value of error code to be generated. (End of advice to users.)

The value of MPI\_ERR\_LASTCODE is a constant value and is not affected by new userdefined error codes and classes. Instead, a predefined attribute key MPI LASTUSEDCODE is associated with MPI COMM WORLD. The attribute value corresponding to this key is the current maximum error class including the user-defined ones. This is a local value and may be different on different processes. The value returned by this key is always greater than or equal to MPI ERR LASTCODE.

Advice to users. The value returned by the key MPI\_LASTUSEDCODE will not change unless the user calls a function to explicitly add an error class/code. In a multithreaded environment, the user must take extra care in assuming this value has not changed. Note that error codes and error classes are not necessarily dense. A user may not assume that each error class below MPI\_LASTUSEDCODE is valid. (End of advice to users.)

```
MPI_ADD_ERROR_CLASS(errorclass)
 OUT
          errorclass
                                     value for the new error class (integer)
int MPI_Add_error_class(int *errorclass)
MPI ADD ERROR CLASS(ERRORCLASS, IERROR)
   INTEGER ERRORCLASS, IERROR
int MPI::Add error class()
```

Creates a new error class and returns the value for it.

274

12

13

15

16

17

22

23

24

41

44

46

47

Rationale. To avoid conflicts with existing error codes and classes, the value is set by the implementation and not by the user. (End of rationale.)

Advice to implementors. A high-quality implementation will return the value for a new errorclass in the same deterministic way on all processes. (End of advice to implementors.)

Advice to users. Since a call to MPI\_ADD\_ERROR\_CLASS is local, the same errorclass may not be returned on all processes that make this call. Thus, it is not safe to assume that registering a new error on a set of processes at the same time will yield the same errorclass on all of the processes. However, if an implementation returns the new errorclass in a deterministic way, and they are always generated in the same order on the same set of processes (for example, all processes), then the value will be the same. However, even if a deterministic algorithm is used, the value can vary across processes. This can happen, for example, if different but overlapping groups of processes make a series of calls. As a result of these issues, getting the "same" error on multiple processes may not cause the same value of error code to be generated. (End of advice to users.)

The value of MPI\_ERR\_LASTCODE is a constant value and is not affected by new userdefined error codes and classes. Instead, a predefined attribute key MPI LASTUSEDCODE is associated with MPI COMM WORLD. The attribute value corresponding to this key is the current maximum error class including the user-defined ones. This is a local value and may be different on different processes. The value returned by this key is always greater than or equal to MPI ERR LASTCODE.

Advice to users. The value returned by the key MPI\_LASTUSEDCODE will not change unless the user calls a function to explicitly add an error class/code. In a multithreaded environment, the user must take extra care in assuming this value has not changed. Note that error codes and error classes are not necessarily dense. A user may not assume that each error class below MPI\_LASTUSEDCODE is valid. (End of advice to users.)

#### MPI\_ADD\_ERROR\_CODE(errorclass, errorcode)

l error class (integer)

 ${\sf OUT} \qquad \qquad {\sf new \ error \ code \ to \ associated \ with \ {\sf errorclass} \ (integer)}$ 

275

12

45

int MPI\_Add\_error\_code(int errorclass, int \*errorcode)

MPI\_ADD\_ERROR\_CODE(ERRORCLASS, ERRORCODE, IERROR)
INTEGER ERRORCLASS, ERRORCODE, IERROR

int MPI::Add\_error\_code(int errorclass)

Creates new error code associated with errorclass and returns its value in errorcode.

Rationale. To avoid conflicts with existing error codes and classes, the value of the new error code is set by the implementation and not by the user. (End of rationale.)

Advice to implementors. A high-quality implementation will return the value for a new errorcode in the same deterministic way on all processes. (End of advice to implementors.)

#### MPI\_ADD\_ERROR\_STRING(errorcode, string)

IN errorcode error code or class (integer)

IN string text corresponding to errorcode (string)

int MPI\_Add\_error\_string(int errorcode, char \*string)

MPI\_ADD\_ERROR\_STRING(ERRORCODE, STRING, IERROR)

INTEGER ERRORCODE, IERROR

CHARACTER\*(\*) STRING

void MPI::Add\_error\_string(int errorcode, const char\* string)

Associates an error string with an error code or class. The string must be no more than MPI\_MAX\_ERROR\_STRING characters long. The length of the string is as defined in the calling language. The length of the string does not include the null terminator in C or C++. Trailing blanks will be stripped in Fortran. Calling MPI\_ADD\_ERROR\_STRING for an errorcode that already has a string will replace the old string with the new string. It is erroneous to call MPI\_ADD\_ERROR\_STRING for an error code or class with a value < MPI\_ERR\_LASTCODE.

If MPI\_ERROR\_STRING is called when no string has been set, it will return a empty string (all spaces in Fortran, "" in C and C+++).

Section 8.3 on page 264 describes the methods for creating and associating error handlers with communicators, files, and windows.

#### MPI\_ADD\_ERROR\_CODE(errorclass, errorcode)

IN error class (integer)

OUT errorcode new error code to associated with errorclass (integer)

int MPI\_Add\_error\_code(int errorclass, int \*errorcode)

MPI\_ADD\_ERROR\_CODE(ERRORCLASS, ERRORCODE, IERROR)
INTEGER ERRORCLASS, ERRORCODE, IERROR

int MPI::Add error code(int errorclass)

Creates new error code associated with errorclass and returns its value in errorcode.

Rationale. To avoid conflicts with existing error codes and classes, the value of the new error code is set by the implementation and not by the user. (End of rationale.)

Advice to implementors. A high-quality implementation will return the value for a new errorcode in the same deterministic way on all processes. (End of advice to implementors.)

#### MPI\_ADD\_ERROR\_STRING(errorcode, string)

IN errorcode error code or class (integer)

IN string text corresponding to errorcode (string)

int MPI\_Add\_error\_string(int errorcode, char \*string)

MPI\_ADD\_ERROR\_STRING(ERRORCODE, STRING, IERROR)

INTEGER ERRORCODE, IERROR CHARACTER\*(\*) STRING

void MPI::Add\_error\_string(int errorcode, const char\* string)

Associates an error string with an error code or class. The string must be no more than MPI\_MAX\_ERROR\_STRING characters long. The length of the string is as defined in the calling language. The length of the string does not include the null terminator in C or C++. Trailing blanks will be stripped in Fortran. Calling MPI\_ADD\_ERROR\_STRING for an errorcode that already has a string will replace the old string with the new string. It is erroneous to call MPI\_ADD\_ERROR\_STRING for an error code or class with a value < MPI\_ERR\_LASTCODE.

If MPI\_ERROR\_STRING is called when no string has been set, it will return a empty string (all spaces in Fortran, "" in C and C+++).

Section 8.3 on page 264 describes the methods for creating and associating error handlers with communicators, files, and windows.

11

12

15 16

17

18

20

21 22

23

24

26

27 28

29 30

33

39

40

41

43

45

MPI COMM CALL ERRHANDLER (comm. errorcode)

```
MPI_COMM_CALL_ERRHANDLER (comm, errorcode)
       IN
                                           communicator with error handler (handle)
                comm
       IN
                errorcode
                                           error code (integer)
     int MPI_Comm_call_errhandler(MPI_Comm comm, int errorcode)
    MPI COMM CALL ERRHANDLER(COMM, ERRORCODE, IERROR)
         INTEGER COMM, ERRORCODE, IERROR
     void MPI::Comm::Call errhandler(int errorcode) const
         This function invokes the error handler assigned to the communicator with the error
     code supplied. This function returns MPI_SUCCESS in C and C++ and the same value in
     IERROR if the error handler was successfully called (assuming the process is not aborted
    and the error handler returns).
          Advice to users. Users should note that the default error handler is
          MPI ERRORS ARE FATAL. Thus, calling MPI COMM CALL ERRHANDLER will abort
          the comm processes if the default error handler has not been changed for this com-
          municator or on the parent before the communicator was created. (End of advice to
          users.)
     MPI_WIN_CALL_ERRHANDLER (win, errorcode)
25
       IN
                                            window with error handler (handle)
                win
       IN
                errorcode
                                           error code (integer)
     int MPI_Win_call_errhandler(MPI_Win win, int errorcode)
     MPI_WIN_CALL_ERRHANDLER(WIN, ERRORCODE, IERROR)
         INTEGER WIN, ERRORCODE, IERROR
32
     void MPI::Win::Call_errhandler(int errorcode) const
34
         This function invokes the error handler assigned to the window with the error code
     supplied. This function returns MPI SUCCESS in C and C++ and the same value in IERROR
     if the error handler was successfully called (assuming the process is not aborted and the
    error handler returns).
          Advice to users. As with communicators, the default error handler for windows is
          MPI_ERRORS_ARE_FATAL. (End of advice to users.)
42
     MPI_FILE_CALL_ERRHANDLER (fh, errorcode)
       IN
                fh
                                           file with error handler (handle)
       IN
                errorcode
                                            error code (integer)
47
```

```
IN
                                            communicator with error handler (handle)
                 comm
       IN
                 errorcode
                                            error code (integer)
     int MPI_Comm_call_errhandler(MPI_Comm comm, int errorcode)
     MPI COMM CALL ERRHANDLER(COMM, ERRORCODE, IERROR)
         INTEGER COMM, ERRORCODE, IERROR
     void MPI::Comm::Call errhandler(int errorcode) const
         This function invokes the error handler assigned to the communicator with the error
     code supplied. This function returns MPI_SUCCESS in C and C++ and the same value in
     IERROR if the error handler was successfully called (assuming the process is not aborted
     and the error handler returns).
           Advice to users. Users should note that the default error handler is
17
          MPI ERRORS ARE FATAL. Thus, calling MPI COMM CALL ERRHANDLER will abort
          the comm processes if the default error handler has not been changed for this com-
           municator or on the parent before the communicator was created. (End of advice to
           users.)
22
23
24
     MPI_WIN_CALL_ERRHANDLER (win, errorcode)
       IN
                                            window with error handler (handle)
                win
       IN
                 errorcode
                                            error code (integer)
     int MPI_Win_call_errhandler(MPI_Win win, int errorcode)
     MPI_WIN_CALL_ERRHANDLER(WIN, ERRORCODE, IERROR)
         INTEGER WIN, ERRORCODE, IERROR
     void MPI::Win::Call_errhandler(int errorcode) const
         This function invokes the error handler assigned to the window with the error code
     supplied. This function returns MPI SUCCESS in C and C++ and the same value in IERROR
     if the error handler was successfully called (assuming the process is not aborted and the
     error handler returns).
           Advice to users. As with communicators, the default error handler for windows is
          MPI_ERRORS_ARE_FATAL. (End of advice to users.)
41
42
     MPI_FILE_CALL_ERRHANDLER (fh, errorcode)
45
       IN
                fh
                                            file with error handler (handle)
46
       IN
                 errorcode
                                            error code (integer)
```

MPI\_FILE\_CALL\_ERRHANDLER(FH, ERRORCODE, IERROR)
INTEGER FH, ERRORCODE, IERROR

void MPI::File::Call\_errhandler(int errorcode) const

This function invokes the error handler assigned to the file with the error code supplied. This function returns MPI\_SUCCESS in C and C++ and the same value in IERROR if the error handler was successfully called (assuming the process is not aborted and the error handler returns).

Advice to users. Unlike errors on communicators and windows, the default behavior for files is to have MPI ERRORS RETURN. (End of advice to users.)

277

11

14

Advice to users. Users are warned that handlers should not be called recursively with MPI\_COMM\_CALL\_ERRHANDLER, MPI\_FILE\_CALL\_ERRHANDLER, or MPI\_WIN\_CALL\_ERRHANDLER. Doing this can create a situation where an infinite recursion is created. This can occur if MPI\_COMM\_CALL\_ERRHANDLER, MPI\_FILE\_CALL\_ERRHANDLER, or MPI\_WIN\_CALL\_ERRHANDLER is called inside

Error codes and classes are associated with a process. As a result, they may be used in any error handler. Error handlers should be prepared to deal with any error code they are given. Furthermore, it is good practice to only call an error handler with the appropriate error codes. For example, file errors would normally be sent to the file error handler. (End of advice to users.)

### 8.6 Timers and Synchronization

an error handler.

MPI defines a timer. A timer is specified even though it is not "message-passing," because timing parallel programs is important in "performance debugging" and because existing timers (both in POSIX 1003.1-1988 and 1003.4D 14.1 and in Fortran 90) are either inconvenient or do not provide adequate access to high-resolution timers. See also Section 2.6.5 on page 21.

MPI\_WTIME()

double MPI\_Wtime(void)

DOUBLE PRECISION MPI\_WTIME()

double MPI::Wtime()

MPI\_WTIME returns a floating-point number of seconds, representing elapsed wall-clock time since some time in the past.

The "time in the past" is guaranteed not to change during the life of the process. The user is responsible for converting large numbers of seconds to other units if they are preferred.

int MPI\_File\_call\_errhandler(MPI\_File fh, int errorcode)

MPI\_FILE\_CALL\_ERRHANDLER(FH, ERRORCODE, IERROR)
INTEGER FH. ERRORCODE, IERROR

void MPI::File::Call\_errhandler(int errorcode) const

This function invokes the error handler assigned to the file with the error code supplied. This function returns MPI\_SUCCESS in C and C++ and the same value in IERROR if the error handler was successfully called (assuming the process is not aborted and the error handler returns).

Advice to users. Unlike errors on communicators and windows, the default behavior for files is to have MPI\_ERRORS\_RETURN. (End of advice to users.)

Advice to users. Users are warned that handlers should not be called recursively with MPI\_COMM\_CALL\_ERRHANDLER, MPI\_FILE\_CALL\_ERRHANDLER, or MPI\_WIN\_CALL\_ERRHANDLER. Doing this can create a situation where an infinite recursion is created. This can occur if MPI\_COMM\_CALL\_ERRHANDLER, MPI\_FILE\_CALL\_ERRHANDLER, or MPI\_WIN\_CALL\_ERRHANDLER is called inside an error handler.

Error codes and classes are associated with a process. As a result, they may be used in any error handler. Error handlers should be prepared to deal with any error code they are given. Furthermore, it is good practice to only call an error handler with the appropriate error codes. For example, file errors would normally be sent to the file error handler. (*End of advice to users*.)

### 8.6 Timers and Synchronization

MPI defines a timer. A timer is specified even though it is not "message-passing," because timing parallel programs is important in "performance debugging" and because existing timers (both in POSIX 1003.1-1988 and 1003.4D 14.1 and in Fortran 90) are either inconvenient or do not provide adequate access to high-resolution timers. See also Section 2.6.5 on page 21.

MPI\_WTIME()

double MPI\_Wtime(void)

DOUBLE PRECISION MPI\_WTIME()

double MPI::Wtime()

MPI\_WTIME returns a floating-point number of seconds, representing elapsed wall-clock time since some time in the past.

The "time in the past" is guaranteed not to change during the life of the process. The user is responsible for converting large numbers of seconds to other units if they are preferred.

23

278

10

11

12

23

24

25

27

29

34

35

```
This function is portable (it returns seconds, not "ticks"), it allows high-resolution, and carries no unnecessary baggage. One would use it like this:
```

```
{
  double starttime, endtime;
  starttime = MPI_Wtime();
    .... stuff to be timed ...
  endtime = MPI_Wtime();
  printf("That took %f seconds\n",endtime-starttime);
}
```

The times returned are local to the node that called them. There is no requirement that different nodes return "the same time." (But see also the discussion of MPI WTIME IS GLOBAL).

```
15
16
17
MPI_WTICK()
18
double MPI_Wtick(void)
20
DOUBLE PRECISION MPI_WTICK()
21
double MPI::Wtick()
```

MPI\_WTICK returns the resolution of MPI\_WTIME in seconds. That is, it returns, as a double precision value, the number of seconds between successive clock ticks. For example, if the clock is implemented by the hardware as a counter that is incremented every millisecond, the value returned by MPI\_WTICK should be  $10^{-3}$ .

#### 8.7 Startup

One goal of MPI is to achieve source code portability. By this we mean that a program written using MPI and complying with the relevant language standards is portable as written, and must not require any source code changes when moved from one system to another. This explicitly does not say anything about how an MPI program is started or launched from the command line, nor what the user must do to set up the environment in which an MPI program will run. However, an implementation may require some setup to be performed before other MPI routines may be called. To provide for this, MPI includes an initialization routine MPI\_INIT.

```
MPI_INIT()

int MPI_Init(int *argc, char ***argv)

MPI_INIT(IERROR)

INTEGER IERROR

void MPI::Init(int& argc, char**& argv)

void MPI::Init()
```

This function is portable (it returns seconds, not "ticks"), it allows high-resolution, and carries no unnecessary baggage. One would use it like this:

```
double starttime, endtime;
starttime = MPI_Wtime();
.... stuff to be timed ...
endtime = MPI_Wtime();
printf("That took %f seconds\n",endtime-starttime);
}
```

The times returned are local to the node that called them. There is no requirement that different nodes return "the same time." (But see also the discussion of MPI WTIME IS GLOBAL).

```
MPI_WTICK()

MPI_WTICK()

double MPI_Wtick(void)

DOUBLE PRECISION MPI_WTICK()

double MPI::Wtick()
```

MPI\_WTICK returns the resolution of MPI\_WTIME in seconds. That is, it returns, as a double precision value, the number of seconds between successive clock ticks. For example, if the clock is implemented by the hardware as a counter that is incremented every millisecond, the value returned by MPI\_WTICK should be  $10^{-3}$ .

## 8.7 Startup

One goal of MPI is to achieve *source code portability*. By this we mean that a program written using MPI and complying with the relevant language standards is portable as written, and must not require any source code changes when moved from one system to another. This explicitly does *not* say anything about how an MPI program is started or launched from the command line, nor what the user must do to set up the environment in which an MPI program will run. However, an implementation may require some setup to be performed before other MPI routines may be called. To provide for this, MPI includes an initialization routine MPI\_INIT.

```
MPI_INIT()

int MPI_Init(int *argc, char ***argv)

MPI_INIT(IERROR)

INTEGER IERROR

void MPI::Init(int& argc, char**& argv)

void MPI::Init()
```

8.7. STARTUP 279

This routine must be called before any other MPI routine. It must be called at most once; subsequent calls are erroneous (see MPI\_INITIALIZED).

All MPI programs must contain a call to MPI\_INIT; this routine must be called before any other MPI routine (apart from MPI\_GET\_VERSION, MPI\_INITIALIZED, and MPI\_FINALIZED) is called. The version for ISO C accepts the argc and argv that are provided by the arguments to main:

```
int main(argc, argv)
int argc;
char **argv;
{
    MPI_Init(&argc, &argv);
    /* parse arguments */
    /* main program */

    MPI_Finalize();    /* see below */
}
```

The Fortran version takes only IERROR.

Conforming implementations of MPI are required to allow applications to pass NULL for both the argc and argv arguments of main in C and C++. In C++, there is an alternative binding for MPI::Init that does not have these arguments at all.

Rationale. In some applications, libraries may be making the call to MPI\_Init, and may not have access to argc and argv from main. It is anticipated that applications requiring special information about the environment or information supplied by mpiexec can get that information from environment variables. (End of rationale.)

```
MPI_FINALIZE()

int MPI_Finalize(void)

MPI_FINALIZE(IERROR)
    INTEGER IERROR

void MPI::Finalize()

This routine cleans up all MPI state. Each process must call MPI_FINALIZE be
```

This routine cleans up all MPI state. Each process must call MPI\_FINALIZE before it exits. Unless there has been a call to MPI\_ABORT, each process must ensure that all pending non-blocking communications are (locally) complete before calling MPI\_FINALIZE. Further, at the instant at which the last process calls MPI\_FINALIZE, all pending sends must be matched by a receive, and all pending receives must be matched by a send.

For example, the following program is correct:

8.7. STARTUP 279

This routine must be called before any other MPI routine. It must be called at most once; subsequent calls are erroneous (see MPI\_INITIALIZED).

All MPI programs must contain a call to MPI\_INIT; this routine must be called before any other MPI routine (apart from MPI\_GET\_VERSION, MPI\_INITIALIZED, and MPI\_FINALIZED) is called. The version for ISO C accepts the argc and argv that are provided by the arguments to main:

```
int main(argc, argv)
int argc;
char **argv;
{
    MPI_Init(&argc, &argv);

    /* parse arguments */
    /* main program */

    MPI_Finalize();    /* see below */
}
```

The Fortran version takes only IERROR.

22

23

24

44

45

Conforming implementations of MPI are required to allow applications to pass NULL for both the argc and argv arguments of main in C and C++. In C++, there is an alternative binding for MPI::Init that does not have these arguments at all.

Rationale. In some applications, libraries may be making the call to MPI\_Init, and may not have access to argc and argv from main. It is anticipated that applications requiring special information about the environment or information supplied by mpiexec can get that information from environment variables. (End of rationale.)

23

```
MPI_FINALIZE()

int MPI_Finalize(void)

MPI_FINALIZE(IERROR)
    INTEGER IERROR

void MPI::Finalize()
```

This routine cleans up all MPI state. Each process must call MPI\_FINALIZE before it exits. Unless there has been a call to MPI\_ABORT, each process must ensure that all pending non-blocking communications are (locally) complete before calling MPI\_FINALIZE. Further, at the instant at which the last process calls MPI\_FINALIZE, all pending sends must be matched by a receive, and all pending receives must be matched by a send.

For example, the following program is correct:

12

13

15

17

18

22 23

24

25

34 35

36

37

39

41

43

47

```
MPI Send(dest=1):
                         MPI Recv(src=0):
MPI_Finalize();
                         MPI_Finalize();
```

Without the matching receive, the program is erroneous:

```
Process 0
                         Process 1
MPI_Init();
                         MPI_Init();
MPI Send (dest=1):
MPI Finalize():
                         MPI Finalize():
```

A successful return from a blocking communication operation or from MPI\_WAIT or MPI TEST tells the user that the buffer can be reused and means that the communication is completed by the user, but does not guarantee that the local process has no more work to do. A successful return from MPI\_REQUEST\_FREE with a request handle generated by an MPI\_ISEND nullifies the handle but provides no assurance of operation completion. The MPI\_ISEND is complete only when it is known by some means that a matching receive has completed. MPI FINALIZE guarantees that all local actions required by communications the user has completed will, in fact, occur before it returns.

MPI\_FINALIZE guarantees nothing about pending communications that have not been completed (completion is assured only by MPI\_WAIT, MPI\_TEST, or MPI\_REQUEST\_FREE combined with some other verification of completion).

#### **Example 8.3** This program is correct:

```
rank 0
                        rank 1
_____
MPI_Isend();
                        MPI_Recv();
MPI_Request_free();
                        MPI_Barrier();
                        MPI_Finalize();
MPI_Barrier();
MPI_Finalize();
                        exit():
exit():
```

Example 8.4 This program is erroneous and its behavior is undefined:

```
rank 0
                          rank 1
   _____
   MPI_Isend();
                          MPI_Recv();
   MPI_Request_free();
                          MPI_Finalize();
40
   MPI Finalize():
                          exit():
   exit():
42
```

If no MPI\_BUFFER\_DETACH occurs between an MPI\_BSEND (or other buffered send) and MPI\_FINALIZE, the MPI\_FINALIZE implicitly supplies the MPI\_BUFFER\_DETACH.

**Example 8.5** This program is correct, and after the MPI\_Finalize, it is as if the buffer had been detached.

```
MPI Send(dest=1):
                         MPI Recv(src=0):
MPI_Finalize();
                         MPI_Finalize();
```

280

11

12

Without the matching receive, the program is erroneous:

```
Process 0
                         Process 1
MPI_Init();
                         MPI_Init();
MPI Send (dest=1):
MPI Finalize():
                         MPI Finalize():
```

A successful return from a blocking communication operation or from MPI\_WAIT or MPI TEST tells the user that the buffer can be reused and means that the communication is completed by the user, but does not guarantee that the local process has no more work to do. A successful return from MPI\_REQUEST\_FREE with a request handle generated by an MPI\_ISEND nullifies the handle but provides no assurance of operation completion. The MPI\_ISEND is complete only when it is known by some means that a matching receive has completed. MPI FINALIZE guarantees that all local actions required by communications the user has completed will, in fact, occur before it returns.

MPI\_FINALIZE guarantees nothing about pending communications that have not been completed (completion is assured only by MPI\_WAIT, MPI\_TEST, or MPI\_REQUEST\_FREE combined with some other verification of completion).

#### **Example 8.3** This program is correct:

```
24
   rank 0
                            rank 1
   ______
   MPI_Isend();
                            MPI_Recv();
   MPI_Request_free();
                            MPI_Barrier();
   MPI_Barrier();
                            MPI_Finalize();
   MPI_Finalize();
                            exit():
   exit():
```

**Example 8.4** This program is erroneous and its behavior is undefined:

```
35
                           rank 1
36
   _____
   MPI_Isend();
                           MPI_Recv();
   MPI_Request_free();
                           MPI_Finalize();
   MPI Finalize():
                           exit():
41
   exit():
42
```

If no MPI\_BUFFER\_DETACH occurs between an MPI\_BSEND (or other buffered send) and MPI\_FINALIZE, the MPI\_FINALIZE implicitly supplies the MPI\_BUFFER\_DETACH.

Example 8.5 This program is correct, and after the MPI\_Finalize, it is as if the buffer had been detached.

8.7. STARTUP 281

 ${\bf Example \ 8.6 \ In \ this \ example, \ MPI\_Iprobe() \ must \ return \ a \ FALSE \ flag. }$ 

MPI\_Test\_cancelled() must return a TRUE flag, independent of the relative order of execution of MPI\_Cancel() in process 0 and MPI\_Finalize() in process 1.

The MPl\_lprobe() call is there to make sure the implementation knows that the "tag1" message exists at the destination, without being able to claim that the user knows about it.

```
rank 0
                           rank 1
_____
MPI Init():
                           MPI Init():
MPI_Isend(tag1);
MPI_Barrier();
                           MPI_Barrier();
                           MPI Iprobe(tag2):
MPI Barrier():
                           MPI Barrier():
                           MPI_Finalize();
                           exit();
MPI Cancel():
MPI Wait():
MPI Test cancelled():
MPI_Finalize();
exit();
```

Advice to implementors. An implementation may need to delay the return from MPI\_FINALIZE until all potential future message cancellations have been processed. One possible solution is to place a barrier inside MPI\_FINALIZE (End of advice to implementors.)

Once MPI\_FINALIZE returns, no MPI routine (not even MPI\_INIT) may be called, except for MPI\_GET\_VERSION, MPI\_INITIALIZED, and MPI\_FINALIZED. Each process must complete any pending communication it initiated before it calls MPI\_FINALIZE. If the call returns, each process may continue local computations, or exit, without participating in further MPI communication with other processes. MPI\_FINALIZE is collective over all connected processes. If no processes were spawned, accepted or connected then this means over MPI\_COMM\_WORLD; otherwise it is collective over the union of all processes that have been and continue to be connected, as explained in Section 10.5.4 on page 318.

Advice to implementors. Even though a process has completed all the communication it initiated, such communication may not yet be completed from the viewpoint of the

8.7. STARTUP 281

rank 1

rank 0

16 17 Example 8.6 In this example, MPI\_lprobe() must return a FALSE flag.

MPI\_Test\_cancelled() must return a TRUE flag, independent of the relative order of execution of MPI\_Cancel() in process 0 and MPI\_Finalize() in process 1.

The MPI\_lprobe() call is there to make sure the implementation knows that the "tag1" message exists at the destination, without being able to claim that the user knows about it.

22

23

```
rank 0
                           rank 1
_____
MPI Init():
                           MPI Init():
MPI_Isend(tag1);
MPI_Barrier();
                           MPI_Barrier();
                           MPI Iprobe(tag2):
MPI Barrier():
                           MPI Barrier():
                           MPI_Finalize();
                           exit();
MPI Cancel():
MPI Wait():
MPI Test cancelled():
MPI_Finalize();
exit();
```

Advice to implementors. An implementation may need to delay the return from MPI\_FINALIZE until all potential future message cancellations have been processed. One possible solution is to place a barrier inside MPI\_FINALIZE (End of advice to implementors.)

Once MPI\_FINALIZE returns, no MPI routine (not even MPI\_INIT) may be called, except for MPI\_GET\_VERSION, MPI\_INITIALIZED, and MPI\_FINALIZED. Each process must complete any pending communication it initiated before it calls MPI\_FINALIZE. If the call returns, each process may continue local computations, or exit, without participating in further MPI communication with other processes. MPI\_FINALIZE is collective over all connected processes. If no processes were spawned, accepted or connected then this means over MPI\_COMM\_WORLD; otherwise it is collective over the union of all processes that have been and continue to be connected, as explained in Section 10.5.4 on page 318.

Advice to implementors. Even though a process has completed all the communication it initiated, such communication may not yet be completed from the viewpoint of the

Flag is true if MPI INIT has been called and false

underlying MPI system. E.g., a blocking send may have completed, even though the

data is still buffered at the sender. The MPI implementation must ensure that a

process has completed any involvement in MPI communication before MPI\_FINALIZE

returns. Thus, if a process exits after the call to MPI FINALIZE, this will not cause

Although it is not required that all processes return from MPI FINALIZE, it is required

that at least process 0 in MPI COMM WORLD return, so that users can know that the MPI

portion of the computation is over. In addition, in a POSIX environment, they may desire

**Example 8.7** The following illustrates the use of requiring that at least one process return

and that it be known that process 0 is one of the processes that return. One wants code

an ongoing communication to fail. (End of advice to implementors.)

to supply an exit code for each process that returns from MPI\_FINALIZE.

like the following to work no matter how many processes return.

MPI Comm rank(MPI COMM WORLD, &mvrank):

resultfile = fopen("outfile"."w"):

dump\_results(resultfile);

fclose(resultfile);

4 5 6

7 8 9

16

17

23 24 25

> 26 27

28

31 32 33

34

35

36

37

39

44

47

29 30

00

MPI\_INITIALIZED( flag )

flag

exit(0):

MPI Finalize():

if (mvrank == 0) {

int MPI\_Initialized(int \*flag)
MPI\_INITIALIZED(FLAG, IERROR)
 LOGICAL FLAG
 INTEGER IERROR

bool MPI::Is\_initialized()

This routine may be used to determine whether MPI\_INIT has been called. MPI\_INITIALIZED returns true if the calling process has called MPI\_INIT. Whether MPI\_FINALIZE has been called does not affect the behavior of MPI\_INITIALIZED. It is one of the few routines that may be called before MPI\_INIT is called.

otherwise.

underlying MPI system. E.g., a blocking send may have completed, even though the data is still buffered at the sender. The MPI implementation must ensure that a process has completed any involvement in MPI communication before MPI\_FINALIZE returns. Thus, if a process exits after the call to MPI\_FINALIZE, this will not cause an ongoing communication to fail. (End of advice to implementors.)

Although it is not required that all processes return from MPI\_FINALIZE, it is required that at least process 0 in MPI\_COMM\_WORLD return, so that users can know that the MPI portion of the computation is over. In addition, in a POSIX environment, they may desire to supply an exit code for each process that returns from MPI\_FINALIZE.

**Example 8.7** The following illustrates the use of requiring that at least one process return and that it be known that process 0 is one of the processes that return. One wants code like the following to work no matter how many processes return.

OUT flag Flag is true if MPI\_INIT has been called and false otherwise.

```
int MPI_Initialized(int *flag)

MPI_INITIALIZED(FLAG, IERROR)

LOGICAL FLAG
INTEGER IERROR

bool MPI::Is_initialized()
```

282

15

44

47

This routine may be used to determine whether MPI\_INIT has been called.

MPI\_INITIALIZED returns true if the calling process has called MPI\_INIT. Whether

MPI\_FINALIZE has been called does not affect the behavior of MPI\_INITIALIZED. It is one
of the few routines that may be called before MPI\_INIT is called.

8.7. STARTUP 283

MPI\_ABORT( comm, errorcode )

IN comm communicator of tasks to abort

IN errorcode error code to return to invoking environment

int MPI\_Abort(MPI\_Comm comm, int errorcode)

MPI\_ABORT(COMM, ERRORCODE, IERROR)
 INTEGER COMM, ERRORCODE, IERROR

void MPI::Comm::Abort(int errorcode)

This routine makes a "best attempt" to abort all tasks in the group of comm. This

This routine makes a "best attempt" to abort all tasks in the group of comm. This function does not require that the invoking environment take any action with the error code. However, a Unix or POSIX environment should handle this as a return errorcode from the main program.

It may not be possible for an MPI implementation to abort only the processes represented by comm if this is a subset of the processes. In this case, the MPI implementation should attempt to abort all the connected processes but should not abort any unconnected processes. If no processes were spawned, accepted or connected then this has the effect of aborting all the processes associated with MPI\_COMM\_WORLD.

Rationale. The communicator argument is provided to allow for future extensions of MPI to environments with, for example, dynamic process management. In particular, it allows but does not require an MPI implementation to abort a subset of MPI\_COMM\_WORLD. (End of rationale.)

24

34

Advice to users. Whether the errorcode is returned from the executable or from the MPI process startup mechanism (e.g., mpiexec), is an aspect of quality of the MPI library but not mandatory. (End of advice to users.)

Advice to implementors. Where possible, a high-quality implementation will try to return the errorcode from the MPI process startup mechanism (e.g. mpiexec or singleton init). (End of advice to implementors.)

#### 8.7.1 Allowing User Functions at Process Termination

There are times in which it would be convenient to have actions happen when an MPI process finishes. For example, a routine may do initializations that are useful until the MPI job (or that part of the job that being terminated in the case of dynamically created processes) is finished. This can be accomplished in MPI by attaching an attribute to MPI\_COMM\_SELF with a callback function. When MPI\_FINALIZE is called, it will first execute the equivalent of an MPI\_COMM\_FREE on MPI\_COMM\_SELF. This will cause the delete callback function to be executed on all keys associated with MPI\_COMM\_SELF, in an arbitrary order. If no key has been attached to MPI\_COMM\_SELF, then no callback is invoked. The "freeing" of MPI\_COMM\_SELF occurs before any other parts of MPI are affected. Thus, for example, calling MPI\_FINALIZED will return false in any of these callback functions. Once done with MPI\_COMM\_SELF, the order and rest of the actions taken by MPI\_FINALIZE is not specified.

8.7. STARTUP 283

MPI\_ABORT( comm, errorcode )

IN comm communicator of tasks to abort

IN errorcode error code to return to invoking environment

int MPI\_Abort(MPI\_Comm comm, int errorcode)

MPI\_ABORT(COMM, ERRORCODE, IERROR)

INTEGER COMM, ERRORCODE, IERROR

void MPI::Comm::Abort(int errorcode)

This routine makes a "best attempt" to abort all tasks in the group of comm. This function does not require that the invoking environment take any action with the error code. However, a Unix or POSIX environment should handle this as a return errorcode from the main program.

It may not be possible for an MPI implementation to abort only the processes represented by comm if this is a subset of the processes. In this case, the MPI implementation should attempt to abort all the connected processes but should not abort any unconnected processes. If no processes were spawned, accepted or connected then this has the effect of aborting all the processes associated with MPI\_COMM\_WORLD.

Rationale. The communicator argument is provided to allow for future extensions of MPI to environments with, for example, dynamic process management. In particular, it allows but does not require an MPI implementation to abort a subset of MPI COMM WORLD. (End of rationale.)

Advice to users. Whether the errorcode is returned from the executable or from the MPI process startup mechanism (e.g., mpiexec), is an aspect of quality of the MPI library but not mandatory. (End of advice to users.)

Advice to implementors. Where possible, a high-quality implementation will try to return the errorcode from the MPI process startup mechanism (e.g. mpiexec or singleton init). (End of advice to implementors.)

#### 8.7.1 Allowing User Functions at Process Termination

There are times in which it would be convenient to have actions happen when an MPI process finishes. For example, a routine may do initializations that are useful until the MPI job (or that part of the job that being terminated in the case of dynamically created processes) is finished. This can be accomplished in MPI by attaching an attribute to MPI\_COMM\_SELF with a callback function. When MPI\_FINALIZE is called, it will first execute the equivalent of an MPI\_COMM\_FREE on MPI\_COMM\_SELF. This will cause the delete callback function to be executed on all keys associated with MPI\_COMM\_SELF, in an arbitrary order. If no key has been attached to MPI\_COMM\_SELF, then no callback is invoked. The "freeing" of MPI\_COMM\_SELF occurs before any other parts of MPI are affected. Thus, for example, calling MPI\_FINALIZED will return false in any of these callback functions. Once done with MPI\_COMM\_SELF, the order and rest of the actions taken by MPI\_FINALIZE is not specified.

22

23

24

34

40

41

44

Advice to implementors. Since attributes can be added from any supported language, the MPI implementation needs to remember the creating language so the correct callback is made. (End of advice to implementors.)

8.7.2 Determining Whether MPI Has Finished

One of the goals of MPI was to allow for layered libraries. In order for a library to do this cleanly, it needs to know if MPI is active. In MPI the function MPI\_INITIALIZED was provided to tell if MPI had been initialized. The problem arises in knowing if MPI has been finalized. Once MPI has been finalized it is no longer active and cannot be restarted. A library needs to be able to determine this to act accordingly. To achieve this the following function is needed:

MPI\_FINALIZED(flag)
OUT flag

17

18

22

23

24

25

27 28

29

30

31

32

33

39 40

41

42

43

44

45

46

47

true if MPI was finalized (logical)

int MPI\_Finalized(int \*flag)
MPI\_FINALIZED(FLAG, IERROR)
 LOGICAL FLAG
 INTEGER IERROR

bool MPI::Is\_finalized()

This routine returns true if MPI\_FINALIZE has completed. It is legal to call MPI\_FINALIZED before MPI\_INIT and after MPI\_FINALIZE.

Advice to users. MPI is "active" and it is thus safe to call MPI functions if MPI\_INIT has completed and MPI\_FINALIZE has not completed. If a library has no other way of knowing whether MPI is active or not, then it can use MPI\_INITIALIZED and MPI\_FINALIZED to determine this. For example, MPI is "active" in callback functions that are invoked during MPI\_FINALIZE. (End of advice to users.)

### 8.8 Portable MPI Process Startup

A number of implementations of  $\mathsf{MPI}$  provide a startup command for  $\mathsf{MPI}$  programs that is of the form

```
mpirun <mpirun arguments> <program> <program arguments>
```

Separating the command to start the program from the program itself provides flexibility, particularly for network and heterogeneous implementations. For example, the startup script need not run on one of the machines that will be executing the MPI program itself.

Having a standard startup mechanism also extends the portability of MPI programs one step further, to the command lines and scripts that manage them. For example, a validation suite script that runs hundreds of programs can be a portable script if it is written using such a standard starup mechanism. In order that the "standard" command not be confused with

Advice to implementors. Since attributes can be added from any supported language, the MPI implementation needs to remember the creating language so the correct callback is made. (End of advice to implementors.)

70 0...

284

#### 8.7.2 Determining Whether MPI Has Finished

One of the goals of MPI was to allow for layered libraries. In order for a library to do this cleanly, it needs to know if MPI is active. In MPI the function MPI\_INITIALIZED was provided to tell if MPI had been initialized. The problem arises in knowing if MPI has been finalized. Once MPI has been finalized it is no longer active and cannot be restarted. A library needs to be able to determine this to act accordingly. To achieve this the following function is needed:

MPI\_FINALIZED(flag)

OUT flag true if MPI was finalized (logical)

int MPI\_Finalized(int \*flag)

MPI\_FINALIZED(FLAG, IERROR)
LOGICAL FLAG
INTEGER IERROR

bool MPI::Is finalized()

This routine returns true if MPI\_FINALIZE has completed. It is legal to call MPI\_FINALIZED before MPI\_INIT and after MPI\_FINALIZE.

Advice to users. MPI is "active" and it is thus safe to call MPI functions if MPI\_INIT has completed and MPI\_FINALIZE has not completed. If a library has no other way of knowing whether MPI is active or not, then it can use MPI\_INITIALIZED and MPI\_FINALIZED to determine this. For example, MPI is "active" in callback functions that are invoked during MPI\_FINALIZE. (End of advice to users.)

#### 8.8 Portable MPI Process Startup

A number of implementations of MPI provide a startup command for MPI programs that is of the form

```
mpirun <mpirun arguments>  program arguments>
```

Separating the command to start the program from the program itself provides flexibility, particularly for network and heterogeneous implementations. For example, the startup script need not run on one of the machines that will be executing the MPI program itself.

Having a standard startup mechanism also extends the portability of MPI programs one step further, to the command lines and scripts that manage them. For example, a validation suite script that runs hundreds of programs can be a portable script if it is written using such a standard starup mechanism. In order that the "standard" command not be confused with

22

23

existing practice, which is not standard and not portable among implementations, instead of mpirun MPI specifies mpiexec.

285

11

12

14

15

22

34

While a standardized startup mechanism improves the usability of MPI, the range of environments is so diverse (e.g., there may not even be a command line interface) that MPI cannot mandate such a mechanism. Instead, MPI specifies an mpiexec startup command and recommends but does not require it, as advice to implementors. However, if an implementation does provide a command called mpiexec, it must be of the form described below.

It is suggested that

```
mpiexec -n <numprocs>   program>
```

be at least one way to start contains <numprocs> processes. Other arguments to mpiexec may be implementation-dependent.

Advice to implementors. Implementors, if they do provide a special startup command for MPI programs, are advised to give it the following form. The syntax is chosen in order that mpiexec be able to be viewed as a command-line version of MPI\_COMM\_SPAWN (See Section 10.3.4).

Analogous to MPI COMM SPAWN, we have

```
mpiexec -n <maxprocs>
-soft < >
-host < >
-arch < >
-wdir < >
-path < >
-file < >
...
<command line>
```

for the case where a single command line for the application program and its arguments will suffice. See Section 10.3.4 for the meanings of these arguments. For the case corresponding to  $MPI\_COMM\_SPAWN\_MULTIPLE$  there are two possible formats:

Form A:

```
mpiexec { <above arguments> } : { ... } : { ... } : ... : { ... }
```

As with MPI\_COMM\_SPAWN, all the arguments are optional. (Even the  $\neg n$  x argument is optional; the default is implementation dependent. It might be 1, it might be taken from an environment variable, or it might be specified at compile time.) The names and meanings of the arguments are taken from the keys in the info argument to MPI\_COMM\_SPAWN. There may be other, implementation-dependent arguments as well.

Note that Form A, though convenient to type, prevents colons from being program arguments. Therefore an alternate, file-based form is allowed:

Form B:

existing practice, which is not standard and not portable among implementations, instead of mpirun MPI specifies mpiexec.

While a standardized startup mechanism improves the usability of MPI, the range of environments is so diverse (e.g., there may not even be a command line interface) that MPI cannot mandate such a mechanism. Instead, MPI specifies an mpiexec startup command and recommends but does not require it, as advice to implementors. However, if an implementation does provide a command called mpiexec, it must be of the form described below.

It is suggested that

```
mpiexec -n <numprocs>   program>
```

be at least one way to start corpram> with an initial MPI\_COMM\_WORLD whose group contains <numprocs> processes. Other arguments to mpiexec may be implementation-dependent.

Advice to implementors. Implementors, if they do provide a special startup command for MPI programs, are advised to give it the following form. The syntax is chosen in order that mpiexec be able to be viewed as a command-line version of MPI\_COMM\_SPAWN (See Section 10.3.4).

Analogous to MPI\_COMM\_SPAWN, we have

```
mpiexec -n <maxprocs>
-soft < >
-host < >
-arch < >
-wdir < >
-path < >
-file < >
...
<command line>
```

for the case where a single command line for the application program and its arguments will suffice. See Section 10.3.4 for the meanings of these arguments. For the case corresponding to  $MPI\_COMM\_SPAWN\_MULTIPLE$  there are two possible formats:

Form A:

```
mpiexec { <above arguments> } : { ... } : { ... } : ... : { ... }
```

As with MPI\_COMM\_SPAWN, all the arguments are optional. (Even the  $\neg n$  x argument is optional; the default is implementation dependent. It might be 1, it might be taken from an environment variable, or it might be specified at compile time.) The names and meanings of the arguments are taken from the keys in the info argument to MPI\_COMM\_SPAWN. There may be other, implementation-dependent arguments as well

Note that Form A, though convenient to type, prevents colons from being program arguments. Therefore an alternate, file-based form is allowed:

Form B:

```
286
```

17 18

21  $^{22}$ 23

24 25 26

> 27 28 29

30 31 32

37 39 40

44

47

41 42

```
Example 8.10 Start three copies of the same program with different command-line
         arguments:
              mpiexec myprog infile1 : myprog infile2 : myprog infile3
20
         Example 8.11 Start the ocean program on five Suns and the atmos program on 10
         RS/6000's:
              mpiexec -n 5 -arch sun ocean : -n 10 -arch rs6000 atmos
```

mpiexec -n 10 -host ferrari myprog

**Example 8.9** Start 10 processes on the machine called ferrari:

mpiexec -configfile <filename>

the partial line with '\'.

mpiexec -n 16 myprog

It is assumed that the implementation in this case has a method for choosing hosts of the appropriate type. Their ranks are in the order specified.

where the lines of <filename> are of the form separated by the colons in Form A.

Lines beginning with '#' are comments, and lines may be continued by terminating

Example 8.8 Start 16 instances of myprog on the current or default machine:

**Example 8.12** Start the ocean program on five Suns and the atmos program on 10 RS/6000's (Form B):

```
mpiexec -configfile myfile
```

where myfile contains

```
-n 5 -arch sun
                  ocean
-n 10 -arch rs6000 atmos
```

(End of advice to implementors.)

```
mpiexec -configfile <filename>
```

where the lines of <filename> are of the form separated by the colons in Form A. Lines beginning with '#' are comments, and lines may be continued by terminating the partial line with ''.

Example 8.8 Start 16 instances of myprog on the current or default machine:

```
mpiexec -n 16 myprog
```

286

12

13

15

17

 $^{22}$ 

23

24

25

33

47

Example 8.9 Start 10 processes on the machine called ferrari:

```
mpiexec -n 10 -host ferrari myprog
```

Example 8.10 Start three copies of the same program with different command-line arguments:

```
mpiexec myprog infile1 : myprog infile2 : myprog infile3
```

Example 8.11 Start the ocean program on five Suns and the atmos program on 10 RS/6000's:

```
mpiexec -n 5 -arch sun ocean : -n 10 -arch rs6000 atmos
```

It is assumed that the implementation in this case has a method for choosing hosts of the appropriate type. Their ranks are in the order specified.

Example 8.12 Start the ocean program on five Suns and the atmos program on 10 RS/6000's (Form B):

```
mpiexec -configfile myfile
```

34 where myfile contains

```
-n 5 -arch sun
                  ocean
-n 10 -arch rs6000 atmos
```

(End of advice to implementors.)

# Examples Index

463, 464

This index lists code examples throughout the text. Some examples are referred to by content; others are listed by the major MPI function that they are demonstrating. MPI functions listed in all capital letter are Fortran examples; MPI functions listed in mixed case are C/C++ examples.

Attributes between languages, 487 Fortran 90 derived types, 465 Fortran 90 heterogeneous communication, C++ declarations in mpi.h. 460 476, 477 C++ deriving from C++ MPI class, 451 Fortran 90 illegal KIND, 472 C++ handle assignement and comparison Fortran 90 MPI\_TYPE\_MATCH\_SIZE imoperators, 456 plementation, 476 C++ handle assignment operator, 452 Fortran 90 register optimization, 467 C++ handle scope destruction, 452 C++ illegal communicator handle initial-Intercommunicator, 198, 199 ization, 456 Interlanguage communication, 489  $\mathrm{C}++$  MPI class comparison operator, 451 Intertwined matching pairs, 42 C++ profiling example, 460, 461 Message exchange, 43 C/C++ handle conversion, 481, 482 MPI::Comm::Probe, 33 C/Fortran handle conversion, 480 MPI\_ACCUMULATE, 332 Client-server code, 62, 63 MPI ADDRESS, 95 Client-server code with blocking probe, 66 MPI\_Address, 114, 117, 118, 124 Client-server code with blocking probe, wrong, MPI\_Aint, 114 66 MPI\_Allgather, 154 Datatype - 3D array, 111 MPI\_ALLOC\_MEM, 263 Datatype - absolute addresses, 117 MPI\_Alloc\_mem, 264 Datatype - array of structures, 114 MPI\_ALLREDUCE, 172 Datatype - elaborate example, 124, 125 MPI\_Barrier, 280, 281, 347 Datatype - matching type, 101 MPI\_Bcast, 136, 177, 178 Datatype - matrix transpose, 112, 113 MPI BSEND, 42 Datatype - union, 118 MPI\_Buffer\_attach, 46, 280 Datatypes - matching, 35 MPI\_Buffer\_detach, 46 Datatypes - not matching, 35 MPI\_BYTE, 35 Datatypes - untyped, 35 MPI Cancel, 281 Deadlock with MPI\_Bcast, 177, 178 MPI\_CART\_COORDS, 253 Deadlock, if not buffered, 44 MPI\_CART\_GET, 256 Deadlock, wrong message exchange, 44 MPI\_CART\_RANK, 256 MPI\_CART\_SHIFT, 253 Fortran 90 copying and sequence problem, MPI\_CART\_SUB, 254

MPI\_CHARACTER, 36

# Examples Index

This index lists code examples throughout the text. Some examples are referred to by content; others are listed by the major MPI function that they are demonstrating. MPI functions listed in all capital letter are Fortran examples; MPI functions listed in mixed case are C/C++ examples.

Attributes between languages, 487	Fortran 90 derived types, 465
C++ declarations in mpi.h, 460	Fortran 90 heterogeneous communication,
C++ deriving from C++ MPI class, 451	476, 477
C++ handle assignement and comparison	Fortran 90 illegal KIND, 472
operators, 456	Fortran 90 MPI_TYPE_MATCH_SIZE im-
C++ handle assignment operator, 452	plementation, 476
C++ handle assignment operator, 452 C++ handle scope destruction, 452	Fortran 90 register optimization, 467
C++ illegal communicator handle initial-	Intercommunicator, 198, 199
ization, 456	* *
*	Interlanguage communication, 489
C++ MPI class comparison operator, 451	Intertwined matching pairs, 42
C++ profiling example, 460, 461 C/C++ handle conversion, 481, 482	Message exchange, 43
C/Fortran handle conversion, 480	MPI::Comm::Probe, 33
Client-server code, 62, 63	MPI_ACCUMULATE, 332
Client-server code, 62, 63 Client-server code with blocking probe, 66	MPI_ADDRESS, 95
Client-server code with blocking probe, wrong,	MPI_Address, 114, 117, 118, 124
66	MPI_Aint, 114
00	MPI_Allgather, 154
Datatype - 3D array, 111	MPI_ALLOC_MEM, 263
Datatype - absolute addresses, 117	MPI_Alloc_mem, 264
Datatype - array of structures, 114	MPI_ALLREDUCE, 172
Datatype - elaborate example, 124, 125	MPI_Barrier, 280, 281, 347
Datatype - matching type, 101	MPI_Bcast, 136, 177, 178
Datatype - matrix transpose, 112, 113	MPI_BSEND, 42
Datatype - union, 118	MPI_Buffer_attach, 46, 280
Datatypes - matching, 35	MPI_Buffer_detach, 46
Datatypes - not matching, 35	MPI_BYTE, 35
Datatypes - untyped, 35	MPI_Cancel, 281
Deadlock with MPI_Bcast, 177, 178	MPI_CART_COORDS, 253
Deadlock, if not buffered, 44	MPI_CART_GET, 256
Deadlock, wrong message exchange, 44	MPI_CART_RANK, 256
	MPI_CART_SHIFT, 253
Fortran 90 copying and sequence problem,	MPI_CART_SUB, 254
463, 464	MPI_CHARACTER, 36

MPI Comm create, 198 MPI SEND, 35, 36, 43, 44, 56, 66, 101 MPI\_Comm\_group, 198 MPI\_Send, 114, 117, 118, 124 MPI\_Comm\_remote\_size, 199 MPI\_SENDRECV, 111-113 MPI COMM SPAWN, 298 MPI SENDRECV REPLACE, 253 MPI Comm spawn, 298 MPI SSEND, 42, 56 MPI COMM SPAWN MULTIPLE, 303 MPI Test cancelled, 281 MPI\_Comm\_spawn\_multiple, 303 MPI\_TYPE\_COMMIT, 99, 111-113, 328 MPI Comm split, 199 MPI\_Type\_commit, 114, 117, 118, 124, MPI DIMS CREATE, 245, 256 141-145, 150, 176 10 MPI FILE CLOSE, 394, 397 MPI TYPE CONTIGUOUS, 79, 96, 101. 11 MPI\_FILE\_GET\_AMODE, 381 103 12 MPI FILE IREAD, 397 MPI\_Type\_contiguous, 141 13 MPI FILE OPEN, 394, 397 MPI TYPE CREATE DARRAY, 93 MPI FILE READ, 394 MPI\_TYPE\_CREATE\_HVECTOR, 111, 15 MPI\_FILE\_SET\_ATOMICITY, 425 MPI\_FILE\_SET\_VIEW, 394, 397 MPI\_Type\_create\_hyector, 114, 117 17 MPI TYPE CREATE INDEXED BLOCK. MPI FILE SYNC, 426 18 MPI Finalize, 280-282 MPI FREE MEM, 263 MPI TYPE CREATE STRUCT, 86, 96, 20 MPI\_Gather, 125, 140, 141, 145 113 MPI\_Type\_create\_struct, 114, 117, 118, MPI\_Gathery, 125, 142-145  $^{22}$ MPI\_GET, 328, 330 124, 143, 145, 176 23 MPI TYPE CREATE SUBARRAY, 433 MPI Get. 346, 347 24 MPI\_TYPE\_EXTENT, 111-113, 328, 330, MPI\_GET\_ADDRESS, 95, 484 25 MPI\_Get\_address, 114, 117, 118, 124 332 MPI\_GET\_COUNT, 103 MPI\_Type\_extent, 114 27 MPI\_GET\_ELEMENTS, 103 MPI\_TYPE\_FREE, 328 28 MPI GRAPH CREATE, 246, 252 MPI\_Type\_get\_contents, 119 29 MPI\_Grequest\_complete, 361 MPI\_Type\_get\_envelope, 119 30 MPI Grequest start, 361 MPI TYPE HVECTOR, 111, 112 MPI\_Group\_free, 198 MPI\_Type\_hvector, 114, 117 32 MPI Group incl. 198 MPI\_TYPE\_INDEXED, 83, 112 33 MPI\_Iprobe, 281 MPI\_Type\_indexed, 114, 117 34 MPI\_IRECV, 54-56, 62, 63 MPI\_TYPE\_STRUCT, 86, 96, 113 35 MPI ISEND, 54-56, 62, 63 MPI\_Type\_struct, 114, 117, 118, 124, 143, 36 MPI Op create, 170, 176 145, 176 MPI Pack, 124, 125 MPI TYPE VECTOR, 80, 81, 111-113 MPI\_Pack\_size, 125 MPI\_Type\_vector, 142, 144, 150 39 MPI\_PROBE, 66 MPI\_Unpack, 124, 125 MPI Put. 339, 344, 346, 347 MPI\_WAIT, 54-56, 62, 63, 397 41 MPI RECV. 35, 36, 42-44, 56, 66, 101 MPI WAITANY, 62 42 MPI\_REDUCE, 162, 163, 166 MPI\_WAITSOME, 63 MPI\_Reduce, 165, 166, 170 MPI\_Win\_complete, 339, 347 44 MPI\_REQUEST\_FREE, 55 MPI\_WIN\_CREATE, 328, 330, 332 45 MPI Request free, 280 MPI WIN FENCE, 328, 330, 332 46 MPI\_Scan, 176 MPI\_Win\_fence, 346 47 MPI Scatter, 149 MPI\_Win\_lock, 344 MPI\_Scattery, 150 MPI\_Win\_post, 347

MPI Comm create, 198 MPI SEND, 35, 36, 43, 44, 56, 66, 101 MPI\_Comm\_group, 198 MPI\_Send, 114, 117, 118, 124 MPI\_Comm\_remote\_size, 199 MPI\_SENDRECV, 111-113 MPI COMM SPAWN, 298 MPI SENDRECV REPLACE, 253 MPI\_Comm\_spawn, 298 MPI SSEND, 42, 56 MPI COMM SPAWN MULTIPLE, 303 MPI Test cancelled, 281 MPI\_Comm\_spawn\_multiple, 303 MPI\_TYPE\_COMMIT, 99, 111-113, 328 MPI\_Type\_commit, 114, 117, 118, 124, MPI Comm split, 199 MPI DIMS CREATE, 245, 256 141-145, 150, 176 MPI FILE CLOSE, 394, 397 MPI\_TYPE\_CONTIGUOUS, 79, 96, 101, MPI\_FILE\_GET\_AMODE, 381 103 MPI FILE IREAD, 397 MPI\_Type\_contiguous, 141 MPI FILE OPEN, 394, 397 MPI TYPE CREATE DARRAY, 93 MPI FILE READ, 394 MPI\_TYPE\_CREATE\_HVECTOR, 111, MPI\_FILE\_SET\_ATOMICITY, 425 MPI\_FILE\_SET\_VIEW, 394, 397 MPI\_Type\_create\_hyector, 114, 117 MPI TYPE CREATE INDEXED BLOCK. MPI FILE SYNC, 426  $MPI_Finalize, 280-282$ MPI TYPE CREATE STRUCT, 86, 96, MPI FREE MEM. 263 MPI\_Gather, 125, 140, 141, 145 113 MPI\_Gathery, 125, 142-145 MPI\_Type\_create\_struct, 114, 117, 118, MPI\_GET, 328, 330 124, 143, 145, 176 MPI Get. 346, 347 MPI TYPE CREATE SUBARRAY, 433 MPI\_GET\_ADDRESS, 95, 484 MPI\_TYPE\_EXTENT, 111-113, 328, 330, MPI\_Get\_address, 114, 117, 118, 124 332 MPI\_GET\_COUNT, 103 MPI\_Type\_extent, 114 MPI\_GET\_ELEMENTS, 103 MPI\_TYPE\_FREE, 328 MPI GRAPH CREATE, 246, 252 MPI\_Type\_get\_contents, 119 MPI\_Grequest\_complete, 361 MPI\_Type\_get\_envelope, 119 MPI Grequest start, 361 MPI TYPE HVECTOR, 111, 112 MPI\_Group\_free, 198 MPI\_Type\_hvector, 114, 117 MPI Group incl. 198 MPI\_TYPE\_INDEXED, 83, 112 MPI\_Iprobe, 281 MPI\_Type\_indexed, 114, 117 MPI\_IRECV, 54-56, 62, 63 MPI\_TYPE\_STRUCT, 86, 96, 113 MPI ISEND, 54-56, 62, 63 MPI\_Type\_struct, 114, 117, 118, 124, 143, MPI Op create, 170, 176 145, 176 MPI Pack, 124, 125 MPI TYPE VECTOR, 80, 81, 111-113 MPI\_Pack\_size, 125 MPI\_Type\_vector, 142, 144, 150 MPI\_PROBE, 66 MPI\_Unpack, 124, 125 MPI\_Put, 339, 344, 346, 347 MPI\_WAIT, 54-56, 62, 63, 397 MPI\_RECV, 35, 36, 42-44, 56, 66, 101 MPI WAITANY, 62 MPI\_REDUCE, 162, 163, 166 MPI\_WAITSOME, 63 MPI\_Reduce, 165, 166, 170 MPI\_Win\_complete, 339, 347 MPI\_REQUEST\_FREE, 55 MPI\_WIN\_CREATE, 328, 330, 332 MPI Request free, 280 MPI WIN FENCE, 328, 330, 332 MPI\_Scan, 176 MPI\_Win\_fence, 346 MPI Scatter, 149 MPI\_Win\_lock, 344 MPI\_Scattery, 150 MPI\_Win\_post, 347

Examples Index	973	Examples Index	973
MPI_Win_start, 339, 347	1	MPI_Win_start, 339, 347	1
MPI_Win_unlock, 344	2	MPI_Win_unlock, 344	2
MPI_Win_wait, 347	3	MPI_Win_wait, 347	3
mpiexec, 286	4	mpiexec, 286	4
	5		5
Non-deterministic program with MPI_Bcast,	6	Non-deterministic program with MPI_Bcast,	6
178	7	178	7
Non-overtaking messages, 42	8	Non-overtaking messages, 42	8
Nonblocking operations, 54, 55	9	Nonblocking operations, 54, 55	9
Nonblocking operations - message order-	10	Nonblocking operations - message order-	10
ing, 56	11	ing, 56	11
Nonblocking operations - progress, 56	12	Nonblocking operations - progress, 56	12
Threads and MPI, 366	13	Threads and MPI, 366	13
Typemap, 79–81, 83, 86, 93	14	Typemap, 79–81, 83, 86, 93	14
турешар, ту от, оо, оо, уу	15	туретар, то от, оо, оо, оо	15
	16		16
	17		17
	18		18
	19		19
	20		20
	21		21
	22		22
	23		23
	24		24
	25		25
	26		26
	27		27
	28 29		28 29
	30		30
	31		31
	32		32
	33		33
	34		34
	35		35
	36		36
	37		37
	38		38
	39		39
	40		40
	41		41
	42		42
	43		43
	44		44
	45		45

# MPI Constant and Predefined Handle Index

This index lists predefined MPI constants and handles.

MPI::\*\_NULL, 451 MPI::BOOL, 454, 495 MPI::BYTE, 453-455 MPI::CHAR, 454 MPI::CHARACTER, 454 MPI::COMM\_NULL, 453, 456 MPI::COMPLEX, 454, 495 MPI::DOUBLE, 454 MPI::DOUBLE COMPLEX, 454, 495 MPI::DOUBLE\_INT, 455 MPI::DOUBLE\_PRECISION, 454 MPI::ERRORS\_ARE\_FATAL, 19 MPI::ERRORS\_RETURN, 19 MPI::ERRORS\_THROW\_EXCEPTIONS, 19, 23, 265 MPI::F COMPLEX, 454 MPI::F\_DOUBLE\_COMPLEX, 455 MPI::FLOAT, 454 MPI::FLOAT\_INT, 455 MPI::INT, 454 MPI::INTEGER, 453, 454 MPI::INTEGER1, 455 MPI::INTEGER2, 455 MPI::INTEGER4, 455 MPI::INTEGER8, 455 MPI::LOGICAL, 454 MPI::LOGICAL, MPI::BOOL, 455 MPI::LONG, 454 MPI::LONG\_DOUBLE, 453, 454 MPI::LONG\_DOUBLE\_COMPLEX, 454, 455, 495 MPI::LONG\_DOUBLE\_INT, 455 MPI::LONG\_INT, 455

MPI::LONG\_LONG, 454

MPI::MAXLOC, 455

MPI::MINLOC, 455 MPI::PACKED, 453, 454 MPI::REAL, 454 MPI::REAL16, 455 MPI::REAL4, 455 MPI::REAL8, 455 MPI::SHORT, 454 MPI::SHORT INT, 455 MPI::SIGNED CHAR, 454 MPI::SIGNED\_CHAR, MPI::UNSIGNED\_CHAR, 453 MPI::TWODOUBLE PRECISION, 455 MPI::TWOINT, 455 MPI::TWOINTEGER, 455 MPI::TWOREAL, 455 MPI::UNSIGNED, 454 MPI::UNSIGNED\_CHAR, 454 MPI::UNSIGNED LONG, 454 MPI::UNSIGNED\_LONG\_LONG, 454 MPI::UNSIGNED\_SHORT, 454 MPI::WCHAR, 454 MPI 2DOUBLE PRECISION, 165 MPI\_2INT, 165 MPI\_2INTEGER, 165 MPI\_2REAL, 165 MPI\_ADDRESS\_KIND, 18, 106, 486, 487 MPI\_ANY\_SOURCE, 30, 42, 64-66, 71, 240, 261 MPI\_ANY\_TAG, 14, 30, 32, 64, 65, 67, 71, 75 MPI\_APPNUM, 317, 318 MPI\_ARGV\_NULL, 298, 299, 462 MPI\_ARGVS\_NULL, 302, 462 MPI\_BAND, 161, 162

MPI\_BOR, 162

# MPI Constant and Predefined Handle Index

This index lists predefined MPI constants and handles.

MPI::\*\_NULL, 451 MPI::BOOL, 454, 495 MPI::BYTE, 453-455 MPI::CHAR, 454 MPI::CHARACTER, 454 MPI::COMM\_NULL, 453, 456 MPI::COMPLEX, 454, 495 MPI::DOUBLE, 454 MPI::DOUBLE\_COMPLEX, 454, 495 MPI::DOUBLE\_INT, 455 MPI::DOUBLE\_PRECISION, 454 MPI::ERRORS ARE FATAL, 19 MPI::ERRORS\_RETURN, 19 MPI::ERRORS\_THROW\_EXCEPTIONS, 19, 23, 265 MPI::F COMPLEX, 454 MPI::F\_DOUBLE\_COMPLEX, 455 MPI::FLOAT, 454 MPI::FLOAT\_INT, 455 MPI::INT, 454 MPI::INTEGER, 453, 454 MPI::INTEGER1, 455 MPI::INTEGER2, 455 MPI::INTEGER4, 455 MPI::INTEGER8, 455 MPI::LOGICAL, 454 MPI::LOGICAL, MPI::BOOL, 455 MPI::LONG, 454 MPI::LONG\_DOUBLE, 453, 454 MPI::LONG\_DOUBLE\_COMPLEX, 454, 455, 495 MPI::LONG\_DOUBLE\_INT, 455 MPI::LONG\_INT, 455 MPI::LONG\_LONG, 454

MPI::MAXLOC, 455

MPI::MINLOC, 455 MPI::PACKED, 453, 454 MPI::REAL, 454 MPI::REAL16, 455 MPI::REAL4, 455 MPI::REAL8, 455 MPI::SHORT, 454 MPI::SHORT INT, 455 MPI::SIGNED CHAR, 454 MPI::SIGNED\_CHAR, MPI::UNSIGNED\_CHAR, 453 MPI::TWODOUBLE PRECISION, 455 MPI::TWOINT, 455 MPI::TWOINTEGER, 455 MPI::TWOREAL, 455 MPI::UNSIGNED, 454 MPI::UNSIGNED\_CHAR, 454 MPI::UNSIGNED LONG, 454 MPI::UNSIGNED\_LONG\_LONG, 454 MPI::UNSIGNED\_SHORT, 454 MPI::WCHAR, 454 MPI 2DOUBLE PRECISION, 165 MPI\_2INT, 165 MPI\_2INTEGER, 165 MPI\_2REAL, 165 MPI\_ADDRESS\_KIND, 18, 106, 486, 487 MPI ANY SOURCE, 30, 42, 64-66, 71, 240, 261 MPI\_ANY\_TAG, 14, 30, 32, 64, 65, 67, 71, 75 MPI\_APPNUM, 317, 318 MPI\_ARGV\_NULL, 298, 299, 462 MPI\_ARGVS\_NULL, 302, 462 MPI\_BAND, 161, 162 MPI\_BOR, 162

104, 132, 300, 462, 465-467, 469,

MPI\_BOTTOM, 10, 15, 17, 33, 94, 103,

MPI BYTE, 27, 28, 34, 35, 37, 127, 162,

374, 412, 424, 453, 489, 562

484, 485, 489, 566

MPI BXOR, 162

MPI CART, 248

MPI BSEND OVERHEAD, 47, 262

010
MPI_DATATYPE, 19
MPI_DATATYPE_NULL, 100
MPI_DISPLACEMENT_CURRENT, 385,
565
MPI_DISTRIBUTE_BLOCK, 91
MPI_DISTRIBUTE_CYCLIC, 91
MPI_DISTRIBUTE_DFLT_DARG, 91
MPI_DISTRIBUTE_NONE, 91
MDI DOUDIE 99 169 470

575

MPI\_CHAR, 28, 37, 86, 163 MPI\_DOUBLE, 28, 162, 470 MPI CHARACTER, 27, 36, 37, 163 MPI COMBINER CONTIGUOUS, 106, MPI DOUBLE INT. 165 109

MPI COMBINER DARRAY, 106, 111 MPI\_COMBINER\_DUP, 106, 109 MPI\_COMBINER\_F90\_COMPLEX, 106,

MPI COMBINER F90 INTEGER, 106, 111 MPI\_COMBINER\_F90\_REAL, 106, 111 MPI\_COMBINER\_HINDEXED, 106, 110 MPI\_COMBINER\_HINDEXED\_INTEGER, 106, 110

MPI\_COMBINER\_HVECTOR, 106, 110 MPI COMBINER HVECTOR INTEGER. 106, 110 MPI\_COMBINER\_INDEXED, 106, 110

MPI\_COMBINER\_INDEXED\_BLOCK, 106, 110 MPI\_COMBINER\_NAMED, 105, 106, 109

MPI\_COMBINER\_RESIZED, 106, 111 MPI COMBINER STRUCT, 106, 110 MPI\_COMBINER\_STRUCT\_INTEGER, 106, 110

MPI\_COMBINER\_SUBARRAY, 106, 110 MPI COMBINER VECTOR, 106, 109 MPI COMM NULL, 185, 196-199, 201, 237, 244, 246, 300, 319, 320, 563

MPI\_COMM\_PARENT, 237 MPI\_COMM\_SELF, 185, 221, 237, 283, 319, 375

MPI\_COMM\_WORLD, 14, 24, 29, 185-187, 193, 194, 212, 237, 244, 260, 261, 264, 267, 274, 281–283, 285, 293, 294, 296, 297, 301-303, 316-319, 369, 410, 429, 430, 479, 488,

564 MPI\_COMPLEX, 27, 162, 414, 471 MPI CONGRUENT, 194, 211

MPI\_CONVERSION\_FN\_NULL, 419

MPI DOUBLE COMPLEX, 27, 414, 471 MPI\_DOUBLE\_PRECISION, 27, 162, 471 MPI ERR ACCESS, 273, 378, 431 MPI\_ERR\_AMODE, 273, 377, 431 MPI\_ERR\_ARG, 272 MPI ERR ASSERT, 272, 349 MPI ERR BAD FILE, 273, 431 MPI\_ERR\_BASE, 263, 272, 349 MPI\_ERR\_BUFFER, 272 MPI\_ERR\_COMM, 272 MPI ERR CONVERSION, 273, 419, 431 MPI\_ERR\_COUNT, 272 MPI ERR DIMS, 272 MPI\_ERR\_DISP, 272, 349 MPI\_ERR\_DUP\_DATAREP, 273, 417, 431 MPI\_ERR\_FILE, 273, 431 MPI\_ERR\_FILE\_EXISTS, 273, 431 MPI\_ERR\_FILE\_IN\_USE, 273, 378, 431 MPI ERR GROUP, 272 MPI ERR IN STATUS, 31, 33, 52, 59, 61, 266, 272, 360, 390, 458 MPI\_ERR\_INFO, 272 MPI\_ERR\_INFO\_KEY, 272, 288 MPI ERR INFO NOKEY, 272, 289 MPI ERR INFO VALUE, 272, 288 MPI\_ERR\_INTERN, 272 MPI\_ERR\_IO, 273, 431 MPI\_ERR\_KEYVAL, 233, 272 MPI\_ERR\_LASTCODE, 271, 273-275 MPI\_ERR\_LOCKTYPE, 272, 349 MPI\_ERR\_NAME, 272, 313 MPI\_ERR\_NO\_MEM, 263, 272 MPI\_ERR\_NO\_SPACE, 273, 431 MPI\_ERR\_NO\_SUCH\_FILE, 273, 378, 431 MPI\_ERR\_NOT\_SAME, 273, 431 MPI ERR OP. 272

MPI ERR OTHER, 271, 272

MPI\_ERR\_PENDING, 59, 272

MPI\_BOTTOM, 10, 15, 17, 33, 94, 103, 104, 132, 300, 462, 465-467, 469, 484, 485, 489, 566 MPI BSEND OVERHEAD, 47, 262 MPI BXOR, 162 MPI BYTE, 27, 28, 34, 35, 37, 127, 162, 374, 412, 424, 453, 489, 562 MPI CART, 248 MPI\_CHAR, 28, 37, 86, 163 MPI CHARACTER, 27, 36, 37, 163 MPI COMBINER CONTIGUOUS, 106. MPI COMBINER DARRAY, 106, 111 MPI\_COMBINER\_DUP, 106, 109 MPI\_COMBINER\_F90\_COMPLEX, 106, MPI\_COMBINER\_F90\_INTEGER, 106, 111 MPI\_COMBINER\_F90\_REAL, 106, 111 MPI\_COMBINER\_HINDEXED, 106, 110 MPI\_COMBINER\_HINDEXED\_INTEGER, 106, 110  $MPI\_COMBINER\_HVECTOR, 106, 110$ MPI\_COMBINER\_HVECTOR\_INTEGER, 106, 110 MPI\_COMBINER\_INDEXED, 106, 110 MPI\_COMBINER\_INDEXED\_BLOCK, 106, 110 MPI\_COMBINER\_NAMED, 105, 106, 109 MPI COMBINER RESIZED, 106, 111 MPI COMBINER STRUCT, 106, 110 MPI\_COMBINER\_STRUCT\_INTEGER, 106, 110 MPI COMBINER SUBARRAY, 106, 110 MPI COMBINER VECTOR, 106, 109 MPI COMM NULL, 185, 196-199, 201, 237, 244, 246, 300, 319, 320, 563 MPI\_COMM\_PARENT, 237 MPI\_COMM\_SELF, 185, 221, 237, 283, 319, 375 MPI\_COMM\_WORLD, 14, 24, 29, 185-187, 193, 194, 212, 237, 244, 260, 261, 264, 267, 274, 281-283, 285, 293, 294, 296, 297, 301-303, 316-319, 369, 410, 429, 430, 479, 488,

MPI\_COMPLEX, 27, 162, 414, 471

MPI\_CONVERSION\_FN\_NULL, 419

MPI CONGRUENT, 194, 211

 $MPI_DATATYPE, 19$ MPI\_DATATYPE\_NULL, 100 MPI\_DISPLACEMENT\_CURRENT, 385, MPI\_DISTRIBUTE\_BLOCK, 91 MPI DISTRIBUTE CYCLIC, 91 MPI\_DISTRIBUTE\_DFLT\_DARG, 91 MPI DISTRIBUTE NONE, 91 MPI\_DOUBLE, 28, 162, 470 MPI DOUBLE COMPLEX, 27, 414, 471 MPI DOUBLE INT. 165 MPI DOUBLE PRECISION, 27, 162, 471 MPI ERR ACCESS, 273, 378, 431 MPI\_ERR\_AMODE, 273, 377, 431 MPI\_ERR\_ARG, 272 MPI ERR ASSERT, 272, 349 MPI ERR BAD FILE, 273, 431 MPI\_ERR\_BASE, 263, 272, 349 MPI\_ERR\_BUFFER, 272 MPI\_ERR\_COMM, 272 MPI ERR CONVERSION, 273, 419, 431 MPI\_ERR\_COUNT, 272 MPI ERR DIMS, 272 MPI\_ERR\_DISP, 272, 349 MPI\_ERR\_DUP\_DATAREP, 273, 417, 431 MPI\_ERR\_FILE, 273, 431 MPI\_ERR\_FILE\_EXISTS, 273, 431 MPI\_ERR\_FILE\_IN\_USE, 273, 378, 431 MPI\_ERR\_GROUP, 272 MPI ERR IN STATUS, 31, 33, 52, 59, 61, 266, 272, 360, 390, 458 MPI\_ERR\_INFO, 272 MPI\_ERR\_INFO\_KEY, 272, 288 MPI ERR INFO NOKEY, 272, 289 MPI ERR INFO VALUE, 272, 288 MPI\_ERR\_INTERN, 272 MPI\_ERR\_IO, 273, 431 MPI\_ERR\_KEYVAL, 233, 272 MPI\_ERR\_LASTCODE, 271, 273-275 MPI\_ERR\_LOCKTYPE, 272, 349 MPI\_ERR\_NAME, 272, 313 MPI\_ERR\_NO\_MEM, 263, 272 MPI\_ERR\_NO\_SPACE, 273, 431 MPI\_ERR\_NO\_SUCH\_FILE, 273, 378, 431 MPI\_ERR\_NOT\_SAME, 273, 431 MPI ERR OP. 272 MPI ERR OTHER, 271, 272 MPI\_ERR\_PENDING, 59, 272

12

13

15

16

17

18

20

21

 $^{22}$ 

23

24

25

27

28

29

30

31

32

33

34

35

36

37

39

40

41

42

43

44

45

47

MPI IDENT, 187, 194

386

490

488, 490

MPI\_IN\_PLACE, 132, 462, 465, 469

MPI\_INFO\_NULL, 291, 299, 309, 377, 378,

MPI\_INT, 12, 28, 78, 162, 413, 414, 470,

MPI\_INTEGER, 27, 34, 162, 470, 471,

MPI\_MODE\_NOPUT, 345

MPI\_MODE\_NOSTORE, 345

MPI\_MODE\_NOSUCCEED, 345

MPI\_MODE\_RDWR, 376, 377

MPI\_MODE\_RDONLY, 376, 377, 382

MPI\_MODE\_SEQUENTIAL, 376, 377, 379,

MPI\_MODE\_UNIQUE\_OPEN, 376, 377

380, 385, 390, 394, 403, 423, 565

MPI\_ERR\_QUOTA, 273, 431 MPI\_ERR\_RANK, 272 MPI ERR READ ONLY, 273, 431 MPI ERR REQUEST, 272 MPI ERR RMA CONFLICT, 272, 349 MPI\_ERR\_RMA\_SYNC, 272, 349 MPI ERR ROOT, 272 MPI ERR SERVICE, 272, 312 MPI\_ERR\_SIZE, 272, 349 MPI\_ERR\_SPAWN, 272, 299, 300 MPI ERR TAG. 272 MPI ERR TOPOLOGY, 272 MPI\_ERR\_TRUNCATE, 272 MPI\_ERR\_TYPE, 272 MPI\_ERR\_UNKNOWN, 271, 272 MPI\_ERR\_UNSUPPORTED\_DATAREP, 273, 431 MPI ERR UNSUPPORTED OPERATION. 273, 431 MPI\_ERR\_WIN, 272, 349 22 MPI\_ERRCODES\_IGNORE, 17, 300, 462, MPI\_ERRHANDLER\_NULL, 270 25 MPI\_ERROR, 31, 52 MPI\_ERROR\_STRING, 271 MPI\_ERRORS\_ARE\_FATAL, 264, 265, 276, 349, 429 MPI\_ERRORS\_RETURN, 264, 265, 277, 30 430, 488 MPI\_F\_STATUS\_IGNORE, 483 MPI F STATUSES IGNORE, 483 MPI\_FILE, 474 MPI\_FILE\_NULL, 378, 430 MPI\_FLOAT, 28, 86, 160, 162, 413 MPI FLOAT INT, 12, 165 MPI GRAPH, 248 MPI\_GROUP\_EMPTY, 184, 189, 190, 197 MPI\_GROUP\_NULL, 184, 192 MPI HOST, 260 MPI IDENT, 187, 194 MPI\_IN\_PLACE, 132, 462, 465, 469 MPI\_INFO\_NULL, 291, 299, 309, 377, 378, 44 386 MPI\_INT, 12, 28, 78, 162, 413, 414, 470, 46 488, 490 47 MPI\_INTEGER, 27, 34, 162, 470, 471, 490

576

MPI ERR PORT, 272, 310

MPI INTEGER1, 27 MPI\_INTEGER2, 27, 414 MPI\_INTEGER4, 27 MPI INTEGER8, 474 MPI INTEGER KIND, 106, 486 MPI IO. 260, 261 MPI\_KEYVAL\_INVALID, 225, 226 MPI LAND, 161, 162 MPI LASTUSEDCODE, 274 MPI\_LB, 16, 89, 92, 96-98, 413 MPI\_LOCK\_EXCLUSIVE, 342 MPI LOCK SHARED, 342 MPI LOGICAL, 27, 162 MPI\_LONG, 28, 162 MPI\_LONG\_DOUBLE, 28, 162 MPI\_LONG\_DOUBLE\_INT, 165 MPI LONG INT. 165 MPI\_LONG\_LONG, 28, 162, 562 MPI LONG LONG INT. 28, 162, 562 MPI\_LOR, 162 MPI\_LXOR, 162 MPI\_MAX, 160-162, 175 MPI MAX DATAREP STRING, 387, 417 MPI\_MAX\_ERROR\_STRING, 270, 275 MPI\_MAX\_INFO\_KEY, 272, 287, 289, 290 MPI\_MAX\_INFO\_VAL, 272, 287 MPI\_MAX\_OBJECT, 237, 563 MPI MAX OBJECT NAME, 236 MPI\_MAX\_PORT\_NAME, 308 MPI MAX PROCESSOR NAME, 262, 564 MPI\_MAXLOC, 162, 164, 165, 167 MPI MIN, 161, 162 MPI\_MINLOC, 162, 164, 165, 167 MPI\_MODE\_APPEND, 376, 377 MPI MODE CREATE, 376, 377, 384 MPI\_MODE\_DELETE\_ON\_CLOSE, 376-378 MPI\_MODE\_EXCL, 376, 377 MPI\_MODE\_NOCHECK, 345, 346 MPI MODE NOPRECEDE, 345 MPI MODE NOPUT, 345 MPI\_MODE\_NOSTORE, 345 MPI\_MODE\_NOSUCCEED, 345 MPI\_MODE\_RDONLY, 376, 377, 382 MPI\_MODE\_RDWR, 376, 377 MPI\_MODE\_SEQUENTIAL, 376, 377, 379, 380, 385, 390, 394, 403, 423, 565 MPI\_MODE\_UNIQUE\_OPEN, 376, 377

MPI_MODE_WRONIX, 376, 377 MPI_OFSET_KIND, 18, 424 MPI_OPSET_KIND, 18, 424 MPI_OP_NULL, 170 MPI_ORDER_C, 14, 88, 91, 92 MPI_ORDER_FORITRAN, 14, 88, 91 MPI_DRORER_FORITRAN, 14, 88, 91 MPI_PACKED, 27, 28, 34, 121, 123, 127, 414, 453, 489 MPI_PROC_NULL, 26, 75, 134, 136, 138, 140, 148, 149, 161, 187, 253, 260, 261, 326, 563, 565 MPI_PROC_NULL, 26, 75, 134, 136, 138, 140, 148, 149, 161, 187, 253, 260, 261, 326, 563, 565 MPI_PROC_NULL, 27, 34, 162, 414, 470, 471, 477 MPI_REAL_ 27, 34, 162, 414, 470, 471, 477 MPI_REAL_ 27, 470, 474 MPI_REQUEST_NULL, 52-55, 57-61, 360 MPI_WIN_DISP_UNIT, 324 MPI_WIN_DISP_UNIT, 324 MPI_WIN_DISP_UNIT, 324 MPI_SEEK_END, 398, 404 MPI_SEEK_END, 398, 404 MPI_SEEK_END, 398, 404 MPI_SEEK_END, 398, 404 MPI_SEEK_END, 398, 494 MPI_SHORT, 28, 162 MPI_SIGNED_CHAR, 28, 162, 163, 562 MPI_SIGNED_CHAR, 28, 162, 163, 562 MPI_SIGNED_CHAR, 28, 162, 163, 562 MPI_STATUS_1GNORE, 10, 17, 33, 359, 360, 462, 465, 469, 482, 483, 489, 561 MPI_STATUS_SIZE, 31 MPI_STATUS_SIZE, 31 MPI_STATUS_SIZE, 31 MPI_SURCERS, 16, 18, 59, 61, 224-229, 231, 271, 272, 276, 277, 300, 419, 444, 445 MPI_SUN_ 161, 162, 488 MPI_TAG, 31 MPI_TREAD_FUNNELED, 368, 369 MPI_THREAD_FUNNELED, 368, 369 MPI_THREAD_SERIALIZED, 369 MPI_THREAD_SERIALIZED, 369 MPI_THREAD_SERIALIZED, 369 MPI_THREAD_SERIALIZED, 369 MPI_TTHREAD_SERIALIZED, 369 MPI_TTYPECLASS_INTEGER, 476 MPI_TYPECLASS_REAL, 476 MPI_TYPECLASS_REAL, 476			
MPI_OFFSU_RIN, 16, 424 MPI_ORDER_C, 14, 88, 91, 92 MPI_ORDER_C, 14, 88, 91, 92 MPI_ORDER_FORTRAN, 14, 88, 91 MPI_ORDER_FORTRAN, 14, 88, 91 MPI_ORDER_FORTRAN, 14, 88, 91 MPI_ORDER_FORTRAN, 14, 12, 123, 127, 414, 453, 489 MPI_PROC_NULL, 26, 75, 134, 136, 138, 140, 148, 149, 161, 187, 253, 260, 261, 326, 563, 565 MPI_PROD_I61, 162 MPI_REAL, 27, 34, 162, 414, 470, 471, 477 MPI_REALS, 27, 470, 474 MPI_REALS, 27, 470 MPI_REALS, 27, 470 MPI_REALS, 27, 470 MPI_REALS, 27, 470 MPI_REQUEST_NULL, 52-55, 57-61, 360 MPI_SEEK_CUR, 398, 404 MPI_SEEK_CUR, 398, 404 MPI_SEEK_SET, 398, 399, 404 MPI_SEEK_SET, 398, 399, 404 MPI_SEEN_D_CHAR, 28, 162, 163, 562 MPI_SHORT, 18, 162 MPI_STATUS, 21, 33, 52 MPI_STATUS_SIZE, 31 MPI_STATUS_SIZE, 31 MPI_STATUS_SIZE, 31 MPI_STATUS_SIZE, 31 MPI_STATUS_SIZE, 31 MPI_SUCCESS, 16, 18, 59, 61, 224-229, 231, 271, 272, 276, 277, 300, 419, 444, 445 MPI_TREAD_MULTIPLE, 369, 371 MPI_TREAD_SERIALIZED, 369 MPI_TREAD_SERIALIZED, 369 MPI_TREAD_SERIALIZED, 369 MPI_TYPECLASS_ONDHEX, 476 MPI_TYPECLASS_ONDHEX, 476 MPI_TYPECLASS_ONDHEX, 476 MPI_TYPECLASS_ONDHEX, 476 MPI_TYPECLASS_ONDHEX, 476 MPI_TYPECLASS_ONDHEX, 476 MPI_TYPECLASS_ONDEC, 476 MPI_TYPECLASS_ONDEC, 476 MPI_TYPECLASS_ONDHEX, 476 MPI_TYPECLASS_ONDHEX, 476 MPI_TYPECLASS_ONDECC, 476 MPI_TYPECLASS_ONDECC, 476 MPI_TYPECLASS_ONDECC, 476 MPI_TYPECLASS_ONDECC, 476 MPI_TYPECLASS_ONDHEX, 476 MPI_TYPECLASS_ONDHEX, 476 MPI_TYPECLASS_ONDECCC, 476 MPI_TYPECLASS_ONDECCCCCCCCCCCCCCCCCCCCCCCCCCCCCCCCCCCC	MPI_MODE_WRONLY, 376, 377	MPI_UB, 12, 16, 89, 93, 96–98, 413	1
MPI_ORDER_C, 14, 88, 91, 92 MPI_ORDER_FORTRAN, 14, 88, 91 MPI_PACKED, 27, 28, 34, 121, 123, 127, 414, 453, 489 MPI_PROC_NULL, 26, 75, 134, 136, 138, 140, 148, 149, 161, 162 MPI_PROD, 161, 162 MPI_REAL, 27, 34, 162, 414, 470, 471, 477 MPI_REAL, 27, 34, 162, 414, 470, 471, 477 MPI_REAL, 27, 34, 162, 414, 470, 471, 471 MPI_REAL, 27, 34, 162, 414, 470, 471 MPI_REAL, 27, 470 MPI_REAL, 27, 470 MPI_REAL, 27, 470 MPI_REPLACE, 332, 565 MPI_PROD_TISH MPI_SEEK_CUR, 398, 404 MPI_SEEK_CUR, 398, 404 MPI_SEEK_SET, 398, 399, 404 MPI_SEEK_SET, 398, 399, 404 MPI_SEEK_SET, 398, 399, 404 MPI_SEEK_SET, 398, 399, 404 MPI_SEDD_CHAR, 28, 162, 163, 562 MPI_SIGNED_CHAR, 28, 162, 163, 562 MPI_SIGNED_CHAR, 28, 162, 163, 562 MPI_STATUS_21, 33, 52 MPI_STATUS_21, 33, 52 MPI_STATUSES_IGNORE, 10, 17, 33, 359, 360, 462, 465, 482, 483, 561 MPI_SUBVERSION, 260 MPI_SUBVE	MPI_OFFSET_KIND, 18, 424	MPI_UNDEFINED, 32, 57, 58, 102, 187,	2
MPI_ORDER_C, 14, 8s, 91 MPI_ORDER_FORTRAN, 14, 8s, 91 MPI_PACKED, 27, 28, 34, 121, 123, 127, 414, 453, 489 MPI_PACKED, CNULL, 26, 75, 134, 136, 138, 140, 148, 149, 161, 187, 253, 260, 261, 326, 563, 565 MPI_PROC, 161, 162 MPI_REAL, 27, 34, 162, 414, 470, 471, 477 MPI_REAL, 27, 34, 162, 414, 470, 471, MPI_WIN_DER_E, 324, 488 MPI_WREAL, 27, 470, 474 MPI_REALA, 27, 470, 474 MPI_REALA, 27, 470 MPI_REALA, 27, 470 MPI_REALA, 27, 470 MPI_REALA, 27, 470 MPI_REALE, 27 MPI_REALA, 27, 38, 399, 404 MPI_SEEK_CUR, 398, 404 MPI_SEEK_END, 398, 404 MPI_STATUS, 133, 52 MPI_SHORT, 187, 194, 211 MPI_SOURCE, 31 MPI_STATUS_IGNORE, 10, 17, 33, 359, 300, 462, 465, 469, 482, 483, 489, 561 MPI_STATUS_SIZE, 31 MPI_STATUS_SIZE, 31 MPI_STATUS_SIZE, 31 MPI_STATUS_SIZE, 31 MPI_STATUS_SIZE, 31 MPI_SUBVERSION, 260 MPI_SUBVERSION, 26	MPI_OP_NULL, 170	199, 248, 255, 256, 472, 562	3
MPL_PACKED, 27, 28, 34, 121, 123, 127,	MPI_ORDER_C, 14, 88, 91, 92	MPI_UNEQUAL, 187, 194, 211	4
A14, 453, 489   MPL_PROC_NULL, 26, 75, 134, 136, 138, 140, 148, 149, 161, 187, 253, 260, 261, 326, 536, 565   MPL_UNSIGNED_LONG, 28, 162   562   MPL_PROD, 161, 162   MPL_REAL, 27, 34, 162, 414, 470, 471, 477   MPL_REALL, 27   MPL_REALL, 27   MPL_REALL, 27   MPL_REALL, 27   MPL_REALL, 27   MPL_REALL, 27   MPL_WIN_BASE, 324, 488   MPL_WIN_BASE, 324   MPL_WIN_	MPI_ORDER_FORTRAN, 14, 88, 91	MPI_UNIVERSE_SIZE, 296, 316	5
MPI_PROC_NULL, 26, 75, 134, 136, 138, 140, 148, 149, 161, 187, 253, 260, 261, 326, 563, 565 562	MPI_PACKED, 27, 28, 34, 121, 123, 127,	MPI_UNSIGNED, 28, 162	6
140, 148, 149, 161, 187, 253, 260, 261, 326, 563, 565  MPLPROD, 161, 162  MPLREAL, 27, 34, 162, 414, 470, 471, 477  MPLREAL, 27  MPLREAL, 27  MPLWSIGNED_SHORT, 28, 162  MPLUNSIGNED_SHORT, 28, 162  MPLUNSIGNED_SHORT, 28, 162  MPLWSIGNED_SHORT, 28, 162  MPLWIN_BASE, 324, 488  MPLWIN_DISP_UNIT, 324  MPLWIN_DISP_UNIT, 324  MPLWIN_SIZE, 324  MPLWIN_SIZE, 324  MPLWTIME_IS_GLOBAL, 260, 261, 278, 18  MPLSEEK_SET, 398, 399, 404  MPLSHORT, 28, 162  MPLSHORT, 28, 162  MPLSHORT, 28, 162  MPLSTATUS, 21, 33, 52  MPLSTATUS, 21, 33, 52  MPLSTATUS, 21, 33, 52  MPLSTATUS_IGNORE, 10, 17, 33, 359, 390, 462, 465, 469, 482, 483, 489, 561  MPLSTATUS_SIZE, 31  MPLSTATUS_SIZE, 30  MPLSTATUS_SIZE, 30  MPLSTATUS_SIZE, 30  MPLSTATUS_SIZE, 30	414, 453, 489	MPI_UNSIGNED_CHAR, 28, 162, 163	7
140, 148, 149, 161, 187, 253, 260, 261, 326, 563, 565  MPLPROD, 161, 162  MPLREAL, 27, 34, 162, 414, 470, 471, 477  MPLREAL, 27  MPLREAL, 27  MPLWSIGNED_SHORT, 28, 162  MPLUNSIGNED_SHORT, 28, 162  MPLUNSIGNED_SHORT, 28, 162  MPLWSIGNED_SHORT, 28, 162  MPLWIN_BASE, 324, 488  MPLWIN_DISP_UNIT, 324  MPLWIN_DISP_UNIT, 324  MPLWIN_SIZE, 324  MPLWIN_SIZE, 324  MPLWTIME_IS_GLOBAL, 260, 261, 278, 18  MPLSEEK_SET, 398, 399, 404  MPLSHORT, 28, 162  MPLSHORT, 28, 162  MPLSHORT, 28, 162  MPLSTATUS, 21, 33, 52  MPLSTATUS, 21, 33, 52  MPLSTATUS, 21, 33, 52  MPLSTATUS_IGNORE, 10, 17, 33, 359, 390, 462, 465, 469, 482, 483, 489, 561  MPLSTATUS_SIZE, 31  MPLSTATUS_SIZE, 30  MPLSTATUS_SIZE, 30  MPLSTATUS_SIZE, 30  MPLSTATUS_SIZE, 30	MPI_PROC_NULL, 26, 75, 134, 136, 138,	MPI_UNSIGNED_LONG, 28, 162	8
MPI_PROD, 161, 162 MPI_REAL, 27, 34, 162, 414, 470, 471, 477 MPI_WCHAR, 28, 163, 238, 414, 562 MPI_REAL2, 27 MPI_WIN_BASE, 324, 488 MPI_WIN_DISP_UNIT, 324 MPI_REAL8, 27, 470 MPI_WIN_DISP_UNIT, 324 MPI_REAL8, 27, 470 MPI_WIN_NULL, 324 MPI_REQUEST_NULL, 52-55, 57-61, 360 MPI_SEEK_CUR, 398, 404 MPI_SEEK_END, 398, 404 MPI_SEEK_END, 398, 404 MPI_SEEK_END, 398, 404 MPI_SEEK_SET, 398, 399, 404 MPI_SHORT_INT, 165 MPI_SIGNED_CHAR, 28, 162, 163, 562 MPI_SIGNED_CHAR, 28, 162, 163, 562 MPI_STATUS, 21, 33, 52 MPI_STATUS, 21, 33, 52 MPI_STATUS, 21, 33, 52 MPI_STATUS, 21, 33, 52 MPI_STATUS, 21, 33, 59, 390, 462, 465, 469, 482, 483, 489, 561 MPI_STATUS SIZE, 31 MPI_STATUS SIZE, 31 MPI_STATUS SIZE, 31 MPI_STATUS SIZE, 360 MPI_SUCCESS, 16, 18, 59, 61, 224-229, 231, 27, 272, 276, 277, 300, 419, 444, 445 MPI_TAG, 31 MPI_TAG_UB, 28, 260, 486, 487 MPI_THREAD_FUNNELED, 368, 369 MPI_THREAD_SERIALIZED, 369 MPI_THREAD_SERIALIZED, 369 MPI_TYPECLASS_INTEGER, 476 MPI_TYPECLASS_INTEGER, 476		MPI_UNSIGNED_LONG_LONG, 28, 162,	9
MPI_REAL, 27, 34, 162, 414, 470, 471,  MPI_WERSION, 260  477  MPI_REAL2, 27  MPI_WIN_BASE, 324, 488  MPI_REAL4, 27, 470, 474  MPI_WIN_DISP_UNIT, 324  MPI_REPLACE, 332, 565  MPI_WIN_NULL, 324  MPI_WIN_SIZE, 324  MPI_WIN_SIZ	261, 326, 563, 565	562	10
477 MPL.WCHAR, 28, 163, 238, 414, 562 13 MPI_REAL2, 27 MPL_WIN_BASE, 324, 488 14 MPI_REAL4, 27, 470, 474 MPL_WIN_DISP_UNIT, 324 15 MPI_REAL8, 27, 470 MPL_WIN_NULL, 324 16 MPI_REAL8, 27, 470 MPL_WIN_NULL, 324 16 MPI_REQUEST_NULL, 52-55, 57-61, 360 MPI_WIN_NULL, 324 17 MPI_REQUEST_NULL, 52-55, 57-61, 360 MPI_WIN_SIZE, 324 17 MPI_REQUEST_NULL, 52-55, 57-61, 360 MPI_WIN_SIZE, 324 17 MPI_SEEK_CUR, 398, 404 486 19 MPI_SEEK_END, 398, 404 486 19 MPI_SEEK_END, 398, 404 486 19 MPI_SHORT, 28, 162 22 MPI_SHORT, 165 394 399, 404 391 MPI_SHORT, 1NT, 165 394 391 MPI_SHORT, 1NT, 165 394 391 MPI_SUNCE, 31 391 MPI_STATUS_IGNORE, 10, 17, 33, 359, 390, 462, 465, 469, 482, 483, 489, 561 391 MPI_STATUS_SIZE, 31 391 MPI_SUCCESS, 16, 18, 59, 61, 224-229, 231, 271, 272, 276, 277, 300, 419, 444, 445 38 MPI_SUN, 161, 162, 488 MPI_TAG, 31 491 MPI_TAG_UB, 28, 260, 486, 487 MPI_THREAD_FUNNELED, 368, 369 MPI_THREAD_SERIALIZED, 369 MPI_THREAD_SERIALIZED, 369 MPI_THREAD_SINGLE, 368-370 MPI_TYPECLASS_INTEGER, 476 MPI_TYPECLASS_INTEGER, 476	MPI_PROD, 161, 162	MPI_UNSIGNED_SHORT, 28, 162	11
MPI_REAL2, 27 MPI_REAL2, 27 MPI_REAL4, 27, 470, 474 MPI_REAL8, 27, 470 MPI_REAL8, 27, 470 MPI_REPLACE, 332, 565 MPI_REQUEST_NULL, 52–55, 57–61, 360 MPI_ROOT, 134 MPI_SEEK_CUR, 398, 404 MPI_SEEK_SET, 398, 399, 404 MPI_SEEK_SET, 398, 399, 404 MPI_SHORT, 187, 196, 211 MPI_SHORT, 187, 194, 211 MPI_SOURCE, 31 MPI_STATUS, 21, 33, 52 MPI_STATUS, 21, 33, 52 MPI_STATUS, 21, 33, 52 MPI_STATUS, 21, 33, 53 MPI_STATUS, 21, 33, 59, 360, 462, 465, 482, 483, 489, 561 MPI_SUCCESS, 16, 18, 59, 61, 224–229, 231, 271, 272, 276, 277, 300, 419, 444, 445 MPI_SUM, 161, 162, 488 MPI_TAG, 31 MPI_TAG, 31 MPI_TAG, 31 MPI_TREAD_SERIALIZED, 369 MPI_THREAD_SERIALIZED, 369 MPI_THREAD_SERIALIZED, 369 MPI_TYPECLASS_INTEGER, 476 MPI_TYPECLASS_INTEGER, 476	MPI_REAL, 27, 34, 162, 414, 470, 471,	MPI_VERSION, 260	12
MPI_REAL2, 27 MPI_REAL4, 27, 470, 474 MPI_REAL4, 27, 470 MPI_REAL8, 27, 470 MPI_WIN_DISP_UNIT, 324  MPI_REQUEST_NULL, 52-55, 57-61, 360 MPI_WIN_SIZE, 324  MPI_REQUEST_NULL, 52-55, 57-61, 360 MPI_SEEK_REN, 398, 404 MPI_WIM_SIZE, 304 MPI_WIM_SI	477	MPI_WCHAR, 28, 163, 238, 414, 562	13
MPI_REAL4, 27, 470, 474 MPI_REAL8, 27, 470 MPI_REAL8, 27, 470 MPI_REPLACE, 332, 565 MPI_REQUEST_NULL, 52-55, 57-61, 360 MPI_REQUEST_NULL, 52-55, 57-61, 360 MPI_ROOT, 134 MPI_SEEK_CUR, 398, 404 MPI_SEEK_END, 398, 404 MPI_SEEK_SET, 398, 399, 404 MPI_SEEK_SET, 398, 399, 404 MPI_SEEK_SET, 398, 399, 404 MPI_SHORT_INT, 165 MPI_SIGNED_CHAR, 28, 162, 163, 562 MPI_SIMILAR, 187, 194, 211 MPI_STATUS, 21, 33, 52 MPI_STATUS_IGNORE, 10, 17, 33, 359, 390, 462, 465, 469, 482, 483, 489, 561 MPI_STATUS_SIZE, 31 MPI_STATUS_SIZE, 31 MPI_STATUSES_IGNORE, 14, 33, 359, 360, 462, 465, 469, 482, 483, 561 MPI_SUBVERSION, 260 MPI_SUCCESS, 16, 18, 59, 61, 224-229, 231, 271, 272, 276, 277, 300, 419, 444, 445 MPI_TAG, 31 MPI_TAG_UB, 28, 260, 486, 487 MPI_THREAD_FUNNELED, 368, 369 MPI_THREAD_MULTIPLE, 369, 371 MPI_THREAD_SERIALIZED, 369 MPI_THREAD_SERIALIZED, 369 MPI_THREAD_SINGLES, 476 MPI_TYPECLASS_INTEGER, 476			14
MPI_REAL8, 27, 470 MPI_REPLACE, 332, 565 MPI_REQUEST_NULL, 52-55, 57-61, 360 MPI_REQUEST_NULL, 52-55, 57-61, 360 MPI_ROOT, 134 MPI_SCEK_CUR, 398, 404 MPI_SEEK_END, 398, 404 MPI_SEEK_END, 398, 404 MPI_SEEK_END, 398, 404 MPI_SOURT_INT, 165 MPI_SHORT_INT, 165 MPI_SHORT_INT, 165 MPI_SIMILAR, 187, 194, 211 MPI_SOURCE, 31 MPI_STATUS_IGNORE, 10, 17, 33, 359, 309, 462, 465, 469, 482, 483, 489, 561 MPI_STATUS_SIZE, 31 MPI_STATUS_SIZE, 31 MPI_STATUSS_IGNORE, 14, 33, 359, 360, 462, 465, 482, 483, 561 MPI_SUWERSION, 260 MPI_SUCCESS, 16, 18, 59, 61, 224-229, 231, 271, 272, 276, 277, 300, 419, 444, 445 MPI_TAG_UB, 28, 260, 486, 487 MPI_TREAD_FUNNELED, 368, 369 MPI_TREAD_SERIALIZED, 369 MPI_TREAD_SERIALIZED, 369 MPI_TREAD_SERIALIZED, 369 MPI_TYPECLASS_COMPLEX, 476 MPI_TYPECLASS_INTEGER, 476			15
MPI_REPLACE, 332, 565       MPI_WIN_SIZE, 324       17         MPI_ROOT, 134       486       19         MPI_SEEK_CUR, 398, 404       22         MPI_SEEK_END, 398, 404       22         MPI_SHORT, 28, 162       22         MPI_SHORT, 1NT, 165       23         MPI_SHORD_CHAR, 28, 162, 163, 562       24         MPI_SIGNED_CHAR, 28, 162, 163, 562       25         MPI_SIMILAR, 187, 194, 211       26         MPI_STATUS, 21, 33, 52       28         MPI_STATUS_IGNORE, 10, 17, 33, 359, 390, 462, 465, 469, 482, 483, 489, 561       36         MPI_STATUS_SIZE, 31       31         MPI_STATUSES_IGNORE, 14, 33, 359, 360, 462, 465, 482, 483, 561       36         MPI_SUBVERSION, 260       36         MPI_SUCCESS, 16, 18, 59, 61, 224-229, 231, 271, 272, 276, 277, 300, 419, 444, 445       38         MPI_SUM, 161, 162, 488       39         MPI_TAG, 31       30         MPI_TAG_UB, 28, 260, 486, 487       41         MPI_THREAD_FUNNELED, 368, 369       42         MPI_THREAD_SERIALIZED, 369       44         MPI_THREAD_SERIALIZED, 369       44         MPI_TYPECLASS_INTEGER, 476       46			16
MPI_REQUEST_NULL, 52–55, 57–61, 360 MPI_ROOT, 134 MPI_SEEK_CUR, 398, 404 MPI_SEEK_END, 398, 404 MPI_SEEK_SET, 398, 399, 404 MPI_SHORT, 28, 162 MPI_SHORT_INT, 165 MPI_SIGNED_CHAR, 28, 162, 163, 562 MPI_SIMILAR, 187, 194, 211 MPI_SOURCE, 31 MPI_STATUS, 21, 33, 52 MPI_STATUS_IGNORE, 10, 17, 33, 359, 390, 462, 465, 469, 482, 483, 489, 561 MPI_STATUS_SIZE, 31 MPI_STATUS_SIZE, 31 MPI_STATUSES_IGNORE, 14, 33, 359, 360, 462, 465, 482, 483, 561 MPI_SUBVERSION, 260 MPI_SUCCESS, 16, 18, 59, 61, 224–229, 231, 271, 272, 276, 277, 300, 419, 444, 445 MPI_TAG_UB, 28, 260, 486, 487 MPI_TAG_UB, 28, 260, 486, 487 MPI_TREAD_FUNNELED, 368, 369 MPI_THREAD_FUNNELED, 368, 369 MPI_THREAD_SERIALIZED, 369 MPI_THREAD_SERIALIZED, 369 MPI_TYPECLASS_INTEGER, 476 MPI_TYPECLASS_INTEGER, 476			17
MPI_ROOT, 134  MPI_SEEK_CUR, 398, 404  MPI_SEEK_END, 398, 404  MPI_SEEK_SET, 398, 399, 404  MPI_SHORT, 28, 162  MPI_SHORT, 28, 162  MPI_SHORT_INT, 165  MPI_SIGNED_CHAR, 28, 162, 163, 562  MPI_SIMILAR, 187, 194, 211  MPI_SOURCE, 31  MPI_STATUS, 21, 33, 52  MPI_STATUS_IGNORE, 10, 17, 33, 359,			18
MPI_SEEK_CUR, 398, 404 MPI_SEEK_END, 398, 404 MPI_SEEK_EST, 398, 399, 404 MPI_SEEK_SET, 398, 399, 404 MPI_SHORT, 28, 162 MPI_SHORT_INT, 165 MPI_SIGNED_CHAR, 28, 162, 163, 562 MPI_SIMILAR, 187, 194, 211 MPI_SOURCE, 31 MPI_STATUS, 21, 33, 52 MPI_STATUS, 21, 33, 52 MPI_STATUS, 10, 17, 33, 359,	-		19
MPI_SEEK_END, 398, 404  MPI_SEEK_SET, 398, 399, 404  MPI_SHORT, 28, 162  MPI_SHORT_INT, 165  MPI_SIGNED_CHAR, 28, 162, 163, 562  MPI_SIMILAR, 187, 194, 211  MPI_SOURCE, 31  MPI_STATUS, 21, 33, 52  MPI_STATUS_IGNORE, 10, 17, 33, 359, 390, 462, 465, 469, 482, 483, 489, 561  MPI_STATUS_SIZE, 31  MPI_STATUS_SIZE, 31  MPI_STATUSS_IGNORE, 14, 33, 359, 360, 462, 465, 482, 483, 561  MPI_SUBVERSION, 260  MPI_SUBVERSION, 260  MPI_SUCCESS, 16, 18, 59, 61, 224–229, 231, 271, 272, 276, 277, 300, 419, 444, 445  MPI_TAG, 31  MPI_TAG, 31  MPI_TAG_UB, 28, 260, 486, 487  MPI_THREAD_FUNNELED, 368, 369  MPI_THREAD_MULTIPLE, 369, 371  MPI_THREAD_SINGLE, 368–370  MPI_TYPECLASS_INTEGER, 476  MPI_TYPECLASS_INTEGER, 476			20
MPI_SEEK_SET, 398, 399, 404       22         MPI_SHORT, 28, 162       23         MPI_SHORT_INT, 165       24         MPI_SIGNED_CHAR, 28, 162, 163, 562       25         MPI_SIMILAR, 187, 194, 211       26         MPI_SOURCE, 31       27         MPI_STATUS, 21, 33, 52       28         MPI_STATUS_IGNORE, 10, 17, 33, 359, 390, 462, 465, 469, 482, 483, 489, 561       30         MPI_STATUS_SIZE, 31       32         MPI_STATUSES_IGNORE, 14, 33, 359, 360, 462, 465, 482, 483, 561       34         MPI_SUBVERSION, 260       35         MPI_SUCCESS, 16, 18, 59, 61, 224-229, 36       36         231, 271, 272, 276, 277, 300, 419, 444, 445       38         MPI_SUM, 161, 162, 488       39         MPI_TAG, 31       40         MPI_TAG_UB, 28, 260, 486, 487       41         MPI_THREAD_FUNNELED, 368, 369       42         MPI_THREAD_SERIALIZED, 369       44         MPI_THREAD_SERIALIZED, 369       44         MPI_THREAD_SERIALIZED, 369       45         MPI_TYPECLASS_COMPLEX, 476       46         MPI_TYPECLASS_INTEGER, 476       47			21
MPI_SHORT, 28, 162       23         MPI_SHORT_INT, 165       24         MPI_SIGNED_CHAR, 28, 162, 163, 562       25         MPI_SIMILAR, 187, 194, 211       26         MPI_SOURCE, 31       27         MPI_STATUS, 21, 33, 52       28         MPI_STATUS_IGNORE, 10, 17, 33, 359, 390, 462, 465, 469, 482, 483, 489, 561       39         MPI_STATUS_SIZE, 31       32         MPI_STATUSES_IGNORE, 14, 33, 359, 360, 462, 465, 482, 483, 561       34         MPI_SUBVERSION, 260       35         MPI_SUCCESS, 16, 18, 59, 61, 224-229, 231, 271, 272, 276, 277, 300, 419, 444, 445       38         MPI_SUM, 161, 162, 488       39         MPI_TAG, 31       40         MPI_TAG_UB, 28, 260, 486, 487       41         MPI_THREAD_FUNNELED, 368, 369       42         MPI_THREAD_MULTIPLE, 369, 371       43         MPI_THREAD_SERIALIZED, 369       44         MPI_THREAD_SINGLE, 368-370       45         MPI_TYPECLASS_COMPLEX, 476       46         MPI_TYPECLASS_INTEGER, 476       47			22
MPI_SHORT_INT, 165       24         MPI_SIGNED_CHAR, 28, 162, 163, 562       25         MPI_SIMILAR, 187, 194, 211       26         MPI_SOURCE, 31       27         MPI_STATUS, 21, 33, 52       28         MPI_STATUS_IGNORE, 10, 17, 33, 359, 390, 462, 465, 469, 482, 483, 489, 561       30         561       31         MPI_STATUS_SIZE, 31       32         MPI_STATUSES_IGNORE, 14, 33, 359, 360, 462, 465, 482, 483, 561       34         MPI_SUBVERSION, 260       35         MPI_SUCCESS, 16, 18, 59, 61, 224-229, 231, 271, 272, 276, 277, 300, 419, 444, 445       38         MPI_SUM, 161, 162, 488       39         MPI_TAG, 31       40         MPI_TAG_UB, 28, 260, 486, 487       41         MPI_THREAD_FUNNELED, 368, 369       42         MPI_THREAD_MULTIPLE, 369, 371       43         MPI_THREAD_SERIALIZED, 369       44         MPI_THREAD_SINGLE, 368-370       45         MPI_TYPECLASS_COMPLEX, 476       46         MPI_TYPECLASS_INTEGER, 476       47			23
MPI_SIGNED_CHAR, 28, 162, 163, 562       25         MPI_SIMILAR, 187, 194, 211       26         MPI_SOURCE, 31       27         MPI_STATUS, 21, 33, 52       28         MPI_STATUS_IGNORE, 10, 17, 33, 359, 390, 462, 465, 469, 482, 483, 489, 561       30         MPI_STATUS_SIZE, 31       32         MPI_STATUSES_IGNORE, 14, 33, 359, 360, 462, 465, 482, 483, 561       34         MPI_SUBVERSION, 260       35         MPI_SUCCESS, 16, 18, 59, 61, 224-229, 231, 271, 272, 276, 277, 300, 419, 444, 445       38         MPI_SUM, 161, 162, 488       39         MPI_TAG, 31       40         MPI_TAG_UB, 28, 260, 486, 487       41         MPI_THREAD_FUNNELED, 368, 369       42         MPI_THREAD_SERIALIZED, 369, 371       43         MPI_THREAD_SERIALIZED, 369       44         MPI_THREAD_SINGLE, 368-370       45         MPI_TYPECLASS_COMPLEX, 476       46         MPI_TYPECLASS_INTEGER, 476       47			24
MPI_SIMILAR, 187, 194, 211       26         MPI_SOURCE, 31       27         MPI_STATUS, 21, 33, 52       28         MPI_STATUS_IGNORE, 10, 17, 33, 359, 390, 462, 465, 469, 482, 483, 489, 561       30         MPI_STATUS_SIZE, 31       32         MPI_STATUSES_IGNORE, 14, 33, 359, 360, 462, 465, 482, 483, 561       34         MPI_SUBVERSION, 260       35         MPI_SUCCESS, 16, 18, 59, 61, 224-229, 231, 271, 272, 276, 277, 300, 419, 444, 445       38         MPI_SUM, 161, 162, 488       39         MPI_TAG, 31       40         MPI_TAG_UB, 28, 260, 486, 487       41         MPI_THREAD_FUNNELED, 368, 369       42         MPI_THREAD_SERIALIZED, 369       44         MPI_THREAD_SINGLE, 368-370       45         MPI_TYPECLASS_COMPLEX, 476       46         MPI_TYPECLASS_INTEGER, 476       47			25
MPI_SOURCE, 31       27         MPI_STATUS, 21, 33, 52       28         MPI_STATUS_IGNORE, 10, 17, 33, 359, 390, 462, 465, 469, 482, 483, 489, 561       30         MPI_STATUS_SIZE, 31       32         MPI_STATUSES_IGNORE, 14, 33, 359, 360, 462, 465, 482, 483, 561       34         MPI_SUBVERSION, 260       35         MPI_SUCCESS, 16, 18, 59, 61, 224-229, 231, 271, 272, 276, 277, 300, 419, 444, 445       38         MPI_SUM, 161, 162, 488       39         MPI_TAG, 31       40         MPI_TAG_UB, 28, 260, 486, 487       41         MPI_THREAD_FUNNELED, 368, 369       42         MPI_THREAD_SERIALIZED, 369       44         MPI_THREAD_SINGLE, 368-370       45         MPI_TYPECLASS_COMPLEX, 476       46         MPI_TYPECLASS_INTEGER, 476       47			26
MPI_STATUS, 21, 33, 52       28         MPI_STATUS_IGNORE, 10, 17, 33, 359,       29         390, 462, 465, 469, 482, 483, 489,       30         561       31         MPI_STATUS_SIZE, 31       32         MPI_STATUSES_IGNORE, 14, 33, 359,       33         360, 462, 465, 482, 483, 561       34         MPI_SUBVERSION, 260       35         MPI_SUCCESS, 16, 18, 59, 61, 224-229,       36         231, 271, 272, 276, 277, 300, 419,       37         444, 445       38         MPI_SUM, 161, 162, 488       39         MPI_TAG, 31       40         MPI_TAG_UB, 28, 260, 486, 487       41         MPI_THREAD_FUNNELED, 368, 369       42         MPI_THREAD_MULTIPLE, 369, 371       43         MPI_THREAD_SERIALIZED, 369       44         MPI_THREAD_SINGLE, 368-370       45         MPI_TYPECLASS_COMPLEX, 476       46         MPI_TYPECLASS_INTEGER, 476       47			27
MPI_STATUS_IGNORE, 10, 17, 33, 359,       29         390, 462, 465, 469, 482, 483, 489,       30         561       31         MPI_STATUS_SIZE, 31       32         MPI_STATUSES_IGNORE, 14, 33, 359,       33         360, 462, 465, 482, 483, 561       34         MPI_SUBVERSION, 260       35         MPI_SUCCESS, 16, 18, 59, 61, 224-229,       36         231, 271, 272, 276, 277, 300, 419,       37         444, 445       38         MPI_SUM, 161, 162, 488       39         MPI_TAG, 31       40         MPI_TAG_UB, 28, 260, 486, 487       41         MPI_THREAD_FUNNELED, 368, 369       42         MPI_THREAD_SERIALIZED, 369, 371       43         MPI_THREAD_SINGLE, 368-370       45         MPI_TYPECLASS_COMPLEX, 476       46         MPI_TYPECLASS_INTEGER, 476       47	•		28
390, 462, 465, 469, 482, 483, 489, 561 31  MPI_STATUS_SIZE, 31  MPI_STATUSES_IGNORE, 14, 33, 359, 33			29
561 31  MPI_STATUS_SIZE, 31  MPI_STATUSES_IGNORE, 14, 33, 359, 33			30
MPI_STATUS_SIZE, 31       32         MPI_STATUSES_IGNORE, 14, 33, 359, 360, 462, 465, 482, 483, 561       34         MPI_SUBVERSION, 260       35         MPI_SUCCESS, 16, 18, 59, 61, 224-229, 21, 271, 272, 276, 277, 300, 419, 444, 445       36         MPI_SUM, 161, 162, 488       39         MPI_TAG, 31       40         MPI_THREAD_FUNNELED, 368, 369       42         MPI_THREAD_MULTIPLE, 369, 371       43         MPI_THREAD_SINGLE, 368-370       45         MPI_TYPECLASS_COMPLEX, 476       46         MPI_TYPECLASS_INTEGER, 476       47			31
MPI_STATUSES_IGNORE, 14, 33, 359,       33         360, 462, 465, 482, 483, 561       34         MPI_SUBVERSION, 260       35         MPI_SUCCESS, 16, 18, 59, 61, 224–229,       36         231, 271, 272, 276, 277, 300, 419,       37         444, 445       38         MPI_SUM, 161, 162, 488       39         MPI_TAG, 31       40         MPI_THREAD_FUNNELED, 368, 369       42         MPI_THREAD_MULTIPLE, 369, 371       43         MPI_THREAD_SERIALIZED, 369       44         MPI_THREAD_SINGLE, 368–370       45         MPI_TYPECLASS_COMPLEX, 476       46         MPI_TYPECLASS_INTEGER, 476       47			32
360, 462, 465, 482, 483, 561  MPI_SUBVERSION, 260  MPI_SUCCESS, 16, 18, 59, 61, 224–229,			33
MPI_SUBVERSION, 260       35         MPI_SUCCESS, 16, 18, 59, 61, 224–229,       36         231, 271, 272, 276, 277, 300, 419,       37         444, 445       38         MPI_SUM, 161, 162, 488       39         MPI_TAG, 31       40         MPI_TAG_UB, 28, 260, 486, 487       41         MPI_THREAD_FUNNELED, 368, 369       42         MPI_THREAD_MULTIPLE, 369, 371       43         MPI_THREAD_SERIALIZED, 369       44         MPI_THREAD_SINGLE, 368–370       45         MPI_TYPECLASS_COMPLEX, 476       46         MPI_TYPECLASS_INTEGER, 476       47			34
MPI_SUCCESS, 16, 18, 59, 61, 224–229,       36         231, 271, 272, 276, 277, 300, 419,       37         444, 445       38         MPI_SUM, 161, 162, 488       39         MPI_TAG, 31       40         MPI_TAG_UB, 28, 260, 486, 487       41         MPI_THREAD_FUNNELED, 368, 369       42         MPI_THREAD_MULTIPLE, 369, 371       43         MPI_THREAD_SERIALIZED, 369       44         MPI_THREAD_SINGLE, 368–370       45         MPI_TYPECLASS_COMPLEX, 476       46         MPI_TYPECLASS_INTEGER, 476       47			35
231, 271, 272, 276, 277, 300, 419, 444, 445  MPI_SUM, 161, 162, 488  MPI_TAG, 31  MPI_TAG_UB, 28, 260, 486, 487  MPI_THREAD_FUNNELED, 368, 369  MPI_THREAD_MULTIPLE, 369, 371  MPI_THREAD_SERIALIZED, 369  MPI_THREAD_SINGLE, 368–370  MPI_TYPECLASS_COMPLEX, 476  MPI_TYPECLASS_INTEGER, 476  33  34  35  36  MPI_TAG_UB, 28, 260, 486, 487  41  42  43  44  45  46  MPI_TYPECLASS_INTEGER, 476  47	*		36
444, 445       38         MPI_SUM, 161, 162, 488       39         MPI_TAG, 31       40         MPI_TAG_UB, 28, 260, 486, 487       41         MPI_THREAD_FUNNELED, 368, 369       42         MPI_THREAD_MULTIPLE, 369, 371       43         MPI_THREAD_SERIALIZED, 369       44         MPI_THREAD_SINGLE, 368–370       45         MPI_TYPECLASS_COMPLEX, 476       46         MPI_TYPECLASS_INTEGER, 476       47			37
MPI_SUM, 161, 162, 488       39         MPI_TAG, 31       40         MPI_TAG_UB, 28, 260, 486, 487       41         MPI_THREAD_FUNNELED, 368, 369       42         MPI_THREAD_MULTIPLE, 369, 371       43         MPI_THREAD_SERIALIZED, 369       44         MPI_THREAD_SINGLE, 368-370       45         MPI_TYPECLASS_COMPLEX, 476       46         MPI_TYPECLASS_INTEGER, 476       47			38
MPI_TAG, 31       40         MPI_TAG_UB, 28, 260, 486, 487       41         MPI_THREAD_FUNNELED, 368, 369       42         MPI_THREAD_MULTIPLE, 369, 371       43         MPI_THREAD_SERIALIZED, 369       44         MPI_THREAD_SINGLE, 368-370       45         MPI_TYPECLASS_COMPLEX, 476       46         MPI_TYPECLASS_INTEGER, 476       47	,		39
MPI_TAG_UB, 28, 260, 486, 487       41         MPI_THREAD_FUNNELED, 368, 369       42         MPI_THREAD_MULTIPLE, 369, 371       43         MPI_THREAD_SERIALIZED, 369       44         MPI_THREAD_SINGLE, 368–370       45         MPI_TYPECLASS_COMPLEX, 476       46         MPI_TYPECLASS_INTEGER, 476       47			40
MPI_THREAD_FUNNELED, 368, 369       42         MPI_THREAD_MULTIPLE, 369, 371       43         MPI_THREAD_SERIALIZED, 369       44         MPI_THREAD_SINGLE, 368-370       45         MPI_TYPECLASS_COMPLEX, 476       46         MPI_TYPECLASS_INTEGER, 476       47			41
MPI_THREAD_MULTIPLE, 369, 371       43         MPI_THREAD_SERIALIZED, 369       44         MPI_THREAD_SINGLE, 368-370       45         MPI_TYPECLASS_COMPLEX, 476       46         MPI_TYPECLASS_INTEGER, 476       47			42
MPI_THREAD_SERIALIZED, 369       44         MPI_THREAD_SINGLE, 368-370       45         MPI_TYPECLASS_COMPLEX, 476       46         MPI_TYPECLASS_INTEGER, 476       47			43
MPI_THREAD_SINGLE, 368–370 45 MPI_TYPECLASS_COMPLEX, 476 MPI_TYPECLASS_INTEGER, 476 47			44
MPI_TYPECLASS_COMPLEX, 476 MPI_TYPECLASS_INTEGER, 476  46 47	•		45
MPI_TYPECLASS_INTEGER, 476	•		46
			47
mi _i i i bomioo_idhiib, 410			48
	11 1011100_101111, 410		

MPI_MODE_WRONLY, 376, 377 MPI_OFFSET_KIND, 18, 424 MPI_OP_NULL, 170 MPI_ORDER_C, 14, 88, 91, 92 MPI_ORDER_FORTRAN, 14, 88, 91 MPI_PACKED, 27, 28, 34, 121, 123, 127, 414, 453, 489 MPI_PROC_NULL, 26, 75, 134, 136, 138, 140, 148, 149, 161, 187, 253, 260, 261, 326, 563, 565 MPI_PROD, 161, 162 MPI_REAL, 27, 34, 162, 414, 470, 471, 477 MPI_REAL2, 27 MPI_REAL4, 27, 470, 474 MPI_REALA, 27, 470 MPI_REALACE, 332, 565 MPI_ROOT, 134 MPI_SEEK_CUR, 398, 404 MPI_SEEK_CUR, 398, 404 MPI_SEEK_SET, 398, 399, 404 MPI_SEEK_SET, 398, 399, 404 MPI_SHORT_INT, 165 MPI_SHORT_INT, 165 MPI_SIGNED_CHAR, 28, 162, 163, 562 MPI_SIMILAR, 187, 194, 211 MPI_SOURCE, 31 MPI_STATUS, 21, 33, 52 MPI_STATUS_IGNORE, 10, 17, 33, 359, 390, 462, 465, 469, 482, 483, 489, 561 MPI_STATUSES_IGNORE, 14, 33, 359, 360, 462, 465, 482, 483, 561 MPI_SUCCESS, 16, 18, 59, 61, 224-229, 231, 271, 272, 276, 277, 300, 419,	MPI_UB, 12, 16, 89, 93, 96–98, 413 MPI_UNDEFINED, 32, 57, 58, 102, 187, 199, 248, 255, 256, 472, 562 MPI_UNEQUAL, 187, 194, 211 MPI_UNIVERSE_SIZE, 296, 316 MPI_UNSIGNED, 28, 162 MPI_UNSIGNED_LONG, 28, 162 MPI_UNSIGNED_LONG, 28, 162 MPI_UNSIGNED_LONG, 28, 162 MPI_UNSIGNED_SHORT, 28, 162 MPI_UNSIGNED_SHORT, 28, 162 MPI_UNSIGNED_SHORT, 28, 162 MPI_UNSIGNED_SHORT, 28, 162 MPI_WCHAR, 28, 163, 238, 414, 562 MPI_WCHAR, 28, 163, 238, 414, 562 MPI_WIN_BASE, 324, 488 MPI_WIN_DISP_UNIT, 324 MPI_WIN_NULL, 324 MPI_WIN_SIZE, 324 MPI_WTIME_IS_GLOBAL, 260, 261, 278, 486
444, 445	
MPI_SUM, 161, 162, 488 MPI_TAG, 31	
$MPI\_TAG\_UB,\ 28,\ 260,\ 486,\ 487$	
MPI_THREAD_FUNNELED, 368, 369	
MPI_THREAD_MULTIPLE, 369, 371 MPI_THREAD_SERIALIZED, 369	
MPI_THREAD_SINGLE, 368–370	
MPI_TYPECLASS_COMPLEX, 476	
MPI_TYPECLASS_INTEGER, 476	
MPI_TYPECLASS_REAL, 476	

# **MPI Declarations Index**

This index refers to declarations needed in C/C++, such as address kind integers, handles, etc. The underlined page numbers is the "main" reference (sometimes there are more than one when key concepts are discussed in multiple areas).

```
MPI::Aint, 15, 15, 19, 79, 79, 81, 84, 86,
       94, 97, 98, 107, 127, 128, 322, 326,
       328, 331, 413, 417, 441–444, 485,
       485, 486
MPI::Cartcomm, 244, 450, 456
MPI::Comm, 26, 188, 193-196, 198, 201,
        210, 211, 213, 223, 226, 227, 450,
        456, 456
MPI::Datatype, 79, 450
MPI::Errhandler, 266, 267-270, 446, 447,
        450, 480
MPI::Exception, 450, 457
MPI::File, 269, 270, 276, 375, 377, 379-
       383, 385, 387, 391–404, 406–410,
        413, 421, 422, 450, 480
MPI::Graphcomm, 246, 450, 456
MPI::Grequest, 358, 358, 450
MPI::Group, 186, 186, 187–192, 196, 211,
       324, 339, 340, 380, 450, 480
MPI::Info, 262, 287, 287, 288-291, 296,
        299, 301, 308-312, 375, 378, 382,
       383, 385, 450, 480
MPI::Intercomm, 450, 456
MPI::Intracomm, 450, 456
MPI::Offset, 15, 15, 19, 379, 380, 385, 387,
       391-393, 398, 399, 403, 404, 406,
        407, 417, 424
MPI::Op, 160, 168, 170, 172-175, 331, 450,
        480
MPI::Prequest, 69, 450
MPI::Request, 49-51, 53, 53, 54, 57-61,
       64, 67, 69–72, 358, 361, 393, 397,
```

398, 401, 450, 480

MPI::Status, 29, 32, 53, 57-61, 64, 65, 68,

73, 74, 102, 358, 364, 391, 392,

```
394-396, 400, 402, 403, 406-410,
       450, 451, 482, 483
MPI::Win, 228-230, 238, 268, 276, 322,
       323, 324, 326, 328, 331, 338-343,
        450, 480
MPI_Aint, 15, 15, 18, 79, 79, 81, 84, 86,
       94, 97, 98, 107, 127, 128, 322, 326,
       328, 331, 413, 417, 441-444, 462,
       485, 485, 486
MPI_Comm, 26, 188, 193-196, 198, 201,
       210, 211, 213, 223, 226, 227
MPI Datatype, 79, 466
MPI_Errhandler, 266, 267-270, 446, 447,
MPI_File, 269, 270, 276, 375, 377, 379-
       383, 385, 387, 391–404, 406–410,
       413, 421, 422, 480
MPI Fint, 479
MPI_Group, 186, 186, 187-192, 196, 211,
        324, 339, 340, 380, 480
MPI_Info, 262, 287, 287, 288-291, 296,
       299, 301, 308-312, 375, 378, 382,
       383, 385, 480, 565
MPI_Offset, 15, 15, 18, 379, 380, 385, 387,
       391–393, 398, 399, 403, 404, 406,
        407, 417, 424, 424, 478
MPI_Op, 160, 168, 170, 172–175, 331, 480
MPI_Request, 49-51, 53, 53, 54, 57-61,
       64, 67, 69-72, 358, 361, 393, 397,
       398, 401, 480
MPI_Status, 29, 32, 53, 57-61, 64, 65, 68,
       73, 74, 102, 358, 364, 391, 392,
```

394-396, 400, 402, 403, 406-410,

482, 483

# **MPI** Declarations Index

This index refers to declarations needed in C/C++, such as address kind integers, handles, etc. The underlined page numbers is the "main" reference (sometimes there are more than one when key concepts are discussed in multiple areas).

MPI::Aint, 15, 15, 19, 79, 79, 81, 84, 86, 94, 97, 98, 107, 127, 128, 322, 326, 328, 331, 413, 417, 441-444, 485, 485, 486 MPI::Cartcomm, 244, 450, 456 MPI::Comm, 26, 188, 193-196, 198, 201, 210, 211, 213, 223, 226, 227, 450, 456, 456 MPI::Datatype, 79, 450 MPI::Errhandler, 266, 267-270, 446, 447, 450, 480 MPI::Exception, 450, 457 MPI::File, 269, 270, 276, 375, 377, 379-383, 385, 387, 391-404, 406-410, 413, 421, 422, 450, 480 MPI::Graphcomm, 246, 450, 456 MPI::Grequest, 358, 358, 450 MPI::Group, 186, 186, 187-192, 196, 211, 324, 339, 340, 380, 450, 480 MPI::Info, 262, 287, 287, 288-291, 296, 299, 301, 308-312, 375, 378, 382, 383, 385, 450, 480 MPI::Intercomm, 450, 456 MPI::Intracomm, 450, 456 MPI::Offset, 15, 15, 19, 379, 380, 385, 387, 391-393, 398, 399, 403, 404, 406, 407, 417, 424 MPI::Op, 160, 168, 170, 172-175, 331, 450, 480 MPI::Prequest, 69, 450 MPI::Request, 49-51, 53, 53, 54, 57-61, 64, 67, 69-72, 358, 361, 393, 397, 398, 401, 450, 480

73, 74, 102, 358, 364, 391, 392,

394-396, 400, 402, 403, 406-410, 450, 451, 482, 483 MPI::Win, 228-230, 238, 268, 276, 322, 323, 324, 326, 328, 331, 338-343, 450, 480 MPI\_Aint, 15, 15, 18, 79, 79, 81, 84, 86, 94, 97, 98, 107, 127, 128, 322, 326, 328, 331, 413, 417, 441–444, 462, 485, 485, 486 MPI\_Comm, 26, 188, 193-196, 198, 201, 210, 211, 213, 223, 226, 227 MPI Datatype, 79, 466 MPI\_Errhandler, 266, 267–270, 446, 447, 480 MPI\_File, 269, 270, 276, 375, 377, 379-383, 385, 387, 391-404, 406-410, 413, 421, 422, 480 MPI Fint, 479 MPI\_Group, 186, 186, 187–192, 196, 211, 324, 339, 340, 380, 480 MPI\_Info, 262, 287, 287, 288-291, 296, 299, 301, 308-312, 375, 378, 382, 383, 385, 480, 565 MPI\_Offset, 15, 15, 18, 379, 380, 385, 387, 391-393, 398, 399, 403, 404, 406, 407, 417, 424, 424, 478 MPI\_Op, 160, 168, 170, 172–175, 331, 480 MPI\_Request, 49-51, 53, 53, 54, 57-61, 64, 67, 69-72, 358, 361, 393, 397, 398, 401, 480 MPI\_Status, 29, 32, 53, 57-61, 64, 65, 68, 73, 74, 102, 358, 364, 391, 392, 394-396, 400, 402, 403, 406-410, MPI::Status, 29, 32, 53, 57-61, 64, 65, 68, 482, 483

MPI_Win,	228 - 230	, 238,	268,	276,	322
323	, 324, 32	26, 328	, 331	, 338-	-343
480					

1	MDI W. 000 000 000 000 070 000
2	MPI_Win, 228–230, 238, 268, 276, <u>322</u> ,
3	323, 324, 326, 328, 331, 338–343, 480
4	400
5	
6	
7	
8	
9	
10	
11	
12	
13	
14	
15	
16	
17	
18	
19	
20	
21	
22	
23	
24	
25	
26	
27	
28	
29	
30	
31	
32	
33	
34	
35	
36	
37	
38	
39	
40	
41	
42	
43	
44	
45	
46	
47	
48	

# MPI Callback Function Prototype Index

This index lists the C typedef names for callback routines, such as those used with attribute caching or user-defined reduction operations. C++ names for these typedefs and Fortran example prototypes are given near the text of the C name.

MPI\_Comm\_copy\_attr\_function, 17, 223

MPI Comm delete attr function, 17, 223

MPI\_Comm\_errhandler\_fn, 17, 266

MPI\_Copy\_function, 17, 444

MPI\_Datarep\_conversion\_function, 417

MPI\_Datarep\_extent\_function, 417

MPI\_Delete\_function, 17, 445

MPI\_File\_errhandler\_fn, 269

MPI\_Grequest\_cancel\_function, 360

MPI\_Grequest\_free\_function, 359

MPI\_Grequest\_query\_function, 358

MPI\_Handler\_function, 17, 447

MPI\_Type\_copy\_attr\_function, 231

MPI\_Type\_delete\_attr\_function, 231

MPI\_User\_function, 168

MPI\_Win\_copy\_attr\_function, 228

MPI\_Win\_delete\_attr\_function, 228

MPI\_Win\_errhandler\_fn, 268

# MPI Callback Function Prototype Index

This index lists the C typedef names for callback routines, such as those used with attribute caching or user-defined reduction operations. C++ names for these typedefs and Fortran example prototypes are given near the text of the C name.

MPI\_Comm\_copy\_attr\_function, 17, 223

MPI\_Comm\_delete\_attr\_function, 17, 223

MPI\_Comm\_errhandler\_fn, 17, 266

MPI\_Copy\_function, 17, 444

MPI\_Datarep\_conversion\_function, 417

MPI\_Datarep\_extent\_function, 417

MPI\_Delete\_function, 17, 445

MPI\_File\_errhandler\_fn, 269

 $MPI\_Grequest\_cancel\_function,\ 360$ 

 $MPI\_Grequest\_free\_function, 359$ 

MPI\_Grequest\_query\_function, 358

MPI\_Handler\_function, 17, 447

MPI\_Type\_copy\_attr\_function, 231

MPI\_Type\_delete\_attr\_function, 231

MPI\_User\_function, 168

MPI\_Win\_copy\_attr\_function, 228

 $MPI\_Win\_delete\_attr\_function, 228$ 

MPI\_Win\_errhandler\_fn, 268

## **MPI Function Index**

The underlined page numbers refer to the function definitions.

MPI\_ABORT, 169, 264, 279, 283, 318, 479, 564MPI\_ACCUMULATE, 321, 325, 326, 331, 332, 333, 352, 565 MPI\_ADD\_ERROR\_CLASS, 274, 274 MPI ADD ERROR CODE, 275 MPI\_ADD\_ERROR\_STRING, 275, 275MPI\_ADDRESS, 17, 94, 443, 486 MPI\_ALLGATHER, 129, 133, 152, 152, 153-155 MPI ALLGATHERV, 129, 133, 153, 154 MPI\_ALLOC\_MEM, 18, 262, 263, 272, 323, 327, 343, 462 MPI\_ALLREDUCE, 129, 132-134, 161, 168, 172, 172, 562 MPI\_ALLTOALL, 129, 133, 134, 155, 155, MPI\_ALLTOALLV, 129, 132-134, 156, 157 MPI\_ALLTOALLW, 129, 133, 134, 158, 158, 159 MPI\_ATTR\_DELETE, 17, 227, 233, 445,  $MPI\_ATTR\_GET$ , 17, 227, 233, 260, 446, MPI\_ATTR\_PUT, 17, 226, 233, 445, 486 MPI\_BARRIER, 129, 133, 135, 135, 426 MPI\_BCAST, 129, 133, 136, 136, 451 MPI BSEND, 39, 47, 262, 280 MPI BSEND INIT, 69, 72 MPI\_BUFFER\_ATTACH, 21, 45, 53 MPI\_BUFFER\_DETACH, 45, 280 MPI\_CANCEL, 42, 53, 64, 67, 67, 68, 357, 360, 361 MPI\_CART\_COORDS, 243, 251, 251, 564 MPI\_CART\_CREATE, 243, 244, 244, 245, 246, 249, 254, 255, 563 MPI\_CART\_GET, 243, 249, 250, 563

MPI\_CART\_MAP, 243, 255, 255 MPI CART RANK, 243, 250, 250, 564 MPI\_CART\_SHIFT, 243, 252, 253, 253, MPI\_CART\_SUB, 243, 254, 254, 255, 564 MPI CARTDIM GET, 243, 249, 249, 563 MPI\_CLOSE\_PORT, 308, 309, 311 MPI\_COMM\_ACCEPT, 307-309, 309, 310, 316, 318 MPI COMM C2F, 479 MPI COMM CALL ERRHANDLER, 276. 277  $MPI\_COMM\_CLONE, 457$ MPI\_COMM\_COMPARE, 194, 211 MPI\_COMM\_CONNECT, 272, 310, 310, 317, 318 MPI\_COMM\_CREATE, 192, 196, 196, 197, 199, 210, 243 MPI\_COMM\_CREATE\_ERRHANDLER, 17, 265, 266, 267, 446, 502 MPI\_COMM\_CREATE\_KEYVAL, 17, 222, 223, 233, 444, 486, 563 MPI\_COMM\_DELETE\_ATTR, 17, 222, 225, 226, 227, 233, 446 MPI\_COMM\_DISCONNECT, 233, 301, 318, 319, 319 MPI\_COMM\_DUP, 188, 192, 195, 195, 197, 202, 212, 214, 222, 224, 227, 233, 240, 444 MPI\_COMM\_DUP\_FN, 17, 224, 224 MPI\_COMM\_F2C, 479 MPI\_COMM\_FREE, 192, 196, 201, 202, 212, 214, 225, 227, 233, 283, 301, 318, 319, 445, 453 MPI\_COMM\_FREE\_KEYVAL, 17, 222, <u>225</u>, 233, 445

# **MPI Function Index**

The underlined page numbers refer to the function definitions.

MPI\_ABORT, 169, 264, 279, 283, 318, 479, MPI\_ACCUMULATE, 321, 325, 326, 331, 332, 333, 352, 565 MPI\_ADD\_ERROR\_CLASS, 274, 274 MPI ADD ERROR CODE, 275 MPI\_ADD\_ERROR\_STRING, 275, 275 MPI\_ADDRESS, 17, 94, 443, 486 MPI\_ALLGATHER, 129, 133, 152, 152, 153-155 MPI ALLGATHERV, 129, 133, 153, 154 MPI\_ALLOC\_MEM, 18, 262, 263, 272, 323, 327, 343, 462 MPI\_ALLREDUCE, 129, 132-134, 161, 168, 172, 172, 562 MPI\_ALLTOALL, 129, 133, 134, 155, 155, MPI\_ALLTOALLV, 129, 132-134, 156, 157 MPI\_ALLTOALLW, 129, 133, 134, 158, 158, 159 MPI\_ATTR\_DELETE, 17, 227, 233, 445, MPI\_ATTR\_GET, 17, 227, 233, 260, 446, MPI\_ATTR\_PUT, 17, 226, 233, 445, 486 MPI\_BARRIER, 129, 133, 135, 135, 426 MPI\_BCAST, 129, 133, 136, 136, 451 MPI BSEND, 39, 47, 262, 280 MPI BSEND INIT, 69, 72 MPI\_BUFFER\_ATTACH, 21, 45, 53 MPI\_BUFFER\_DETACH, 45, 280 MPI\_CANCEL, 42, 53, 64, 67, 67, 68, 357, 360, 361 MPI\_CART\_COORDS, 243, 251, 251, 564 MPI\_CART\_CREATE, 243, 244, 244, 245, 246, 249, 254, 255, 563 MPI\_CART\_GET, 243, 249, 250, 563

MPI\_CART\_MAP, 243, 255, 255 MPI\_CART\_RANK, 243, 250, 250, 564 MPI\_CART\_SHIFT, 243, 252, 253, 253, MPI\_CART\_SUB, 243, 254, 254, 255, 564 MPI CARTDIM GET, 243, 249, 249, 563 MPI\_CLOSE\_PORT, 308, 309, 311 MPI\_COMM\_ACCEPT, 307-309, 309, 310, 316, 318 MPI COMM C2F, 479 MPI COMM CALL ERRHANDLER, 276. 277 MPI\_COMM\_CLONE, 457 MPI\_COMM\_COMPARE, 194, 211 MPI\_COMM\_CONNECT, 272, 310, 310, 317, 318 MPI\_COMM\_CREATE, 192, 196, 196, 197, 199, 210, 243 MPI\_COMM\_CREATE\_ERRHANDLER, 17, 265, 266, 267, 446, 502 MPI\_COMM\_CREATE\_KEYVAL, 17, 222, 223, 233, 444, 486, 563 MPI\_COMM\_DELETE\_ATTR, 17, 222, 225, 226, 227, 233, 446 MPI\_COMM\_DISCONNECT, 233, 301, 318, 319, 319 MPI\_COMM\_DUP, 188, 192, 195, 195, 197, 202, 212, 214, 222, 224, 227, 233, 240, 444 MPI\_COMM\_DUP\_FN, 17, 224, 224 MPI\_COMM\_F2C, 479 MPI\_COMM\_FREE, 192, 196, 201, 202, 212, 214, 225, 227, 233, 283, 301, 318, 319, 445, 453 MPI\_COMM\_FREE\_KEYVAL, 17, 222,

225, 233, 445

	MPI_COMM_GET_ATTR, 17, 222, 226,
	226, 233, 445, 488
	MPI_COMM_GET_ERRHANDLER, 17,
	265, <u>267</u> , 447, 564
	MPI_COMM_GET_NAME, 236, <u>236</u> , 237,
	563
	MPI_COMM_GET_PARENT, 237, 297,
	300, <u>300</u> , 301
	MPI_COMM_GROUP, 14, 186, 188, <u>188</u> ,
)	192-194, 211, 265, 564
1	MPI_COMM_JOIN, 319, <u>319</u> , 320
2	MPI_COMM_KEYVAL_CREATE, 501
3	MPI_COMM_NULL_COPY_FN, 17, 224,
1	224
5	MPI_COMM_NULL_DELETE_FN, 17, 225,
3	225
7	MPI_COMM_RANK, 193, <u>193</u> , 211
3	MPI_COMM_REMOTE_GROUP, 211
9	MPI_COMM_REMOTE_SIZE, 211, 212
)	MPI_COMM_SET_ATTR, 17, 222, 225,
1	226, 233, 445
2	MPI_COMM_SET_ERRHANDLER, 17, 265
3	267, 447
1	MPI_COMM_SET_NAME, 235, 235, 236
5	MPI_COMM_SIZE, 21, 193, 193, 194, 211
6	MPI_COMM_SPAWN, 285, 294-296, 296,
7	297, 299–304, 316, 317
3	MPI_COMM_SPAWN_MULTIPLE, 285,
9	294, 295, 300, <u>301,</u> 302, 303, 317
)	MPI_COMM_SPLIT, 196, <u>198</u> , 199, 200,
1	240, 243, 244, 246, 254–256
2	MPI_COMM_TEST_INTER, 210, 210
3	MPI_DIMS_CREATE, 243–245, <u>245</u>
1	MPI_DUP_FN, 17, 224, 444
5	MPI_ERRHANDLER_C2F, 480
3	MPI_ERRHANDLER_CREATE, 17, 266,
7	446
3	MPI_ERRHANDLER_F2C, 480
9	MPI_ERRHANDLER_FREE, 265, <u>270</u> , 564
)	MPI_ERRHANDLER_GET, 17, 265, 267,
1	447, 564
2	MPI_ERRHANDLER_SET, 17, 267, <u>447</u>
3	MPI_ERROR_CLASS, 271, 271, 273
1	MPI_ERROR_STRING, <u>270</u> , 271, 273, 275
5	MPI_EXSCAN, 129, 133, 161, 168, 175,
3	<u>175</u>
7	MPI_FILE_C2F, <u>480</u>

$MPI\_FILE\_CALL\_ERRHANDLER,  \underline{276},$
277
MPI_FILE_CLOSE, 319, 375, <u>377</u> , 378
MPI_FILE_CREATE_ERRHANDLER, 265,
$269,  \underline{269},  502$
MPI_FILE_DELETE, 377, 378, <u>378</u> , 382,
384, 430
MPI_FILE_F2C, <u>480</u>
MPI_FILE_GET_AMODE, 381, <u>381</u>
MPI_FILE_GET_ATOMICITY, $422$ , $\underline{422}$
MPI_FILE_GET_BYTE_OFFSET, 394, 399,
399, 404
MPI_FILE_GET_ERRHANDLER, 265, 270,
430, 564
MPI_FILE_GET_FILE_EXTENT, 413
MPI_FILE_GET_GROUP, 380, 381
MPI_FILE_GET_INFO, 383, 383, 384, 565
MPI_FILE_GET_POSITION, 398, 399
MPI_FILE_GET_POSITION_SHARED, 403,
404, 404, 423
MPI_FILE_GET_SIZE, 380, <u>380</u> , 425
MPI_FILE_GET_TYPE_EXTENT, 412,
413, 419
MPI_FILE_GET_VIEW, 387, <u>387</u>
MPI_FILE_IREAD, 388, 397, <u>397</u> , 404,
420
MPI_FILE_IREAD_AT, 388, 393, <u>393</u>
MPI_FILE_IREAD_SHARED, 388, 401,
401
MPI_FILE_IWRITE, 388, 398, <u>398</u>
MPI_FILE_IWRITE_AT, 388, 393, 394
MPI_FILE_IWRITE_SHARED, 388, 401,
402
MPI_FILE_OPEN, 273, 367, 375, 375, 377,
382–384, 386, 399, 424, 425, 430,
431
MPI_FILE_PREALLOCATE, 379, <u>379</u> , 380,
421, 425
MPI_FILE_READ, 388, 394, <u>394</u> , 395, 397,
424, 425
MPI_FILE_READ_ALL, 388, 395, <u>395</u> , 405
MPI_FILE_READ_ALL_BEGIN, 388, 405,
406, 407, 420
MPI_FILE_READ_ALL_END, 388, 405,
406, 408, 420
MPI_FILE_READ_AT, 388, 391, <u>391</u> , 392,
393
MPI_FILE_READ_AT_ALL, 388, <u>391</u> , 392
<u></u> , 000, <u>001,</u> 001

$MPI\_COMM\_GET\_ATTR,\ 17,\ 222,\ 226,$	${\tt MPI\_FILE\_CALL\_ERRHANDLER,\underline{276},}$
$\underline{226}$ , 233, 445, 488	277
MPI_COMM_GET_ERRHANDLER, 17,	MPI_FILE_CLOSE, 319, 375, <u>377</u> , 378
265, <u>267</u> , 447, 564	MPI_FILE_CREATE_ERRHANDLER, 265,
$MPI\_COMM\_GET\_NAME, 236, \underline{236}, 237,$	$269,  \underline{269},  502$
563	MPI_FILE_DELETE, 377, 378, <u>378</u> , 382,
MPI_COMM_GET_PARENT, 237, 297,	384, 430
300, <u>300</u> , 301	$MPI\_FILE\_F2C, \underline{480}$
MPI_COMM_GROUP, 14, 186, 188, <u>188</u> ,	MPI_FILE_GET_AMODE, 381, <u>381</u>
192–194, 211, 265, 564	MPI_FILE_GET_ATOMICITY, 422, 422
MPI_COMM_JOIN, 319, 319, 320	MPI_FILE_GET_BYTE_OFFSET, 394, 399,
MPI_COMM_KEYVAL_CREATE, 501	399, 404
MPI_COMM_NULL_COPY_FN, 17, 224,	MPI_FILE_GET_ERRHANDLER, 265, 270,
224	430, 564
MPI_COMM_NULL_DELETE_FN, 17, 225,	MPI_FILE_GET_FILE_EXTENT, 413
225	MPI_FILE_GET_GROUP, 380, 381
MPI_COMM_RANK, 193, 193, 211	MPI_FILE_GET_INFO, 383, 383, 384, 565
MPI_COMM_REMOTE_GROUP, 211	MPI_FILE_GET_POSITION, <u>398</u> , 399
· —	MPI_FILE_GET_POSITION, <u>596</u> , 599 MPI_FILE_GET_POSITION_SHARED, 403,
MPI_COMM_REMOTE_SIZE, 211, 212	
MPI_COMM_SET_ATTR, 17, 222, 225,	404, <u>404</u> , 423
226, 233, 445	MPI_FILE_GET_SIZE, 380, <u>380</u> , 425
MPI_COMM_SET_ERRHANDLER, 17, 265,	MPI_FILE_GET_TYPE_EXTENT, 412,
<u>267</u> , 447	413, 419
MPI_COMM_SET_NAME, 235, <u>235</u> , 236	MPI_FILE_GET_VIEW, 387, <u>387</u>
MPI_COMM_SIZE, 21, 193, <u>193</u> , 194, 211	MPI_FILE_IREAD, 388, 397, <u>397</u> , 404,
MPI_COMM_SPAWN, 285, 294–296, <u>296</u> ,	420
297, 299–304, 316, 317	$MPI\_FILE\_IREAD\_AT,388,393,\underline{393}$
MPI_COMM_SPAWN_MULTIPLE, 285,	MPI_FILE_IREAD_SHARED, 388, 401,
$294, 295, 300, \underline{301}, 302, 303, 317$	<u>401</u>
MPI_COMM_SPLIT, 196, <u>198</u> , 199, 200,	MPI_FILE_IWRITE, 388, 398, <u>398</u>
240, 243, 244, 246, 254-256	MPI_FILE_IWRITE_AT, 388, <u>393</u> , 394
$MPI\_COMM\_TEST\_INTER$ , 210, 210	$MPI\_FILE\_IWRITE\_SHARED, 388, \underline{401},$
MPI_DIMS_CREATE, 243–245, <u>245</u>	402
MPI_DUP_FN, 17, 224, 444	MPI_FILE_OPEN, 273, 367, 375, <u>375</u> , 377,
MPI_ERRHANDLER_C2F, 480	382 - 384, 386, 399, 424, 425, 430,
MPI_ERRHANDLER_CREATE, 17, 266,	431
<u>446</u>	MPI_FILE_PREALLOCATE, 379, <u>379</u> , 380,
MPI_ERRHANDLER_F2C, 480	421, 425
MPI_ERRHANDLER_FREE, 265, 270, 564	MPI_FILE_READ, 388, 394, <u>394</u> , 395, 397,
MPI_ERRHANDLER_GET, 17, 265, 267,	424, 425
447, 564	MPI_FILE_READ_ALL, 388, 395, 395, 405
MPI_ERRHANDLER_SET, 17, 267, 447	MPI_FILE_READ_ALL_BEGIN, 388, 405,
MPI_ERROR_CLASS, 271, 271, 273	406, 407, 420
MPI_ERROR_STRING, <u>270</u> , <u>271</u> , <u>273</u> , <u>275</u>	MPI_FILE_READ_ALL_END, 388, 405,
MPI_EXSCAN, 129, 133, 161, 168, 175,	406, <u>408</u> , 420
<u> 175</u>	MPI_FILE_READ_AT, 388, 391, <u>391</u> , 392,
MPI_FILE_C2F, <u>480</u>	393
, <del></del>	MPI_FILE_READ_AT_ALL, 388, <u>391</u> , 392
	, ,, ,,

MPI_FILE_READ_AT_ALL_BEGIN, 388, 406	MPI_FINALIZE, 14, 23, 260, 279, <u>279</u> , 280–284, 318, 319, 366, 375, 479,	1 2
MPI_FILE_READ_AT_ALL_END, 388, 406	483, 564	3
MPI_FILE_READ_ORDERED, 388, 402,	MPI_FINALIZED, 20, 279, 281, 283, 284,	4
403	284, 479	5
MPI_FILE_READ_ORDERED_BEGIN, 388,	MPI_FREE_MEM, 263, 263, 272	6
409	MPI_GATHER, 129, 132, 133, 137, 139,	7
MPI_FILE_READ_ORDERED_END, 388,	140, 147, 148, 152, 153	8
409	MPI_GATHERV, 129, 133, 139, 139, 140,	9
MPI_FILE_READ_SHARED, 388, 400, <u>400</u> ,	141, 149, 154	10
401, 403	MPI_GET, 321, 325, 326, 328, 333, 565	11
MPI_FILE_SEEK, 398, 398, 399	MPI_GET_ADDRESS, 17, 79, 94, 94, 95,	12
MPI_FILE_SEEK_SHARED, 403, 403, 404,	104, 443, 465–467, 484, 485	13
423	MPI_GET_COUNT, 32, 32, 33, 52, 102,	14
MPI_FILE_SET_ATOMICITY, 377, 421,	103, 364, 390, 562	15
421, 422	MPI_GET_ELEMENTS, 52, 102, 102, 103,	16
MPI_FILE_SET_ERRHANDLER, 265, <u>269</u> ,	364, 365, 390	17
430	MPI_GET_PROCESSOR_NAME, <u>261</u> , 262,	18
MPI_FILE_SET_INFO, 382, <u>382</u> , 383, 384,	564	19
565	MPI_GET_VERSION, 259, 260, 279, 281	20
	MPI_GRAPH_CREATE, 243, 246, 246,	21
MPI_FILE_SET_SIZE, 379, <u>379</u> , 380, 421,	248, 249, 256, 563	22
423, 425		23
MPI_FILE_SET_VIEW, 89, 273, 376, 382-	MPI_GRAPH_MAP_243, 248, <u>249</u>	24
385, <u>385</u> , 386, 387, 399, 404, 411,	MPI_GRAPH_MAP, 243, 256, <u>256</u>	25
417, 424, 431, 565	MPI_GRAPH_NEIGHBORS, 243, 251, 251	26
MPI_FILE_SYNC, 378, 388, 420–422, <u>422</u> ,	MPI_GRAPH_NEIGHBORS_COUNT, 243,	27
423, 427	251, <u>251</u>	28
MPI_FILE_WRITE, 388, 396, <u>396</u> , 398,	MPI_GRAPHDIMS_GET, 243, 248, 248	28
424	MPI_GREQUEST_COMPLETE, 358–361,	30
MPI_FILE_WRITE_ALL, 388, 396, <u>396</u>	361	
MPI_FILE_WRITE_ALL_BEGIN, 388, 408	MPI_GREQUEST_START, 358, <u>358</u> , 502	31
MPI_FILE_WRITE_ALL_END, 388, 408	MPI_GROUP_C2F, <u>480</u>	32
MPI_FILE_WRITE_AT, 388, 392, <u>392</u> , 393,	MPI_GROUP_COMPARE, <u>187</u> , 190	33
394	MPI_GROUP_DIFFERENCE, <u>189</u>	34
MPI_FILE_WRITE_AT_ALL, 388, <u>392</u> ,	MPI_GROUP_EXCL, 190, <u>190</u> , 192	35
393	MPI_GROUP_F2C, <u>480</u>	36
MPI_FILE_WRITE_AT_ALL_BEGIN, 388,	MPI_GROUP_FREE, 192, <u>192</u> , 193, 194,	37
407	265, 564	38
MPI_FILE_WRITE_AT_ALL_END, 388,	MPI_GROUP_INCL, 190, <u>190</u> , 191	39
<u>407</u>	MPI_GROUP_INTERSECTION, <u>189</u>	40
MPI_FILE_WRITE_ORDERED, 388, 402,	MPI_GROUP_RANGE_EXCL, <u>191</u> , 192	41
$403,  \underline{403}$	MPI_GROUP_RANGE_INCL, 191, <u>191</u>	42
MPI_FILE_WRITE_ORDERED_BEGIN,	MPI_GROUP_RANK, <u>186</u> , 194	43
$388, \underline{410}$	MPI_GROUP_SIZE, <u>186</u> , 193	44
MPI_FILE_WRITE_ORDERED_END, 388,	MPI_GROUP_TRANSLATE_RANKS, 187,	45
<u>410</u>	<u>187,</u> 563	46
$MPI\_FILE\_WRITE\_SHARED,\ 388,\ \underline{400},$	$MPI\_GROUP\_UNION, 188$	47
401–403	MPI_IBSEND, <u>50</u> , 53, 72	48

MPI_FILE_READ_AT_ALL_BEGIN, 388,	MPI_FINALIZE, 14, 23, 260, 279, <u>279</u> ,
<u>406</u>	280-284, 318, 319, 366, 375, 479,
MPI_FILE_READ_AT_ALL_END, 388, 406	483, 564
MPI_FILE_READ_ORDERED, 388, 402,	MPI_FINALIZED, 20, 279, 281, 283, 284,
403	284, 479
MPI_FILE_READ_ORDERED_BEGIN, 388,	MPI_FREE_MEM, 263, <u>263</u> , 272
<u>409</u>	MPI_GATHER, 129, 132, 133, <u>137</u> , 139,
MPI_FILE_READ_ORDERED_END, 388,	140, 147, 148, 152, 153
<u>409</u>	MPI_GATHERV, 129, 133, 139, <u>139</u> , 140,
MPI_FILE_READ_SHARED, 388, 400, 400,	141, 149, 154
401, 403	MPI_GET, 321, 325, 326, 328, 333, 565
MPI_FILE_SEEK, 398, <u>398</u> , 399	MPI_GET_ADDRESS, 17, 79, 94, 94, 95,
MPI_FILE_SEEK_SHARED, 403, <u>403</u> , 404,	104, 443, 465–467, 484, 485
423	MPI_GET_COUNT, 32, <u>32</u> , 33, 52, 102,
MPI_FILE_SET_ATOMICITY, 377, 421,	103, 364, 390, 562
<u>421</u> , 422	MPI_GET_ELEMENTS, 52, 102, <u>102</u> , 103,
MPI_FILE_SET_ERRHANDLER, 265, 269,	364, 365, 390
430	MPI_GET_PROCESSOR_NAME, <u>261</u> , 262,
MPI_FILE_SET_INFO, 382, <u>382</u> , 383, 384,	564
565	
	MPI_GET_VERSION, <u>259</u> , 260, 279, 281
MPI_FILE_SET_SIZE, 379, <u>379</u> , 380, 421,	MPI_GRAPH_CREATE, 243, 246, <u>246</u> ,
423, 425	248, 249, 256, 563
MPI_FILE_SET_VIEW, 89, 273, 376, 382-	MPI_GRAPH_GET, 243, 248, <u>249</u>
385, 385, 386, 387, 399, 404, 411,	MPI_GRAPH_MAP, 243, 256, 256
417, 424, 431, 565	MPI_GRAPH_NEIGHBORS, 243, 251, 251
MPI_FILE_SYNC, 378, 388, 420-422, 422,	MPI_GRAPH_NEIGHBORS_COUNT, 243,
423, 427	251, <u>251</u>
MPI_FILE_WRITE, 388, 396, <u>396</u> , 398,	MPI_GRAPHDIMS_GET, 243, 248, 248
424	MPI_GREQUEST_COMPLETE, 358–361,
MPI_FILE_WRITE_ALL, 388, 396, <u>396</u>	<u>361</u>
$MPI\_FILE\_WRITE\_ALL\_BEGIN, 388, \underline{408}$	MPI_GREQUEST_START, 358, <u>358</u> , 502
MPI_FILE_WRITE_ALL_END, 388, 408	MPI_GROUP_C2F, <u>480</u>
MPI_FILE_WRITE_AT, 388, 392, 392, 393,	MPI_GROUP_COMPARE, 187, 190
394	MPI_GROUP_DIFFERENCE, 189
MPI_FILE_WRITE_AT_ALL, 388, 392,	MPI_GROUP_EXCL, 190, 190, 192
393	MPI_GROUP_F2C, 480
MPI_FILE_WRITE_AT_ALL_BEGIN, 388,	MPI_GROUP_FREE, 192, <u>192</u> , 193, 194,
<u>407</u>	265, 564
MPI_FILE_WRITE_AT_ALL_END, 388,	MPI_GROUP_INCL, 190, <u>190</u> , 191
<u>407</u>	MPI_GROUP_INTERSECTION, 189
MPI_FILE_WRITE_ORDERED, 388, 402,	MPI_GROUP_RANGE_EXCL, 191, 192
403, 403	MPI_GROUP_RANGE_INCL, 191, 191
MPI_FILE_WRITE_ORDERED_BEGIN,	MPI_GROUP_RANK, 186, 194
388, 410	MPI_GROUP_SIZE, <u>186</u> , 193
/	
MPI_FILE_WRITE_ORDERED_END, 388,	MPI_GROUP_TRANSLATE_RANKS, 187,
410	<u>187,</u> 563
MPI_FILE_WRITE_SHARED, $388$ , $\underline{400}$ ,	MPI_GROUP_UNION, <u>188</u>
401–403	MPI_IBSEND, <u>50</u> , 53, 72

	MPI_INFO_C2F, <u>480</u>	MPI_PACK_SIZE, 47, <u>123</u> , 124
	MPI_INFO_CREATE, 288, <u>288</u>	MPI_PCONTROL, 435–437, <u>437</u>
	MPI_INFO_DELETE, 272, 288, 289, 290	MPI_PROBE, 30, 32, 33, 64, 65, <u>65</u> , 66,
	MPI_INFO_DUP, <u>290</u> , 291	67, 367
	MPI_INFO_F2C, 480	MPI_PUBLISH_NAME, 307, 311, 311, 312,
	MPI_INFO_FREE, <u>291</u> , 383	313
	MPI_INFO_GET, 287, 289, 565	MPI_PUT, 321, 325, 326, <u>326</u> , 328, 332,
	MPI_INFO_GET_NKEYS, 287, 290, <u>290</u> ,	333, 340, 344, 346, 565
	565	MPI_QUERY_THREAD, <u>370</u> , 371
)	MPI_INFO_GET_NTHKEY, 287, 290, 565	MPI_RECV, 26, 29, 31–33, 65, 67, 78,
1	MPI_INFO_GET_VALUELEN, 287, <u>289</u> ,	101, 102, 122, 131, 138, 365, 426,
2	565	451, 466–468
3	MPI_INFO_SET, 288, <u>288</u> , 289, 290	MPI_RECV_INIT, 71, 71
1		
	MPI_INIT, 14, 23, 185, 217, 260, 278, <u>278</u> ,	MPI_REDUCE, 129, 133, 134, 160, <u>160</u> ,
3	279, 281, 282, 284, 297–300, 316,	161, 168–170, 172–175, 332
,	317, 368–370, 437, 479, 483	MPI_REDUCE_SCATTER, 129, 133, 134,
	MPI_INIT_THREAD, 185, <u>368</u> , 369–371,	161, 168, 173, <u>173</u>
	479	MPI_REGISTER_DATAREP, 273, <u>415</u> , 417–
,	MPI_INITIALIZED, 279, 281, 282, <u>282</u> ,	419, 431, 503
)	284, 370, 479	MPI_REQUEST_C2F, 480
L	MPI_INTERCOMM_CREATE, 195, 212,	MPI_REQUEST_F2C, 480
2	213, 214	MPI_REQUEST_FREE, $21, \underline{54}, 55, 67,$
3	MPI_INTERCOMM_MERGE, 209, 212,	72, 280, 359-361
1	213, 214	MPI_REQUEST_GET_STATUS, 33, <u>64</u> ,
5	MPI_IPROBE, 32, 64, <u>64</u> , 65, 66, 367	359
3	MPI_IRECV, <u>51</u> , 464, 466, 467	MPI_RSEND, 40
7	MPI_IRSEND, <u>51</u>	MPI_RSEND_INIT, 70
3	MPI_IS_THREAD_MAIN, 368, 370	MPI_SCAN, 129, 133, 161, 168, 174, <u>174</u> ,
9	MPI_ISEND, 11, 49, 72, 280, 464	175, 176
)	MPI_ISSEND, 50	MPI_SCATTER, 129, 133, 147, <u>147</u> , 149
1	MPI_KEYVAL_CREATE, 17, 223, 225,	MPI_SCATTERV, 129, 133, 148, 149, 150,
2	<u>444,</u> 445, 504	174
3	MPI_KEYVAL_FREE, 17, 225, 233, 445	MPI_SEND, 25, 26, 27, 33, 35, 78, 101,
1	MPI_LB, 17	121, 256, 376, 426, 451, 463, 466
5	MPI_LOOKUP_NAME, 272, 307, 311, 312,	MPI_SEND_INIT, 69, 72
6	313	MPI_SENDRECV, 73, 252
7	MPI_NULL_COPY_FN, 17, 224, 444	MPI_SENDRECV_REPLACE, 74
3	MPI_NULL_DELETE_FN, 17, 225, 445	MPI_SIZEOF, 469, 475, 476
9	MPI_OP_C2F, 480	MPI_SSEND, 40
)	MPI_OP_CREATE, 168, <u>168</u> , 170, 501	MPI_SSEND_INIT, 70
ı	MPI_OP_F2C, 480	MPI_START, 71, 71, 72
2	MPI_OP_FREE, <u>170</u>	MPI_STARTALL, 72, <u>72</u>
3		
1	MPI_OPEN_PORT, 307, 308, <u>308</u> , 309–	MPI_STATUS_C2F, 483
5	311, 313	MPI_STATUS_F2C, 482
3	MPI_PACK, 47, <u>121</u> , 124, 127, 414, 418	MPI_STATUS_SET_CANCELLED, 364
,	MPI_PACK_EXTERNAL, 7, 127, <u>127</u> , 474,	MPI_STATUS_SET_ELEMENTS, 364, 364
,	562	MPI_TEST, 11, 33, 52, <u>53</u> , 54, 55, 57, 58,
3	MPI_PACK_EXTERNAL_SIZE, <u>128</u>	67, 72, 280, 360, 361, 389, 390

1	MPI_INFO_C2F, <u>480</u>	MPI_PACK_SIZE, 47, <u>123</u> , 124
2	MPI_INFO_CREATE, 288, <u>288</u>	MPI_PCONTROL, 435–437, <u>437</u>
3	MPI_INFO_DELETE, 272, 288, 289, 290	MPI_PROBE, 30, 32, 33, 64, 65, <u>65</u> , 66,
4	MPI_INFO_DUP, 290, 291	67, 367
5	MPI_INFO_F2C, 480	MPI_PUBLISH_NAME, 307, 311, 311, 312,
6	MPI_INFO_FREE, <u>291</u> , 383	313
7	MPI_INFO_GET, 287, 289, 565	MPI_PUT, 321, 325, 326, 326, 328, 332,
8	MPI_INFO_GET_NKEYS, 287, 290, 290,	333, 340, 344, 346, 565
9	565	MPI_QUERY_THREAD, 370, 371
10	MPI_INFO_GET_NTHKEY, 287, 290, 565	MPI_RECV, 26, <u>29</u> , 31–33, 65, 67, 78,
11	MPI_INFO_GET_VALUELEN, 287, 289,	101, 102, 122, 131, 138, 365, 426,
12	565	451, 466–468
13	MPI_INFO_SET, 288, <u>288</u> , 289, 290	MPI_RECV_INIT, 71, 71
14	MPI_INIT, 14, 23, 185, 217, 260, 278, 278,	MPI_REDUCE, 129, 133, 134, 160, <u>160</u> ,
15	279, 281, 282, 284, 297–300, 316,	161, 168–170, 172–175, 332
16	317, 368–370, 437, 479, 483	MPI_REDUCE_SCATTER, 129, 133, 134,
17	MPI_INIT_THREAD, 185, <u>368</u> , 369–371,	
18	479	161, 168, 173, <u>173</u> MPI_REGISTER_DATAREP, 273, <u>415</u> , 417
19		
20	MPI_INITIALIZED, 279, 281, 282, <u>282</u> ,	419, 431, 503
21	284, 370, 479	MPI_REQUEST_C2F, 480
22	MPI_INTERCOMM_CREATE, 195, 212,	MPI_REQUEST_F2C, 480
23	213, 214	MPI_REQUEST_FREE, 21, <u>54</u> , 55, 67,
24	MPI_INTERCOMM_MERGE, 209, 212,	72, 280, 359–361
	213, 214	MPI_REQUEST_GET_STATUS, 33, <u>64</u> ,
25	MPI_IPROBE, 32, 64, <u>64</u> , 65, 66, 367	359
26	MPI_IRECV, <u>51</u> , 464, 466, 467	MPI_RSEND, 40
27	MPI_IRSEND, 51	MPI_RSEND_INIT, 70
28	MPI_IS_THREAD_MAIN, 368, <u>370</u>	MPI_SCAN, 129, 133, 161, 168, 174, <u>174</u> ,
29	MPI_ISEND, 11, <u>49</u> , 72, 280, 464	175, 176
30	MPI_ISSEND, <u>50</u>	MPI_SCATTER, 129, 133, 147, <u>147</u> , 149
31	MPI_KEYVAL_CREATE, 17, 223, 225,	MPI_SCATTERV, 129, 133, <u>148</u> , 149, 150,
32	444, 445, 504	174
33	MPI_KEYVAL_FREE, 17, 225, 233, <u>445</u>	MPI_SEND, 25, <u>26</u> , 27, 33, 35, 78, 101,
34	MPI_LB, 17	121, 256, 376, 426, 451, 463, 466
35	MPI_LOOKUP_NAME, 272, 307, 311, <u>312</u> ,	$MPI\_SEND\_INIT, \underline{69}, 72$
36	313	MPI_SENDRECV, <u>73</u> , 252
37	MPI_NULL_COPY_FN, 17, 224, 444	MPI_SENDRECV_REPLACE, <u>74</u>
38	MPI_NULL_DELETE_FN, 17, 225, 445	MPI_SIZEOF, 469, <u>475</u> , 476
39	MPI_OP_C2F, <u>480</u>	MPI_SSEND, 40
40	MPI_OP_CREATE, 168, <u>168</u> , 170, 501	MPI_SSEND_INIT, <u>70</u>
41	MPI_OP_F2C, <u>480</u>	MPI_START, 71, <u>71</u> , 72
42	MPI_OP_FREE, <u>170</u>	MPI_STARTALL, 72, <u>72</u>
43	MPI_OPEN_PORT, 307, 308, <u>308</u> , 309-	MPI_STATUS_C2F, <u>483</u>
44	311, 313	MPI_STATUS_F2C, <u>482</u>
45		
	MPI_PACK, 47, <u>121</u> , 124, 127, 414, 418	MPI_STATUS_SET_CANCELLED, <u>364</u>
46	MPI_PACK, 47, <u>121</u> , 124, 127, 414, 418 MPI_PACK_EXTERNAL, 7, 127, <u>127</u> , 474,	MPI_STATUS_SET_CANCELLED, <u>364</u> MPI_STATUS_SET_ELEMENTS, 364, <u>364</u>
46 47		
	MPI_PACK_EXTERNAL, 7, 127, <u>127</u> , 474,	MPI_STATUS_SET_ELEMENTS, 364, 364

MPI_TYPE_GET_ENVELOPE, 105, 105,	1
107, 108, 473	2
MPI_TYPE_GET_EXTENT, 17, <u>97</u> , 99,	3
443, 476, 483, 486	4
MPI_TYPE_GET_NAME, <u>238</u> MPI_TYPE_GET_TRUE_EXTENT, <u>98</u>	5
MPI_TYPE_GET_TRUE_EXTENT, 98	6
MPI_TYPE_HINDEXED, 17, 84, 106, <u>442</u> ,	7
486	8
$MPI\_TYPE\_HVECTOR, 17, 82, 106, \underline{441},$	9
486	10
MPI_TYPE_INDEXED, 12, 82, 83, <u>83,</u>	11
84, 85, 106	12
MPI_TYPE_KEYVAL_CREATE, 502	13
MPI_TYPE_LB, 17, 97, <u>443</u>	14
MPI_TYPE_MATCH_SIZE, 469, <u>475</u> , 476	15
MPI_TYPE_NULL_COPY_FN, 231, 231	16
MPI_TYPE_NULL_DELETE_FN, <u>231</u>	17
MPI_TYPE_SET_ATTR, 222, <u>232</u> , 233	18
MPI_TYPE_SET_NAME, <u>237</u>	19
MPI_TYPE_SIZE, 95, <u>95</u>	20
MPI_TYPE_STRUCT, 16, 17, 86, 96, 106,	21
442, 486	22
MPI_TYPE_UB, 17, 97, <u>444</u> , 486	23
MPI_TYPE_UB, MPI_TYPE_LB, 97	24
MPI_TYPE_VECTOR, 12, 80, <u>80</u> , 81, 84,	25
106	26
MPI_UB, 17	27
MPI_UNPACK, 122, <u>122</u> , 123, 127, 418	28
MPI_UNPACK_EXTERNAL, 7, 128, 474	29
MPI_UNPUBLISH_NAME, 272, 312, <u>312</u>	30
MPI_WAIT, 31, 33, 52, 53, <u>53</u> , 54–57, 59,	31
67, 72, 280, 357, 360, 361, 367,	32
389, 390, 404, 420, 422, 467, 468	33
MPI_WAITALL, 57, 59, <u>59</u> , 60, 359, 360,	34
363, 366, 458	35
MPI_WAITANY, 42, 52, 57, <u>57</u> , 58, 62,	36
359, 360, 363, 366	37
MPI_WAITSOME, 57, <u>60</u> , 61–63, 359, 360,	38
363, 366	39
MPI_WIN_C2F, <u>480</u>	40
MPI_WIN_CALL_ERRHANDLER, 276,	41
277	42
MPI_WIN_COMPLETE, 324, 334, 339,	43
<u>339</u> , 340, 342, 349, 350	44
MPI_WIN_CREATE, <u>322</u> , 323, 348, 367	45
MPI_WIN_CREATE_ERRHANDLER, 265,	46
267, 268, 502	47
•	48

MPI_TEST_CANCELLED, 52–54, 68, <u>68,</u>
359, 365, 390
MPI_TESTALL, 57, 60, <u>60</u> , 359, 360, 363,
366
MPI_TESTANY, 52, 57, 58, <u>58,</u> 62, 359,
360, 363, 366
MPI_TESTSOME, 57, <u>61</u> , 62, 359, 360,
363, 366
MPI_TOPO_TEST, 243, 248, <u>248</u>
MPI_TYPE_C2F, <u>480</u>
MPI_TYPE_COMMIT, 99, <u>99</u> , 480
MPI_TYPE_CONTIGUOUS, 12, 79, <u>79</u> ,
81, 96, 106, 374, 413
MPI_TYPE_CREATE_DARRAY, 12, 32,
90, 90, 106
MPI_TYPE_CREATE_F90_COMPLEX, 12
106, 108, 415, 469, 472, 473, 474
MPI_TYPE_CREATE_F90_INTEGER, 12,
106, 108, 415, 469, 472, 473, 474
MPI_TYPE_CREATE_F90_REAL, 12, 106,
108, 415, 469, <u>471</u> , 472–474
${\tt MPI\_TYPE\_CREATE\_HINDEXED, 12, 17,}$
79, 84,  84, 86, 87, 106, 441
MPI_TYPE_CREATE_HVECTOR, 12, 17,
79, 81, <u>81</u> , 106, 441
MPI_TYPE_CREATE_INDEXED_BLOCK
12, <u>85</u> , 106
MPI_TYPE_CREATE_KEYVAL, 222, 230,
233, 486, 563
MPI_TYPE_CREATE_RESIZED, 16, 17,
97, 106, 413
MPI_TYPE_CREATE_STRUCT, 12, 17,
79, 86, 87, 106, 158, 442
MPI_TYPE_CREATE_SUBARRAY, 12,
14, 87, 89, 91, 106
MPI_TYPE_DELETE_ATTR, 222, 233,
233
MPI_TYPE_DUP, 12, 100, <u>100</u> , 106
MPI_TYPE_DUP_FN, 231, <u>231</u>
MPI_TYPE_EXTENT, 17, 97, <u>443</u> , 486
MPI_TYPE_F2C, <u>480</u>
MPI_TYPE_FREE, <u>100</u> , 108, 231
MPI_TYPE_FREE_KEYVAL, 222, <u>232</u> ,
233
MPI_TYPE_GET_ATTR, 222, <u>232</u> , 233
MPI_TYPE_GET_CONTENTS, 105, 107,
108, 109
,

MPI_1 YPE_GE1_ENVELOPE, 105, <u>105</u> ,
107, 108, 473
MPI_TYPE_GET_EXTENT, 17, <u>97</u> , 99,
443, 476, 483, 486
MPI_TYPE_GET_NAME, 238
MPI_TYPE_GET_TRUE_EXTENT, 98
MPI_TYPE_HINDEXED, 17, 84, 106, <u>442</u> ,
486
$MPI\_TYPE\_HVECTOR, 17, 82, 106, \underline{441},$
486
MPI_TYPE_INDEXED, 12, 82, 83, <u>83</u> ,
84, 85, 106
MPI_TYPE_KEYVAL_CREATE, 502
MPI_TYPE_LB, 17, 97, <u>443</u>
MPI_TYPE_MATCH_SIZE, 469, <u>475</u> , 476
MPI_TYPE_NULL_COPY_FN, 231, $\underline{231}$
MPI_TYPE_NULL_DELETE_FN, 231
MPI_TYPE_SET_ATTR, 222, <u>232</u> , 233
MPI_TYPE_SET_ATTR, 222, <u>232</u> , 233 MPI_TYPE_SET_NAME, <u>237</u>
MPI_TYPE_SIZE, 95, 95
MPI_TYPE_STRUCT, 16, 17, 86, 96, 106,
442, 486
MPI_TYPE_UB, 17, 97, <u>444</u> , 486
$MPI\_TYPE\_UB, MPI\_TYPE\_LB, 97$
MPI_TYPE_VECTOR, 12, 80, <u>80</u> , 81, 84,
106
MPI_UB, 17
MPI_UNPACK, 122, 122, 123, 127, 418
MPI_UNPACK_EXTERNAL, 7, <u>128</u> , 474
MPI_UNPUBLISH_NAME, 272, 312, <u>312</u>
MPI_WAIT, 31, 33, 52, 53, <u>53</u> , 54–57, 59,
67, 72, 280, 357, 360, 361, 367,
389, 390, 404, 420, 422, 467, 468
MPI_WAITALL, 57, 59, <u>59</u> , 60, 359, 360,
363, 366, 458
MPI_WAITANY, 42, 52, 57, <u>57</u> , 58, 62,
359, 360, 363, 366
MPI_WAITSOME, 57, <u>60</u> , 61–63, 359, 360,
363, 366
MPI_WIN_C2F, <u>480</u>
MPI_WIN_CALL_ERRHANDLER, <u>276</u> ,
277
MPI_WIN_COMPLETE, 324, 334, 339,
339, 340, 342, 349, 350
MPI_WIN_CREATE, <u>322</u> , 323, 348, 367
MPI_WIN_CREATE_ERRHANDLER, 265,
267, 268, 502
<u>201</u> , 200, 302

MPI\_WIN\_CREATE\_KEYVAL, 222, 228, 233, 486, 563 MPI\_WIN\_DELETE\_ATTR, 222, 230, 233  $MPI_WIN_DUP_FN$ , 228, 228 MPI\_WIN\_F2C, 480 MPI\_WIN\_FENCE, 324, 334, 338, 338, 344, 349–352 MPI\_WIN\_FREE, 229, 319, 323, 324 MPI WIN FREE KEYVAL, 222, 229, 233 MPI\_WIN\_GET\_ATTR, 222, 230, 233, 324, 11 12 MPI\_WIN\_GET\_ERRHANDLER, 265, 268, 13 564 MPI\_WIN\_GET\_GROUP, 324, 325 MPI\_WIN\_GET\_NAME, 238 MPI\_WIN\_KEYVAL\_CREATE, 501 MPI\_WIN\_LOCK, 262, 323, 334, 342, 343, 344, 350 MPI\_WIN\_NULL\_COPY\_FN, 228, 228 MPI\_WIN\_NULL\_DELETE\_FN, 228 MPI\_WIN\_POST, 324, 334, 339, 340, 340, 341-345, 352 MPI\_WIN\_POST, MPI\_WIN\_FENCE, 350 MPI\_WIN\_SET\_ATTR, 222, 229, 233 MPI\_WIN\_SET\_ERRHANDLER, 265, 268 MPI\_WIN\_SET\_NAME, 238 MPI\_WIN\_START, 334, 339, 339, 340, 342, 344, 345, 348  $MPI_WIN_TEST, 341, 341$ MPI\_WIN\_UNLOCK, 262, 334, 343, 344, 349, 350, 352 MPI\_WIN\_WAIT, 324, 334, 340, 340, 341-343, 350, 352 MPI\_WTICK, 21, 278, 278 MPI\_WTIME, 21, 261, 277, 277, 278 mpiexec, 279, 283, 285, 285, 369 mpirun, 284, 285 PMPI\_, 435 PMPI\_WTICK, 21 PMPI\_WTIME, 21

MPI Function Index